Development of MOVES-Mexico Stage I: Ciudad Juárez, Chihuahua and Quantification of Uncertainties

Huiyan Yang¹, Salvador González-Ayala², Gerardo Tarin³, Wen-Whai Li¹, George Pinal⁴, Victor Valenzuela⁵

¹The University of Texas at El Paso; ²International Communities Research Center; ³Secretaría de Medio Ambiente y Recursos Naturals (SEMARNAT) regional office in Ciudad Juárez, Chihuahua, Mexico; ⁴El Paso Metropolitan Planning Organization, Texas; ⁵Texas Commission on Environmental Quality (TCEQ) regional office in El Paso

2012 International Emission Inventory Conference
Tampa, Florida
August 15, 2012

Outline

- Acknowledgements
- The Current Status of Input Data in Ciudad Juárez, Chihuahua
- The Estimation of Onroad Mobile Source Emissions in Ciudad Juárez, Chihuahua, 2008
- The Bulk Emission Factors and Quantification of Uncertainty

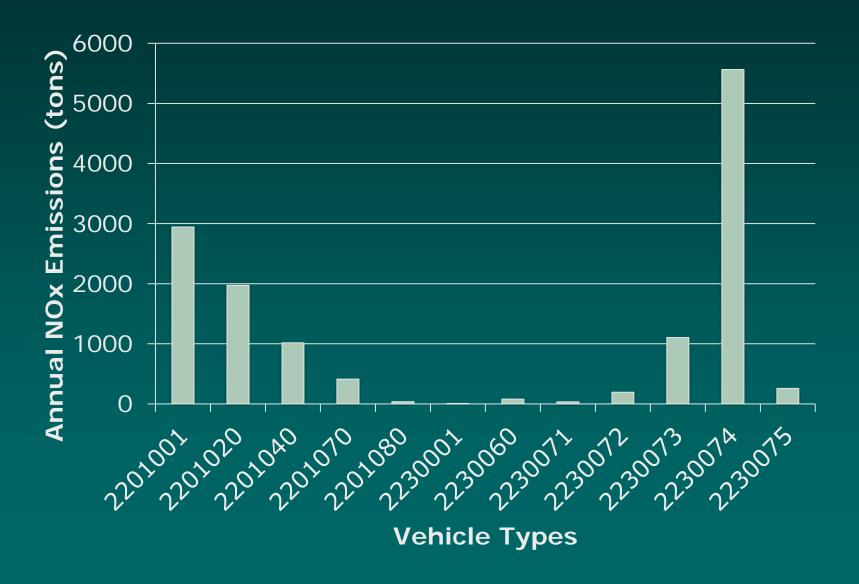
Acknowledgements

The communications with Dr. Koupal and Dr. Michaels from OTAQ of the U.S. EPA were very helpful to conceive the project. Dr. Rincón and Mr. Luthans from the U.S. EPA Region 6; Ms. Contreras Vigil and Dr. Barrios from SEMARNAT are instrumental to obtain MOVES inputs from Mexico. The report analyzes the results of MOVES simulation by the Northeast States for Coordinated Air Use Management (NESCAUM). We acknowledge preparation of MOVES inputs for NESCAUM MOVES simulation by member agencies and staff of the Mid-Atlantic/Northeast Visibility Union (MANE-VU) and the Mid-Atlantic Regional Air Management Association (MARAMA). The EPA OTAQ and OAQPS provide the modeling tools.

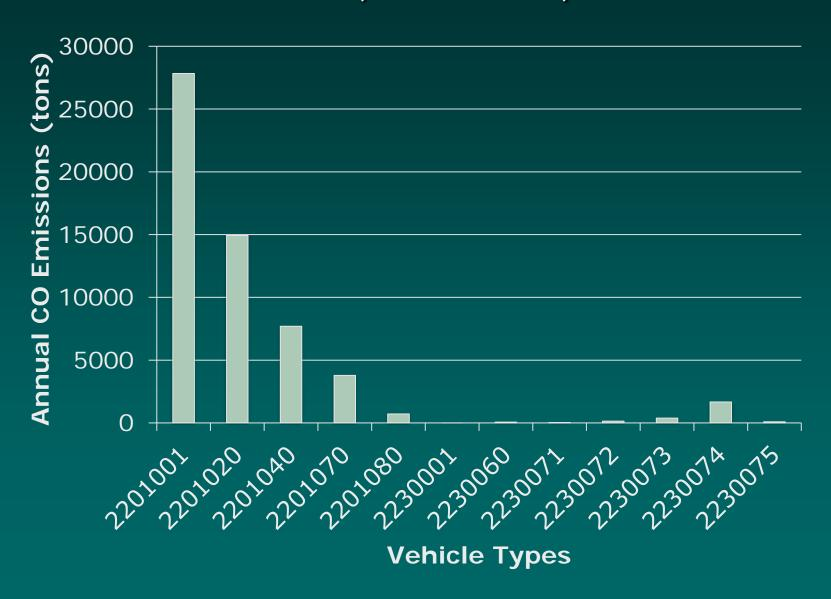
The Current Status of Input Data in Ciudad Juárez, Chihuahua

The Estimation of Onroad Mobile Source Emissions in Ciudad Juárez, Chihuahua, 2008

2008 onroad mobile source NOx emissions in Ciudad Juárez, Chihuahua, Mexico



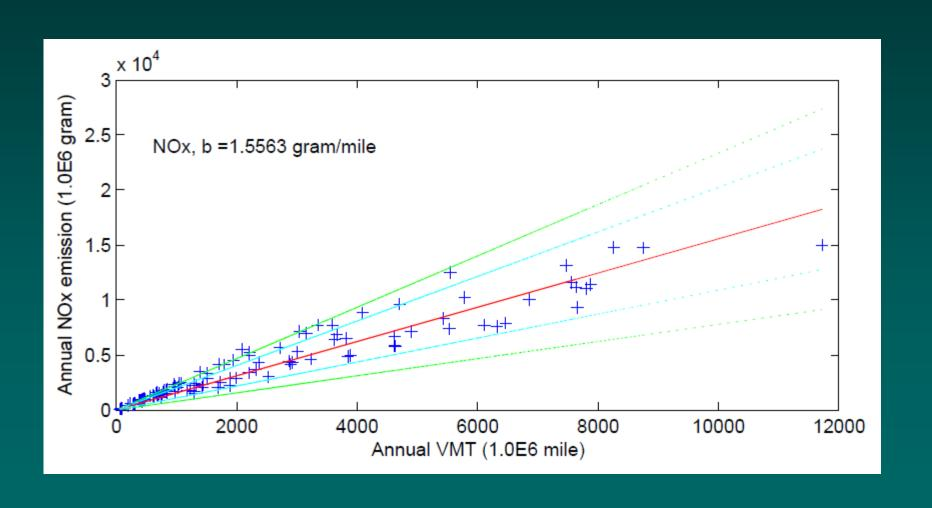
2008 onroad mobile source CO emissions in Ciudad Juárez, Chihuahua, Mexico



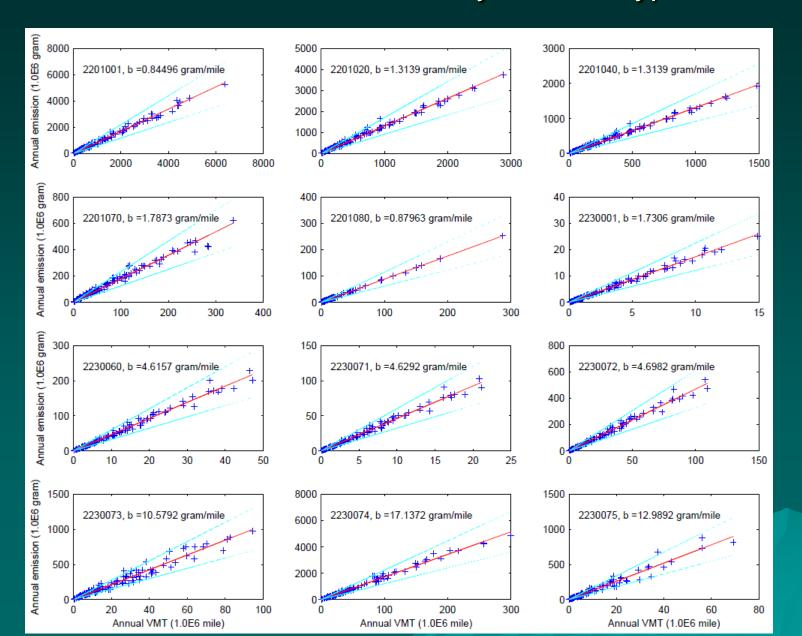
The Bulk Emission Factors and Quantification of Uncertainty

The linear regression of 2007 onroad mobile source emissions and VMT for 116 counties in the Mid-Atlantic and Northeast region

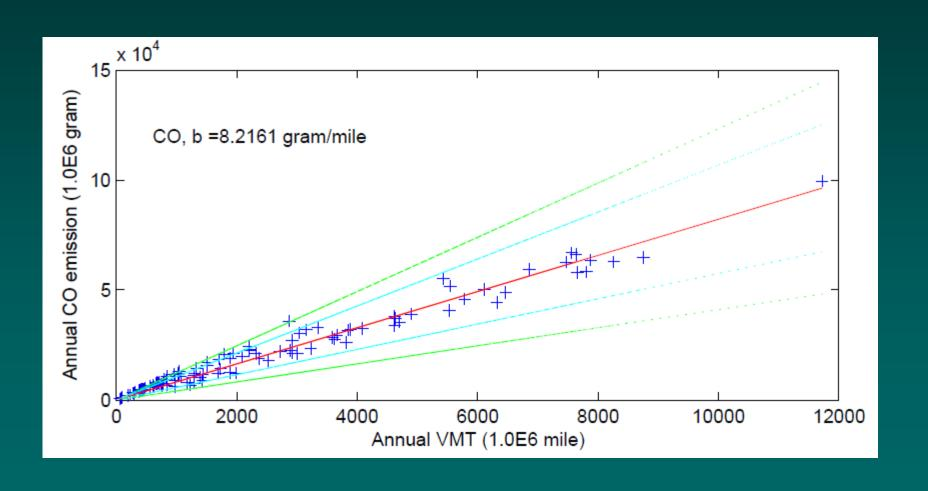
Total NOx Emissions and VMT



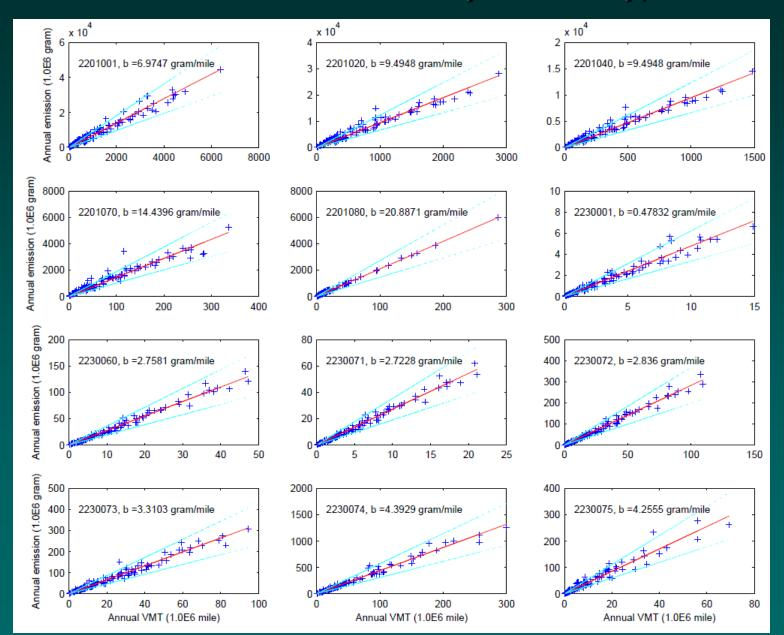
NOx Emissions and VMT by Vehicle Types



Total CO Emissions and VMT

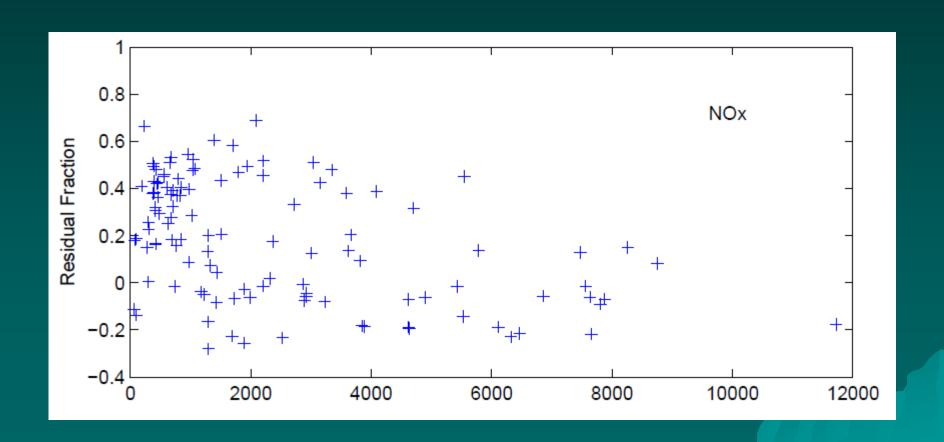


CO Emissions and VMT by Vehicle Types

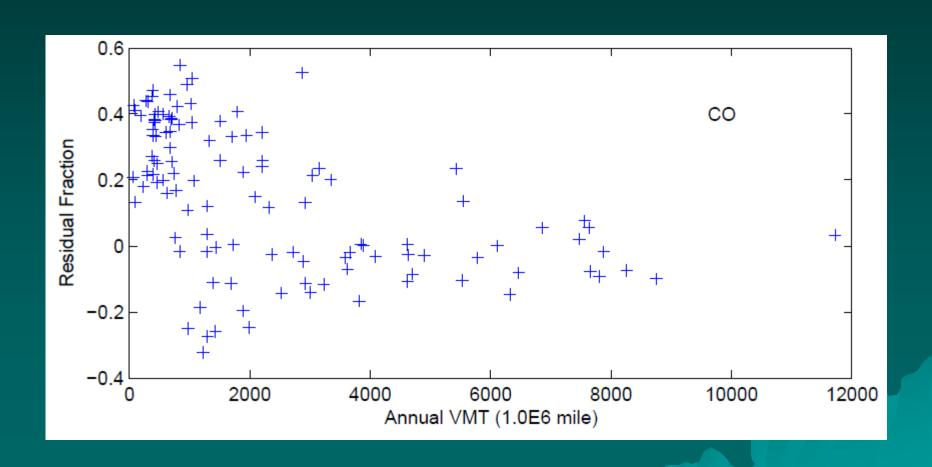


Estimation of Uncertainties Using Bulk Emission Factors

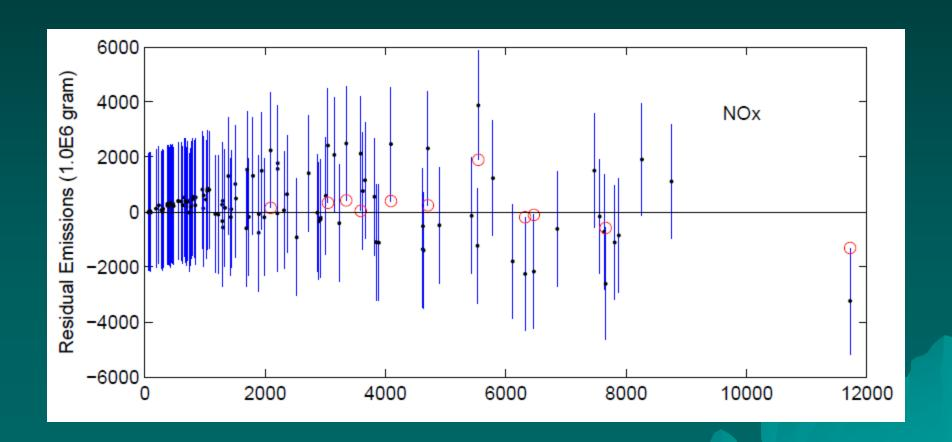
Residual Fraction of Total NOx Emissions



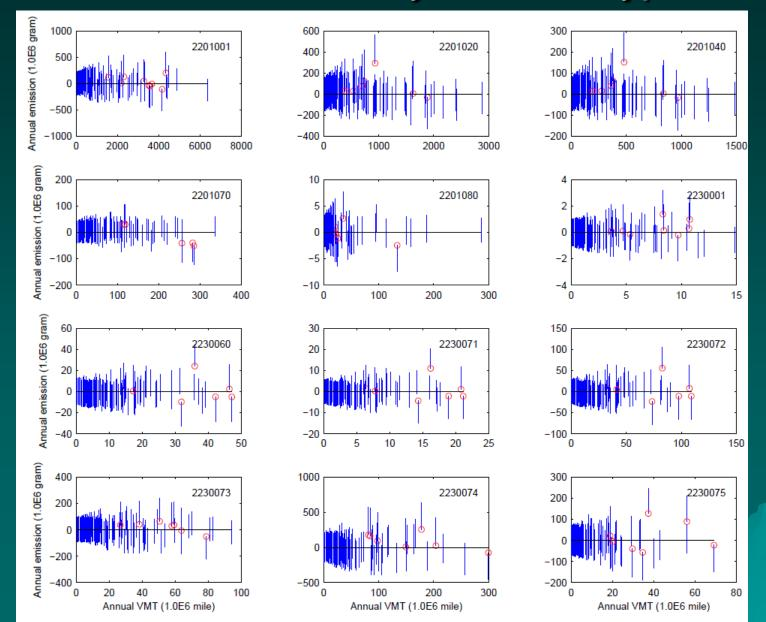
Residual Fraction of Total CO Emissions



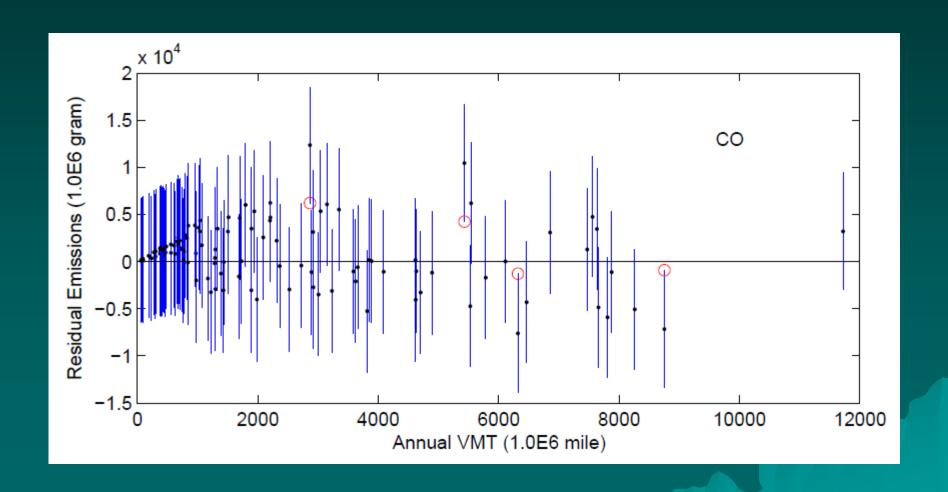
Residuals and 95% Confidence Level of Total NOx Emissions



Residuals and 95% Confidence Level of NOx Emissions by Vehicle Types



Residuals and 95% Confidence Level of Total CO Emissions



Residuals and 95% Confidence Level of CO Emissions by Vehicle Types

