

UNITED STATES ENVIRONMENTAL PROTECTION AGENCY WASHINGTON, DC 20460

OFFICE OF CHEMICAL SAFETY AND POLLUTION PREVENTION

November 17, 2016

Anna Armstrong Agent for RedEagle International, LLC RedEagle International, LLC c/o Wagner Regulatory Associates, Inc. P.O. Box 640 Hockessin, DE 19707

Subject: Label Amendment – Add Non-Crop Use Product Name: RedEagle Flumioxazin 51% WDG-Noncrop EPA Registration Number: 85678-35 Application Date: August 23, 2016 Decision Number: 520964

Dear Ms. Armstrong:

The amended label referred to above, submitted in connection with registration under the Federal Insecticide, Fungicide and Rodenticide Act, as amended, is acceptable. This approval does not affect any conditions that were previously imposed on this registration. You continue to be subject to existing conditions on your registration and any deadlines connected with them.

A stamped copy of your labeling is enclosed for your records. This labeling supersedes all previously accepted labeling. You must submit one copy of the final printed labeling before you release the product for shipment with the new labeling. In accordance with 40 CFR 152.130(c), you may distribute or sell this product under the previously approved labeling for 18 months from the date of this letter. After 18 months, you may only distribute or sell this product if it bears this new revised labeling or subsequently approved labeling. "To distribute or sell" is defined under FIFRA section 2(gg) and its implementing regulation at 40 CFR 152.3.

Should you wish to add/retain a reference to the company's website on your label, then please be aware that the website becomes labeling under the Federal Insecticide Fungicide and Rodenticide Act and is subject to review by the Agency. If the website is false or misleading, the product would be misbranded and unlawful to sell or distribute under FIFRA section 12(a)(1)(E). 40 CFR 156.10(a)(5) list examples of statements EPA may consider false or misleading. In addition, regardless of whether a website is referenced on your product's label, claims made on the website may not substantially differ from those claims approved through the registration process. Therefore, should the Agency find or if it is brought to our attention that a website contains false or misleading statements or claims substantially differing from the EPA approved registration, the website will be referred to the EPA's Office of Enforcement and Compliance.

Page 2 of 2 EPA Reg. No. 85678-35 Decision No. 520964

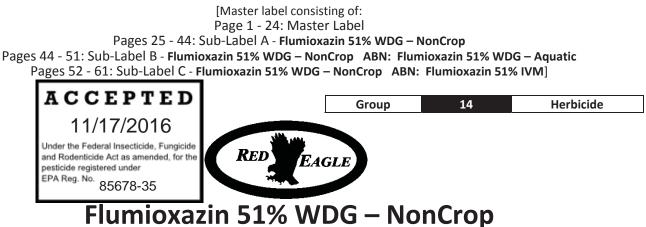
Your release for shipment of the product constitutes acceptance of these conditions. If these conditions are not complied with, the registration will be subject to cancellation in accordance with FIFRA section 6. If you have any questions, please contact Driss Benmhend by phone at (703) 308-9525, or via email at <u>Benmhend.driss@epa.gov</u>.

Sincerely;

And hand for,

Shaja B. Joyner, Product Manager 20 Fungicide and Herbicide Branch Registration Division (7505P) Office of Pesticide Programs

Enclosure



Non-Crop Herbicide

For Use in Container and Field Grown Conifers (Including Christmas Trees) and Deciduous Trees, Around Established Woody Ornamentals in Landscapes, To Maintain Bare Ground Non-Crop Areas, Conifer and Poplar Re-Forestation Sites, and Dormant Turfgrass

For The Management of Undesirable Aquatic Vegetation in Slow Moving or Quiescent Waters

For Use To Maintain Bare Ground Non-Crop Areas

Active Ingredient:	By Wt.
Flumioxazin*	
Other Ingredients:	49%
Total:	
*2-[7-fluoro-3,4-dihydro-3-oxo-4-(2-propynyl)-2H-1,4-benzoxazin-6-yl]-4,5,6,7-tetrahydro-1 H-isoindole-	1,3(2H)-dione

KEEP OUT OF REACH OF CHILDREN

CAUTION/PRECAUCION

Si usted no entiende la etiquette, busque a alguien para que se la explique a usted detalle. (If you do not understand the label, find someone to explain it to you in detail.)

	FIRST AID			
IF ON SKIN OR	• Take off contaminated clothing.			
CLOTHING:	 Rinse skin immediately with plenty of water for 15-20 minutes. 			
CLOTHING.	Call a poison control center or doctor for treatment advice.			
	Move person to fresh air.			
IF INHALED:	• If person is not breathing, call 911 or an ambulance, then give artificial respiration, preferably by mouth-to-mouth if possible.			
	Call a poison control center or doctor for further treatment advice.			
	• Hold eye open and rinse slowly and gently with water for 15-20 minutes.			
IF IN EYES:	• Remove contact lenses, if present, after the first 5 minutes, then continue rinsing.			
	Call a poison control center or doctor for treatment advice.			
	Call a poison control center or doctor immediately for treatment advice.			
	 Have person sip a glass of water if able to swallow. 			
IF SWALLOWED:	• Do not induce vomiting unless told to by the poison control center or doctor.			
• Do not give anything to an unconscious person.				
	HOT LINE NUMBER			
Have the product of	container or label with you when calling a poison control center or doctor, or going for treatment.			

Have the product container or label with you when calling a poison control center or doctor, or going for treatment. For 24-Hour Medical Emergency Assistance (Human or Animal) call: **1-800-222-1222**. For Chemical Emergency Assistance (Spill, Leak, Fire, or Accident) call CHEMTREC: **1-800-424-9300**.

Manufactured For:

RedEagle International LLC 5143 S. Lakeland Dr., Suite 3 Lakeland, FL 33813 EPA Reg. No.: 85678-35 EPA Est. No.:

Net Contents:

PRECAUTIONARY STATEMENTS HAZARDS TO HUMANS & DOMESTIC ANIMALS CAUTION

Harmful if absorbed through the skin or inhaled. Avoid contact with skin, eyes, or clothing. Causes moderate eye irritation. Avoid breathing dust and spray mist.

PERSONAL PROTECTIVE EQUIPMENT (PPE)

Some of the materials that are chemical-resistant to this product are listed below.

Applicators and other handlers must wear:

- long-sleeved shirt and long pants
- chemical-resistant gloves made of any waterproof material such as polyethylene or polyvinyl chloride
- shoes and socks

Follow manufacturer's instructions for cleaning/maintaining PPE. If there are no such instructions for washables exist, use detergent and hot water. Keep and wash PPE separately from other laundry.

Users should:

USER SAFETY RECOMMENDATIONS

- Wash hands before eating, drinking, chewing gum, using tobacco or using the toilet.
- Remove clothing/PPE immediately if pesticide gets inside. Then wash thoroughly and put on clean clothing.
- Remove PPE immediately after handling this product. Wash the outside of gloves before removing. As soon as possible, wash thoroughly and change into clean clothing.

ENVIRONMENTAL HAZARDS

Flumioxazin 51% WDG – NonCrop is toxic to non-target plants and aquatic invertebrates. Do not apply to water except as specified on the label, to areas where surface water is present or to intertidal areas below the mean high water mark. Drift or runoff may be hazardous to non-target plants and aquatic organisms in neighboring areas, if not used in accordance to the label directions. Do not apply where runoff is likely to occur. Do not apply when weather conditions favor drift from treated areas. Do not contaminate water when disposing of equipment washwaters or rinsate.

This pesticide is toxic to plants and must be used strictly in accordance with the drift and run-off precautions on this label in order to minimize off-site exposures.

Under some conditions Flumioxazin 51% WDG – NonCrop may have a potential to run-off to surface water or adjacent land.

Where possible, use methods which reduce soil erosion, such as no till, limited till and contour plowing; these methods also reduce pesticide run-off. Use vegetation filter strips along rivers, creeks, streams, wetlands, or on the downhill side of fields, where run-off could occur to minimize water run-off.

[Note to EPA reviewer: If this product is shipped in containers greater than 50 lbs., the following environmental hazard statement will be added to the label:

Do not discharge effluent containing this product into lakes, streams, ponds, estuaries, oceans, or other waters unless in accordance with the requirements of a National Pollutant Discharge Elimination System (NPDES) permit and the permitting authority has been notified in writing prior to discharge. Do not discharge effluent containing this product to sewer systems without previously notifying the local sewage treatment plant authority. For guidance contact your State Water Board or Regional Office of the EPA.]

PHYSICAL OR CHEMICAL HAZARDS

Do not mix or allow coming in contact with oxidizing agent. Hazardous chemical reaction may occur.

DIRECTIONS FOR USE

It is a violation of Federal Law to use this product in a manner inconsistent with its labeling.

READ ENTIRE LABEL. USE STRICTLY IN ACCORDANCE WITH PRECAUTIONARY STATEMENTS AND DIRECTIONS, AND WITH APPLICABLE STATE AND FEDERAL REGULATIONS.

Do not apply this product in a way that will contact workers or other persons, either directly or through drift. Only protected handlers may be in the area during application. For any requirements specific to your State or Tribe, consult the agency responsible for pesticide regulation.

AGRICULTURAL USE REQUIREMENTS

Use this product only in accordance with its labeling and with the Worker Protection Standard, 40 CFR Part 170. This Standard contains requirements for the protection of agricultural workers on farms, forests, nurseries, and greenhouses, and handlers of agricultural pesticides. It contains requirements for training, decontamination, notification, and emergency assistance. It also contains specific instructions and exceptions pertaining to the statements on this label about personal protective equipment (PPE) and restricted-entry interval. The requirements in this box only apply to uses of this product that are covered by the Worker Protection Standard.

Do not enter or allow worker entry into treated areas during the restricted entry interval (REI) of 12 hours.

The following PPE is required for early entry into treated areas that is permitted under the Worker Protection Standard and that involves contact with anything that has been treated, such as plants, soil, or water.

- Coveralls
- Chemical-resistant gloves made of any waterproof material
- Shoes plus socks

NON-AGRICULTURAL USE REQUIREMENTS

The requirements in this box apply to uses of this product that are NOT within the scope of the Worker Protection Standards for agricultural pesticides (40 CFR Part 170). The WPS applies when this product is used to produce agricultural plants on farms, forest, nurseries, or greenhouses.

Keep all unprotected persons out of operating areas, or vicinity where there may be drift.

Do not enter or allow others to enter treated areas until sprays have dried.

RESISTANCE MANAGEMENT

Flumioxazin 51% WDG – NonCrop is a Group 14 herbicide. Any weed population may contain or develop plants naturally resistant to **Flumioxazin 51% WDG – NonCrop** and other Group 14 herbicides. Weed species with acquired resistance to Group 14 herbicides can eventually dominate the weed population if Group 14 herbicides are used repeatedly in the same field or in successive years as the primary method of control for targeted species. This may result in partial or total loss of control of those species by **Flumioxazin 51% WDG – NonCrop** or other Group 14 herbicides.

To delay herbicide resistance:

- Avoid using **Flumioxazin 51% WDG NonCrop** or other target site of action Group 14 herbicides that might have a similar target site of action, on the same weed species.
- Use tank mixtures or premixes with herbicides from different target site of action Groups as long as the involved products are all registered for the same use, have different sites of action and are both effective at the tank mix or prepack rate on the weed(s) of concern.
- Base use on a comprehensive Integrated Pest Management (IPM) program.
- Monitor treated weed populations for loss of field efficacy.
- Contact your local extension specialist, certified crop advisors and/or manufacturer for herbicide resistance management and/or integrated weed management measures for specific crops and resistant weed biotypes.

TANK MIXES NOTICE

Tank mixing and/or use of this product with another product that is not specifically and expressly authorized by the label shall be at the exclusive risk of user, applicator, and/or application advisor to the extent allowed by applicable law.

Read and follow the entire label of each product to be used in the tank mix with this product.

PRODUCT USE INFORMATION

Flumioxazin 51% WDG – NonCrop is a pre-emergence and early post-emergence herbicide for control of selected grass and broadleaf weeds in and around ornamental woody shrubs, deciduous trees and conifers (including Christmas trees) grown outdoors in containers or in the field (in ground), to maintain bare ground non-crop areas, conifer and poplar reforestation, and dormant warm season turfgrass.

Flumioxazin 51% WDG – NonCrop is a selective herbicide to maintain bare ground non-crop areas when used in accordance with this label. **Flumioxazin 51% WDG – NonCrop** is effective as a pre-emergence and/or post-emergence herbicide for control of selected grass and broadleaf weeds.

Flumioxazin 51% WDG – NonCrop controls weeds by inhibiting protoporphyrinogen oxidase, an essential enzyme required by plants for chlorophyll biosynthesis. Seedling weeds are controlled pre-emergence when exposed to sunlight following contact with the soil applied herbicide.

Flumioxazin 51% WDG – NonCrop may cause spotting or speckling on foliage if the spray solution directly contacts actively growing plant foliage or green bark. Leaves that receive indirect (drift) spray contact may be affected in a similar manner. Translocation of Flumioxazin 51% WDG – NonCrop is limited, and under most conditions established and vigorously growing woody ornamentals will rapidly outgrow any injury symptoms. However, direct application to actively growing foliage can cause severe injury or death with sensitive ornamental plant species, especially in herbaceous bedding plants and flowers.

IMPORTANT: When applied as directed, plants listed on this label have shown tolerance to this product. However, **Flumioxazin 51% WDG – NonCrop** is a very active herbicide and the user must exercise responsible judgment and caution until familiarity is gained with **Flumioxazin 51% WDG – NonCrop**. Due to variability within species, crop growth stage, environmental conditions and application techniques, test this product under local growing conditions on a small number of plants and evaluate for 4 - 6 weeks for phytotoxicity. Testing this product on a small number of plants will determine if the herbicide can be used safely on a widespread application. Neither the seller nor the manufacturer of this product has investigated the safety to plants not listed on the label.

PRODUCT INFORMATION

Flumioxazin 51% WDG – NonCrop is a fast acting contact herbicide that controls selected submersed, emergent, and floating aquatic weeds. It is most effective when applied to young, actively growing weeds in water with a pH of less than 8.5.

Flumioxazin 51% WDG – NonCrop may be applied to the following quiescent or slow moving bodies of water:

- Bayous
- Canals
- Drainage ditches
- Lakes
- Marshes
- Ponds (including golf course ponds)
- Reservoirs

Application of **Flumioxazin 51% WDG – NonCrop** to public aquatic areas may require special approval and/or permits. Consult with local state agencies, if required.

USE RESTRICTIONS - FOR TERRESTRIAL USES

- Do not apply in enclosed greenhouse structures if plants are present.
- Do not move plants for 24 hours into enclosed greenhouses until the area treated with this product has been watered.
- Do not apply when weather conditions favor spray drift from treated areas.
- Do not graze treated fields or hay to livestock.
- Do not incorporate into soil after application.
- Do not apply this product through any type of irrigation system.
- Do not apply when plants are under stress from insects, diseases, animals or winter injury, planting shock or any other stresses.
- Do not apply to stressed or diseased trees and ornamentals only apply to healthy established trees and ornamentals.
- Do not apply more than 12 oz. of this product per acre per application.
- Do not apply more than 24 oz. of this product per acre per year.

USE PRECAUTIONS - FOR SURFACE & SUBSURFACE WATER TREATMENT

- There is no post-application holding restriction against use of treated water for drinking or recreational purposes (e.g., swimming, fishing).
- Treated water may be used for irrigation purposes on turf and landscape ornamentals as outlined in the Irrigation Restrictions Following Application table.

USE RESTRICTIONS - FOR SURFACE & SUBSURFACE WATER TREATMENT

- Do not apply to intertidal or estuarine areas.
- Do not retreat the same section of water within 28 days of application. In areas with dense weed vegetation only treat ½ the water body at one time and wait 10 14 days before treating the remaining area.
- Do not use treated water for irrigation purposes on food crops until at least five (5) days after application.
- Do not use in water utilized for crawfish farming.
- Do not retreat the same section of water with this product more than 6 times per year.

• Do not exceed 400 ppb of this product during any one application.

USE RESTRICTIONS - FOR IVM

- Do not apply when weather conditions favor spray drift from treated areas.
- Do not incorporate into soil after application.
- Do not apply this product through any type of irrigation system.
- Do not apply more than 12 oz. of this product per acre per application.
- Do not apply more than 24 oz. of this product per acre per year.
- Do not apply to moist or wet desirable plant foliage.
- Do not apply within 300 feet of non-dormant pome or stone fruit crops.
- Do not apply when the crop or weeds are under stress due to drought, excessive water and extremes in temperatures or disease.

USE PRECAUTIONS - FOR IVM

- Treatment of powdery, dry soil or light sandy soil when there is little to no likelihood of rainfall soon after may result in off target movement and possible damage to actively growing susceptible crops when soil particles are moved by wind or water. Do not apply when these soil and environmental conditions are present.
- Spray equipment used to apply Flumioxazin 51% WDG NonCrop should not be used to make applications with
 other products to any desirable plant foliage, as equipment with product residue remaining may result in crop injury
 to subsequently treated crops or plants.

PRE-EMERGENCE APPLICATION

Pre-emergence weed control with **Flumioxazin 51% WDG – NonCrop** is most effective when applied to clean, weed free soil surfaces prior to weed emergence. Moisture is necessary to activate **Flumioxazin 51% WDG – NonCrop** on soil for residual weed control. Dry weather following application of **Flumioxazin 51% WDG – NonCrop** may reduce effectiveness. However, when adequate moisture is received after dry conditions, this product will control susceptible germinating weeds.

When adequate moisture is not received soon after **Flumioxazin 51% WDG – NonCrop** is applied to soil, weed control may be improved by utilizing shallow cultivation. If weeds begin to emerge, irrigate ($\frac{1}{2}$ " of water) or cultivate uniformly with shallow tillage equipment that will not damage the crop. Do not deep cultivate as this reduces the effectiveness of **Flumioxazin 51% WDG – NonCrop**.

POST-EMERGENCE APPLICATION

The most effective post-emergence weed control with **Flumioxazin 51% WDG – NonCrop** occurs when applied in combination with a surfactant to weeds less than 2 inches in height. Apply **Flumioxazin 51% WDG – NonCrop** only to actively growing weeds. Applying this product under conditions that do not promote active weed growth will reduce herbicide effectiveness. This product is most effective when applied under sunny conditions at temperatures above 65°F.

Flumioxazin 51% WDG – NonCrop is rainfast 1 hour after application. Do not apply if rain is expected within 1 hour of application or efficacy may be reduced.

SOIL CHARACTERISTICS

Application of **Flumioxazin 51% WDG – NonCrop** to soils with high organic matter and/or high clay content may require higher dosages than with soils with low organic matter and/or low clay content. Application to cloddy seedbeds can result in reduced weed control.

CARRIER VOLUME AND SPRAY PRESSURE

Pre-Emergence Application

To ensure uniform coverage when using boom sprayers, use 10 - 30 gals. of spray solution per acre. When making backpack applications, apply 50 - 100 gals. of spray solution per acre. Ensure that nozzle selection meets manufacturer's gallonage and pressure specifications for pre-emergence herbicide application.

Post-Emergence Application

To ensure thorough coverage when using boom sprayers, apply 15 - 30 gals. of spray solution per acre. Apply 20 - 30 gals. per acre when using a boom sprayer if dense vegetation or heavy residue is present on the soil surface. When applying with a backpack sprayer, apply 1 gal. of spray solution per 500 - 1,000 sq. ft. Ensure nozzle selection meets manufacturer's gallonage and pressure specifications for post-emergence herbicide application.

CARRIER VOLUME AND SPRAY PRESSURE - FOR IVM

Pre-Emergence Application

To ensure uniform coverage, use at least 10 gals. of spray solution per acre. Nozzle selection should meet manufacturer's gallonage and pressure specifications for pre-emergence herbicide application.

Post-Emergence Application

To ensure thorough coverage, use at least 15 gals. of spray solution per acre. Use at least 20 gals per acre if dense vegetation or heavy residue is present on the soil surface. Nozzle selection should meet manufacturer's gallonage and pressure specifications for post-emergence herbicide application.

ADDITIVES

Post-Emergence Application

When applying **Flumioxazin 51% WDG – NonCrop** after weeds emerge, mix with an agronomically approved adjuvant. Mix **Flumioxazin 51% WDG – NonCrop** with a crop oil concentrate that contains at least 15% emulsifiers and 80% oil or a non-ionic surfactant containing at least 80% active ingredient when applying this product as part of a post-emergence weed control program. Verify mixing compatibility with a jar test before using. Do not mix **Flumioxazin 51% WDG – NonCrop** with a surfactant when applying over the top of dormant woody ornamentals or conifer trees.

A spray-grade nitrogen source (either ammonium sulfate at 2.0 - 2.5 lbs./A or a 28 - 32% nitrogen solution at 1 - 2 qts./A) may be added to the spray mixture along with a crop oil concentrate or non-ionic surfactant to enhance weed control. The addition of a nitrogen source does not replace the need for crop oil concentrate or non-ionic surfactant.

ADDITIVES

When applying **Flumioxazin 51% WDG – NonCrop** to the foliage of floating or emerged aquatic weeds, mix with an adjuvant approved for use in aquatic sites. Mix **Flumioxazin 51% WDG – NonCrop** with a non-ionic surfactant containing at least 80% active ingredient. Follow adjuvant manufacturer's label rates. Verify mixing compatibility with a jar test before using.

JAR TEST TO DETERMINE COMPATIBILITY OF ADJUVANTS AND FLUMIOXAZIN 51% WDG – NONCROP HERBICIDE

Perform a jar test before mixing commercial quantities of this product, when using this product for the first time, when using new adjuvants, or when a new water source is being used.

- 1. Add 1 pt. of water to a quart jar. Make sure that the water is from the same source and is the same temperature as the water used in the spray tank mixing operation.
- 2. Add 3 grams (approximately 1 level tsp.) of **Flumioxazin 51% WDG NonCrop** for the 8 oz./A rate or 4 grams (approximately 1 ½ tsp.) for 12 oz./A rate to the jar. Gently mix until product disperses.
- 3. Add 60 mL (4 Tbsp. or 2 fl. oz.) of additive to the quart jar and gently mix.
- 4. If nitrogen is being used, add 16 mL (1 Tbsp.) of the 28 32% nitrogen source to the quart jar. If ammonium sulfate is being used, add 19 grams of AMS to the quart jar in place of the 28 32% nitrogen.
- 5. Place cap on jar, invert 10 times, let stand for 15 minutes, evaluate.
- 6. An ideal tank mix combination will be uniform and free of suspended particles. If any of the following conditions are observed reconsider the choice of adjuvant:
 - a) Layer of oil or globules on the solution surface.
 - b) Flocculation: Fine particles in suspension or as a layer on the bottom of the jar.
 - c) Clabbering: Thickening texture (coagulated) like gelatin.

APPLICATION EQUIPMENT

IMPORTANT: Thoroughly clean spray equipment, including all tanks, hoses, booms, screens, and nozzles, after application of **Flumioxazin 51% WDG – NonCrop**. Equipment with this product's residue remaining in the system may result in crop injury to subsequently treated crops.

SPRAYER PREPARATION

Before applying **Flumioxazin 51% WDG – NonCrop**, clean the spray tank, as well as all hoses and booms to ensure no residue from the previous spraying operation remains in the sprayer. Some pesticides, including but not limited to the sulfonylurea and phenoxy herbicides, are active at very small amounts and can cause crop injury when applied to susceptible crops. Clean spray equipment according to the manufacturer's directions for the last product used before the equipment is used to apply this product. If 2 or more products were tank mixed prior to this product application, follow the most restrictive cleanup procedure on the label of all products.

MIXING INSTRUCTIONS

1. Fill clean spray tank $\frac{1}{2}$ - $\frac{2}{3}$ of desired level with clean water.

- To ensure a uniform spray mixture, pre-slurry the required amount of Flumioxazin 51% WDG NonCrop with water prior to addition to the spray tank. Use a minimum of 1 gal. of water per 10 oz. of Flumioxazin 51% WDG NonCrop.
- 3. While agitating, slowly add the pre-slurried mixture to the spray tank. Agitation should create a rippling or rolling action on the water surface.
- 4. If tank mixing **Flumioxazin 51% WDG NonCrop** with other labeled herbicides, add water soluble bags first, followed by dry formulations, flowables, emulsifiable concentrates and then solutions. Prepare no more spray mixture than is required for the immediate spray operation.
- 5. Add any required adjuvants.
- 6. Fill spray tank to desired level with water. Continue agitation until spray solution has been applied.
- 7. Mix only the amount of spray solution that can be applied the day of mixing. Apply Flumioxazin 51% WDG NonCrop within 12 hours of mixing.

MIXING INSTRUCTIONS

- 1. Mix with water having pH of 5 7. If pH is higher than 7, use an appropriate buffer to reduce pH to desirable range
- 2. Fill clean spray tank ½ full of desired level with water and add buffering agent if necessary.
- 3. Add the required amount of this product to the spray tank while agitating.
- 4. Fill spray tank to desired level with water. Ensure that this product is thoroughly mixed before making applications. Agitation should continue until spray solution has been applied.
- 5. Mix only the amount of spray solution that can be applied the day of mixing. Apply this product within 12 hours of mixing.

SPRAYER CLEANUP

If spray equipment is dedicated to application of aquatic herbicides, be sure to completely drain the spray tank and rinse the application equipment thoroughly, including the inside and outside of the tank and all in-line screens.

If spray equipment will be used for purposes other than applying aquatic herbicides, it must be thoroughly cleaned following application of **Flumioxazin 51% WDG – NonCrop**. Follow these steps to clean the spray equipment:

Except for dedicated bare ground herbicide application equipment, spray equipment must be cleaned each day following **Flumioxazin 51% WDG – NonCrop** application. After **Flumioxazin 51% WDG – NonCrop** is applied, use the following steps to clean the spray equipment:

- 1. Completely drain the spray tank and rinse the sprayer thoroughly, including the inside and outside of the tank and all in-line screens.
- 2. Fill the tank with clean water and flush all hoses, booms, screens, and nozzles.
- 3. Top off tank with clean water and household ammonia. Use 1 gal. of 3% household ammonia for every 100 gals. of water.
- 4. Circulate through sprayer for 5 minutes.
- 5. Flush all hoses, booms, screens, and nozzles for a minimum of 15 minutes.
- 6. Loosen any diaphragms before flushing the spray system, allowing cleaning solution to spray through the open diaphragm.
- 7. Drain tank completely.
- 8. Add enough clean water to the spray tank to flush hoses, booms, screens, and nozzles for 2 minutes.
- 9. Remove all nozzles and screens and rinse them with clean water.

APPLICATION EQUIPMENT

Application equipment must be clean and in good repair. Ensure nozzles are uniformly spaced on boom and frequently checked for accuracy.

BROADCAST APPLICATION

Apply **Flumioxazin 51% WDG** – **NonCrop** and this product's tank mixes, with ground equipment using standard commercial sprayers equipped with nozzles designed to deliver the desired spray pressure and spray volume.

BAND APPLICATION

When banding, use proportionately less water and Flumioxazin 51% WDG – NonCrop per acre.

BACKPACK APPLICATION

When applying **Flumioxazin 51% WDG – NonCrop** with a backpack sprayer follow all above restrictions. Calibrate backpack sprayers to deliver 1 gal. of spray solution per 500 - 1,000 sq. ft.

For Backpack Applications of Flumioxazin 51% WDG – NonCrop at 10 oz. per Acre For terrestrial uses:

- Do not apply more than 12 oz. of this product per acre per application.
- Do not apply more than 24 oz. of this product per acre per year.

Application Volume	Amount of Flumioxazin 51% WDG – NonCrop to mix in 1 gal. of water	Amount of Flumioxazin 51% WDG – NonCrop to mix in 2 gals. of water	Amount of Flumioxazin 51% WDG – NonCrop to mix in 3 gals. of water
1 gal. per 500 sq. ft. (= 87 GPA)	1 ¼ tsp.	2 ½ tsp.	3 ¾ tsp.
1 gal. per 750 sq. ft. (= 58 GPA)	1 ¾ tsp.	3 ¾ tsp.	5 ¼ tsp.
1 gal. per 1,000 sq. ft. (= 43.5 GPA)	2 ½ tsp.	5 tsp.	7 ½ tsp.

1 level teaspoon (tsp.) holds 2.8 grams of Flumioxazin 51% WDG – NonCrop.

Example: Applicator wants to spray 1 gal. of **Flumioxazin 51% WDG – NonCrop** solution per 1,000 sq. ft. of ground bed, and wants to mix up 2 gals. of spray solution. Therefore, applicator would mix 5 teaspoons of **Flumioxazin 51% WDG – NonCrop** in 2 gals. of water.

HANDGUN APPLICATION

Applications may also be made using a handgun sprayer. Use a spray volume of at least 40 gals per acre to insure uniform coverage.

AERIAL APPLICATION

[Aerial applications are limited to maintaining weed free railroad beds, railroad yards and surrounding areas and military installations.]

To obtain satisfactory weed control with aerial application of **Flumioxazin 51% WDG – NonCrop**, coverage must be uniform. When applied by air, this product may not provide adequate control of some submersed weeds. Do not spray when drift is possible or when wind velocity is more than 10 mph. Do not spray **Flumioxazin 51% WDG – NonCrop** within 200 feet of dwellings, adjacent sensitive crops or environmentally sensitive areas. To obtain satisfactory application and drift, the following directions must be observed:

Volume Pressure

Apply **Flumioxazin 51% WDG – NonCrop** in 5 - 10 gals. of water per acre, with a maximum spray pressure of 40 PSI. Application at less than 5 gals. per acre may not provide adequate weed control. Higher gallonage applications generally provide more consistent weed control.

Nozzles and Nozzle Operation

Use nozzles that produce flat or hollow cone spray patterns. Use non-drip type nozzles such as diaphragm type nozzles to avoid unwanted discharge of spray solution. The nozzle must be directed toward the rear of the aircraft, at an angle between 0° and 15° downward. Do not place nozzles on the outer 25% of the wings or rotors.

Adjuvants

Refer to the additive section or the tank mix partners label for adjuvant recommendation.

CALIBRATION TABLE

Flumioxazin 51% WDG – NonCrop Rates Oz./A	Flumioxazin 51% WDG – NonCrop Rates Grams/Gal.	Flumioxazin 51% WDG – NonCrop Rates Per Gal.
8	2.3	¾ tsp.
10	2.8	1 level tsp.
12	3.4	1 ¼ tsp.

IRRIGATION RESTRICTIONS FOLLOWING APPLICATION

Application Method	Application Rate	Average Water Depth	Turf and Landscape Ornamentals	Ornamentals Grown for Production in Greenhouse and Nursery
Surface Spray	6 - 12 oz. per	Greater than 3 feet	None	5 days

	surface acre	Less than 3 feet	12 hours	5 days
	Less than 200 ppb	N/A	1 day	5 days
Subsurface	200 - 300 ppb	N/A	2 days	5 days
	300 - 400 ppb	N/A	3 days	5 days

SPRAY DRIFT REDUCTION

Avoiding spray drift at the application site is the responsibility of the applicator. The interaction of many equipment and weather-related factors determine the potential for spray drift. The applicator is responsible for considering all these factors when making decisions.

Do not apply under circumstances where possible drift to unprotected persons or to food, forage or other plantings that might be damaged or crops thereof rendered unfit for sale, use or consumption can occur. These precautions are not applicable for subsurface injection by closed systems.

- Use the largest droplet size consistent with acceptable efficacy. Formation of very small droplets may be minimized by appropriate nozzle selection, by orienting nozzles away from the air stream as much as possible and by avoiding excessive spray boom pressure. For ground boom and aerial applications, use medium or coarser spray nozzles according to ASAE 572 definition for standard nozzles or a volume mean diameter (VMD) of 300 microns or greater for spinning atomizer nozzles.
- Make aerial or ground or watercraft-based surface applications when the wind velocity favors on-target product deposition. Apply only when the wind speed is less than or equal to 10 mph. For all non-aerial applications, wind speed must be measured adjacent to the application site on the upwind side, immediately prior to application.
- Do not make aerial or ground applications into areas of temperature inversions. Inversions are characterized by stable air and increasing temperatures with increasing distance above the ground. Mist or fog may indicate the presence of an inversion in humid areas. Where permissible by local regulations, the applicator may detect the presence of an inversion by producing smoke and observing a smoke layer near the ground surface.
- Low humidity and high temperatures increase the evaporation rate of spray droplets and therefore the likelihood of increased spray drift. Avoid spraying during conditions of low humidity and/or high temperatures.
- All aerial and ground application equipment must be properly maintained and calibrated using appropriate carriers.
- For ground boom applications, apply with nozzle height no more than 4 ft. above the ground or crop canopy.

Properly maintain and calibrate all aerial and ground and water based application equipment. Where states have more stringent regulations, they should be observed.

WEEDS CONTROLLED

When **Flumioxazin 51% WDG – NonCrop** is applied pre-emergence or post-emergence at specified rates and weed stages, the following grasses and broadleaf weeds are controlled:

COMMON NAME	SCIENTIFIC NAME	
Alyssum, Hoary	Berteroa incana	
Amaranth		
Palmer	Amaranthus palmeri	
Spiny	Amaranthus spinosus	
American Burnweed	Erechtites hieracifolia	
Barnyardgrass*	Echinochloa crus-galli	
Beggarweed, Florida	Desmodium tortuosum	
Bittercress, Hairy	Cardamine hirsuta	
Bluegrass, Annual*	Poa annua	
Burclover, California	Medicago polymorpha	
Carpetweed	Mollugo verticillata	
Chamberbitter	Phyllanthus urinaria	
Chickweed		
Common	Stellaria media	
Mouseear	Cerastium vulgatum	
Crabgrass		
Large*	Digitaria sanguinalis	
Smooth*	Digitaria ischaemum	
Southern*	Digitaria ciliaris	

Table 1. Weeds Controlled by Flumioxazin 51% WDG – NonCrop

*pre-emergence control only.

COMMON NAME	SCIENTIFIC NAME	
Croton, Tropic	Croton glandulosus var. septentrionalis	
Dandelion*	Taraxacum officinale	
Dogfennel	Eupatorium capillifolium	
Doveweed	Murdannia nudiflora	
Eclipta	Eclipta prostrata	
Filaree, Redstem*	Erodium cicutarium	
Foxtail		
Bristly*	Setaria verticillata	
Giant*	Setaria faberi	
Green*	Setaria viridis	
Yellow*	Setaria glauca	
Galinsoga, Hairy	Galinsoga ciliata	
Geranium, Carolina	Geranium carolinianum	
Goosegrass*	Eleusine indica	
Groundsel, Common	Senecio vulgaris	
Groundsel Tree	Baccharis halimifolia	
Henbit	Lamium amplexicaule	
Horseweed*	Conyza Canadensis	
Indigo, Hairy	Indigofera hirsute	
Ivy, Ground*	Glechoma hederacea	
Jimsonweed	Datura stramonium	
Kochia	Kochia scoparia	
Kyllinga, Green*	Kyllinga brevifolia	
Lady's Thumb	Polygonum persicaria	
Lambsquarters, Common	Chenopodium album	
Liverwort	Marchantia polymorpha	
Lovegrass, California*	Eragrostis diffusa	
Mallow		
Common	Malva neglecta	
Little	Malva parviflora	
Venice	Hibiscus trionum	
Marsh Parsley	Apium leptophyllum	
Marsh Yellowcress	Rorippa islandica	
Mayweed*	Anthemis cotula	
Morningglory		
Entireleaf	Ipomoea hederacea var. integriuscula	
Ivyleaf	Ipomoea hederacea	
Red/Scarlet	Ipomoea coccinea	
Smallflower	Jacquemontia tamnifolia	
Tall	Ipomoea purpurea	
Moss	Bryum spp.	
Mulberry Weed	Fatoua villosa	
Mustard		
Tumble	Sisymbrium altissimum	
Wild	Brassica kaber	
Nightshade		
Black	Solanum nigrum	
Eastern Black	Solanum nyrum	
Hairy	Solanum sarrachoides	
Northern Willowherb	Epilobium ciliatum	
Panicum		
Fall*	Panicum dichotomiflorum	
Texas*	Panicum texanum	
Parsley Piert	Alchemilla arvensis	
Pearlwort, Birdseye*	Sagina procumbens	
*pre-emergence control only	Sugina procumbens	(continued)

*pre-emergence control only.

COMMON NAME	SCIENTIFIC NAME
Pennycress, Field	Thlaspi arvense
Phyllanthus, Longstalked	Phyllanthus tenellus
Pigweed	
Prostrate	Amaranthus blitoides
Redroot	Amaranthus retroflexus
Smooth	Amaranthus hybridus
Tumble	Amaranthus albus
Pineapple-weed*	Matricaria matricarioides
Plantain	
Broadleaf*	Plantago major
Buckhorn*	Plantago lanceolate
Poinsettia, Wild	Euphorbia heterophylla
Puncturevine	Tribulus terrestris
Purslane, Common	Portulaca oleracea
Pusley, Florida	Richardia scabra
Ragweed	
Common	Ambrosia artemisiifolia
Giant	Ambrosia trifida
Redmaids	Calandrinia ciliata
Redweed	Melochia corchorifolia
Rocket, Yellow	Barbarea vulgaris
Senna, Coffee	Cassia occidentalis
Sesbania, Hemp	Sesbania exaltata
Shepherd's Purse	Capsella bursa-pastoris
Sida, Prickly (Teaweed)	Sida spinosa
Signalgrass*	Brachiaria platyphylla
Smartweed, Pennsylvania	Polygonum pensylvanicum
Sowthistle, Annual	Sonchus oleraceus
Spiderwort, Tropical	Commelina benghalensis
Spurge	
Petty	Euphorbia peplus
Prostrate	Euphorbia humistrata Engelm
Spotted	Euphorbia maculata
Starbur, Bristly*	Acanthospermum hispidum
Tassel-flower	Emilia spp.
Thickhead	Crassocephalum crepidioides
Thistle	
Canada*	Cirsium arvense
Russian	Salsola iberica
Velvetleaf	Abutilon theophrasti
Waterhemp	
Common	Amaranthus rudis
Tall	Amaranthus tuberculatus
Woodsorrel, Yellow*	Oxalis stricta
*pre-emergence control only	

*pre-emergence control only.

DIRECTIONS FOR USE

TO CONTROL FLOATING AND EMERGED WEEDS USING SURFACE APPLICATION

Flumioxazin 51% WDG – NonCrop will control weeds and algae listed in Table 1 when applied as a broadcast spray with appropriate equipment. For best results, apply **Flumioxazin 51% WDG – NonCrop** to the foliage of actively growing weeds.

Table 1. Floating and Emerged Weeds

COMMON NAME	SCIENTIFIC NAME
Alligator Weed	Alternanthera philoxeroides
Duckweed*	Lemna spp.
Frog's-bit	Limnobium spongia
Water Fern	Salvinia spp.
Water Lettuce	Pistia stratiotes
Watermeal*	Wolffia spp.
Water Pennywort	Hydrocotyle spp.
Filamentous Algae	Pithophora
Filamentous Algae	Cladophora

*200 ppb water concentration is required to treat duckweed and watermeal – see **DIRECTIONS FOR USE TO CONTROL SUBMERSED AND FLOATING** WEEDS USING SUBSURFACE APPLICATIONS section for additional application information.

SURFACE APPLICATION

Flumioxazin 51% WDG – NonCrop product as a broadcast spray at 6 - 12 ounces of formulated product per acre plus an adjuvant approved for use in aquatics.

Flumioxazin 51% WDG – NonCrop is a contact herbicide that quickly degrades in the water column so plants that do not initially come in contact with the herbicide will not be controlled. Apply **Flumioxazin 51% WDG – NonCrop** in a minimum of 30 gallons of water per acre to all areas of the water body where weeds exist. Coverage is essential for effective control as all floating weeds need to be exposed to lethal concentrations in all parts of the water body. Any untreated escapes or re-introductions of plants that were not treated will reestablish in areas where surface weeds had previously been controlled. If a second application is required to provide control, make the treatment once weeds are first observed, but no sooner than 28 days after the last treatment.

Application of **Flumioxazin 51% WDG – NonCrop** during early morning hours enhances weed control. When applying to densely packed actively growing surface weeds, ensure adequate coverage. Rapid decomposition of vegetation resulting from herbicide treatment can result in loss of oxygen in water. A sudden decrease in dissolved oxygen can result in fish suffocation. If aquatic vegetation is dense, treat floating surface weeds in sections to avoid a rapid decrease in dissolved oxygen.

Flumioxazin 51% WDG – NonCrop may be tank mixed with 2,4-D, diquat, glyphosate or other registered foliar applied herbicides for enhanced control of floating and emergent weeds.

Consult a manufacturer's label for specific rate restrictions and weeds controlled. Always follow the most restrictive label restrictions and precautions for all products used when making an applications involving tank mixes.

APPLICATION EQUIPMENT

Apply **Flumioxazin 51% WDG – NonCrop** with sprayers equipped with nozzles designed to deliver the desired spray pressure and spray volume. Apply by backpack or handgun sprayer, airboat, helicopter, airplane or other application equipment that will ensure thorough coverage of target plant foliage.

DIRECTIONS FOR USE IN ESTABLISHED CONTAINER AND FIELD GROWN CONIFERS (INCLUDING CHRISTMAS TREES)

Apply Flumioxazin 51% WDG – NonCrop as a single or split application to established container and field grown conifers, which includes applications to Christmas tree plantations. The conifers listed in Table 2 have exhibited tolerance to Flumioxazin 51% WDG – NonCrop only when the product is applied to dormant or hardened off plant material. If applied over the top of plant foliage, apply Flumioxazin 51% WDG – NonCrop before spring bud break or after conifers have sufficiently hardened off. During periods of cool, cloudy weather, use caution to ensure conifers have hardened off prior to herbicide application. Do not apply to conifers within 1 year of seedling emergence.

PRE-EMERGENCE APPLICATION

Apply 8 - 12 oz. (0.25 - 0.38 lb. a.i./A) of **Flumioxazin 51% WDG – NonCrop** per broadcast acre before weeds emerge. Apply to weed free, established conifers grown in containers or in the field (in ground). If possible, irrigate treated area with 0.5 - 0.75 inch of water immediately following application. Spray **Flumioxazin 51% WDG – NonCrop** directly over conifers listed in Table 2, provided bud break has not occurred or plants are hardened off. Needle burn may be observed on new flush if plants are actively growing at time of application. However, **Flumioxazin 51% WDG – NonCrop** will typically not effect subsequent growth. If conifers are not dormant or hardened off at time of application, and foliar injury cannot be tolerated, apply **Flumioxazin 51% WDG – NonCrop** as a directed spray, taking care to minimize direct contact or drift of sprays onto foliage. Mechanically incorporating **Flumioxazin 51% WDG – NonCrop** after application will disturb soil surfaces, which may reduce herbicidal efficacy. When applied before weed germination, **Flumioxazin 51% WDG – NonCrop** will control broadleaf and grassy weeds listed in Table 1.

POST-EMERGENCE APPLICATION

Apply 8 - 12 oz. (0.25 - 0.38 lb. a.i./A) of **Flumioxazin 51% WDG – NonCrop** per broadcast acre after weeds have emerged. **Flumioxazin 51% WDG – NonCrop** may be sprayed directly over conifers listed in Table 2, provided bud break has not occurred or plants are hardened off. Needle burn may be observed on new flush if plants are actively growing at time of application. However, **Flumioxazin 51% WDG – NonCrop** will typically not affect subsequent growth. If conifers are not dormant or hardened off at the time of application, and foliar injury cannot be tolerated, apply **Flumioxazin 51% WDG – NonCrop** as a directed spray, taking care to minimize direct contact or drift of sprays onto foliage.

If applied when weeds are actively growing and no larger than 2 inches in height, **Flumioxazin 51% WDG – NonCrop** will provide post-emergence control of broadleaf weeds and grasses listed in Table 1. Post-emergence control of **Flumioxazin 51% WDG – NonCrop** may be more effective with certain weed species, and may not control mature, stressed or hardened off weeds that are not actively growing at the time of application.

TANK MIXTURES FOR CONTAINER AND FIELD GROWN CONIFERS

Tank mixing **Flumioxazin 51% WDG – NonCrop** with other pre-emergence and post-emergence herbicides registered for use on conifers may provide a broader spectrum of weed control than **Flumioxazin 51% WDG – NonCrop** applied alone, **Flumioxazin 51% WDG – NonCrop** may also be applied as part of a post-emergence burndown program for control of annual and perennial weeds. Tank mixing **Flumioxazin 51% WDG – NonCrop** with glyphosate will increase the speed of burndown compared to glyphosate applied alone.

Flumioxazin 51% WDG – NonCrop may be tank mixed with products containing the following active ingredients labeled for use in conifers:

Clethodim	glyphosate*	oryzalin	prodiamine	simazine*
*Do not apply glyphosate or simazine to containerized ornamentals.				

IMPORTANT: Completely read and follow the label of any potential this product's tank mix partner. When tank mixing **Flumioxazin 51% WDG – NonCrop** with other herbicides, always follow the most restrictive label limitations and precautions on the label of any tank mix partner.

TOLERANT CONIFERS

Apply Flumioxazin 51% WDG – NonCrop to the conifer species listed in Table 2. If a desired conifer species is not listed in Table 2, evaluate the safety of Flumioxazin 51% WDG – NonCrop on a small number of plants under commercial growing conditions, and monitor plant response for 4 - 6 weeks for phytotoxicity. Testing Flumioxazin 51% WDG – NonCrop on a small number of plants will determine if this product can be used safely on a widespread basis.

RESTRICTIONS

- Do not apply more than 2 applications at 12 oz./A or 3 applications at 8 oz./A per year.
- Do not re-apply **Flumioxazin 51% WDG NonCrop** within 30 days.

COMMON NAME SCIENTIFIC NAME			
Thuja occidentalis			
Thuja orientalis			
Abies concolor			
Abies lasiocarpa			
Pseudotsuga menziesii			
Abies fraseri			
Abies grandis			
Abies procera			
Abies bornmuelleriana			
	Thuja occidentalis Thuja orientalis Thuja orientalis Abies concolor Abies lasiocarpa Pseudotsuga menziesii Abies fraseri Abies grandis Abies procera		

Table 2. Tolerant Conifers

Hemlock	
Eastern	Tsuga canadensis
Western	Tsuga heterophylla
Juniper	
Blue Star	Juniperus scopularum
Creeping	Juniperus horizontalis
Japanese Garden	Juniperus chinensis
Tamarix	Juniperus sabina
Pine	
Austrian	Pinus nigra
Eastern White	Pinus strobus
Jack	Pinus banksiana
Japanese Black	Pinus thunbergiana
Loblolly	Pinus taeda
Lodgepole	Pinus contorta
Longleaf	Pinus palustris
Mugo	Pinus mugo
Ponderosa	Pinus ponderosa
Sand	Pinus clausa
Scotch	Pinus sylvestris
Shortleaf	Pinus echinata
Slash	Pinus elliottii
Virginia	Pinus virginiana
Spruce	
Blue	Picea pungens
Dwarf Alberta	Picea glauca conica
Norway	Picea abies
Sitka	Picea sitchensis
Yew	
English	Taxus baccata
Japanese	Taxus cuspidata

DIRECTIONS FOR USE

TO CONTROL SUBMERSED AND FLOATING WEEDS USING SUBSURFACE APPLICATIONS

This product controls submersed and floating weeds listed in Table 2, **Submersed and Floating Weeds Controlled by Subsurface Application**, when applied subsurface with appropriate equipment.

Table 2. Submersed and Floating Weeds Controlled by Subsurface Application

COMMON NAME SCIENTIFIC NAME		
Coontail	Ceratophyllum demersum	
Duckweed*	Lemna spp.	
Fanwort	Cabomba caroliniana	
Hydrilla	Hydrilla verticillata	
Hygrophila	Hygrophila polysperma	
Naiad, Southern	Najas guadalupensis	
Pondweed, Curlyleaf	Potamogeton crispus	
Pondweed, Sago	Potamogeton pectinatus	
Pondweed, Variable-Leaf	Potamogeton diversifolius	
Water Fern	Salvinia spp.	
Water Lettuce	Pistia stratiotes	
Watermeal	Wolffia spp.	
Watermilfoil, Eurasian	Myriophyllum spicatum	
Watermilfoil, Variable-Leaf	Myriophyllum heterophyllum	

SUBSURFACE APPLICATION

Apply this product at a rate that will produce an initial concentration of 200 to 400 ppb (of active ingredient flumioxazin) in the water column.

This product is rapidly absorbed by target plants, but also breaks down quickly in water with a pH greater than 8.5. The pH of water surrounding mats of submersed vegetation can exceed 8.5 by early to mid-day, due to photosynthetic

processes. Application of this product under these conditions may provide only partial weed control, and regrowth is likely. For best control, apply this product in a minimum of 30 gallons of water per acre in the early morning to actively growing weeds and early in the season before surface matting occurs. Complete coverage and sufficient contact time of submersed weeds with this product is required for optimal performance. Application of this product with subsurface trailing hoses designed to distribute the herbicide within the plant stand will provide more effective and longer term control of submersed weeds. Use Table 3, **Subsurface Application Rates** to determine the amount of this product needed to achieve desired concentration at different water depths. Use higher concentrations when weed biomass is heavy and/or weeds are more mature and topped out. Any untreated plants that are left in the water column can reinfest treated areas that had previously been controlled. If a second application is required to provide control, it is recommended that a treatment be made once the return of these weeds is first observed, but no sooner than 28 days after the last treatment.

When applying this product to densely packed actively growing submersed weeds, a rapid decomposition of vegetation resulting from herbicide treatment can result in loss of oxygen in water. A sudden decrease in dissolved oxygen can result in fish suffocation. If aquatic vegetation is dense, treat submersed weeds in sections to avoid a rapid decrease in dissolved oxygen.

This product may be tank mixed with other registered submersed applied herbicides for enhanced control of submersed and floating weeds.

APPLICATION EQUIPMENT FOR WATER COLUMN TREATMENT

To improve distribution in the water column and ensure adequate coverage, when possible apply this product with subsurface trailing hoses in order to place the herbicide under the surface and throughout the biomass of aquatic vegetation. Keep swath width to a minimum in order to maximize contact with submersed aquatic vegetation. In small shallow water bodies, surface sprays may be required to apply this product. Apply by backpack or handgun sprayer or other application equipment that will ensure adequate coverage of target plant.

INFORMATION ON HYDRILLA CONTROL IN FLORIDA

Apply this product as a subsurface treatment for *Hydrilla* control. For best control of *Hydrilla* apply during the late Winter/early Spring and/or early to late Fall. Efficacy of this product will be enhanced at these timings due to lower potential biomass present and lower pH of the water. If applied to mature topped out *Hydrilla*, this product will cause some discoloration and loss of growing tips, but regrowth will be rapid.

Tank mix this product with other registered herbicides, especially if *Hydrilla* is approaching maturity or biomass is heavy.

Water Depth	Pounds of Flumioxazin 51% WDG – NonCrop Required Per Surface Acre to Achieve Desired Water Concentration		
(feet)	200 ppb	300 ppb	400 ppb
1	1.1	1.6	2.1
2	2.1	3.2	4.2
3	3.2	4.8	6.4
4	4.2	6.4	8.5
5	5.3	8.0	10.6
6	6.4	9.5	12.7
7	7.4	11.1	14.8

Table 3. Subsurface Application Rates

Do not exceed 400 ppb of this product during any one application

Example: To achieve an initial concentration of 200 ppb of flumioxazin in a 4 foot deep water column, apply 4.2 lbs.of this product per surface acre.

DIRECTIONS FOR USE

IN CONTAINER AND FIELD GROWN DECIDUOUS TREES AND NON-BEARING FRUIT AND NON-BEARING NUT TREES Apply **Flumioxazin 51% WDG – NonCrop** as single or split application to container and field grown deciduous trees with an established root system. The deciduous trees listed in Table 3 have exhibited tolerance to **Flumioxazin 51% WDG – NonCrop** only when applied to the soil and base of plants. Application of **Flumioxazin 51% WDG – NonCrop** to deciduous foliage or green bark may result in unacceptable injury.

Apply Flumioxazin 51% WDG – NonCrop to established (or transplanted) container and field grown deciduous trees. Do not apply to trees that are less than 1 year old or have been transplanted less than 1 year, unless completely protected

by non-porous wraps, grow tubes, waxed protectors or other forms of protection to young foliage and/or bark. Do not harvest fruit or nuts from treated trees within 1 year of application.

IMPORTANT: Direct application of **Flumioxazin 51% WDG – NonCrop** to the soil surface and away from plant foliage and bark. Avoid direct spray contact on plant surfaces, foliage and green bark or injury may result. Application of **Flumioxazin 51% WDG – NonCrop** after bud swell may cause injury if herbicide contacts foliage. Do not apply under environmental conditions that favor drift to non-targeted areas.

PRE-EMERGENCE APPLICATION

Apply 8 - 12 oz. (0.25 - 0.38 lb. a.i./A) of Flumioxazin 51% WDG – NonCrop per broadcast acre as a pre-emergence (to weed emergence) application. Apply Flumioxazin 51% WDG – NonCrop to weed free deciduous trees grown in containers or in the field (in-ground). If possible, irrigate treated area with 0.5 to 0.75 inch of water immediately following application and apply Flumioxazin 51% WDG – NonCrop to the soil surface and base of deciduous trees, provided that direct and indirect (drift) applications to plant foliage, flowers and green bark does not occur. Mechanically incorporating Flumioxazin 51% WDG – NonCrop will disturb soil surfaces, which may reduce herbicidal efficacy. Use spray shields that limit exposure of foliage and bark to Flumioxazin 51% WDG – NonCrop. When applied before weed germination, this product will control broadleaf and grassy weeds listed in Table 1.

POST-EMERGENCE APPLICATION

Apply 8 - 12 oz. (0.25 - 0.38 lb. a.i./A) of **Flumioxazin 51% WDG** – **NonCrop** per broadcast acre plus an adjuvant (0.25% v/v non-ionic surfactant or 1 qt./A crop oil concentrate). Make post-emergence (to weed emergence) applications of **Flumioxazin 51% WDG** – **NonCrop** when weeds are actively growing and are no larger than 2 inches in height. The addition of a surfactant enhances **Flumioxazin 51% WDG** – **NonCrop** activity on emerged weeds. Thorough spray coverage is necessary to maximize the post-emergence activity of **Flumioxazin 51% WDG** – **NonCrop**. When applied after weed germination, **Flumioxazin 51% WDG** – **NonCrop** will provide pre-emergence and post-emergence control of broadleaf weeds and grasses listed in Table 1. If plant injury is a concern, use a spray shield to limit the exposure of trees to **Flumioxazin 51% WDG** – **NonCrop**.

Post-emergence control of **Flumioxazin 51% WDG – NonCrop** may be more effective with certain weed species, and may not control mature, stressed or hardened off weeds that are not actively growing at the time of application.

TANK MIXTURES FOR FIELD AND CONTAINER GROWN DECIDUOUS TREES

Tank mixing **Flumioxazin 51% WDG – NonCrop** with other pre-emergence and post-emergence herbicides registered for use on deciduous trees may provide a broader spectrum of weed control than this product alone. **Flumioxazin 51% WDG – NonCrop** may also be applied as part of a post-emergence burndown program of control of annual and perennial weeds. Tank mixing **Flumioxazin 51% WDG – NonCrop** with glyphosate will increase the speed of burndown compared to glyphosate applied alone. Tank mix **Flumioxazin 51% WDG – NonCrop** with products containing the following active ingredient labeled for use in deciduous trees:

Clethodim	glyphosate*	metolachlor	oryzalin	
Pendimethalin	prodiamine	simazine*		
*	in a star sector of the second star sector of			

*Do not apply glyphosate or simazine to containerized plants.

IMPORTANT: Completely read and follow the label of any herbicides mixed with **Flumioxazin 51% WDG – NonCrop**. When tank mixing this product with other herbicides, always follow the most restrictive limitations and precautions on the label of any tank mix partner.

TOLERANT DECIDUOUS TREES, NON-BEARING FRUIT AND NON-BEARING NUT TREES

Apply **Flumioxazin 51% WDG – NonCrop** as a directed spray to the deciduous, non-bearing fruit and non-bearing nut trees species listed in Table 3. If a desired tree species is not listed in Table 3, evaluate the safety of **Flumioxazin 51% WDG – NonCrop** on a small number of plants under commercial growing conditions and monitor plant response for 4 - 6 weeks for phytotoxicity. Testing this product on a small number of plants will determine if this product can be used safely on a widespread basis.

RESTRICTIONS

- Do not apply more than 2 applications at 12 oz./A or 3 applications at 8 oz./A per year.
- Do not re-apply Flumioxazin 51% WDG NonCrop within 30 days.

Table 3. Tolerant Deciduous Tree Species

COMMON NAME	SCIENTIFIC NAME	
Apricot*	Prunus spp.	
Ash	Fraxinus spp.	
Birch	Betula spp.	
Buckeye	Aesculus spp.	
Cherry*	Prunus spp.	
Chestnut	Castanea spp.	
Citrus*	Citrus spp.	
Dogwood	Comus spp.	
Eucalyptus	Eucalyptus spp.	
Ginkgo	Ginkgo spp.	
Hawthorn	Crataegus spp.	
Honeylocust	Gleditsia spp.	
Larch	Larix spp.	
Lilac	Syringa spp.	
Maple**	Acer spp.	
Myrtle, Crepe	Lagerstroemia indica	
Oak	Quercus spp.	
Poplar	Populus spp.	
Peach*	Prunus spp.	
Plum*	Prunus spp.	
Pecan*	Carya spp.	
Redbud	Cercis canadensis	
Sweetgum	Liquidambar styraciflua	
Sycamore	Platanus spp.	
Walnut, Black	Juglans nigra	
Willow	Salix spp.	

*Non-bearing trees only.

**Not for use on maple trees used for production of maple sap or syrup.

DIRECTIONS FOR USE

AROUND ESTABLISHED WOODY LANDSCAPE ORNAMENTALS AND TO MAINTAIN BARE GROUND NON-CROP AREAS In residential and commercial landscapes, application of **Flumioxazin 51% WDG – NonCrop** must be done by commercial licensed applicators. Application of **Flumioxazin 51% WDG – NonCrop** in the vicinity of ornamental plants is limited to directed sprays around well established woody shrubs and trees such as azalea, euonymus, holly, and the conifers and deciduous trees listed in Tables 2 and 3.

Apply **Flumioxazin 51% WDG** – **NonCrop** to maintain bare ground in non-crop areas in apartment complexes, fence rows, gravel surfaces, ground mats, golf courses, lumberyards, office complexes, parks, parking areas, recreational sites, schools, sidewalks, storage areas and other similar industrial sites. Do not apply **Flumioxazin 51% WDG** – **NonCrop** within any enclosed structure in residential or commercial landscapes.

Flumioxazin 51% WDG – NonCrop offers post-emergence and residual control of susceptible grasses and broadleaf weeds, as well as additional mode of action to assist in the control of resistant weeds. The length of residual control is dependent on the rate applied, rainfall and temperature. Length of residual control will decrease as temperature and precipitation increase.

IMPORTANT: Contact with spray or spray drift of this product may cause severe injury or destruction of certain desirable plants, especially herbaceous species such as bedding plants or direct seeded annual and perennial flowers. Therefore, do not apply this product over the top of ornamental plants growing in the landscape, and do not allow spray of this product to contact, drift or splash from soil onto the foliage, green stems, exposed roots or fruit of desirable plants. Avoid application of this product under conditions that favor drift of sprays onto desired ornamentals or turfgrass. Limit the plant exposure to this product applying this product near desirable plants.

Do not apply this product around landscape ornamentals until plants have been actively growing for at least 30 days after transplanting, or for at least 2 months before ornamentals will be planted into treated areas.

PRE-EMERGENCE APPLICATION (NO WEEDS ARE PRESENT)

Mix 1 ¼ - 2 ½ tsp. of **Flumioxazin 51% WDG – NonCrop** per gal. (10 oz./A) of spray solution, and apply 1 gal. of spray solution to 500 - 1,000 sq. ft. (10 oz./A) prior to weed germination (see **CALIBRATION TABLE** for backpack sprayers). Apply **Flumioxazin 51% WDG – NonCrop** to weed free soil, mulch or gravel surfaces. Moisture is necessary to activate **Flumioxazin 51% WDG – NonCrop** on soil for residual weed control. When applied before weed germination, this product will control the broadleaf weeds and grasses listed in Table 1.

Established landscape ornamentals have shown tolerance to **Flumioxazin 51% WDG – NonCrop** only when applied to the soil at the base of the plant. For maximum plant safety when using around desirable ornamentals, direct applications of **Flumioxazin 51% WDG – NonCrop** to the soil, and leave a sufficient untreated buffer to ensure spray solution does not contact desired plants. Do not harvest fruit or nuts from treated trees within 1 year of application.

POST-EMERGENCE APPLICATION (WEEDS ARE PRESENT)

Mix 1 ¼ - 2 ½ tsp. of **Flumioxazin 51% WDG – NonCrop** per gal. (10 oz./A) and apply 1 gal. of spray solution to 500 - 1,000 sq. ft. to actively growing weeds (see **CALIBRATION TABLE** for backpack sprayers). Tank mixing **Flumioxazin 51% WDG – NonCrop** with glyphosate will increase the spectrum of post-emergent weed control over this product alone, provide faster post-emergence weed control than glyphosate alone, and provide pre and post-emergence control of the broadleaf weeds and grasses listed in Table 1.

Established landscape ornamentals have shown tolerance to applications of **Flumioxazin 51% WDG – NonCrop** plus glyphosate only when applied to the soil at the base of the plant, and sprays do not directly contact or drift onto desirable plants. For maximum plant safety when using around desirable ornamentals, direct applications of **Flumioxazin 51% WDG – NonCrop** plus glyphosate towards the soil, and leave a sufficient non-treated buffer to ensure spray solution does not contact desired plants.

Thorough spray coverage of weeds is necessary to maximize weed control. Spray coverage must be uniform, but do not spray to the point of runoff.

Do not harvest fruit or nuts from treated trees within 1 year of application.

IMPORTANT: Completely read and follow the glyphosate label. When tank mixing **Flumioxazin 51% WDG – NonCrop** with other products, always follow the most restrictive use conditions on either label.

RESTRICTION

• Do not apply more than 2 applications per year.

DIRECTIONS FOR USE

TO MAINTAIN BARE GROUND NON-CROP AREAS IN AND AROUND ORNAMENTAL NURSERIES

Flumioxazin 51% WDG – NonCrop, when used as directed, can be used for non-selective vegetation control to maintain bare ground non-crop areas that must be kept weed-free. Apply Flumioxazin 51% WDG – NonCrop only to:

- Bare ground areas around buildings and other structures. Do not apply within any enclosed structure.
- Bare ground along fence rows.
- Gravel surfaces and driveways.
- Ground matting and gravel pads prior to the addition of containerized plants (conifers, deciduous trees and ornamentals).

IMPORTANT: Follow all applicable directions as outlined above under Product Information. See Table 1 for a list of grasses and broadleaf weeds controlled by **Flumioxazin 51% WDG – NonCrop**.

Flumioxazin 51% WDG – NonCrop offers residual and post-emergence control of susceptible grasses and broadleaf weeds as well as additional mode of action to assist in the control of resistant weeds. The length of residual control is dependent on the rate applied as well as on rainfall and temperature conditions. Length of residual control will decrease as temperature and precipitation increase.

PRE-EMERGENCE APPLICATION

Apply 8 - 12 oz. (0.25 - 0.38 lb. a.i./A) of **Flumioxazin 51% WDG – NonCrop** per broadcast acre as a pre-emergence application. Make pre-emergence (to weed emergence) applications of **Flumioxazin 51% WDG – NonCrop** to weed free surfaces. Moisture is necessary to activate **Flumioxazin 51% WDG – NonCrop** for residual weed control. Dry weather following application of **Flumioxazin 51% WDG – NonCrop** may reduce effectiveness. However, when adequate moisture is received after dry conditions, this product will control susceptible germinating weeds.

POST-EMERGENCE APPLICATION

Apply 8 - 12 oz. (0.25 - 0.38 lb. a.i./A) of **Flumioxazin 51% WDG – NonCrop** per broadcast acre plus a surfactant (0.25% v/v non-ionic surfactant or 1 qt./A crop oil concentrate). The addition of a surfactant enhances **Flumioxazin 51% WDG** – **NonCrop** activity on emerged weeds. Thorough spray coverage is necessary to maximize the post-emergence activity of this product. Emerged weeds are controlled post-emergence with **Flumioxazin 51% WDG** – **NonCrop**, however, translocation of this product within a weed is limited, and control is affected by spray coverage and by the addition of a surfactant. The most effective post-emergence weed control with **Flumioxazin 51% WDG** – **NonCrop** occurs when applied in combination with a surfactant to weeds less than 2 inches in height.

RESTRICTIONS

- Do not apply more than 2 applications at 12 oz./A or 3 applications at 8 oz./A per year.
- Do not re-apply Flumioxazin 51% WDG NonCrop within 30 days.

DIRECTIONS FOR USE TO MAINTAIN BARE GROUND NON-CROP AREAS

Flumioxazin 51% WDG – NonCrop can be used for non-selective vegetation management to maintain bare ground noncrop areas that must be kept free of weed. Apply Flumioxazin 51% WDG – NonCrop only to:

- Bare ground areas under guard rails, above-ground pipelines, railroad beds, railroad yards and surrounding areas
- Bare ground areas in parking lots and storage areas, industrial plant sites, substations, pumping stations, and tank farms
- Bare ground areas of airports, brick yards, industrial plant sites, lumber yards, military installations, and storage areas
- Bare ground areas around farm buildings and along ungrazed fence rows, wind breaks and shelter belts
- Improved roadside areas, road surfaces, and gravel shoulders

Follow all applicable directions as outlined above under Product Information. See Table 1 for a list of broadleaf weeds and grasses controlled by **Flumioxazin 51% WDG – NonCrop**.

Flumioxazin 51% WDG – NonCrop provides residual and post-emergence control of susceptible broadleaf and grass weed species as well as additional mode of action to assist in the control of ALS (acetolactate synthase) resistant weeds. The timing of residual of control depends on the application rate, as well as on rainfall and temperature conditions. The length of control will be reduced as temperature and precipitation increase.

PRE-EMERGENCE APPLICATION

Make a pre-emergence application of 8 to 12 oz. (0.25 - 0.38 lb. a.i./A) of Flumioxazin 51% WDG – NonCrop per broadcast acre. Make pre-emergence (up to weed emergence) applications of Flumioxazin 51% WDG – NonCrop to surfaces that are free of weeds. Pre-emergence applications of Flumioxazin 51% WDG – NonCrop must be completed before weeds emerge. For residual weed control and optimal performance on soil, moisture is necessary to activate Flumioxazin 51% WDG – NonCrop. Dry weather or lack of moisture following application of Flumioxazin 51% WDG – NonCrop may reduce effectiveness. When adequate moisture is received after dry conditions, this product will control susceptible weeds that are germinating.

POST-EMERGENCE APPLICATION

Make a post-emergence application of 8 to 12 oz. (0.25 - 0.38 lb. a.i./A) of **Flumioxazin 51% WDG – NonCrop** per broadcast acre plus a surfactant (0.25% v/v non-ionic surfactant or 1 qt./A crop oil concentrate). Adding a surfactant enhances the activity of **Flumioxazin 51% WDG – NonCrop** on emerged weeds. Thorough spray coverage is necessary to maximize the post-emergence activity of this product. Weeds that have emerged are controlled with a post-emergence application of **Flumioxazin 51% WDG – NonCrop**. However, translocation of this product within a weed is limited, and control is improved by ensuring thorough spray coverage and by the addition of a surfactant. The most effective post-emergence weed control with **Flumioxazin 51% WDG – NonCrop** results when application is made in combination with a surfactant and to weeds that are less than 2 inches in height.

TANK MIX APPLICATIONS

Tank mixtures with other pre- and post-emergence herbicides registered for use in non-crop areas provide a broader spectrum of weed control in addition to weeds controlled by **Flumioxazin 51% WDG – NonCrop** used alone, **Flumioxazin 51% WDG – NonCrop** must be tank mixed with other herbicides registered for use in bareground vegetation management, (non-crop uses) including, but not limited to those products listed below.

Tank Mixture Combinations For Non-Selective Vegetation Management Weed Control

2,4-D	Glyphosate	Norfurazon	Prodiamine
Bromacil	Hexazinone	Oryzalin	Simazine
Chlorsulfuro	Imazapic	Pendimethalin	Sulfometuron methyl
Clorpyralid	Imazapyr	Picloram	Tebuthiuron
Dicamba	Metsulfuron methyl	Pramitol	Triclopyr
Diuron			

IMPORTANT: Completely read and follow the label of any herbicides mixed with **Flumioxazin 51% WDG – NonCrop**. When tank mixing this product with other herbicides, always follow the most restrictive limitations and precautions on the label of any tank mix partner.

RESTRICTIONS

- Do not make more than 2 applications at 12 oz./A or 3 applications at 8 oz./A per year.
- Do not make an additional application of Flumioxazin 51% WDG NonCrop within 30 days.

DIRECTIONS FOR USE IN CONIFER RE-FORESTATION SITES FOLLOWING TIMBER HARVEST Not for use in California.

Flumioxazin 51% WDG – NonCrop is a pre-emergence and post-emergence herbicide for control of selected grass and broadleaf weeds in conifer re-forestation sites following timber harvest operations. Apply **Flumioxazin 51% WDG – NonCrop** as a site preparation treatment prior to transplanting of conifers or as a conifer release treatment after stand establishment.

Site Preparation — Application Before Transplanting

Apply 8 - 12 oz. of **Flumioxazin 51% WDG – NonCrop** per acre. Transplant operations must take place at least 3 months after application. To obtain optimal weed control, apply **Flumioxazin 51% WDG – NonCrop** before weed emergence or after a burndown herbicide has controlled existing vegetation. If existing weed canopy is less than 40%, tank mix **Flumioxazin 51% WDG – NonCrop** with a burndown herbicide to provide pre-emergence weed control.

Apply Flumioxazin 51% WDG – NonCrop in at least 10 gals. of water per acre to achieve uniform spray coverage using ground or aerial spray equipment.

Conifer Release Treatments — Applications Only Within 3 Years After Transplanting

Apply 8 - 12 oz. of **Flumioxazin 51% WDG – NonCrop** per acre over the top of trees prior to budbreak in the spring or after dormancy in fall. Do not apply **Flumioxazin 51% WDG – NonCrop** over the top of trees after budbreak or needle spotting and defoliation may occur. **Flumioxazin 51% WDG – NonCrop** should not affect new growth of trees. See Table 4 for a list of tolerant conifers for over the top treatments.

TANK MIXING — Conifer Release Treatments

Certain liquid formulations of other pesticides may increase the post-emergence activity of **Flumioxazin 51% WDG** – **NonCrop**, but may also increase the potential for injury when applied over the top of various plants. Therefore, tank mixtures of these materials with **Flumioxazin 51% WDG** – **NonCrop** may be more injurious than this product applied alone and need to be tested to determine if they can be used safely on a widespread basis.

ADJUVANTS — Conifer Release Treatments

When using as a Conifer Release Treatment, do not mix Flumioxazin 51% WDG – NonCrop with any adjuvant or fertilizer.

IMPORTANT: When applied as directed, the conifers listed in Table 4 have shown tolerance to **Flumioxazin 51% WDG – NonCrop** is a very active herbicide and the user must exercise responsible judgment and caution until familiarity is gained with this product. If a desired conifer species is not listed in Table 4, evaluate the safety of **Flumioxazin 51% WDG – NonCrop** on a small number of plants under commercial growing conditions, and monitor plant response for 4 - 6 weeks for phytotoxicity. Test this product on a small number of plants to determine if this product can be used safely on a widespread basis. Do not apply **Flumioxazin 51% WDG – NonCrop** over the top of conifers until trees have been growing in the treated area for at least 1 year. The use of nylon mesh wraps, commonly used to deter animal browsing, may increase plant injury if placed on plants after over the top application of **Flumioxazin 51% WDG – NonCrop**.

RESTRICTIONS

- Do not apply more than 2 applications at 12 oz./A or 3 applications at 8 oz./A per year.
- Do not re-apply Flumioxazin 51% WDG NonCrop within 30 days.

Table 4. Tolerant Conifer Tree Species: Common

COMMON NAME	SCIENTIFIC NAME
Fir	
Concolor	Abies concolor
Cork Bark	Abies lasiocarpa
Douglas	Pseudotsuga menziesii
Fraser	Abies fraseri
Grand	Abies grandis
Noble	Abies procera
Turkish	Abies bornmuelleriana
Hemlock	
Eastern	Tsuga canadensis
Western	Tsuga heterophylla
Tamarix	Juniperus sabina
Pine	
Austrian	Pinus nigra
Eastern White	Pinus strobus
Jack	Pinus banksiana
Japanese Black	Pinus thunbergiana
Loblolly	Pinus taeda
Lodgepole	Pinus contorta
Longleaf	Pinus palustris
Mugo	Pinus mugo
Ponderosa	Pinus ponderosa
Sand	Pinus clausa
Scotch	Pinus sylvestris
Shortleaf	Pinus echinata
Slash	Pinus elliottii
Virginia	Pinus virginiana
Spruce	
Blue	Picea pungens
Dwarf Alberta	Picea glauca conica
Norway	Picea abies
Sitka	Picea sitchensis

DIRECTIONS FOR USE IN POPLAR PLANTATIONS AND TIMBER RE-FORESTATION SITES Not for use in California.

Flumioxazin 51% WDG – NonCrop is a pre-emergence and post-emergence herbicide for control of selected grass and broadleaf weeds in poplar plantations and timber re-forestation sites following timber harvest operations. Flumioxazin 51% WDG – NonCrop may be used as a site preparation treatment prior to transplanting of trees or as a release treatment after stand establishment.

Site Preparation — Application Before Transplanting

Apply 8 - 12 oz. of **Flumioxazin 51% WDG – NonCrop** per acre. Transplant operations must take place at least 3 months after application. To obtain optimal weed control, apply **Flumioxazin 51% WDG – NonCrop** before weed emergence or after a burndown herbicide has controlled existing vegetation. If existing weed canopy is less than 40%, **Flumioxazin 51% WDG – NonCrop** may be tank mixed with a burndown herbicide to provide pre-emergence weed control.

Apply Flumioxazin 51% WDG – NonCrop in at least 10 gals. of water per acre to achieve uniform spray coverage using ground or aerial spray equipment.

Release Treatments — Applications Within 3 Years After Transplanting

Apply 8 - 12 oz. of **Flumioxazin 51% WDG – NonCrop** per acre over the top of trees prior to budbreak in the spring or after dormancy in fall. Do not apply **Flumioxazin 51% WDG – NonCrop** over the top of trees after budbreak or leaf spotting and defoliation may occur. **Flumioxazin 51% WDG – NonCrop** should not affect new growth of trees of tolerant poplars for over the top treatments.

TANK MIXING — Poplar Release Treatments

Certain liquid formulations of other pesticides may increase the post-emergence activity of **Flumioxazin 51% WDG** – **NonCrop**, but may also increase the potential for injury when applied over the top of various plants. Therefore, tank mixtures of these materials with **Flumioxazin 51% WDG** – **NonCrop** may be more injurious than this product applied alone and need to be tested to determine if they can be used safely on a widespread basis.

ADJUVANTS — Poplar Release Treatments

When applying Release Treatments, do not mix Flumioxazin 51% WDG – NonCrop with any adjuvant or fertilizer.

IMPORTANT: When applied as directed, poplars (*Populus balsamifera*, *P. niger* and *P. tremuloides*), hybrid poplars (*P.* sp. x sp.), and cottonwoods (*P. deltoids* and *P. trichocarpa*) have shown tolerance to **Flumioxazin 51% WDG – NonCrop**. However, **Flumioxazin 51% WDG – NonCrop** is a very active herbicide and the user should exercise responsible judgment and caution until familiarity is gained with **Flumioxazin 51% WDG – NonCrop**. Test this product on a small number of plants to determine if this product can be used safely on a widespread basis. Do not apply **Flumioxazin 51% WDG – NonCrop NonCrop** over the top unless trees are more than 1 year old.

RESTRICTIONS

- Do not apply more than 2 applications at 12 oz./A or 3 applications at 8 oz./A per year.
- Do not re-apply Flumioxazin 51% WDG NonCrop within 30 days.

DIRECTIONS FOR USE ON DORMANT WARM-SEASON TURFGRASS GROWN ON RESIDENTIAL SITES, GOLF COURSES, SOD PRODUCTION AND SIMILAR AREAS Not for use in California.

Only for use in the following states: Alabama, Arizona, Arkansas, Colorado, Delaware, Florida, Georgia, Iowa, Indiana, Illinois, Kansas, Kentucky, Louisiana, Maryland, Mississippi, Missouri, Nebraska, Nevada, New Mexico, New Jersey, North Carolina, Oklahoma, Ohio, Pennsylvania, South Carolina, Tennessee, Texas, Virginia, and West Virginia

Apply Flumioxazin 51% WDG – NonCrop as a single or split application to well established dormant turfgrass listed in Table 5, and will control winter annual weeds found in Table 1. Apply Flumioxazin 51% WDG – NonCrop to dormant turfgrass in such areas as apartment complexes, golf courses, sod farms, roadsides, sports fields, campgrounds, office complexes, parks, parking areas, recreational sites, schools, and other similar sites. Dormant bermudagrass, centipedegrass, seashore paspalum, St. Augustine and zoysiagrass have exhibited tolerance to Flumioxazin 51% WDG – NonCrop only when applied after turf has become dormant in the late fall and before turf breaks dormancy in the late winter/early spring. Application of Flumioxazin 51% WDG – NonCrop to actively growing turfgrass (warm season and cool season) or during green-up will cause unacceptable injury. Flumioxazin 51% WDG – NonCrop will injure warm season turf grown in southern areas where grass does not become completely dormant.

BROADCAST APPLICATIONS

Apply 8 - 12 oz. of **Flumioxazin 51% WDG – NonCrop** per broadcast acre as a pre-emergence (to weed emergence) application. If weeds are present at the time of application apply **Flumioxazin 51% WDG – NonCrop** plus an adjuvant (0.25% v/v non-ionic surfactant). Make post-emergence (to weed emergence) applications of **Flumioxazin 51% WDG – NonCrop** when weeds are actively growing and no larger than 2 inches in height. Thorough spray coverage is necessary to maximize the post-emergence activity of **Flumioxazin 51% WDG – NonCrop**. When applied after weed germination, **Flumioxazin 51% WDG – NonCrop** will provide pre-emergence and post-emergence control of broadleaf weeds and grasses listed in Table 1. Post-emergence control of **Flumioxazin 51% WDG – NonCrop** may be more effective on certain weed species, and may not control mature, stressed or hardened off weeds that are not actively growing at the time of application.

A second application of **Flumioxazin 51% WDG – NonCrop** may be required to provide adequate season-long weed control. Apply the second application using the above mentioned rate guidelines prior to the turfgrass breaking spring dormancy.

SPOT TREATMENTS

Mix 2 ½ tsp. per gal. of **Flumioxazin 51% WDG – NonCrop** and 2 tsp. (½ fl. oz.) of non-ionic surfactant in 1 gal. of water and apply 1 gal. of spray solution per 1,000 sq. ft. Occasionally shake the spray solution while spraying to ensure the spray solution remains well mixed. Spray the target weeds until the leaves are wet.

TANK MIXING WITH OTHER TURFGRASS HERBICIDES

Tank mixing Flumioxazin 51% WDG – NonCrop with other pre-emergence and post-emergence herbicides registered for use in dormant turfgrass may provide a broader spectrum of weed control than Flumioxazin 51% WDG – NonCrop alone.

IMPORTANT: Turfgrass must be completely dormant at application. Any turfgrass that is not dormant will be injured by applications of Flumioxazin 51% WDG - NonCrop. Scout area to be sprayed for any turf that is green in color and if encountered, delay application until turfgrass is completely dormant. Read and follow the label of any herbicides mixed with Flumioxazin 51% WDG – NonCrop. When tank mixing Flumioxazin 51% WDG – NonCrop with other herbicides, always follow the most restrictive limitations and precautions on the label of any tank mix partner.

USE PRECAUTIONS

Exercise good judgment and caution when applying to dormant turfgrass until familiarity is gained with Flumioxazin 51% WDG - NonCrop.

RESTRICTIONS

- Do not apply to golf course putting greens. ٠
- Do not apply to warm season turfgrass that has been over-seeded with cool season turfgrass (ex. perennial rye).
- Do not irrigate within 1 hour before or after application. •
- Do not apply if rain is expected within 1 hour after application.
- Do not mow turfgrass within 12 hours after application. •
- Do not apply within 30 days prior to cutting or lifting sod. •
- Do not apply more than 2 applications at 12 oz./A or 3 applications at 8 oz./A per year. •
- Do not re-apply Flumioxazin 51% WDG NonCrop within 30 days. •
- Do not apply in fall before turfgrass has ceased active growth or in late winter/early spring after turfgrass has resumed active growth.
- Allow 8 weeks between application and seeding or sodding of turfgrass. •

Table 5. Tolerant Turfgrass Species

COMMON NAME	SCIENTIFIC NAME
Bermudagrass	Cynodon spp.
Centipedegrass	Eremochloa ophiuroides
Seashore paspalum	Paspalum vaginatum
St. Augustinegrass	Stenotaphrum secundatum
Zoysiagrass	Zoysia spp.

STORAGE AND DISPOSAL

Do not contaminate water, food or feed by storage, disposal or cleaning of equipment. **PESTICIDE STORAGE**

Keep pesticide in original container. Store in a cool, dry, secure place. Do not put formulation or dilute spray solution into food or drink containers. Do not contaminate food or foodstuffs. Do not store or transport near feed or food. Not for use or storage in or around the home.

For help with any spill, leak, fire or exposure involving this material, call day or night 1-877-250-9291. **PESTICIDE DISPOSAL**

Wastes resulting from the use of this product may be disposed of on site or at an approved waste disposal facility. CONTAINER HANDLING

[Non-refillable container. Do not reuse or refill this container. Offer for recycling, if available. Clean container promptly after emptying. Triple rinse as follows: Empty the remaining contents into application equipment or a mix tank and drain for 10 seconds after the flow begins to drip. Fill the container 1/4 full with water and recap. Shake for 10 seconds. Pour rinsate into application equipment or a mix tank or store rinsate for later use or disposal. Drain for 10 seconds after the flow begins to drip. Repeat this procedure two more times. Then offer for recycling, if available or puncture and dispose of in a sanitary landfill.]

-or-

Note to EPA reviewer: if this product is shipped in containers areater than 50 lbs., the following container handling statement will be added to the label:

[Container statement for non-refillable container with liner] [Non-refillable bag: Do not reuse or refill this bag. Completely empty bag by shaking and tapping sides and bottom to loosen clinging particles. Empty residue into equipment. Do not reuse bag. Dispose of bag in a sanitary landfill or by incineration if allowed by State and local authorities. Offer for recycling if available. Liner: Completely empty liner by shaking and tapping sides and bottom to loosen clinging particles. Empty residue into equipment. Do not reuse liner. Dispose of liner in a sanitary landfill or by incineration if allowed by State and local authorities.]

-or-

[Container statement for non-refillable drum with liner] [Non-refillable container: Do not reuse or refill this container. Offer for recycling if available. Clean container promptly after emptying. Triple rinse as follows: Empty the remaining contents into application equipment or a mix tank. Fill the container 1/4 full with water. Replace and tighten closures. Tip container on its side and roll it back and forth, ensuring at least one complete revolution, for 30 seconds. Stand the container on its end and tip it back and forth several times. Turn the container over onto its other end and tip it back and forth several times. Turn the container over onto its other end and tip it back and forth several times. Replace this procedure two more times. Liner: Completely empty liner by shaking and tapping sides and bottom to loosen clinging particles. Empty residue into equipment. Do not reuse liner. Dispose of liner in a sanitary landfill or by incineration if allowed by State and local authorities.]

WARRANTY AND DISCLAIMER STATEMENT

NOTICE: Read the entire Directions for Use, Conditions, Disclaimer of Warranties and Limitations of Liability before using this product. If terms are not acceptable, return the unopened product container at once.


By using this product, user or buyer accepts the following Conditions, Disclaimer of Warranties and Limitations of Liability. Treatment of highly mechanically damaged seed, or seed of known low vigor and poor quality may result in reduced germination and/or reduction of seed and seedling vigor. Treat and conduct germination tests on a small portion of seed before committing the total seed lot to a selected chemical treatment. Due to seed quality conditions beyond the control of RedEagle International LLC, no claims are made to guarantee germination of carry-over seed.

CONDITIONS: The directions for use of this product are believed to be adequate and must be followed carefully. However, it is impossible to eliminate all risks associated with the use of this product. Crop injury, ineffectiveness or other unintended consequences may result because of such factors as weather conditions, presence of other materials, or the manner of use or application, all of which are beyond the control of RedEagle International LLC. To the extent allowable under State law, all such risks shall be assumed by the user or buyer.

DISCLAIMER OF WARRANTIES: TO THE EXTENT CONSISTENT WITH APPLICABLE LAW, REDEAGLE INTERNATIONAL LLC MAKES NO WARRANTIES, EXPRESS OR IMPLIED, OF MERCHANTABILITY OR OF FITNESS FOR A PARTICULAR PURPOSE OR OTHERWISE, THAT EXTEND BEYOND THE STATEMENTS MADE ON THIS LABEL. No agent of RedEagle International LLC is authorized to make any warranties beyond those contained herein or to modify the warranties contained herein. TO THE EXTENT CONSISTENT WITH APPLICABLE LAW, REDEAGLE INTERNATIONAL LLC DISCLAIMS ANY LIABILITY WHATSOEVER FOR SPECIAL, INCIDENTAL OR CONSEQUENTIAL DAMAGES RESULTING FROM THE USE OR HANDLING OF THIS PRODUCT.

LIMITATIONS OF LIABILITY: TO THE EXTENT CONSISTENT WITH APPLICABLE LAW, THE EXCLUSIVE REMEDY OF THE USER OR BUYER FOR ANY AND ALL LOSSES, INJURIES OR DAMAGES RESULTING FROM THE USE OR HANDLING OF THIS PRODUCT, WHETHER IN CONTRACT, WARRANTY, TORT, NEGLIGENCE, STRICT LIABILITY OR OTHERWISE, SHALL NOT EXCEED THE PURCHASE PRICE PAID, OR AT REDEAGLE INTERNATIONAL LLC'S ELECTION, THE REPLACEMENT OF PRODUCT. [Bracketed language optional]

Sub-Label A



Flumioxazin 51% WDG – NonCrop

Non-Crop Herbicide

For Use in Container and Field Grown Conifers (Including Christmas Trees) and Deciduous Trees, Around Established Woody Ornamentals in Landscapes, To Maintain Bare Ground Non-Crop Areas, Conifer and Poplar Re-Forestation Sites, and Dormant Turfgrass

Active Ingredient:	By Wt.
Flumioxazin*	51%
Other Ingredients:	<u>49%</u>
Total:	
*2-[7-fluoro-3,4-dihydro-3-oxo-4-(2-propynyl)-2H-1,4-benzoxazin-6-yl]-4,5,6,7-tetrahydro-1 H-isoindole-	- 1,3(2H)-dione

KEEP OUT OF REACH OF CHILDREN CAUTION/PRECAUCION

Si usted no entiende la etiquette, busque a alguien para que se la explique a usted detalle. (If you do not understand the label, find someone to explain it to you in detail.)

FIRST AID		
IF ON SKIN OR CLOTHING:	 Take off contaminated clothing. Rinse skin immediately with plenty of water for 15-20 minutes. Call a poison control center or doctor for treatment advice. 	
IF INHALED:	 Move person to fresh air. If person is not breathing, call 911 or an ambulance, then give artificial respiration, preferably by mouth-to-mouth if possible. Call a poison control center or doctor for further treatment advice. 	
IF IN EYES:	 Hold eye open and rinse slowly and gently with water for 15-20 minutes. Remove contact lenses, if present, after the first 5 minutes, then continue rinsing. Call a poison control center or doctor for treatment advice. 	
IF SWALLOWED:	 Call a poison control center or doctor immediately for treatment advice. Have person sip a glass of water if able to swallow. Do not induce vomiting unless told to by the poison control center or doctor. Do not give anything to an unconscious person. 	
Have the product of	HOT LINE NUMBER	

Have the product container or label with you when calling a poison control center or doctor, or going for treatment. For 24-Hour Medical Emergency Assistance (Human or Animal) call: **1-800-222-1222**. For Chemical Emergency Assistance (Spill, Leak, Fire, or Accident) call CHEMTREC: **1-800-424-9300**.

Manufactured For: RedEagle International LLC 5143 S. Lakeland Dr., Suite 3 Lakeland, FL 33813 EPA Reg. No.: 85678-35 EPA Est. No.:

Net Contents:

PRECAUTIONARY STATEMENTS HAZARDS TO HUMANS & DOMESTIC ANIMALS CAUTION

Harmful if absorbed through the skin or inhaled. Avoid contact with skin, eyes, or clothing. Causes moderate eye irritation. Avoid breathing dust and spray mist.

PERSONAL PROTECTIVE EQUIPMENT (PPE)

Some of the materials that are chemical-resistant to this product are listed below.

Applicators and other handlers must wear:

- long-sleeved shirt and long pants
- chemical-resistant gloves made of any waterproof material such as polyethylene or polyvinyl chloride
- shoes and socks

Follow manufacturer's instructions for cleaning/maintaining PPE. If there are no such instructions for washables exist, use detergent and hot water. Keep and wash PPE separately from other laundry.

Users should:

USER SAFETY RECOMMENDATIONS

- Wash hands before eating, drinking, chewing gum, using tobacco or using the toilet.
- Remove clothing/PPE immediately if pesticide gets inside. Then wash thoroughly and put on clean clothing.
- Remove PPE immediately after handling this product. Wash the outside of gloves before removing. As soon as possible, wash thoroughly and change into clean clothing.

ENVIRONMENTAL HAZARDS

Flumioxazin 51% WDG – **NonCrop** is toxic to non-target plants and aquatic invertebrates. Do not apply to water, to areas where surface water is present or to intertidal areas below the mean high water mark. Drift or runoff may be hazardous to non-target plants and aquatic organisms in neighboring areas, if not used in accordance to the label directions. Do not apply where runoff is likely to occur. Do not apply when weather conditions favor drift from treated areas. Do not contaminate water when disposing of equipment washwaters or rinsate.

This pesticide is toxic to plants and must be used strictly in accordance with the drift and run-off precautions on this label in order to minimize off-site exposures.

Under some conditions Flumioxazin 51% WDG – NonCrop may have a potential to run-off to surface water or adjacent land.

Where possible, use methods which reduce soil erosion, such as no till, limited till and contour plowing; these methods also reduce pesticide run-off. Use vegetation filter strips along rivers, creeks, streams, wetlands, or on the downhill side of fields, where run-off could occur to minimize water run-off.

[Note to EPA reviewer: If this product is shipped in containers greater than 50 lbs., the following environmental hazard statement will be added to the label:

Do not discharge effluent containing this product into lakes, streams, ponds, estuaries, oceans, or other waters unless in accordance with the requirements of a National Pollutant Discharge Elimination System (NPDES) permit and the permitting authority has been notified in writing prior to discharge. Do not discharge effluent containing this product to sewer systems without previously notifying the local sewage treatment plant authority. For guidance contact your State Water Board or Regional Office of the EPA.]

PHYSICAL OR CHEMICAL HAZARDS

Do not mix or allow coming in contact with oxidizing agent. Hazardous chemical reaction may occur.

DIRECTIONS FOR USE

It is a violation of Federal Law to use this product in a manner inconsistent with its labeling.

READ ENTIRE LABEL. USE STRICTLY IN ACCORDANCE WITH PRECAUTIONARY STATEMENTS AND DIRECTIONS, AND WITH APPLICABLE STATE AND FEDERAL REGULATIONS.

Do not apply this product in a way that will contact workers or other persons, either directly or through drift. Only protected handlers may be in the area during application. For any requirements specific to your State or Tribe, consult the agency responsible for pesticide regulation.

AGRICULTURAL USE REQUIREMENTS

Use this product only in accordance with its labeling and with the Worker Protection Standard, 40 CFR Part 170. This Standard contains requirements for the protection of agricultural workers on farms, forests, nurseries, and greenhouses, and handlers of agricultural pesticides. It contains requirements for training, decontamination, notification, and emergency assistance. It also contains specific instructions and exceptions pertaining to the statements on this label about personal protective equipment (PPE) and restricted-entry interval. The requirements in this box only apply to uses of this product that are covered by the Worker Protection Standard.

Do not enter or allow worker entry into treated areas during the restricted entry interval (REI) of 12 hours.

The following PPE is required for early entry into treated areas that is permitted under the Worker Protection Standard and that involves contact with anything that has been treated, such as plants, soil, or water.

- Coveralls
- Chemical-resistant gloves made of any waterproof material
- Shoes plus socks

NON-AGRICULTURAL USE REQUIREMENTS

The requirements in this box apply to uses of this product that are NOT within the scope of the Worker Protection Standards for agricultural pesticides (40 CFR Part 170). The WPS applies when this product is used to produce agricultural plants on farms, forest, nurseries, or greenhouses.

Keep all unprotected persons out of operating areas, or vicinity where there may be drift.

Do not enter or allow others to enter treated areas until sprays have dried.

RESISTANCE MANAGEMENT

Flumioxazin 51% WDG – NonCrop is a Group 14 herbicide. Any weed population may contain or develop plants naturally resistant to **Flumioxazin 51% WDG – NonCrop** and other Group 14 herbicides. Weed species with acquired resistance to Group 14 herbicides may eventually dominate the weed population if Group 14 herbicides are used repeatedly in the same field or in successive years as the primary method of control for targeted species. This may result in partial or total loss of control of those species by **Flumioxazin 51% WDG – NonCrop** or other Group 14 herbicides.

To delay herbicide resistance:

- Avoid using **Flumioxazin 51% WDG NonCrop** or other target site of action Group 14 herbicides that might have a similar target site of action, on the same weed species.
- Use tank mixtures or premixes with herbicides from different target site of action Groups as long as the involved products are all registered for the same use, have different sites of action and are both effective at the tank mix or prepack rate on the weed(s) of concern.
- Base use on a comprehensive Integrated Pest Management (IPM) program.
- Monitor treated weed populations for loss of field efficacy.
- Contact your local extension specialist, certified crop advisors and/or manufacturer for herbicide resistance management and/or integrated weed management measures for specific crops and resistant weed biotypes.

TANK MIXES NOTICE

Tank mixing and/or use of this product with another product that is not specifically and expressly authorized by the label shall be at the exclusive risk of user, applicator, and/or application advisor to the extent allowed by applicable law.

Read and follow the entire label of each product to be used in the tank mix with this product.

PRODUCT USE INFORMATION

Flumioxazin 51% WDG – NonCrop is a pre-emergence and early post-emergence herbicide for control of selected grass and broadleaf weeds in and around ornamental woody shrubs, deciduous trees and conifers (including Christmas trees) grown outdoors in containers or in the field (in ground), to maintain bare ground non-crop areas, conifer and poplar reforestation, and dormant warm season turfgrass.

Flumioxazin 51% WDG – NonCrop controls weeds by inhibiting protoporphyrinogen oxidase, an essential enzyme required by plants for chlorophyll biosynthesis. Seedling weeds are controlled pre-emergence when exposed to sunlight following contact with the soil applied herbicide.

Flumioxazin 51% WDG – NonCrop may cause spotting or speckling on foliage if the spray solution directly contacts actively growing plant foliage or green bark. Leaves that receive indirect (drift) spray contact may be affected in a similar manner. Translocation of Flumioxazin 51% WDG – NonCrop is limited, and under most conditions established and vigorously growing woody ornamentals will rapidly outgrow any injury symptoms. However, direct application to actively growing foliage can cause severe injury or death with sensitive ornamental plant species, especially in herbaceous bedding plants and flowers.

IMPORTANT: When applied as directed, plants listed on this label have shown tolerance to this product. However, **Flumioxazin 51% WDG – NonCrop** is a very active herbicide and the user must exercise responsible judgment and caution until familiarity is gained with **Flumioxazin 51% WDG – NonCrop**. Due to variability within species, crop growth stage, environmental conditions and application techniques, test this product under local growing conditions on a small number of plants and evaluate for 4 - 6 weeks for phytotoxicity. Testing this product on a small number of plants will determine if the herbicide can be used safely on a widespread application. Neither the seller nor the manufacturer of this product has investigated the safety to plants not listed on the label.

USE RESTRICTIONS

- Do not apply in enclosed greenhouse structures if plants are present.
- Do not move plants for 24 hours into enclosed greenhouses until the area treated with this product has been watered.
- Do not apply when weather conditions favor spray drift from treated areas.
- Do not graze treated fields or hay to livestock.
- Do not incorporate into soil after application.
- Do not apply this product through any type of irrigation system.
- Do not apply when plants are under stress from insects, diseases, animals or winter injury, planting shock or any other stresses.
- Do not apply to stressed or diseased trees and ornamentals only apply to healthy established trees and ornamentals.
- Do not apply more than 12 oz. of this product per acre per application.
- Do not apply more than 24 oz. of this product per acre per year.

PRE-EMERGENCE APPLICATION

Pre-emergence weed control with **Flumioxazin 51% WDG – NonCrop** is most effective when applied to clean, weed free soil surfaces prior to weed emergence. Moisture is necessary to activate **Flumioxazin 51% WDG – NonCrop** on soil for residual weed control. Dry weather following application of **Flumioxazin 51% WDG – NonCrop** may reduce effectiveness. However, when adequate moisture is received after dry conditions, this product will control susceptible germinating weeds.

When adequate moisture is not received soon after **Flumioxazin 51% WDG – NonCrop** is applied to soil, weed control may be improved by utilizing shallow cultivation. If weeds begin to emerge, irrigate (½" of water) or cultivate uniformly with shallow tillage equipment that will not damage the crop. Do not deep cultivate **Flumioxazin 51% WDG – NonCrop**.

POST-EMERGENCE APPLICATION

The most effective post-emergence weed control with **Flumioxazin 51% WDG** – **NonCrop** occurs when applied in combination with a surfactant to weeds less than 2 inches in height. Apply **Flumioxazin 51% WDG** – **NonCrop** only to actively growing weeds. Applying this product under conditions that do not promote active weed growth will reduce herbicide effectiveness, this product is most effective when applied under sunny conditions at temperatures above 65°F.

Flumioxazin 51% WDG – NonCrop is rainfast 1 hour after application. Do not apply if rain is expected within 1 hour of application or efficacy may be reduced.

SOIL CHARACTERISTICS

Application of **Flumioxazin 51% WDG – NonCrop** to soils with high organic matter and/or high clay content may require higher dosages than with soils with low organic matter and/or low clay content. Application to cloddy seedbeds can result in reduced weed control.

CARRIER VOLUME AND SPRAY PRESSURE

Pre-Emergence Application

To ensure uniform coverage when using boom sprayers, use 10 - 30 gals. of spray solution per acre. When making backpack applications, apply 50 - 100 gals. of spray solution per acre. Nozzle selection must meet manufacturer's gallonage and pressure specifications for pre-emergence herbicide application.

Post-Emergence Application

To ensure thorough coverage when using boom sprayers apply 15 - 30 gals. of spray solution per acre. Apply 20 - 30 gals. per acre when using a boom sprayer if dense vegetation or heavy residue is present on the soil surface. When applying with a backpack sprayer, apply 1 gal. of spray solution per 500 - 1,000 sq. ft. Nozzle selection must meet manufacturer's gallonage and pressure specifications for post-emergence herbicide application.

ADDITIVES

Post-Emergence Application

When applying **Flumioxazin 51% WDG – NonCrop** after weeds emerge, mix with an agronomically approved adjuvant. Mix **Flumioxazin 51% WDG – NonCrop** with a crop oil concentrate that contains at least 15% emulsifiers and 80% oil or a non-ionic surfactant containing at least 80% active ingredient when applying this product as part of a post-emergence weed control program. Mixing compatibility should be verified by a jar test before using. Do not mix **Flumioxazin 51% WDG – NonCrop** with a surfactant when applying over the top of dormant woody ornamentals or conifer trees.

Add a spray-grade nitrogen source (either ammonium sulfate at 2.0 - 2.5 lbs./A or a 28 - 32% nitrogen solution at 1 - 2 qts./A) to the spray mixture along with a crop oil concentrate or non-ionic surfactant to enhance weed control. The addition of a nitrogen source does not replace the need for crop oil concentrate or non-ionic surfactant.

JAR TEST TO DETERMINE COMPATIBILITY OF ADJUVANTS AND FLUMIOXAZIN 51% WDG – NONCROP HERBICIDE

Perform a jar test before mixing commercial quantities of this product, when using this product for the first time, when using new adjuvants or when a new water source is being used.

- 1. Add 1 pt. of water to a quart jar. The water must be from the same source and have the same temperature as the water used in the spray tank mixing operation.
- 2. Add 3 grams (approximately 1 level tsp.) of **Flumioxazin 51% WDG NonCrop** for the 8 oz./A rate or 4 grams (approximately 1 ½ tsp.) for 12 oz./A rate to the jar. Gently mix until product disperses.
- 3. Add 60 mL (4 Tbsp. or 2 fl. oz.) of additive to the quart jar and gently mix.
- 4. If nitrogen is being used, add 16 mL (1 Tbsp.) of the 28 32% nitrogen source to the quart jar. If ammonium sulfate is being used, add 19 grams of AMS to the quart jar in place of the 28 32% nitrogen.
- 5. Place cap on jar, invert 10 times, let stand for 15 minutes, evaluate.
- 6. An ideal tank mix combination will be uniform and free of suspended particles. If any of the following conditions are observed, do not use the adjuvant:
 - a) Layer of oil or globules on the solution surface.
 - b) Flocculation: Fine particles in suspension or as a layer on the bottom of the jar.
 - c) Clabbering: Thickening texture (coagulated) like gelatin.

APPLICATION EQUIPMENT

IMPORTANT: Thoroughly clean spray equipment, including all tanks, hoses, booms, screens, and nozzles, after application of **Flumioxazin 51% WDG – NonCrop**. Equipment with this product's residue remaining in the system may result in crop injury to subsequently treated crops.

SPRAYER PREPARATION

Before applying **Flumioxazin 51% WDG** – **NonCrop**, clean the spray tank, as well as all hoses and booms to ensure no residue from the previous spraying operation remains in the sprayer. Some pesticides, including but not limited to the sulfonylurea and phenoxy herbicides, are active at very small amounts and can cause crop injury when applied to susceptible crops. Clean spray equipment according to the manufacturer's directions for the last product used before the equipment is used to apply this product. If 2 or more products were tank mixed prior to this product application, follow the most restrictive cleanup procedure on the label of all products.

MIXING INSTRUCTIONS

- 1. Fill clean spray tank $\frac{1}{2}$ $\frac{2}{3}$ of desired level with clean water.
- 2. To ensure a uniform spray mixture, pre-slurry the required amount of Flumioxazin 51% WDG NonCrop with water prior to addition to the spray tank. Use a minimum of 1 gal. of water per 10 oz. of Flumioxazin 51% WDG NonCrop.

- 3. While agitating, slowly add the pre-slurried to the spray tank. Agitation should create a rippling or rolling action on the water surface.
- 4. If tank mixing **Flumioxazin 51% WDG NonCrop** with other labeled herbicides, add water soluble bags first, followed by dry formulations, flowables, emulsifiable concentrates and then solutions. Prepare no more spray mixture than is required for the immediate spray operation.
- 5. Add any required adjuvants.
- 6. Fill spray tank to desired level with water. Continue agitation until spray solution has been applied.
- 7. Mix only the amount of spray solution that can be applied the day of mixing. Apply Flumioxazin 51% WDG NonCrop within 12 hours of mixing.

SPRAYER CLEANUP

Spray equipment must be cleaned each day following **Flumioxazin 51% WDG – NonCrop** application. After **Flumioxazin 51% WDG – NonCrop** is applied the following steps must be used to clean the spray equipment:

- 1. Completely drain the spray tank and rinse the sprayer thoroughly, including the inside and outside of the tank and all in-line screens.
- 2. Fill the tank with clean water and flush all hoses, booms, screens, and nozzles.
- 3. Top off tank with clean water and household ammonia. Use 1 gal. of 3% household ammonia for every 100 gals. of water.
- 4. Circulate through sprayer for 5 minutes.
- 5. Then flush all hoses, booms, screens, and nozzles for a minimum of 15 minutes.
- 6. Loosen any diaphragms before flushing the spray system, allowing cleaning solution to spray through the open diaphragm.
- 7. Drain tank completely.
- 8. Add enough clean water to the spray tank to flush hoses, booms, screens, and nozzles for 2 minutes.
- 9. Remove all nozzles and screens and rinse them with clean water.

APPLICATION EQUIPMENT

Application equipment must be clean and in good repair. Nozzles must be uniformly spaced on boom and frequently checked for accuracy.

BROADCAST APPLICATION

Apply **Flumioxazin 51% WDG** – **NonCrop** and this product's tank mixes, with ground equipment using standard commercial sprayers equipped with nozzles designed to deliver the desired spray pressure and spray volume.

BAND APPLICATION

When banding, use proportionately less water and Flumioxazin 51% WDG – NonCrop per acre.

BACKPACK APPLICATION

When applying **Flumioxazin 51% WDG – NonCrop** with a backpack sprayer follow all above restrictions. Calibrate backpack sprayers to deliver 1 gal. of spray solution per 500 - 1,000 sq. ft.

For terrestrial uses:

- Do not apply more than 12 oz. of this product per acre per application.
- Do not apply more than 24 oz. of this product per acre per year.

For Backpack Applications of Flumioxazin 51% WDG – NonCrop at 10 oz. per Acre

Application Volume	Amount of Flumioxazin 51% WDG – NonCrop to mix in 1 gal. of water	Amount of Flumioxazin 51% WDG – NonCrop to mix in 2 gals. of water	Amount of Flumioxazin 51% WDG – NonCrop to mix in 3 gals. of water
1 gal. per 500 sq. ft. (= 87 GPA)	1 ¼ tsp.	2 ½ tsp.	3 ¾ tsp.
1 gal. per 750 sq. ft. (= 58 GPA)	1 ¾ tsp.	3 ¾ tsp.	5 ¼ tsp.
1 gal. per 1,000 sq. ft. (= 43.5 GPA)	2 ½ tsp.	5 tsp.	7 ½ tsp.

1 level teaspoon (tsp.) holds 2.8 grams of Flumioxazin 51% WDG – NonCrop.

Example: Applicator wants to spray 1 gal. of **Flumioxazin 51% WDG – NonCrop** solution per 1,000 sq. ft. of ground bed, and wants to mix up 2 gals. of spray solution. Therefore, mix 5 teaspoons of **Flumioxazin 51% WDG – NonCrop** in 2 gals. of water.

AERIAL APPLICATION

To obtain satisfactory weed control with aerial application of **Flumioxazin 51% WDG – NonCrop**, coverage must be uniform. Do not spray when drift is possible or when wind velocity is more than 10 mph. Do not spray **Flumioxazin 51% WDG – NonCrop** within 200 feet of dwellings, adjacent sensitive crops or environmentally sensitive areas. To obtain satisfactory application and drift, the following directions must be observed:

Volume Pressure

Apply **Flumioxazin 51% WDG – NonCrop** in 5 - 10 gals. of water per acre, with a maximum spray pressure of 40 PSI. Application at less than 5 gals. per acre may not provide adequate weed control. Higher gallonage applications generally provide more consistent weed control.

Nozzles and Nozzle Operation

Use nozzles that produce flat or hollow cone spray patterns. Use non-drip type nozzles such as diaphragm type nozzles to avoid unwanted discharge of spray solution. The nozzle must be directed toward the rear of the aircraft, at an angle between 0° and 15° downward. Do not place nozzles on the outer 25% of the wings or rotors.

Adjuvants

Refer to the additive section or the tank mix partners label for adjuvant recommendation.

CALIBRATION TABLE

Flumioxazin 51% WDG – NonCrop Rates Oz./A	Flumioxazin 51% WDG – NonCrop Rates Grams/Gal.	Flumioxazin 51% WDG – NonCrop Rates Per Gal.
8	2.3	¾ tsp.
10	2.8	1 level tsp.
12	3.4	1 ¼ tsp.

SPRAY DRIFT REDUCTION

Avoiding spray drift at the application site is the responsibility of the applicator. The interaction of many equipment and weather-related factors determine the potential for spray drift. The applicator is responsible for considering all these factors when making decisions.

Do not apply under circumstances where possible drift to unprotected persons or to food, forage or other plantings that might be damaged or crops thereof rendered unfit for sale, use or consumption can occur.

- Use the largest droplet size consistent with acceptable efficacy. Formation of very small droplets may be minimized by appropriate nozzle selection, by orienting nozzles away from the air stream as much as possible and by avoiding excessive spray boom pressure. For ground boom and aerial applications, use medium or coarser spray nozzles according to ASAE 572 definition for standard nozzles or a volume mean diameter (VMD) of 300 microns or greater for spinning atomizer nozzles.
- Make aerial or ground applications when the wind velocity favors on-target product deposition. Apply only when the wind speed is less than or equal to 10 mph. For all non-aerial applications, wind speed must be measured adjacent to the application site on the upwind side, immediately prior to application.
- Do not make aerial or ground applications into areas of temperature inversions. Inversions are characterized by stable air and increasing temperatures with increasing distance above the ground. Mist or fog may indicate the presence of an inversion in humid areas. Where permissible by local regulations, the applicator may detect the presence of an inversion by producing smoke and observing a smoke layer near the ground surface.
- Low humidity and high temperatures increase the evaporation rate of spray droplets and therefore the likelihood of increased spray drift. Avoid spraying during conditions of low humidity and/or high temperatures.
- All aerial and ground application equipment must be properly maintained and calibrated using appropriate carriers.
- For ground boom applications, apply with nozzle height no more than 4 ft. above the ground or crop canopy.

Properly maintain and calibrate all aerial and ground application equipment.

Where states have more stringent regulations, they should be observed.

WEEDS CONTROLLED

When **Flumioxazin 51% WDG – NonCrop** is applied pre-emergence or post-emergence at specified rates and weed stages, the following grasses and broadleaf weeds are controlled.

COMMON NAME	SCIENTIFIC NAME
Alyssum, Hoary	Berteroa incana
Amaranth	
Palmer	Amaranthus palmeri
Spiny	Amaranthus spinosus
American Burnweed	Erechtites hieracifolia
Barnyardgrass*	Echinochloa crus-galli
Beggarweed, Florida	Desmodium tortuosum
Bittercress, Hairy	Cardamine hirsuta
Bluegrass, Annual*	Poa annua
Burclover, California	Medicago polymorpha
Carpetweed	Mollugo verticillata
Chamberbitter	Phyllanthus urinaria
Chickweed	
Common	Stellaria media
Mouseear	Cerastium vulgatum
Crabgrass	
Large*	Digitaria sanguinalis
Smooth*	Digitaria ischaemum
Southern*	Digitaria ciliaris
Croton, Tropic	Croton glandulosus var. septentrionalis
Dandelion*	Taraxacum officinale
Dogfennel	Eupatorium capillifolium
Doveweed	Murdannia nudiflora
Eclipta	Eclipta prostrata
Filaree, Redstem*	Erodium cicutarium
Foxtail	
Bristly*	Setaria verticillata
Giant*	Setaria faberi
Green*	Setaria viridis
Yellow*	Setaria glauca
Galinsoga, Hairy	Galinsoga ciliata
Geranium, Carolina	Geranium carolinianum
Goosegrass*	Eleusine indica
Groundsel, Common	Senecio vulgaris
Groundsel Tree	Baccharis halimifolia
Henbit	Lamium amplexicaule
Horseweed*	Conyza Canadensis
Indigo, Hairy	Indigofera hirsute
Ivy, Ground*	Glechoma hederacea
Jimsonweed	Datura stramonium
Kochia	Kochia scoparia
Kyllinga, Green*	Kyllinga brevifolia
Lady's Thumb	Polygonum persicaria
Lambsquarters, Common	Chenopodium album
Liverwort	Marchantia polymorpha
Lovegrass, California*	Eragrostis diffusa
Mallow	
Common	Malva neglecta
Little	Malva neglecta Malva parviflora
Venice	Hibiscus trionum

*pre-emergence control only.

COMMON NAME	SCIENTIFIC NAME	
Marsh Parsley	Apium leptophyllum	
Marsh Yellowcress	Rorippa islandica	
Mayweed*	Anthemis cotula	
Morningglory		
Entireleaf	Ipomoea hederacea var. integriuscula	
Ivyleaf	Ipomoea hederacea	
Red/Scarlet	Ipomoea coccinea	
Smallflower	Jacquemontia tamnifolia	
Tall	Ipomoea purpurea	
Moss	Bryum spp.	
Mulberry Weed	Fatoua villosa	
Mustard		
Tumble	Cisumbrium altissimum	
	Sisymbrium altissimum	
Wild	Brassica kaber	
Nightshade		
Black	Solanum nigrum	
Eastern Black	Solanum ptycanthum	
Hairy	Solanum sarrachoides	
Northern Willowherb	Epilobium ciliatum	
Panicum		
Fall*	Panicum dichotomiflorum	
Texas*	Panicum texanum	
Parsley Piert	Alchemilla arvensis	
Pearlwort, Birdseye*	Sagina procumbens	
Pennycress, Field	Thlaspi arvense	
Phyllanthus, Longstalked	Phyllanthus tenellus	
Pigweed		
Prostrate	Amaranthus blitoides	
Redroot	Amaranthus retroflexus	
Smooth	Amaranthus hybridus	
Tumble	Amaranthus albus	
Pineapple-weed*	Matricaria matricarioides	
Plantain		
Broadleaf*	Plantago major	
Buckhorn*	Plantago lanceolate	
Poinsettia, Wild	Euphorbia heterophylla	
Puncturevine	Tribulus terrestris	
Purslane, Common	Portulaca oleracea	
Pusley, Florida	Richardia scabra	
Ragweed		
Common	Ambrosia artemisiifolia	
Giant	Ambrosia trifida	
Redmaids	Calandrinia ciliata	
Redweed	Melochia corchorifolia	
Rocket, Yellow	Barbarea vulgaris	
Senna, Coffee	Cassia occidentalis	
Sesbania, Hemp	Sesbania exaltata	
Shepherd's Purse	Capsella bursa-pastoris	
Sida, Prickly (Teaweed)	Sida spinosa	
Signalgrass*	Brachiaria platyphylla	
Smartweed, Pennsylvania	Polygonum pensylvanicum	
Sowthistle, Annual	Sonchus oleraceus	
Spiderwort, Tropical	Commelina benghalensis	
Spurge		
Petty	Euphorbia peplus	
ware and a second second second second		/ //

*pre-emergence control only.

SCIENTIFIC NAME
Euphorbia humistrata Engelm
Euphorbia maculata
Acanthospermum hispidum
Emilia spp.
Crassocephalum crepidioides
Cirsium arvense
Salsola iberica
Abutilon theophrasti
Amaranthus rudis
Amaranthus tuberculatus
Oxalis stricta

*pre-emergence control only.

DIRECTIONS FOR USE IN ESTABLISHED CONTAINER AND FIELD GROWN CONIFERS (INCLUDING CHRISTMAS TREES)

Apply Flumioxazin 51% WDG – NonCrop as a single or split application to established container and field grown conifers, which includes applications to Christmas tree plantations. The conifers listed in Table 2 have exhibited tolerance to Flumioxazin 51% WDG – NonCrop only when the product is applied to dormant or hardened off plant material. If applied over the top of plant foliage, apply Flumioxazin 51% WDG – NonCrop before spring bud break or after conifers have sufficiently hardened off. During periods of cool, cloudy weather, use caution to ensure conifers have hardened off prior to herbicide application. Do not apply to conifers within 1 year of seedling emergence.

PRE-EMERGENCE APPLICATION

Apply 8 - 12 oz. (0.25 - 0.38 lb. a.i./A) of **Flumioxazin 51% WDG – NonCrop** per broadcast acre before weeds emerge. Apply to weed free, established conifers grown in containers or in the field (in ground). If possible, irrigate treated area with 0.5 - 0.75 inch of water immediately following application. **Flumioxazin 51% WDG – NonCrop** may be sprayed directly over conifers listed in Table 2, provided bud break has not occurred or plants are hardened off. Needle burn may be observed on new flush if plants are actively growing at time of application. However, **Flumioxazin 51% WDG – NonCrop** will typically not effect subsequent growth. If conifers are not dormant or hardened off at time of application, and foliar injury cannot be tolerated, apply **Flumioxazin 51% WDG – NonCrop** as a directed spray, taking care to minimize direct contact or drift of sprays onto foliage. Mechanically incorporating **Flumioxazin 51% WDG – NonCrop** after application will disturb soil surfaces, which may reduce herbicidal efficacy. When applied before weed germination, **Flumioxazin 51% WDG – NonCrop** will control broadleaf and grassy weeds listed in Table 1.

POST-EMERGENCE APPLICATION

Apply 8 - 12 oz. (0.25 - 0.38 lb. a.i./A) of **Flumioxazin 51% WDG – NonCrop** per broadcast acre after weeds have emerged. **Flumioxazin 51% WDG – NonCrop** may be sprayed directly over conifers listed in Table 2, provided bud break has not occurred or plants are hardened off. Needle burn may be observed on new flush if plants are actively growing at time of application. However, **Flumioxazin 51% WDG – NonCrop** will typically not affect subsequent growth. If conifers are not dormant or hardened off at the time of application, and foliar injury cannot be tolerated, apply **Flumioxazin 51% WDG – NonCrop** as a directed spray, taking care to minimize direct contact or drift of sprays onto foliage.

If applied when weeds are actively growing and no larger than 2 inches in height, **Flumioxazin 51% WDG – NonCrop** will provide post-emergence control of broadleaf weeds and grasses listed in Table 1. Post-emergence control of **Flumioxazin 51% WDG – NonCrop** may be more effective with certain weed species, and may not control mature, stressed or hardened off weeds that are not actively growing at the time of application.

TANK MIXTURES FOR CONTAINER AND FIELD GROWN CONIFERS

Tank mixing **Flumioxazin 51% WDG – NonCrop** with other pre-emergence and post-emergence herbicides registered for use on conifers may provide a broader spectrum of weed control than **Flumioxazin 51% WDG – NonCrop** applied alone, apply **Flumioxazin 51% WDG – NonCrop** as part of a post-emergence burndown program for control of annual and perennial weeds. Tank mixing **Flumioxazin 51% WDG – NonCrop** with glyphosate will increase the speed of burndown compared to glyphosate applied alone.

Flumioxazin 51% WDG – NonCrop may be tank mixed with products containing the following active ingredients labeled for use in conifers:

Clethodim	glyphosate*	oryzalin	prodiamine	simazine*
*Do not apply glyphos	ate or simazine to containerized	ornamentals.		

IMPORTANT: Completely read and follow the label of any potential this product's tank mix partner. When tank mixing **Flumioxazin 51% WDG – NonCrop** with other herbicides, always follow the most restrictive label limitations and precautions on the label of any tank mix partner.

TOLERANT CONIFERS

Flumioxazin 51% WDG – NonCrop may be applied to the conifer species listed in Table 2. If a desired conifer species is not listed in Table 2, evaluate the safety of **Flumioxazin 51% WDG – NonCrop** on a small number of plants under commercial growing conditions, and monitor plant response for 4 - 6 weeks for phytotoxicity. Testing **Flumioxazin 51% WDG – NonCrop** on a small number of plants will determine if this product can be used safely on a widespread basis.

RESTRICTIONS

- Do not apply more than 2 applications at 12 oz./A or 3 applications at 8 oz./A per year.
- Do not re-apply Flumioxazin 51% WDG NonCrop within 30 days.

COMMON NAME	SCIENTIFIC NAME
Arborvitae	
American	Thuja occidentalis
Oriental	Thuja orientalis
Fir	
Concolor	Abies concolor
Cork Bark	Abies lasiocarpa
Douglas	Pseudotsuga menziesii
Fraser	Abies fraseri
Grand	Abies grandis
Noble	Abies procera
Turkish	Abies bornmuelleriana
Hemlock	
Eastern	Tsuga canadensis
Western	Tsuga heterophylla
Juniper	
Blue Star	Juniperus scopularum
Creeping	Juniperus horizontalis
Japanese Garden	Juniperus chinensis
Tamarix	Juniperus sabina
Pine	
Austrian	Pinus nigra
Eastern White	Pinus strobus
Jack	Pinus banksiana
Japanese Black	Pinus thunbergiana
Loblolly	Pinus taeda
Lodgepole	Pinus contorta
Longleaf	Pinus palustris
Mugo	Pinus mugo
Ponderosa	Pinus ponderosa
Sand	Pinus clausa
Scotch	Pinus sylvestris
Shortleaf	Pinus echinata
Slash	Pinus elliottii
Virginia	Pinus virginiana

Table 2. Tolerant Conifers

Spruce	
Blue	Picea pungens
Dwarf Alberta	Picea glauca conica
Norway	Picea abies
Sitka	Picea sitchensis
Yew	
English	Taxus baccata
Japanese	Taxus cuspidata

DIRECTIONS FOR USE

IN CONTAINER AND FIELD GROWN DECIDUOUS TREES AND NON-BEARING FRUIT AND NON-BEARING NUT TREES Apply Flumioxazin 51% WDG – NonCrop as a single or split application to container and field grown deciduous trees with an established root system. The deciduous trees listed in Table 3 have exhibited tolerance to Flumioxazin 51%

WDG – NonCrop only when applied to the soil and base of plants. Application of Flumioxazin 51% WDG – NonCrop to deciduous foliage or green bark may result in unacceptable injury.
 Apply Flumioxazin 51% WDG – NonCrop to established (or transplanted) container and field grown deciduous trees. Do not apply to trees that are less than 1 year old or have been transplanted less than 1 year, unless completely protected by non-porous wraps, grow tubes, waxed protectors or other forms of protection to young foliage and/or bark. Do not

IMPORTANT: Direct application of **Flumioxazin 51% WDG – NonCrop** to the soil surface and away from plant foliage and bark. Avoid direct spray contact on plant surfaces, foliage and green bark or injury may result. Application of **Flumioxazin 51% WDG – NonCrop** after bud swell may cause injury if herbicide contacts foliage. Avoid application under environmental conditions that favor drift to non-targeted areas.

PRE-EMERGENCE APPLICATION

Apply 8 - 12 oz. (0.25 - 0.38 lb. a.i./A) of **Flumioxazin 51% WDG – NonCrop** per broadcast acre as a pre-emergence (to weed emergence) application. Apply **Flumioxazin 51% WDG – NonCrop** to weed free deciduous trees grown in containers or in the field (in-ground). If possible, irrigate treated area with 0.5 to 0.75 inch of water immediately following application, Apply **Flumioxazin 51% WDG – NonCrop** to the soil surface and base of deciduous trees, provided that direct and indirect (drift) applications to plant foliage, flowers and green bark does not occur. Mechanically incorporating **Flumioxazin 51% WDG – NonCrop** will disturb soil surfaces, which may reduce herbicidal efficacy. Use spray shields that limit exposure of foliage and bark to **Flumioxazin 51% WDG – NonCrop**. When applied before weed germination, this product will control broadleaf and grassy weeds listed in Table 1.

POST-EMERGENCE APPLICATION

Apply 8 - 12 oz. (0.25 - 0.38 lb. a.i./A) of **Flumioxazin 51% WDG – NonCrop** per broadcast acre plus an adjuvant (0.25% v/v non-ionic surfactant or 1 qt./A crop oil concentrate). Make post-emergence (to weed emergence) applications of **Flumioxazin 51% WDG – NonCrop** when weeds are actively growing and are no larger than 2 inches in height. The addition of a surfactant enhances **Flumioxazin 51% WDG – NonCrop** activity on emerged weeds. Thorough spray coverage is necessary to maximize the post-emergence activity of **Flumioxazin 51% WDG – NonCrop**. When applied after weed germination, **Flumioxazin 51% WDG – NonCrop** will provide pre-emergence and post-emergence control of broadleaf weeds and grasses listed in Table 1. If plant injury is a concern, use a spray shield to limit the exposure of trees to **Flumioxazin 51% WDG – NonCrop**.

Post-emergence control of **Flumioxazin 51% WDG – NonCrop** may be more effective with certain weed species, and may not control mature, stressed or hardened off weeds that are not actively growing at the time of application.

TANK MIXTURES FOR FIELD AND CONTAINER GROWN DECIDUOUS TREES

harvest fruit or nuts from treated trees within 1 year of application.

Tank mixing **Flumioxazin 51% WDG – NonCrop** with other pre-emergence and post-emergence herbicides registered for use on deciduous trees may provide a broader spectrum of weed control than this product alone. Apply **Flumioxazin 51% WDG – NonCrop** as part of a post-emergence burndown program of control of annual and perennial weeds. Tank mixing **Flumioxazin 51% WDG – NonCrop** with glyphosate will increase the speed of burndown compared to glyphosate applied alone.

Tank mix **Flumioxazin 51% WDG – NonCrop** with products containing the following active ingredient labeled for use in deciduous trees:

Clethodim	glyphosate*	metolachlor	oryzalin	
Pendimethalin	prodiamine	simazine*		

*Do not apply glyphosate or simazine to containerized plants.

IMPORTANT: Completely read and follow the label of any herbicides mixed with **Flumioxazin 51% WDG – NonCrop**. When tank mixing this product with other herbicides, always follow the most restrictive limitations and precautions on the label of any tank mix partner.

TOLERANT DECIDUOUS TREES, NON-BEARING FRUIT AND NON-BEARING NUT TREES

Apply **Flumioxazin 51% WDG – NonCrop** as a directed spray to the deciduous, non-bearing fruit and non-bearing nut trees species listed in Table 3. If a desired tree species is not listed in Table 3, evaluate the safety of **Flumioxazin 51% WDG – NonCrop** on a small number of plants under commercial growing conditions and monitor plant response for 4 - 6 weeks for phytotoxicity. Testing this product on a small number of plants will determine if this product can be used safely on a widespread basis.

RESTRICTIONS

- Do not apply more than 2 applications at 12 oz./A or 3 applications at 8 oz./A per year.
- Do not re-apply Flumioxazin 51% WDG NonCrop within 30 days.

COMMON NAME	SCIENTIFIC NAME	
Apricot*	Prunus spp.	
Ash	Fraxinus spp.	
Birch	Betula spp.	
Buckeye	Aesculus spp.	
Cherry*	Prunus spp.	
Chestnut	Castanea spp.	
Citrus*	Citrus spp.	
Dogwood	Comus spp.	
Eucalyptus	Eucalyptus spp.	
Ginkgo	Ginkgo spp.	
Hawthorn	Crataegus spp.	
Honeylocust	Gleditsia spp.	
Larch	Larix spp.	
Lilac	Syringa spp.	
Maple**	Acer spp.	
Myrtle, Crepe	Lagerstroemia indica	
Oak	Quercus spp.	
Poplar	Populus spp.	
Peach*	Prunus spp.	
Plum*	Prunus spp.	
Pecan*	Carya spp.	
Redbud	Cercis canadensis	
Sweetgum	Liquidambar styraciflua	
Sycamore	Platanus spp.	
Walnut, Black	Juglans nigra	
Willow	Salix spp.	
*Non boaring troos only		

Table 3. Tolerant Deciduous Tree Species

*Non-bearing trees only.

**Not for use on maple trees used for production of maple sap or syrup.

DIRECTIONS FOR USE

AROUND ESTABLISHED WOODY LANDSCAPE ORNAMENTALS AND TO MAINTAIN BARE GROUND NON-CROP AREAS In residential and commercial landscapes, **Flumioxazin 51% WDG – NonCrop** must only be applied by commercial licensed applicators. Application of **Flumioxazin 51% WDG – NonCrop** in the vicinity of ornamental plants is limited to directed sprays around well established woody shrubs and trees such as azalea, euonymus, holly, and the conifers and deciduous trees listed in Tables 2 and 3.

Flumioxazin 51% WDG – NonCrop maintains bare ground in non-crop areas in apartment complexes, fence rows, gravel surfaces, ground mats, golf courses, lumberyards, office complexes, parks, parking areas, recreational sites, schools, sidewalks, storage areas and other similar industrial sites. Do not apply Flumioxazin 51% WDG – NonCrop within any enclosed structure in residential or commercial landscapes.

Flumioxazin 51% WDG – NonCrop offers post-emergence and residual control of susceptible grasses and broadleaf weeds, as well as additional mode of action to assist in the control of resistant weeds. The length of residual control is dependent on the rate applied, rainfall and temperature. Length of residual control will decrease as temperature and precipitation increase.

IMPORTANT: Contact with spray or spray drift of this product may cause severe injury or destruction of certain desirable plants, especially herbaceous species such as bedding plants or direct seeded annual and perennial flowers. Therefore, do not apply this product over the top of ornamental plants growing in the landscape, and do not allow spray of this product to contact, drift or splash from soil onto the foliage, green stems, exposed roots or fruit of desirable plants. Do not apply this product under conditions that favor drift of sprays onto desired ornamentals or turfgrass. Use spray shields that limit the plant exposure to this product when applying this product near desirable plants.

Do not apply this product around landscape ornamentals until plants have been actively growing for at least 30 days after transplanting, or for at least 2 months before ornamentals will be planted into treated areas.

PRE-EMERGENCE APPLICATION (NO WEEDS ARE PRESENT)

Mix 1 ¼ - 2 ½ tsp. of **Flumioxazin 51% WDG – NonCrop** per gal. (10 oz./A) of spray solution, and apply 1 gal. of spray solution to 500 - 1,000 sq. ft. (10 oz./A) prior to weed germination (see **CALIBRATION TABLE** for backpack sprayers). Apply **Flumioxazin 51% WDG – NonCrop** to weed free soil, mulch or gravel surfaces. Moisture is necessary to activate **Flumioxazin 51% WDG – NonCrop** on soil for residual weed control. When applied before weed germination, this product will control the broadleaf weeds and grasses listed in Table 1.

Established landscape ornamentals have shown tolerance to **Flumioxazin 51% WDG – NonCrop** only when applied to the soil at the base of the plant. For maximum plant safety when using around desirable ornamentals, direct applications of **Flumioxazin 51% WDG – NonCrop** to the soil, and leave a sufficient untreated buffer to ensure spray solution does not contact desired plants. Do not harvest fruit or nuts from treated trees within 1 year of application.

POST-EMERGENCE APPLICATION (WEEDS ARE PRESENT)

Mix 1 ¼ - 2 ½ tsp. of **Flumioxazin 51% WDG – NonCrop** per gal. (10 oz./A) and apply 1 gal. of spray solution to 500 - 1,000 sq. ft. to actively growing weeds (see **CALIBRATION TABLE** for backpack sprayers). Tank mixing **Flumioxazin 51% WDG – NonCrop** with glyphosate will increase the spectrum of post-emergent weed control over this product alone, provide faster post-emergence weed control than glyphosate alone, and provide pre and post-emergence control of the broadleaf weeds and grasses listed in Table 1.

Established landscape ornamentals have shown tolerance to applications of **Flumioxazin 51% WDG – NonCrop** plus glyphosate only when applied to the soil at the base of the plant, and sprays do not directly contact or drift onto desirable plants. For maximum plant safety when using around desirable ornamentals, direct applications of **Flumioxazin 51% WDG – NonCrop** plus glyphosate towards the soil, and leave a sufficient non-treated buffer to ensure spray solution does not contact desired plants.

Thorough spray coverage of weeds is necessary to maximize weed control. Spray coverage must be uniform, but do not spray to the point of runoff.

Do not harvest fruit or nuts from treated trees within 1 year of application.

IMPORTANT: Completely read and follow the glyphosate label. When tank mixing **Flumioxazin 51% WDG – NonCrop** with other products, always follow the most restrictive use conditions on either label.

RESTRICTION

• Do not apply more than 2 applications per year.

DIRECTIONS FOR USE

TO MAINTAIN BARE GROUND NON-CROP AREAS IN AND AROUND ORNAMENTAL NURSERIES

Flumioxazin 51% WDG – NonCrop, when used as directed, can be used for non-selective vegetation control to maintain bare ground non-crop areas that must be kept weed-free. Apply Flumioxazin 51% WDG – NonCrop only to:

- Bare ground areas around buildings and other structures. Do not apply within any enclosed structure.
- Bare ground along fence rows.
- Gravel surfaces and driveways.

• Ground matting and gravel pads prior to the addition of containerized plants (conifers, deciduous trees and ornamentals).

IMPORTANT: Follow all applicable directions as outlined above under Product Information. See Table 1 for a list of grasses and broadleaf weeds controlled by **Flumioxazin 51% WDG – NonCrop**.

Flumioxazin 51% WDG – NonCrop offers residual and post-emergence control of susceptible grasses and broadleaf weeds as well as additional mode of action to assist in the control of resistant weeds. The length of residual control is dependent on the rate applied as well as on rainfall and temperature conditions. Length of residual control will decrease as temperature and precipitation increase.

PRE-EMERGENCE APPLICATION

Apply 8 - 12 oz. (0.25 - 0.38 lb. a.i./A) of **Flumioxazin 51% WDG – NonCrop** per broadcast acre as a pre-emergence application. Pre-emergence (to weed emergence) applications of **Flumioxazin 51% WDG – NonCrop** must be made to weed-free surfaces. Moisture is necessary to activate **Flumioxazin 51% WDG – NonCrop** for residual weed control. Dry weather following application of **Flumioxazin 51% WDG – NonCrop** may reduce effectiveness. However, when adequate moisture is received after dry conditions, this product will control susceptible germinating weeds.

POST-EMERGENCE APPLICATION

Apply 8 - 12 oz. (0.25 - 0.38 lb. a.i./A) of **Flumioxazin 51% WDG – NonCrop** per broadcast acre plus a surfactant (0.25% v/v non-ionic surfactant or 1 qt./A crop oil concentrate). The addition of a surfactant enhances **Flumioxazin 51% WDG** – **NonCrop** activity on emerged weeds. Thorough spray coverage is necessary to maximize the post-emergence activity of this product. Emerged weeds are controlled post-emergence with **Flumioxazin 51% WDG** – **NonCrop**, however, translocation of this product within a weed is limited, and control is affected by spray coverage and by the addition of a surfactant. The most effective post-emergence weed control with **Flumioxazin 51% WDG** – **NonCrop** occurs when applied in combination with a surfactant to weeds less than 2 inches in height.

RESTRICTIONS

- Do not apply more than 2 applications at 12 oz./A or 3 applications at 8 oz./A per year.
- Do not re-apply Flumioxazin 51% WDG NonCrop within 30 days.

DIRECTIONS FOR USE IN CONIFER RE-FORESTATION SITES FOLLOWING TIMBER HARVEST Not for use in California.

Flumioxazin 51% WDG – NonCrop is a pre-emergence and post-emergence herbicide for control of selected grass and broadleaf weeds in conifer re-forestation sites following timber harvest operations. Apply **Flumioxazin 51% WDG – NonCrop** as a site preparation treatment prior to transplanting of conifers or as a conifer release treatment after stand establishment.

Site Preparation — Application Before Transplanting

Apply 8 - 12 oz. of **Flumioxazin 51% WDG – NonCrop** per acre. Transplant operations must take place at least 3 months after application. To obtain optimal weed control, apply **Flumioxazin 51% WDG – NonCrop** before weed emergence or after a burndown herbicide has controlled existing vegetation. If existing weed canopy is less than 40%, tank mix **Flumioxazin 51% WDG – NonCrop** with a burndown herbicide to provide pre-emergence weed control.

Apply Flumioxazin 51% WDG – NonCrop in at least 10 gals. of water per acre to achieve uniform spray coverage using ground or aerial spray equipment.

Conifer Release Treatments — Applications Only Within 3 Years After Transplanting

Apply 8 - 12 oz. of **Flumioxazin 51% WDG – NonCrop** per acre over the top of trees prior to budbreak in the spring or after dormancy in fall. Do not apply **Flumioxazin 51% WDG – NonCrop** over the top of trees after budbreak or needle spotting and defoliation may occur. **Flumioxazin 51% WDG – NonCrop** should not affect new growth of trees. See Table 4 for a list of tolerant conifers for over the top treatments.

TANK MIXING — Conifer Release Treatments

Certain liquid formulations of other pesticides may increase the post-emergence activity of **Flumioxazin 51% WDG** – **NonCrop**, but may also increase the potential for injury when applied over the top of various plants. Therefore, tank mixtures of these materials with **Flumioxazin 51% WDG** – **NonCrop** may be more injurious than this product applied alone and need to be tested to determine if they can be used safely on a widespread basis.

ADJUVANTS — Conifer Release Treatments

When using as a Conifer Release Treatment, do not mix Flumioxazin 51% WDG – NonCrop with any adjuvant or fertilizer.

IMPORTANT: When applied as directed, the conifers listed in Table 4 have shown tolerance to **Flumioxazin 51% WDG – NonCrop**. However, **Flumioxazin 51% WDG – NonCrop** is a very active herbicide and the user must exercise responsible judgment and caution until familiarity is gained with this product. If a desired conifer species is not listed in Table 4, evaluate the safety of **Flumioxazin 51% WDG – NonCrop** on a small number of plants under commercial growing conditions, and monitor plant response for 4 - 6 weeks for phytotoxicity. Test this product on a small number of plants to determine if this product can be used safely on a widespread basis. Do not apply **Flumioxazin 51% WDG – NonCrop** over the top of conifers until trees have been growing in the treated area for at least 1 year. The use of nylon mesh wraps, commonly used to deter animal browsing, may increase plant injury if placed on plants after over the top application of **Flumioxazin 51% WDG – NonCrop**.

RESTRICTIONS

- Do not apply more than 2 applications at 12 oz./A or 3 applications at 8 oz./A per year.
- Do not re-apply **Flumioxazin 51% WDG NonCrop** within 30 days.

COMMON NAME	SCIENTIFIC NAME	
Fir		
Concolor	Abies concolor	
Cork Bark	Abies lasiocarpa	
Douglas	Pseudotsuga menziesii	
Fraser	Abies fraseri	
Grand	Abies grandis	
Noble	Abies procera	
Turkish	Abies bornmuelleriana	
Hemlock		
Eastern	Tsuga canadensis	
Western	Tsuga heterophylla	
Tamarix	Juniperus sabina	
Pine		
Austrian	Pinus nigra	
Eastern White	Pinus strobus	
Jack	Pinus banksiana	
Japanese Black	Pinus thunbergiana	
Loblolly	Pinus taeda	
Lodgepole	Pinus contorta	
Longleaf	Pinus palustris	
Mugo	Pinus mugo	
Ponderosa	Pinus ponderosa	
Sand	Pinus clausa	
Scotch	Pinus sylvestris	
Shortleaf	Pinus echinata	
Slash	Pinus elliottii	
Virginia	Pinus virginiana	
Spruce	- · · ·	
Blue	Picea pungens	
Dwarf Alberta	Picea glauca conica	
Norway	Picea abies	
Sitka	Picea sitchensis	

Table 4. Tolerant Conifer Tree Species: Common

DIRECTIONS FOR USE IN POPLAR PLANTATIONS AND TIMBER RE-FORESTATION SITES Not for use in California.

Flumioxazin 51% WDG – NonCrop is a pre-emergence and post-emergence herbicide for control of selected grass and broadleaf weeds in poplar plantations and timber re-forestation sites following timber harvest operations. Use **Flumioxazin 51% WDG – NonCrop** as a site preparation treatment prior to transplanting of trees or as a release treatment after stand establishment.

Site Preparation — Application Before Transplanting

Apply 8 - 12 oz. of **Flumioxazin 51% WDG – NonCrop** per acre. Transplant operations must take place at least 3 months after application. To obtain optimal weed control, apply **Flumioxazin 51% WDG – NonCrop** before weed emergence or after a burndown herbicide has controlled existing vegetation. If existing weed canopy is less than 40%, tank mix **Flumioxazin 51% WDG – NonCrop** with a burndown herbicide to provide pre-emergence weed control.

Apply Flumioxazin 51% WDG – NonCrop in at least 10 gals. of water per acre to achieve uniform spray coverage using ground or aerial spray equipment.

Release Treatments — Applications Within 3 Years After Transplanting

Apply 8 - 12 oz. of **Flumioxazin 51% WDG – NonCrop** per acre over the top of trees prior to budbreak in the spring or after dormancy in fall. Do not apply **Flumioxazin 51% WDG – NonCrop** over the top of trees after budbreak or leaf spotting and defoliation may occur. **Flumioxazin 51% WDG – NonCrop** should not affect new growth of trees of tolerant poplars for over the top treatments.

TANK MIXING — Poplar Release Treatments

Certain liquid formulations of other pesticides may increase the post-emergence activity of **Flumioxazin 51% WDG** – **NonCrop**, but may also increase the potential for injury when applied over the top of various plants. Therefore, tank mixtures of these materials with **Flumioxazin 51% WDG** – **NonCrop** may be more injurious than this product applied alone and need to be tested to determine if they can be used safely on a widespread basis.

ADJUVANTS — Poplar Release Treatments

When applying Release Treatments, do not mix Flumioxazin 51% WDG – NonCrop with any adjuvant or fertilizer.

IMPORTANT: When applied as directed, poplars (*Populus balsamifera*, *P. niger* and *P. tremuloides*), hybrid poplars (*P.* sp. x sp.), and cottonwoods (*P. deltoids* and *P. trichocarpa*) have shown tolerance to **Flumioxazin 51% WDG – NonCrop**. However, **Flumioxazin 51% WDG – NonCrop** is a very active herbicide and the user must exercise responsible judgment and caution until familiarity is gained with **Flumioxazin 51% WDG – NonCrop**. Test this product on a small number of plants to determine if this product can be used safely on a widespread basis. Do not apply **Flumioxazin 51% WDG – NonCrop NonCrop** over the top unless trees are more than 1 year old.

RESTRICTIONS

- Do not apply more than 2 applications at 12 oz./A or 3 applications at 8 oz./A per year.
- Do not re-apply Flumioxazin 51% WDG NonCrop within 30 days.

DIRECTIONS FOR USE ON DORMANT WARM-SEASON TURFGRASS GROWN ON RESIDENTIAL SITES, GOLF COURSES, SOD PRODUCTION AND SIMILAR AREAS Not for use in California.

Only for use in the following states: Alabama, Arizona, Arkansas, Colorado, Delaware, Florida, Georgia, Iowa, Indiana, Illinois, Kansas, Kentucky, Louisiana, Maryland, Mississippi, Missouri, Nebraska, Nevada, New Mexico, New Jersey, North Carolina, Oklahoma, Ohio, Pennsylvania, South Carolina, Tennessee, Texas, Virginia, and West Virginia

Apply Flumioxazin 51% WDG – NonCrop as a single or split application to well established dormant turfgrass listed in Table 5 to control winter annual weeds found in Table 1. Apply Flumioxazin 51% WDG – NonCrop to dormant turfgrass in such areas as apartment complexes, golf courses, sod farms, roadsides, sports fields, campgrounds, office complexes, parks, parking areas, recreational sites, schools, and other similar sites. Dormant bermudagrass, centipedegrass, seashore paspalum, St. Augustine and zoysiagrass have exhibited tolerance to Flumioxazin 51% WDG – NonCrop only when applied after turf has become dormant in the late fall and before turf breaks dormancy in the late winter/early spring. Application of Flumioxazin 51% WDG – NonCrop to actively growing turfgrass (warm season and cool season) or during green-up will cause unacceptable injury. Flumioxazin 51% WDG – NonCrop will injure warm season turf grown in southern areas where grass does not become completely dormant.

BROADCAST APPLICATIONS

Apply 8 - 12 oz. of **Flumioxazin 51% WDG – NonCrop** per broadcast acre as a pre-emergence (to weed emergence) application. If weeds are present at the time of application apply **Flumioxazin 51% WDG – NonCrop** plus an adjuvant (0.25% v/v non-ionic surfactant). Make post-emergence (to weed emergence) applications of **Flumioxazin 51% WDG – NonCrop** when weeds are actively growing and no larger than 2 inches in height. Thorough spray coverage is necessary to maximize the post-emergence activity of **Flumioxazin 51% WDG – NonCrop**. When applied after weed germination, **Flumioxazin 51% WDG – NonCrop** will provide pre-emergence and post-emergence control of broadleaf weeds and

grasses listed in Table 1. Post-emergence control of **Flumioxazin 51% WDG – NonCrop** may be more effective on certain weed species, and may not control mature, stressed or hardened off weeds that are not actively growing at the time of application.

Make a second application of **Flumioxazin 51% WDG – NonCrop** to provide adequate season-long weed control. Apply the second application using the above mentioned rate guidelines prior to the turfgrass breaking spring dormancy.

SPOT TREATMENTS

Mix 2 $\frac{1}{2}$ tsp. per gal. of **Flumioxazin 51% WDG – NonCrop** and 2 tsp. ($\frac{1}{2}$ fl. oz.) of non-ionic surfactant in 1 gal. of water and apply 1 gal. of spray solution per 1,000 sq. ft. Occasionally shake the spray solution while spraying to ensure the spray solution remains well mixed. Spray the target weeds until the leaves are wet.

TANK MIXING WITH OTHER TURFGRASS HERBICIDES

Tank mixing **Flumioxazin 51% WDG – NonCrop** with other pre-emergence and post-emergence herbicides registered for use in dormant turfgrass may provide a broader spectrum of weed control than **Flumioxazin 51% WDG – NonCrop** alone.

IMPORTANT: Turfgrass must be completely dormant at application. Any turfgrass that is not dormant will be injured by applications of **Flumioxazin 51% WDG – NonCrop**. Scout area to be sprayed for any turf that is green in color and if encountered, delay application until turfgrass is completely dormant. Read and follow the label of any herbicides mixed with **Flumioxazin 51% WDG – NonCrop**. When tank mixing **Flumioxazin 51% WDG – NonCrop** with other herbicides, always follow the most restrictive limitations and precautions on the label of any tank mix partner.

USE PRECAUTIONS

Exercise good judgment and caution when applying to dormant turfgrass until familiarity is gained with **Flumioxazin 51% WDG – NonCrop**.

RESTRICTIONS

- Do not apply to golf course putting greens.
- Do not apply to warm season turfgrass that has been over-seeded with cool season turfgrass (ex. perennial rye).
- Do not irrigate within 1 hour before or after application.
- Do not apply if rain is expected within 1 hour after application.
- Do not mow turfgrass within 12 hours after application.
- Do not apply within 30 days prior to cutting or lifting sod.
- Do not apply more than 2 applications at 12 oz./A or 3 applications at 8 oz./A per year.
- Do not re-apply Flumioxazin 51% WDG NonCrop within 30 days.
- Do not apply in fall before turfgrass has ceased active growth or in late winter/early spring after turfgrass has resumed active growth.
- Allow 8 weeks between application and seeding or sodding of turfgrass.

Table 5. Tolerant Turfgrass Species

COMMON NAME	SCIENTIFIC NAME
Bermudagrass	Cynodon spp.
Centipedegrass	Eremochloa ophiuroides
Seashore paspalum	Paspalum vaginatum
St. Augustinegrass	Stenotaphrum secundatum
Zoysiagrass	Zoysia spp.

STORAGE AND DISPOSAL

Do not contaminate water, food or feed by storage, disposal or cleaning of equipment. **PESTICIDE STORAGE**

Keep pesticide in original container. Store in a cool, dry, secure place. Do not put formulation or dilute spray solution into food or drink containers. Do not contaminate food or foodstuffs. Do not store or transport near feed or food. Not for use or storage in or around the home.

For help with any spill, leak, fire or exposure involving this material, call day or night 1-877-250-9291.

PESTICIDE DISPOSAL

Wastes resulting from the use of this product may be disposed of on site or at an approved waste disposal facility. **CONTAINER HANDLING**

[Non-refillable container. Do not reuse or refill this container. Offer for recycling, if available. Clean container promptly after emptying. Triple rinse as follows: Empty the remaining contents into application equipment or a mix tank and drain for 10 seconds after the flow begins to drip. Fill the container 1/4 full with water and recap. Shake for 10 seconds. Pour rinsate into application equipment or a mix tank or store rinsate for later use or disposal. Drain for 10 seconds after the flow begins to drip. Repeat this procedure two more times. Then offer for recycling, if available or puncture and dispose of in a sanitary landfill.]

-or-

Note to EPA reviewer: if this product is shipped in containers greater than 50 lbs., the following container handling statement will be added to the label:

[Container statement for non-refillable container with liner] [Non-refillable bag: Do not reuse or refill this bag. Completely empty bag by shaking and tapping sides and bottom to loosen clinging particles. Empty residue into equipment. Do not reuse bag. Dispose of bag in a sanitary landfill or by incineration if allowed by State and local authorities. Offer for recycling if available. Liner: Completely empty liner by shaking and tapping sides and bottom to loosen clinging particles. Empty residue into equipment. Do not reuse liner. Dispose of liner in a sanitary landfill or by incineration if allowed by State and local authorities.]

-or-

[Container statement for non-refillable drum with liner] [Non-refillable container: Do not reuse or refill this container. Offer for recycling if available. Clean container promptly after emptying. Triple rinse as follows: Empty the remaining contents into application equipment or a mix tank. Fill the container 1/4 full with water. Replace and tighten closures. Tip container on its side and roll it back and forth, ensuring at least one complete revolution, for 30 seconds. Stand the container on its end and tip it back and forth several times. Turn the container over onto its other end and tip it back and forth several times. Turn the container over onto its other end and tip it back and forth several times. Replace this procedure two more times. Liner: Completely empty liner by shaking and tapping sides and bottom to loosen clinging particles. Empty residue into equipment. Do not reuse liner. Dispose of liner in a sanitary landfill or by incineration if allowed by State and local authorities.]

WARRANTY AND DISCLAIMER STATEMENT

NOTICE: Read the entire Directions for Use, Conditions, Disclaimer of Warranties and Limitations of Liability before using this product. If terms are not acceptable, return the unopened product container at once.

By using this product, user or buyer accepts the following Conditions, Disclaimer of Warranties and Limitations of Liability. Treatment of highly mechanically damaged seed, or seed of known low vigor and poor quality may result in reduced germination and/or reduction of seed and seedling vigor. Treat and conduct germination tests on a small portion of seed before committing the total seed lot to a selected chemical treatment. Due to seed quality conditions beyond the control of RedEagle International LLC, no claims are made to guarantee germination of carry-over seed.

CONDITIONS: The directions for use of this product are believed to be adequate and must be followed carefully. However, it is impossible to eliminate all risks associated with the use of this product. Crop injury, ineffectiveness or other unintended consequences may result because of such factors as weather conditions, presence of other materials, or the manner of use or application, all of which are beyond the control of RedEagle International LLC. To the extent allowable under State law, all such risks shall be assumed by the user or buyer.

DISCLAIMER OF WARRANTIES: TO THE EXTENT CONSISTENT WITH APPLICABLE LAW, REDEAGLE INTERNATIONAL LLC MAKES NO WARRANTIES, EXPRESS OR IMPLIED, OF MERCHANTABILITY OR OF FITNESS FOR A PARTICULAR PURPOSE OR OTHERWISE, THAT EXTEND BEYOND THE STATEMENTS MADE ON THIS LABEL. No agent of RedEagle International LLC is authorized to make any warranties beyond those contained herein or to modify the warranties contained herein. TO THE EXTENT CONSISTENT WITH APPLICABLE LAW, REDEAGLE INTERNATIONAL LLC DISCLAIMS ANY LIABILITY WHATSOEVER FOR SPECIAL, INCIDENTAL OR CONSEQUENTIAL DAMAGES RESULTING FROM THE USE OR HANDLING OF THIS PRODUCT.

LIMITATIONS OF LIABILITY: TO THE EXTENT CONSISTENT WITH APPLICABLE LAW, THE EXCLUSIVE REMEDY OF THE USER OR BUYER FOR ANY AND ALL LOSSES, INJURIES OR DAMAGES RESULTING FROM THE USE OR HANDLING OF THIS PRODUCT, WHETHER IN CONTRACT, WARRANTY, TORT, NEGLIGENCE, STRICT LIABILITY OR OTHERWISE, SHALL NOT EXCEED THE PURCHASE PRICE PAID, OR AT REDEAGLE INTERNATIONAL LLC'S ELECTION, THE REPLACEMENT OF PRODUCT. [Bracketed language optional]

Sub-Label B



Flumioxazin 51% WDG – NonCrop

ABN: Flumioxazin 51% WDG – Aquatic

Non-Crop Herbicide

For The Management of Undesirable Aquatic Vegetation in Slow Moving or Quiescent Waters

Active Ingredient:	By Wt.
Flumioxazin*	
Other Ingredients:	49%
Total:	
*2-[7-fluoro-3,4-dihydro-3-oxo-4-(2-propynyl)-2H-1,4-benzoxazin-6-yl]-4,5,6,7-tetrahydro-1 H-isoindole-	1,3(2H)-dione

KEEP OUT OF REACH OF CHILDREN CAUTION/PRECAUCION

Si usted no entiende la etiquette, busque a alguien para que se la explique a usted detalle. (If you do not understand the label, find someone to explain it to you in detail.)

FIRST AID		
IF ON SKIN OR CLOTHING:	 Take off contaminated clothing. Rinse skin immediately with plenty of water for 15-20 minutes. Call a poison control center or doctor for treatment advice. 	
IF INHALED:	 Move person to fresh air. If person is not breathing, call 911 or an ambulance, then give artificial respiration, preferably by mouth-to-mouth if possible. Call a poison control center or doctor for further treatment advice. 	
IF IN EYES:	 Hold eye open and rinse slowly and gently with water for 15-20 minutes. Remove contact lenses, if present, after the first 5 minutes, then continue rinsing. Call a poison control center or doctor for treatment advice. 	
IF SWALLOWED:	 Call a poison control center or doctor immediately for treatment advice. Have person sip a glass of water if able to swallow. Do not induce vomiting unless told to by the poison control center or doctor. Do not give anything to an unconscious person. 	
HOT LINE NUMBER		

Have the product container or label with you when calling a poison control center or doctor, or going for treatment. For 24-Hour Medical Emergency Assistance (Human or Animal) call: **1-800-222-1222**. For Chemical Emergency Assistance (Spill, Leak, Fire, or Accident) call CHEMTREC: **1-800-424-9300**.

Manufactured For: RedEagle International LLC 5143 S. Lakeland Dr., Suite 3 Lakeland, FL 33813 EPA Reg. No.: 85678-35 EPA Est. No.:

Net Contents:

PRECAUTIONARY STATEMENTS HAZARDS TO HUMANS & DOMESTIC ANIMALS CAUTION

Harmful if absorbed through the skin or inhaled. Avoid contact with skin, eyes, or clothing. Causes moderate eye irritation. Avoid breathing dust and spray mist.

PERSONAL PROTECTIVE EQUIPMENT (PPE)

Some of the materials that are chemical-resistant to this product are listed below.

Applicators and other handlers must wear:

- long-sleeved shirt and long pants
- chemical-resistant gloves made of any waterproof material such as polyethylene or polyvinyl chloride
- shoes and socks

Follow manufacturer's instructions for cleaning/maintaining PPE. If there are no such instructions for washables exist, use detergent and hot water. Keep and wash PPE separately from other laundry.

Users should:

USER SAFETY RECOMMENDATIONS

- Wash hands before eating, drinking, chewing gum, using tobacco or using the toilet.
- Remove clothing/PPE immediately if pesticide gets inside. Then wash thoroughly and put on clean clothing.
- Remove PPE immediately after handling this product. Wash the outside of gloves before removing. As soon as possible, wash thoroughly and change into clean clothing.

ENVIRONMENTAL HAZARDS

Flumioxazin 51% WDG – Aquatic is toxic to non-target plants and aquatic invertebrates. Do not apply to water except as specified on the label. Drift or runoff may be hazardous to non-target plants and aquatic organisms in neighboring areas, if not used in accordance to the label directions. Do not apply where runoff is likely to occur. Do not apply when weather conditions favor drift from treated areas. Do not contaminate water when disposing of equipment washwaters or rinsate.

This pesticide is toxic to plants and must be used strictly in accordance with the drift and run-off precautions on this label in order to minimize off-site exposures.

[Note to EPA reviewer: If this product is shipped in containers greater than 50 lbs., the following environmental hazard statement will be added to the label:

Do not discharge effluent containing this product into lakes, streams, ponds, estuaries, oceans, or other waters unless in accordance with the requirements of a National Pollutant Discharge Elimination System (NPDES) permit and the permitting authority has been notified in writing prior to discharge. Do not discharge effluent containing this product to sewer systems without previously notifying the local sewage treatment plant authority. For guidance contact your State Water Board or Regional Office of the EPA.]

PHYSICAL OR CHEMICAL HAZARDS

Do not mix or allow coming in contact with oxidizing agent. Hazardous chemical reaction may occur.

DIRECTIONS FOR USE

It is a violation of Federal Law to use this product in a manner inconsistent with its labeling.

READ ENTIRE LABEL. USE STRICTLY IN ACCORDANCE WITH PRECAUTIONARY STATEMENTS AND DIRECTIONS, AND WITH APPLICABLE STATE AND FEDERAL REGULATIONS.

Do not apply this product in a way that will contact workers or other persons, either directly or through drift. Only protected handlers may be in the area during application. For any requirements specific to your State or Tribe, consult the agency responsible for pesticide regulation.

RESISTANCE MANAGEMENT

Flumioxazin 51% WDG – Aquatic is a Group 14 herbicide. Any weed population may contain or develop plants naturally resistant to **Flumioxazin 51% WDG – Aquatic** and other Group 14 herbicides. Weed species with acquired resistance to Group 14 herbicides may eventually dominate the weed population if Group 14 herbicides are used repeatedly in the

same field or in successive years as the primary method of control for targeted species. This may result in partial or total loss of control of those species by **Flumioxazin 51% WDG – Aquatic** or other Group 14 herbicides.

To delay herbicide resistance:

- Do not use **Flumioxazin 51% WDG Aquatic** or other target site of action Group 14 herbicides that might have a similar target site of action, on the same weed species.
- Use tank mixtures or premixes with herbicides from different target site of action Groups as long as the involved products are all registered for the same use, have different sites of action and are both effective at the tank mix or prepack rate on the weed(s) of concern.
- Base use on a comprehensive Integrated Pest Management (IPM) program.
- Monitor treated weed populations for loss of field efficacy.
- Contact your local extension specialist, certified crop advisors and/or manufacturer for herbicide resistance management and/or integrated weed management measures for specific crops and resistant weed biotypes.

TANK MIXES NOTICE

Tank mixing and/or use of this product with another product that is not specifically and expressly authorized by the label shall be at the exclusive risk of user, applicator, and/or application advisor to the extent allowed by applicable law.

Read and follow the entire label of each product to be used in the tank mix with this product.

PRODUCT USE INFORMATION

This product is a fast acting contact herbicide that controls selected submersed, emergent, and floating aquatic weeds. It is most effective when applied to young, actively growing weeds in water with a pH of less than 8.5.

This product may be applied to the following quiescent or slow moving bodies of water:

- Bayous
- Canals
- Drainage ditches
- Lakes
- Marshes
- Ponds (including golf course ponds)
- Reservoirs

Application of this product to public aquatic areas may require special approval and/or permits. Consult with local state agencies, if required.

USE PRECAUTIONS

- There is no post-application holding restriction against use of treated water for drinking or recreational purposes (e.g. swimming, fishing).
- In areas with dense weed vegetation only treat ½ the water body at one time and wait 10 14 days before treating the remaining area. Do not retreat the same section of water within 28 days of application.
- Treated water may be used for irrigation purposes on turf and landscape ornamentals as outlined in the Irrigation Restrictions Following Application table.

USE RESTRICTIONS

- Do not apply to intertidal or estuarine areas.
- Do not use treated water irrigation purposes on food crops until at least five (5) days after application.
- Do not use in water utilized for crawfish farming.
- Do not re-treat the same section of water with this product more than 6 times per year.
- Do not exceed 400 ppb of this product during any one application.

ADDITIVES

When applying this product to the foliage of floating or emerged aquatic weeds, mix with an adjuvant approved for use in aquatic sites. Mix this product with a non-ionic surfactant containing at least 80% active ingredient. Follow adjuvant manufacturer's label rates. Verify mixing compatibility by a jar test before using.

JAR TEST TO DETERMINE COMPATIBILITY OF ADJUVANTS AND FLUMIOXAZIN 51% WDG – AQUATIC HERBICIDE

Perform a jar test before mixing commercial quantities of this product, when using this product for the first time, when using new adjuvants or when a new water source is being used.

- 1. Add 1 pt. of water to a quart jar. The water must be from the same source and have the same temperature as the water used in the spray tank mixing operation.
- 2. Add 3 grams (approximately 1 level tsp.) of **Flumioxazin 51% WDG Aquatic** for the 8 oz./A rate or 4 grams (approximately 1 ½ tsp.) for 12 oz./A rate to the jar. Gently mix until product disperses.
- 3. Add 60 mL (4 Tbsp. or 2 fl. oz.) of additive to the quart jar and gently mix.
- 4. Place cap on jar, invert 10 times, let stand for 15 minutes, evaluate.
- 5. An ideal tank mix combination will be uniform and free of suspended particles. If any of the following conditions are observed do not use the adjuvant:
 - a) Layer of oil or globules on the solution surface.
 - b) Flocculation: Fine particles in suspension or as a layer on the bottom of the jar.
 - c) Clabbering: Thickening texture (coagulated) like gelatin.

MIXING INSTRUCTIONS

- 1. Mix with water having pH of 5 7. If pH is higher than 7, use an appropriate buffer to reduce pH to desirable range.
- 2. Fill clean spray tank ½ full of desired level with water and add buffering agent if necessary.
- 3. Add the required amount of this product to the spray tank while agitating.
- 4. Fill spray tank to desired level with water. Ensure that this product is thoroughly mixed before making applications. Continue agitation until spray solution has been applied.
- 5. Mix only the amount of spray solution that can be applied the day of mixing. Apply this product within 12 hours of mixing.

SPRAYER CLEANUP

If spray equipment is dedicated to application of aquatic herbicides, completely drain the spray tank and rinse the application equipment thoroughly, including the inside and outside of the tank and all in-line screens.

If spray equipment will be used for purposes other than applying aquatic herbicides, it must be thoroughly cleaned following application of **Flumioxazin 51% WDG – Aquatic**. The following steps must be used to clean the spray equipment:

- 1. Completely drain the spray tank and rinse the sprayer thoroughly, including the inside and outside of the tank and all in-line screens.
- 2. Fill the tank with clean water and flush all hoses, booms, screens, and nozzles.
- 3. Top off tank with clean water.
- 4. Circulate through sprayer for 5 minutes.
- 5. Then flush all hoses, booms, screens, and nozzles for a minimum of 15 minutes.
- 6. Drain tank completely.
- 7. Remove all nozzles and screens and rinse them with clean water.

AERIAL APPLICATION

To obtain satisfactory weed control with aerial application of **Flumioxazin 51% WDG – Aquatic**, coverage must be uniform. When applied by air, this product may not provide adequate control of some submersed weeds. Do not spray when drift is possible or when wind velocity is more than 10 mph. Do not spray **Flumioxazin 51% WDG – Aquatic** within 200 feet of dwellings, adjacent sensitive crops or environmentally sensitive areas. To obtain satisfactory application and drift, the following directions must be observed:

Volume Pressure

Apply **Flumioxazin 51% WDG – Aquatic** in 5 - 10 gals. of water per acre, with a maximum spray pressure of 40 PSI. Application at less than 5 gals. per acre may not provide adequate weed control. Higher gallonage applications generally provide more consistent weed control.

Nozzles and Nozzle Operation

Use nozzles that produce flat or hollow cone spray patterns. Use non-drip type nozzles such as diaphragm type nozzles to avoid unwanted discharge of spray solution. The nozzle must be directed toward the rear of the aircraft, at an angle between 0° and 15° downward. Do not place nozzles on the outer 25% of the wings or rotors.

Adjuvants

Refer to the additive section or the tank mix partners label for adjuvant recommendation.

Application Method	Application Rate	Average Water Depth	Turf and Landscape Ornamentals	Ornamentals Grown for Production in Greenhouse and Nursery
Surface Spray	6 - 12 oz. per	Greater than 3 feet	None	5 days
	surface acre	Less than 3 feet	12 hours	5 days
Subsurface	Less than 200 ppb	N/A	1 day	5 days
	200 - 300 ppb	N/A	2 days	5 days
	300 - 400 ppb	N/A	3 days	5 days

IRRIGATION RESTRICTIONS FOLLOWING APPLICATION

SPRAY DRIFT REDUCTION

Avoiding spray drift at the application site is the responsibility of the applicator. The interaction of many equipment and weather-related factors determine the potential for spray drift. The applicator is responsible for considering all these factors when making decisions.

Do not apply under circumstances where possible drift to unprotected persons or to food, forage or other plantings that might be damaged or crops thereof rendered unfit for sale, use or consumption can occur. These precautions are not applicable for subsurface injection by closed systems.

- Use the largest droplet size consistent with acceptable efficacy. Formation of very small droplets may be minimized by appropriate nozzle selection, by orienting nozzles away from the air stream as much as possible and by avoiding excessive spray boom pressure. For ground boom and aerial applications, use medium or coarser spray nozzles according to ASAE 572 definition for standard nozzles or a volume mean diameter (VMD) of 300 microns or greater for spinning atomizer nozzles.
- Make aerial, ground, or watercraft-based surface applications when the wind velocity favors on-target product deposition. Apply only when the wind speed is less than or equal to 10 mph. For all non-aerial applications, wind speed must be measured adjacent to the application site on the upwind side, immediately prior to application.
- Do not make aerial or ground applications into areas of temperature inversions. Inversions are characterized by stable air and increasing temperatures with increasing distance above the ground. Mist or fog may indicate the presence of an inversion in humid areas. Where permissible by local regulations, the applicator may detect the presence of an inversion by producing smoke and observing a smoke layer near the ground surface.
- Low humidity and high temperatures increase the evaporation rate of spray droplets and therefore the likelihood of increased spray drift. Avoid spraying during conditions of low humidity and/or high temperatures.

Properly maintain and calibrate all aerial, ground, and water based application equipment.

Where states have more stringent regulations, they should be observed.

DIRECTIONS FOR USE

TO CONTROL FLOATING AND EMERGED WEEDS USING SURFACE APPLICATION

Flumioxazin 51% WDG – Aquatic will control weeds and algae listed in Table 1 when applied as a broadcast spray with appropriate equipment. For best results, apply Flumioxazin 51% WDG – Aquatic to the foliage of actively growing weeds.

COMMON NAME	SCIENTIFIC NAME	
Alligator Weed	Alternanthera philoxeroides	
Duckweed*	Lemna spp.	
Frog's-bit	Limnobium spongia	
Water Fern	Salvinia spp.	
Water Lettuce	Pistia stratiotes	
Watermeal*	<i>Wolffia</i> spp.	
Water Pennywort	Hydrocotyle spp.	
Filamentous Algae	Pithophora	
Filamentous Algae	Cladophora	

Table 1. Floating and Emerged Weeds

*200 ppb water concentration rate may be required to treat duckweed and watermeal – see **DIRECTIONS FOR USE TO CONTROL SUBMERSED AND FLOATING WEEDS USING SUBSURFACE APPLICATIONS** section for additional application information.

SURFACE APPLICATION

Apply Flumioxazin 51% WDG – Aquatic as a broadcast spray at 6 - 12 ounces of formulated product per acre plus an adjuvant approved for use in aquatics.

Flumioxazin 51% WDG – Aquatic is a contact herbicide that quickly degrades in the water column so plants that do not initially come in contact with the herbicide will not be controlled. Apply **Flumioxazin 51% WDG – Aquatic** in a minimum of 30 gallons of water per acre to all areas of the water body where weeds exist. Coverage is essential for effective control as all floating weeds need to be exposed to lethal concentrations in all parts of the water body. Any untreated escapes or re-introductions of plants that were not treated will reestablish in areas where surface weeds had previously been controlled. Make a second application if required to provide control once the return of these weeds is first observed, but no sooner than 28 days after the last treatment.

Apply **Flumioxazin 51% WDG – Aquatic** during early morning hours to enhance weed control. When applying to densely packed actively growing surface weeds, ensure adequate coverage. Rapid decomposition of vegetation resulting from herbicide treatment can result in loss of oxygen in water. A sudden decrease in dissolved oxygen can result in fish suffocation. If aquatic vegetation is dense, treat floating surface weeds in sections to avoid a rapid decrease in dissolved oxygen.

Tank mix **Flumioxazin 51% WDG – Aquatic** may be tank mixed with 2,4-D, diquat, glyphosate or other registered foliar applied herbicides for enhanced control of floating and emergent weeds.

Consult a manufacturer's label for specific rate restrictions and weeds controlled. Always follow the most restrictive label restrictions and precautions for all products used when making an applications involving tank mixes.

APPLICATION EQUIPMENT

Apply **Flumioxazin 51% WDG** – **Aquatic** with sprayers equipped with nozzles designed to deliver the desired spray pressure and spray volume. Apply by backpack or handgun sprayer, airboat, helicopter, airplane or other application equipment that will ensure thorough coverage of target plant foliage.

DIRECTIONS FOR USE

TO CONTROL SUBMERSED AND FLOATING WEEDS USING SUBSURFACE APPLICATIONS

Flumioxazin 51% WDG – Aquatic will control submersed and floating weeds listed in Table 2, Submersed and Floating Weeds Controlled by Subsurface Application, when applied subsurface with appropriate equipment.

COMMON NAME	SCIENTIFIC NAME
Coontail	Ceratophyllum demersum
Duckweed	Lemna spp.
Fanwort	Cabomba caroliniana
Hydrilla	Hydrilla verticillata
Hygrophila	Hygrophila polysperma
Naiad, Southern	Najas guadalupensis
Pondweed, Curlyleaf	Potamogeton crispus
Pondweed, Sago	Potamogeton pectinatus
Pondweed, Variable-Leaf	Potamogeton diversifolius
Water Fern	Salvinia spp.
Water Lettuce	Pistia stratiotes
Watermeal	Wolffia spp.
Watermilfoil, Eurasian	Myriophyllum spicatum
Watermilfoil, Variable-Leaf	Myriophyllum heterophyllum

Table 2. Submersed and Floating Weeds Controlled by Subsurface Application

SUBSURFACE APPLICATION

Apply **Flumioxazin 51% WDG – Aquatic** at a rate that will produce an initial concentration of 200 to 400 ppb (of active ingredient flumioxazin) in the water column.

Flumioxazin 51% WDG – Aquatic is rapidly absorbed by target plants, but also breaks down quickly in water with a pH greater than 8.5. The pH of water surrounding mats of submersed vegetation can exceed 8.5 by early to mid-day, due to photosynthetic processes. Application of **Flumioxazin 51% WDG – Aquatic** under these conditions may provide only partial weed control, and regrowth is likely. For best control, apply this product in a minimum of 30 gallons of water per acre in the early morning to actively growing weeds and early in the season before surface matting occurs. Complete coverage and sufficient contact time of submersed weeds with this product is required for optimal performance. Application of **Flumioxazin 51% WDG – Aquatic** with subsurface trailing hoses designed to distribute the herbicide within

the plant stand will provide more effective and longer term control of submersed weeds. Use Table 3, **Subsurface Application Rates** to determine the amount of this product needed to achieve desired concentration at different water depths. Use higher concentrations when weed biomass is heavy and/or weeds are more mature and topped out. Any untreated plants that are left in the water column can re-infest treated areas that had previously been controlled. Make a second application to provide control once the return of these weeds is first observed, but no sooner than 28 days after the last treatment.

When applying **Flumioxazin 51% WDG** – **Aquatic** to densely packed actively growing submersed weeds, a rapid decomposition of vegetation resulting from herbicide treatment can result in loss of oxygen in water. A sudden decrease in dissolved oxygen can result in fish suffocation. If aquatic vegetation is dense, treat submersed weeds in sections to avoid a rapid decrease in dissolved oxygen.

Tank mix **Flumioxazin 51% WDG – Aquatic** with other registered submersed applied herbicides for enhanced control of submersed and floating weeds.

APPLICATION EQUIPMENT FOR WATER COLUMN TREATMENT

To improve distribution in the water column and ensure adequate coverage, when possible apply this product with subsurface trailing hoses in order to place the herbicide under the surface and throughout the biomass of aquatic vegetation. Keep swath width to a minimum in order to maximize contact with submersed aquatic vegetation. In small shallow water bodies, surface sprays are required to apply this product. Apply by backpack or handgun sprayer or other application equipment that will ensure adequate coverage of target plant.

INFORMATION ON HYDRILLA CONTROL IN FLORIDA

Apply **Flumioxazin 51% WDG – Aquatic** as a subsurface treatment for *Hydrilla* control. For best control of *Hydrilla*, apply during the late Winter/early Spring and/or early to late Fall. Efficacy of **Flumioxazin 51% WDG – Aquatic** will be enhanced at these timings due to lower potential biomass present and lower pH of the water. If applied to mature topped out *Hydrilla*, **Flumioxazin 51% WDG – Aquatic** will cause some discoloration and loss of growing tips, but regrowth will be rapid.

Tank mixing this product with other registered herbicides especially if *Hydrilla* is approaching maturity or biomass is heavy.

Water Depth (feet)	Pounds of Flumioxazin 51% WDG – Aquatic Required Per Surface Acre to Achieve Desired Water Concentration		
	200 ppb	300 ppb	400 ppb
1	1.1	1.6	2.1
2	2.1	3.2	4.2
3	3.2	4.8	6.4
4	4.2	6.4	8.5
5	5.3	8.0	10.6
6	6.4	9.5	12.7
7	7.4	11.1	14.8

Table 3. Subsurface Application Rates

Do not exceed 400 ppb of this product during any one application.

Example: To achieve an initial concentration of 200 ppb of flumioxazin in a 4 foot deep water column, apply 4.2 lbs. of this product per surface acre.

STORAGE AND DISPOSAL

Do not contaminate water, food or feed by storage, disposal or cleaning of equipment. **PESTICIDE STORAGE**

Keep pesticide in original container. Store in a cool, dry, secure place. Do not put formulation or dilute spray solution into food or drink containers. Do not contaminate food or foodstuffs. Do not store or transport near feed or food. Not for use or storage in or around the home.

For help with any spill, leak, fire or exposure involving this material, call day or night 1-877-250-9291.

PESTICIDE DISPOSAL

Wastes resulting from the use of this product may be disposed of on site or at an approved waste disposal facility. **CONTAINER HANDLING**

[Non-refillable container. Do not reuse or refill this container. Offer for recycling, if available. Clean container promptly after emptying. Triple rinse as follows: Empty the remaining contents into application equipment or a mix tank and drain for 10 seconds after the flow begins to drip. Fill the container 1/4 full with water and recap. Shake for 10 seconds. Pour rinsate into application equipment or a mix tank or store rinsate for later use or disposal. Drain for 10 seconds after the flow begins to drip. Repeat this procedure two more times. Then offer for recycling, if available or puncture and dispose of in a sanitary landfill.]

-or-

Note to EPA reviewer: if this product is shipped in containers greater than 50 lbs., the following container handling statement will be added to the label:

[Container statement for non-refillable container with liner]

[Non-refillable bag: Do not reuse or refill this bag. Completely empty bag by shaking and tapping sides and bottom to loosen clinging particles. Empty residue into equipment. Do not reuse bag. Dispose of bag in a sanitary landfill or by incineration if allowed by State and local authorities. Offer for recycling if available. Liner: Completely empty liner by shaking and tapping sides and bottom to loosen clinging particles. Empty residue into equipment. Do not reuse bag. Dispose of bag in a sanitary landfill or by shaking and tapping sides and bottom to loosen clinging particles. Empty residue into equipment. Do not reuse liner. Dispose of liner in a sanitary landfill or by incineration if allowed by State and local authorities.]

[Container statement for non-refillable drum with liner]

[Non-refillable container: Do not reuse or refill this container. Offer for recycling if available. Clean container promptly after emptying. Triple rinse as follows: Empty the remaining contents into application equipment or a mix tank. Fill the container 1/4 full with water. Replace and tighten closures. Tip container on its side and roll it back and forth, ensuring at least one complete revolution, for 30 seconds. Stand the container on its end and tip it back and forth several times. Turn the container over onto its other end and tip it back and forth several times. Empty the rinsate into application equipment or a mix tank or store rinsate for later use or disposal. Repeat this procedure two more times. Liner: Completely empty liner by shaking and tapping sides and bottom to loosen clinging particles. Empty residue into equipment. Do not reuse liner. Dispose of liner in a sanitary landfill or by incineration if allowed by State and local authorities.]

WARRANTY AND DISCLAIMER STATEMENT

NOTICE: Read the entire Directions for Use, Conditions, Disclaimer of Warranties and Limitations of Liability before using this product. If terms are not acceptable, return the unopened product container at once.


By using this product, user or buyer accepts the following Conditions, Disclaimer of Warranties and Limitations of Liability. Treatment of highly mechanically damaged seed, or seed of known low vigor and poor quality may result in reduced germination and/or reduction of seed and seedling vigor. Treat and conduct germination tests on a small portion of seed before committing the total seed lot to a selected chemical treatment. Due to seed quality conditions beyond the control of RedEagle International LLC, no claims are made to guarantee germination of carry-over seed.

CONDITIONS: The directions for use of this product are believed to be adequate and must be followed carefully. However, it is impossible to eliminate all risks associated with the use of this product. Crop injury, ineffectiveness or other unintended consequences may result because of such factors as weather conditions, presence of other materials, or the manner of use or application, all of which are beyond the control of RedEagle International LLC. To the extent allowable under State law, all such risks shall be assumed by the user or buyer.

DISCLAIMER OF WARRANTIES: TO THE EXTENT CONSISTENT WITH APPLICABLE LAW, REDEAGLE INTERNATIONAL LLC MAKES NO WARRANTIES, EXPRESS OR IMPLIED, OF MERCHANTABILITY OR OF FITNESS FOR A PARTICULAR PURPOSE OR OTHERWISE, THAT EXTEND BEYOND THE STATEMENTS MADE ON THIS LABEL. No agent of RedEagle International LLC is authorized to make any warranties beyond those contained herein or to modify the warranties contained herein. TO THE EXTENT CONSISTENT WITH APPLICABLE LAW, REDEAGLE INTERNATIONAL LLC DISCLAIMS ANY LIABILITY WHATSOEVER FOR SPECIAL, INCIDENTAL OR CONSEQUENTIAL DAMAGES RESULTING FROM THE USE OR HANDLING OF THIS PRODUCT.

LIMITATIONS OF LIABILITY: TO THE EXTENT CONSISTENT WITH APPLICABLE LAW, THE EXCLUSIVE REMEDY OF THE USER OR BUYER FOR ANY AND ALL LOSSES, INJURIES OR DAMAGES RESULTING FROM THE USE OR HANDLING OF THIS PRODUCT, WHETHER IN CONTRACT, WARRANTY, TORT, NEGLIGENCE, STRICT LIABILITY OR OTHERWISE, SHALL NOT EXCEED THE PURCHASE PRICE PAID, OR AT REDEAGLE INTERNATIONAL LLC'S ELECTION, THE REPLACEMENT OF PRODUCT. [Bracketed language optional]

Sub-Label C



Flumioxazin 51% WDG – NonCrop ABN: Flumioxazin 51% IVM

Non-Crop Herbicide

For Use To Maintain Bare Ground Non-Crop Areas

Active Ingredient:	By Wt.
Flumioxazin*	51%
Other Ingredients:	
Total:	
*2-[7-fluoro-3,4-dihydro-3-oxo-4-(2-propynyl)-2H-1,4-benzoxazin-6-yl]-4,5,6,7-tetrahydro-1 H-isoindole- 1,3	(2H)-dione

KEEP OUT OF REACH OF CHILDREN CAUTION/PRECAUCION

Si usted no entiende la etiquette, busque a alguien para que se la explique a usted detalle. (If you do not understand the label, find someone to explain it to you in detail.)

FIRST AID		
IF ON SKIN OR CLOTHING:	 Take off contaminated clothing. Rinse skin immediately with plenty of water for 15-20 minutes. Call a poison control center or doctor for treatment advice. 	
IF INHALED:	 Move person to fresh air. If person is not breathing, call 911 or an ambulance, then give artificial respiration, preferably by mouth-to-mouth if possible. Call a poison control center or doctor for further treatment advice. 	
IF IN EYES:	 Hold eye open and rinse slowly and gently with water for 15-20 minutes. Remove contact lenses, if present, after the first 5 minutes, then continue rinsing. Call a poison control center or doctor for treatment advice. 	
IF SWALLOWED:	 Call a poison control center or doctor immediately for treatment advice. Have person sip a glass of water if able to swallow. Do not induce vomiting unless told to by the poison control center or doctor. Do not give anything to an unconscious person. 	
HOT LINE NUMBER		

Have the product container or label with you when calling a poison control center or doctor, or going for treatment. For 24-Hour Medical Emergency Assistance (Human or Animal) call: **1-800-222-1222**. For Chemical Emergency Assistance (Spill, Leak, Fire, or Accident) call CHEMTREC: **1-800-424-9300**.

Manufactured For: RedEagle International LLC 5143 S. Lakeland Dr., Suite 3 Lakeland, FL 33813 EPA Reg. No.: 85678-35 EPA Est. No.:

Net Contents:

PRECAUTIONARY STATEMENTS HAZARDS TO HUMANS & DOMESTIC ANIMALS CAUTION

Harmful if absorbed through the skin or inhaled. Avoid contact with skin, eyes, or clothing. Causes moderate eye irritation. Avoid breathing dust and spray mist.

PERSONAL PROTECTIVE EQUIPMENT (PPE)

Some of the materials that are chemical-resistant to this product are listed below.

Applicators and other handlers must wear:

- long-sleeved shirt and long pants
- chemical-resistant gloves made of any waterproof material such as polyethylene or polyvinyl chloride
- shoes and socks

Follow manufacturer's instructions for cleaning/maintaining PPE. If there are no such instructions for washables exist, use detergent and hot water. Keep and wash PPE separately from other laundry.

Users should:

USER SAFETY RECOMMENDATIONS

- Wash hands before eating, drinking, chewing gum, using tobacco or using the toilet.
- Remove clothing/PPE immediately if pesticide gets inside. Then wash thoroughly and put on clean clothing.
- Remove PPE immediately after handling this product. Wash the outside of gloves before removing. As soon as possible, wash thoroughly and change into clean clothing.

ENVIRONMENTAL HAZARDS

Flumioxazin 51% WDG – NonCrop is toxic to non-target plants and aquatic invertebrates. Do not apply to water, to areas where surface water is present or to intertidal areas below the mean high water mark. Drift or runoff may be hazardous to non-target plants and aquatic organisms in neighboring areas, if not used in accordance to the label directions. Do not apply where runoff is likely to occur. Do not apply when weather conditions favor drift from treated areas. Do not contaminate water when disposing of equipment washwaters or rinsate.

This pesticide is toxic to plants and must be used strictly in accordance with the drift and run-off precautions on this label in order to minimize off-site exposures.

Under some conditions Flumioxazin 51% WDG – NonCrop may have a potential to run-off to surface water or adjacent land.

Where possible, use methods which reduce soil erosion, such as no till, limited till and contour plowing; these methods also reduce pesticide run-off. Use vegetation filter strips along rivers, creeks, streams, wetlands, or on the downhill side of fields, where run-off could occur to minimize water run-off.

[Note to EPA reviewer: If this product is shipped in containers greater than 50 lbs., the following environmental hazard statement will be added to the label:

Do not discharge effluent containing this product into lakes, streams, ponds, estuaries, oceans, or other waters unless in accordance with the requirements of a National Pollutant Discharge Elimination System (NPDES) permit and the permitting authority has been notified in writing prior to discharge. Do not discharge effluent containing this product to sewer systems without previously notifying the local sewage treatment plant authority. For guidance contact your State Water Board or Regional Office of the EPA.]

PHYSICAL OR CHEMICAL HAZARDS

Do not mix or allow coming in contact with oxidizing agent. Hazardous chemical reaction may occur.

DIRECTIONS FOR USE

It is a violation of Federal Law to use this product in a manner inconsistent with its labeling.

READ ENTIRE LABEL. USE STRICTLY IN ACCORDANCE WITH PRECAUTIONARY STATEMENTS AND DIRECTIONS, AND WITH APPLICABLE STATE AND FEDERAL REGULATIONS.

Do not apply this product in a way that will contact workers or other persons, either directly or through drift. Only protected handlers may be in the area during application. For any requirements specific to your State or Tribe, consult the agency responsible for pesticide regulation.

NON-AGRICULTURAL USE REQUIREMENTS

The requirements in this box apply to uses of this product that are NOT within the scope of the Worker Protection Standards for agricultural pesticides (40 CFR Part 170). The WPS applies when this product is used to produce agricultural plants on farms, forest, nurseries, or greenhouses.

Keep all unprotected persons out of operating areas, or vicinity where there may be drift.

Do not enter or allow others to enter treated areas until sprays have dried.

RESISTANCE MANAGEMENT

Flumioxazin 51% WDG – NonCrop is a Group 14 herbicide. Any weed population may contain or develop plants naturally resistant to **Flumioxazin 51% WDG – NonCrop** and other Group 14 herbicides. Weed species with acquired resistance to Group 14 herbicides can eventually dominate the weed population if Group 14 herbicides are used repeatedly in the same field or in successive years as the primary method of control for targeted species. This may result in partial or total loss of control of those species by **Flumioxazin 51% WDG – NonCrop** or other Group 14 herbicides.

To delay herbicide resistance:

- Avoid using **Flumioxazin 51% WDG NonCrop** or other target site of action Group 14 herbicides that might have a similar target site of action, on the same weed species.
- Use tank mixtures or premixes with herbicides from different target site of action Groups as long as the involved products are all registered for the same use, have different sites of action and are both effective at the tank mix or prepack rate on the weed(s) of concern.
- Base use on a comprehensive Integrated Pest Management (IPM) program.
- Monitor treated weed populations for loss of field efficacy.
- Contact your local extension specialist, certified crop advisors and/or manufacturer for herbicide resistance management and/or integrated weed management measures for specific crops and resistant weed biotypes.

TANK MIXES NOTICE

Tank mixing and/or use of this product with another product that is not specifically and expressly authorized by the label shall be at the exclusive risk of user, applicator, and/or application advisor to the extent allowed by applicable law.

Read and follow the entire label of each product to be used in the tank mix with this product.

PRODUCT INFORMATION

Flumioxazin 51% WDG – NonCrop is a selective herbicide to maintain bare ground non-crop areas when used in accordance with this label. **Flumioxazin 51% WDG – NonCrop** is effective as a pre-emergence and/or post-emergence herbicide for control of selected grass and broadleaf weeds.

Flumioxazin 51% WDG – NonCrop controls weeds by inhibiting protoporphyrinogen oxidase, an essential enzyme required by plants for chlorophyll biosynthesis. Seedling weeds are controlled pre-emergence when exposed to sunlight following contact with the soil applied herbicide.

USE RESTRICTIONS - FOR IVM

- Do not apply when weather conditions favor spray drift from treated areas.
- Do not incorporate into soil after application.
- Do not apply this product through any type of irrigation system.
- Do not apply more than 12 oz. of this product per acre per application.
- Do not apply more than 24 oz. of this product per acre per year.
- Do not apply to moist or wet desirable plant foliage.
- Do not apply within 300 feet of non-dormant pome or stone fruit crops.
- Do not apply when the crop or weeds are under stress due to drought, excessive water and extremes in temperatures or disease.

USE PRECAUTIONS - FOR IVM

• Treatment of powdery, dry soil or light sandy soil when there is little to no likelihood of rainfall soon after may result in off target movement and possible damage to actively growing susceptible crops when soil particles are moved by wind or water. Do not apply when these soil and environmental conditions are present.

Spray equipment used to apply Flumioxazin 51% WDG – NonCrop should not be used to make applications with
other products to any desirable plant foliage, as equipment with product residue remaining may result in crop injury
to subsequently treated crops or plants.

PRE-EMERGENCE APPLICATION

Pre-emergence weed control with Flumioxazin 51% WDG – NonCrop is most effective when applied to clean, weed free soil surfaces prior to weed emergence. Moisture is necessary to activate Flumioxazin 51% WDG – NonCrop on soil for residual weed control. Dry weather following application of Flumioxazin 51% WDG – NonCrop may reduce effectiveness.

POST-EMERGENCE APPLICATION

Apply **Flumioxazin 51% WDG – NonCrop** only to actively growing weeds. Applying this product under conditions that do not promote active weed growth will reduce herbicide effectiveness. This product is most effective when applied under sunny conditions at temperatures above 65°F.

Flumioxazin 51% WDG – NonCrop is rainfast 1 hour after application. Do not apply if rain is expected within 1 hour of application or efficacy may be reduced.

SOIL CHARACTERISTICS

Application of **Flumioxazin 51% WDG – NonCrop** to soils with high organic matter and/or high clay content may require higher dosages than with soils with low organic matter and/or low clay content. Application to cloddy seedbeds can result in reduced weed control.

CARRIER VOLUME AND SPRAY PRESSURE

Pre-Emergence Application

To ensure uniform coverage, use at least 10 gals. of spray solution per acre. Nozzle selection should meet manufacturer's gallonage and pressure specifications for pre-emergence herbicide application.

Post-Emergence Application

To ensure thorough coverage, use at least 15 gals. of spray solution per acre. Use at least 20 gals per acre if dense vegetation or heavy residue is present on the soil surface. Nozzle selection should meet manufacturer's gallonage and pressure specifications for post-emergence herbicide application.

ADDITIVES

Post-Emergence Application

When applying **Flumioxazin 51% WDG – NonCrop** after weeds emerge, mix with an agronomically approved adjuvant. Mix **Flumioxazin 51% WDG – NonCrop** with a crop oil concentrate that contains at least 15% emulsifiers and 80% oil or a non-ionic surfactant containing at least 80% active ingredient when applying this product as part of a post-emergence weed control program. Mixing compatibility should be verified by a jar test before using. Do not mix **Flumioxazin 51% WDG – NonCrop** with a surfactant when applying over the top of dormant woody ornamentals or conifer trees.

Add a spray-grade nitrogen source (either ammonium sulfate at 2.0 - 2.5 lbs./A or a 28 - 32% nitrogen solution at 1 - 2 qts./A) to the spray mixture along with a crop oil concentrate or non-ionic surfactant to enhance weed control. The addition of a nitrogen source does not replace the need for crop oil concentrate or non-ionic surfactant.

JAR TEST TO DETERMINE COMPATIBILITY OF ADJUVANTS AND FLUMIOXAZIN 51% WDG - NONCROP HERBICIDE

Perform a jar test before mixing commercial quantities of this product, when using this product for the first time, when using new adjuvants or when a new water source is being used.

- 1. Add 1 pt. of water to a quart jar. The water must be from the same source and have the same temperature as the water used in the spray tank mixing operation.
- 2. Add 3 grams (approximately 1 level tsp.) of **Flumioxazin 51% WDG NonCrop** for the 8 oz./A rate or 4 grams (approximately 1 ½ tsp.) for 12 oz./A rate to the jar. Gently mix until product disperses.
- 3. Add 60 mL (4 Tbsp. or 2 fl. oz.) of additive to the quart jar and gently mix.
- 4. If nitrogen is being used, add 16 mL (1 Tbsp.) of the 28 32% nitrogen source to the quart jar. If ammonium sulfate is being used, add 19 grams of AMS to the quart jar in place of the 28 32% nitrogen.
- 5. Place cap on jar, invert 10 times, let stand for 15 minutes, evaluate.
- 6. An ideal tank mix combination will be uniform and free of suspended particles. If any of the following conditions are observed, do not use the adjuvant:
 - a) Layer of oil or globules on the solution surface.
 - b) Flocculation: Fine particles in suspension or as a layer on the bottom of the jar.
 - c) Clabbering: Thickening texture (coagulated) like gelatin.

APPLICATION EQUIPMENT

IMPORTANT: Thoroughly clean spray equipment, including all tanks, hoses, booms, screens, and nozzles, after application of **Flumioxazin 51% WDG – NonCrop**. Equipment with this product's residue remaining in the system may result in crop injury to subsequently treated crops.

SPRAYER PREPARATION

Before applying **Flumioxazin 51% WDG – NonCrop**, clean the spray tank, as well as all hoses and booms to ensure no residue from the previous spraying operation remains in the sprayer. Some pesticides, including but not limited to the sulfonylurea and phenoxy herbicides, are active at very small amounts and can cause crop injury when applied to susceptible crops. Clean spray equipment according to the manufacturer's directions for the last product used before the equipment is used to apply this product. If 2 or more products were tank mixed prior to this product application, follow the most restrictive cleanup procedure on the label of all products.

MIXING INSTRUCTIONS

- 1. Fill clean spray tank $\frac{1}{2}$ $\frac{2}{3}$ of desired level with clean water.
- To ensure a uniform spray mixture, pre-slurry the required amount of Flumioxazin 51% WDG NonCrop with water prior to addition to the spray tank. Use a minimum of 1 gal. of water per 10 oz. of Flumioxazin 51% WDG NonCrop.
- 3. While agitating, slowly add the pre-slurried mixture to the spray tank. Agitation should create a rippling or rolling action on the water surface.
- 4. If tank mixing **Flumioxazin 51% WDG NonCrop** with other labeled herbicides, add water soluble bags first, followed by dry formulations, flowables, emulsifiable concentrates and then solutions. Prepare no more spray mixture than is required for the immediate spray operation.
- 5. Add any required adjuvants.
- 6. Fill spray tank to desired level with water. Continue agitation until spray solution has been applied.
- 7. Mix only the amount of spray solution that can be applied the day of mixing. Apply Flumioxazin 51% WDG NonCrop within 12 hours of mixing.

SPRAYER CLEANUP

Except for dedicated bare ground herbicide application equipment, spray equipment must be cleaned each day following **Flumioxazin 51% WDG – NonCrop** application. After **Flumioxazin 51% WDG – NonCrop** is applied, use the following steps to clean the spray equipment:

- 1. Completely drain the spray tank and rinse the sprayer thoroughly, including the inside and outside of the tank and all in-line screens.
- 2. Fill the tank with clean water and flush all hoses, booms, screens, and nozzles.
- 3. Top off tank with clean water and household ammonia. Use 1 gal. of 3% household ammonia for every 100 gals. of water.
- 4. Circulate through sprayer for 5 minutes.
- 5. Flush all hoses, booms, screens, and nozzles for a minimum of 15 minutes.
- 6. Loosen any diaphragms before flushing the spray system, allowing cleaning solution to spray through the open diaphragm.
- 7. Drain tank completely.
- 8. Add enough clean water to the spray tank to flush hoses, booms, screens, and nozzles for 2 minutes.
- 9. Remove all nozzles and screens and rinse them with clean water.

APPLICATION EQUIPMENT

Application equipment must be clean and in good repair. Ensure nozzles are uniformly spaced on boom and frequently checked for accuracy.

BROADCAST APPLICATION

Apply **Flumioxazin 51% WDG** – **NonCrop** and this product's tank mixes, with ground equipment using standard commercial sprayers equipped with nozzles designed to deliver the desired spray pressure and spray volume.

BAND APPLICATION

When banding, use proportionately less water and Flumioxazin 51% WDG – NonCrop per acre.

HANDGUN APPLICATION

Applications may also be made using a handgun sprayer. Use a spray volume of at least 40 gals. per acre to insure uniform coverage.

AERIAL APPLICATION

Aerial applications are limited to maintaining weed free railroad beds, railroad yards and surrounding areas and military installations.

To obtain satisfactory weed control with aerial application of **Flumioxazin 51% WDG – NonCrop**, coverage must be uniform. Do not spray when drift is possible or when wind velocity is more than 10 mph. Do not spray **Flumioxazin 51% WDG – NonCrop** within 200 feet of dwellings, adjacent sensitive crops or environmentally sensitive areas. To obtain satisfactory application and drift, the following directions must be observed:

Volume Pressure

Apply **Flumioxazin 51% WDG – NonCrop** in 5 - 10 gals. of water per acre, with a maximum spray pressure of 40 PSI. Application at less than 5 gals. per acre may not provide adequate weed control. Higher gallonage applications generally provide more consistent weed control.

Nozzles and Nozzle Operation

Use nozzles that produce flat or hollow cone spray patterns. Use non-drip type nozzles such as diaphragm type nozzles to avoid unwanted discharge of spray solution. The nozzle must be directed toward the rear of the aircraft, at an angle between 0° and 15° downward. Do not place nozzles on the outer 25% of the wings or rotors.

Adjuvants

Refer to the additive section or the tank mix partners label for adjuvant recommendation.

SPRAY DRIFT REDUCTION

Avoiding spray drift at the application site is the responsibility of the applicator. The interaction of many equipment and weather-related factors determine the potential for spray drift. The applicator is responsible for considering all these factors when making decisions.

Do not apply under circumstances where possible drift to unprotected persons or to food, forage or other plantings that might be damaged or crops thereof rendered unfit for sale, use or consumption can occur.

- Use the largest droplet size consistent with acceptable efficacy. Formation of very small droplets may be
 minimized by appropriate nozzle selection, by orienting nozzles away from the air stream as much as possible
 and by avoiding excessive spray boom pressure. For ground boom and aerial applications, use medium or
 coarser spray nozzles according to ASAE 572 definition for standard nozzles or a volume mean diameter (VMD)
 of 300 microns or greater for spinning atomizer nozzles.
- Make aerial or ground or watercraft-based surface applications when the wind velocity favors on-target product deposition. Apply only when the wind speed is less than or equal to 10 mph. For all non-aerial applications, wind speed must be measured adjacent to the application site on the upwind side, immediately prior to application.
- Do not make aerial or ground applications into areas of temperature inversions. Inversions are characterized by stable air and increasing temperatures with increasing distance above the ground. Mist or fog may indicate the presence of an inversion in humid areas. Where permissible by local regulations, the applicator may detect the presence of an inversion by producing smoke and observing a smoke layer near the ground surface.
- Low humidity and high temperatures increase the evaporation rate of spray droplets and therefore the likelihood of increased spray drift. Avoid spraying during conditions of low humidity and/or high temperatures.
- All aerial and ground application equipment must be properly maintained and calibrated using appropriate carriers.
- For ground boom applications, apply with nozzle height no more than 4 ft. above the ground or crop canopy.

WEEDS CONTROLLED

When **Flumioxazin 51% WDG – NonCrop** is applied pre-emergence or post-emergence at specified rates and weed stages, the following grasses and broadleaf weeds are controlled:

Table 1. Weeds Controlled by Flum	ioxazin 51% WDG – NonCrop
-----------------------------------	---------------------------

COMMON NAME	SCIENTIFIC NAME	
Alyssum, Hoary	Berteroa incana	
Amaranth		
Palmer	Amaranthus palmeri	
Spiny	Amaranthus spinosus	
American Burnweed	Erechtites hieracifolia	
Barnyardgrass*	Echinochloa crus-galli	

*pre-emergence control only.

COMMON NAME	SCIENTIFIC NAME	
Beggarweed, Florida	Desmodium tortuosum	
Bittercress, Hairy	Cardamine hirsuta	
Bluegrass, Annual*	Poa annua	
Burclover, California	Medicago polymorpha	
Carpetweed	Mollugo verticillata	
Chamberbitter	Phyllanthus urinaria	
Chickweed		
Common	Stellaria media	
Mouseear	Cerastium vulgatum	
Crabgrass		
Large*	Digitaria sanguinalis	
Smooth*	Digitaria ischaemum	
Southern*	Digitaria ciliaris	
Croton, Tropic	Croton glandulosus var. septentrionalis	
Dandelion*	Taraxacum officinale	
Dogfennel	Eupatorium capillifolium	
Doveweed	Murdannia nudiflora	
Eclipta	Eclipta prostrata	
Filaree, Redstem*	Erodium cicutarium	
Foxtail		
Bristly*	Setaria verticillata	
Giant*	Setaria faberi	
Green*	Setaria viridis	
Yellow*	Setaria glauca	
Galinsoga, Hairy	Galinsoga ciliata	
Geranium, Carolina	Geranium carolinianum	
Goosegrass*	Eleusine indica	
Groundsel, Common	Senecio vulgaris	
Henbit	Lamium amplexicaule	
Horseweed*	Conyza Canadensis	
Indigo, Hairy	Indigofera hirsute	
lvy, Ground*	Glechoma hederacea	
Jimsonweed	Datura stramonium	
Kochia	Kochia scoparia	
Kyllinga, Green*	Kyllinga brevifolia	
Lady's Thumb	Polygonum persicaria	
Lambsquarters, Common	Chenopodium album	
Liverwort	Marchantia polymorpha	
Mallow		
Common	Malva neglecta	
Little	Malva parviflora	
Venice	Hibiscus trionum	
Mayweed*	Anthemis cotula	
Morningglory		
Entireleaf	Ipomoea hederacea var. integriuscula	
lvyleaf	Ipomoea hederacea	
Red/Scarlet	, Ipomoea coccinea	
Smallflower	, Jacquemontia tamnifolia	
Tall	Ipomoea purpurea	
Moss	Bryum spp.	
Mustard		
Tumble	Sisymbrium altissimum	
Wild	Brassica kaber	
*pre-emergence control only.	(continued)	

*pre-emergence control only.

COMMON NAME	SCIENTIFIC NAME		
Nightshade			
Black	Solanum nigrum		
Eastern Black	Solanum ptycanthum	Solanum ptycanthum	
Hairy	Solanum sarrachoides		
Panicum			
Fall*	Panicum dichotomiflorum		
Texas*	Panicum texanum	· · · · · · · · · · · · · · · · · · ·	
Parsley Piert	Alchemilla arvensis		
Pearlwort, Birdseye*	Sagina procumbens		
Pennycress, Field	Thlaspi arvense		
Phyllanthus, Longstalked	Phyllanthus tenellus		
Pigweed	,		
Prostrate	Amaranthus blitoides		
Redroot	Amaranthus retroflexus		
Smooth	Amaranthus hybridus		
Tumble	Amaranthus albus		
Pineapple-weed*	Matricaria matricarioides		
Plantain			
Broadleaf*	Plantago major		
Buckhorn*	Plantago lanceolate		
Poinsettia, Wild	Euphorbia heterophylla		
Puncturevine	Tribulus terrestris		
Purslane, Common	Portulaca oleracea		
Pusley, Florida	Richardia scabra		
Ragweed			
Common	Ambrosia artemisiifolia		
Giant	Ambrosia trifida		
Redmaids	Calandrinia ciliata		
Redweed	Melochia corchorifolia		
Rocket, Yellow	Barbarea vulgaris		
Senna, Coffee	Cassia occidentalis		
Sesbania, Hemp	Sesbania exaltata		
Shepherd's Purse	Capsella bursa-pastoris		
Sida, Prickly (Teaweed)	Sida spinosa		
Signalgrass*	Brachiaria platyphylla		
Smartweed, Pennsylvania			
Sowthistle, Annual	Sonchus oleraceus	Polygonum pensylvanicum	
Spurge	Solicitus dicideeds		
Prostrate	Funhorhia humistrata Engelm	Euphorbia humistrata Engelm	
Spotted	Euphorbia maculata	Euphorbia humistrata Engelm	
Starbur, Bristly*	1	Acanthospermum hispidum	
Thistle			
	Cinciana anno 20		
Canada*		Cirsium arvense	
Russian	Salsola iberica		
Velvetleaf	Abutilon theophrasti	Abutilon theophrasti	
Waterhemp			
Common	Amaranthus rudis	Amaranthus rudis	
Tall	Amaranthus tuberculatus	Amaranthus tuberculatus	
Woodsorrel, Yellow*	Oxalis stricta		
*pre-emergence control only			

*pre-emergence control only.

DIRECTIONS FOR USE TO MAINTAIN BARE GROUND NON-CROP AREAS

Flumioxazin 51% WDG – NonCrop can be used for non-selective vegetation management to maintain bare ground noncrop areas that must be kept free of weed. Apply Flumioxazin 51% WDG – NonCrop only to:

• Bare ground areas under guard rails, above-ground pipelines, railroad beds, railroad yards and surrounding areas

- Bare ground areas in parking lots and storage areas, industrial plant sites, substations, pumping stations, and tank farms
- Bare ground areas of airports, brick yards, industrial plant sites, lumber yards, military installations, and storage areas
- Bare ground areas around farm buildings and along ungrazed fence rows, wind breaks and shelter belts
- Improved roadside areas, road surfaces, and gravel shoulders

Follow all applicable directions as outlined above under Product Information. See Table 1 for a list of broadleaf weeds and grasses controlled by **Flumioxazin 51% WDG – NonCrop**.

Flumioxazin 51% WDG – **NonCrop** provides residual and post-emergence control of susceptible broadleaf and grass weed species as well as additional mode of action to assist in the control of ALS (acetolactate synthase) resistant weeds. The timing of residual of control depends on the application rate, as well as on rainfall and temperature conditions. The length of control will be reduced as temperature and precipitation increase.

PRE-EMERGENCE APPLICATION

Make a pre-emergence application of 8 to12 oz. (0.25 - 0.38 lb. a.i./A) of Flumioxazin 51% WDG – NonCrop per broadcast acre. Make pre-emergence (up to weed emergence) applications of Flumioxazin 51% WDG – NonCrop to surfaces that are free of weeds. Pre-emergence applications of Flumioxazin 51% WDG – NonCrop must be completed before weeds emerge. For residual weed control and optimal performance on soil, moisture is necessary to activate Flumioxazin 51% WDG – NonCrop may reduce effectiveness. When adequate moisture is received after dry conditions, this product will control susceptible weeds that are germinating.

POST-EMERGENCE APPLICATION

Make a post-emergence application of 8 to 12 oz. (0.25 - 0.38 lb. a.i./A) of **Flumioxazin 51% WDG – NonCrop** per broadcast acre plus a surfactant (0.25% v/v non-ionic surfactant or 1 qt./A crop oil concentrate). Adding a surfactant enhances the activity of **Flumioxazin 51% WDG – NonCrop** on emerged weeds. Thorough spray coverage is necessary to maximize the post-emergence activity of this product. Weeds that have emerged are controlled with a post-emergence application of **Flumioxazin 51% WDG – NonCrop**. However, translocation of this product within a weed is limited, and control is improved by ensuring thorough spray coverage and by the addition of a surfactant. The most effective post-emergence weed control with **Flumioxazin 51% WDG – NonCrop** results when application is made in combination with a surfactant and to weeds that are less than 2 inches in height.

TANK MIX APPLICATIONS

Tank mixtures with other pre- and post-emergence herbicides registered for use in non-crop areas provide a broader spectrum of weed control in addition to weeds controlled by **Flumioxazin 51% WDG – NonCrop** used alone, **Flumioxazin 51% WDG – NonCrop** must be tank mixed with other herbicides registered for use in bareground vegetation management, (non-crop uses) including, but not limited to those products listed below.

2,4-D	Glyphosate	Norfurazon	Prodiamine
Bromacil	Hexazinone	Oryzalin	Simazine
Chlorsulfuro	Imazapic	Pendimethalin	Sulfometuron methyl
Clorpyralid	Imazapyr	Picloram	Tebuthiuron
Dicamba	Metsulfuron methyl	Pramitol	Triclopyr
Diuron			

Tank Mixture Combinations For Non-Selective Vegetation Management Weed Control

IMPORTANT: Completely read and follow the label of any herbicides mixed with **Flumioxazin 51% WDG – NonCrop**. When tank mixing this product with other herbicides, always follow the most restrictive limitations and precautions on the label of any tank mix partner.

RESTRICTIONS

- Do not make more than 2 applications at 12 oz./A or 3 applications at 8 oz./A per year.
- Do not make an additional application of Flumioxazin 51% WDG NonCrop within 30 days.

STORAGE AND DISPOSAL

Do not contaminate water, food or feed by storage, disposal or cleaning of equipment. **PESTICIDE STORAGE**

Keep pesticide in original container. Store in a cool, dry, secure place. Do not put formulation or dilute spray solution into food or drink containers. Do not contaminate food or foodstuffs. Do not store or transport near feed or food. Not for use or storage in or around the home.

For help with any spill, leak, fire or exposure involving this material, call day or night 1-877-250-9291.

PESTICIDE DISPOSAL

Wastes resulting from the use of this product may be disposed of on site or at an approved waste disposal facility. **CONTAINER HANDLING**

[Non-refillable container. Do not reuse or refill this container. Offer for recycling, if available. Clean container promptly after emptying. Triple rinse as follows: Empty the remaining contents into application equipment or a mix tank and drain for 10 seconds after the flow begins to drip. Fill the container 1/4 full with water and recap. Shake for 10 seconds. Pour rinsate into application equipment or a mix tank or store rinsate for later use or disposal. Drain for 10 seconds after the flow begins to drip. Repeat this procedure two more times. Then offer for recycling, if available or puncture and dispose of in a sanitary landfill.]

-or-

Note to EPA reviewer: if this product is shipped in containers greater than 50 lbs., the following container handling statement will be added to the label:

[Container statement for non-refillable container with liner] [Non-refillable bag: Do not reuse or refill this bag. Completely empty bag by shaking and tapping sides and bottom to loosen clinging particles. Empty residue into equipment. Do not reuse bag. Dispose of bag in a sanitary landfill or by incineration if allowed by State and local authorities. Offer for recycling if available. Liner: Completely empty liner by shaking and tapping sides and bottom to loosen clinging particles. Empty residue into equipment. Do not reuse liner. Dispose of liner in a sanitary landfill or by incineration if allowed by State and local authorities.]

-or-

[Container statement for non-refillable drum with liner] [Non-refillable container: Do not reuse or refill this container. Offer for recycling if available. Clean container promptly after emptying. Triple rinse as follows: Empty the remaining contents into application equipment or a mix tank. Fill the container 1/4 full with water. Replace and tighten closures. Tip container on its side and roll it back and forth, ensuring at least one complete revolution, for 30 seconds. Stand the container on its end and tip it back and forth several times. Turn the container over onto its other end and tip it back and forth several times. Turn the container over onto its other end and tip it back and forth several times. Replace and tapping sides and forth several times. Empty the rinsate into application equipment or a mix tank or store rinsate for later use or disposal. Repeat this procedure two more times. Liner: Completely empty liner by shaking and tapping sides and bottom to loosen clinging particles. Empty residue into equipment. Do not reuse liner. Dispose of liner in a sanitary landfill or by incineration if allowed by State and local authorities.]

WARRANTY AND DISCLAIMER STATEMENT

NOTICE: Read the entire Directions for Use, Conditions, Disclaimer of Warranties and Limitations of Liability before using this product. If terms are not acceptable, return the unopened product container at once.

By using this product, user or buyer accepts the following Conditions, Disclaimer of Warranties and Limitations of Liability. Treatment of highly mechanically damaged seed, or seed of known low vigor and poor quality may result in reduced germination and/or reduction of seed and seedling vigor. Treat and conduct germination tests on a small portion of seed before committing the total seed lot to a selected chemical treatment. Due to seed quality conditions beyond the control of RedEagle International LLC, no claims are made to guarantee germination of carry-over seed.

CONDITIONS: The directions for use of this product are believed to be adequate and must be followed carefully. However, it is impossible to eliminate all risks associated with the use of this product. Crop injury, ineffectiveness or other unintended consequences may result because of such factors as weather conditions, presence of other materials, or the manner of use or application, all of which are beyond the control of RedEagle International LLC. To the extent allowable under State law, all such risks shall be assumed by the user or buyer.

DISCLAIMER OF WARRANTIES: TO THE EXTENT CONSISTENT WITH APPLICABLE LAW, REDEAGLE INTERNATIONAL LLC MAKES NO WARRANTIES, EXPRESS OR IMPLIED, OF MERCHANTABILITY OR OF FITNESS FOR A PARTICULAR PURPOSE OR OTHERWISE, THAT EXTEND BEYOND THE STATEMENTS MADE ON THIS LABEL. No agent of RedEagle International LLC is authorized to make any warranties beyond those contained herein or to modify the warranties contained herein. TO THE EXTENT CONSISTENT WITH APPLICABLE LAW, REDEAGLE INTERNATIONAL LLC DISCLAIMS ANY LIABILITY WHATSOEVER FOR SPECIAL, INCIDENTAL OR CONSEQUENTIAL DAMAGES RESULTING FROM THE USE OR HANDLING OF THIS PRODUCT.

LIMITATIONS OF LIABILITY: TO THE EXTENT CONSISTENT WITH APPLICABLE LAW, THE EXCLUSIVE REMEDY OF THE USER OR BUYER FOR ANY AND ALL LOSSES, INJURIES OR DAMAGES RESULTING FROM THE USE OR HANDLING OF THIS PRODUCT, WHETHER IN CONTRACT, WARRANTY, TORT, NEGLIGENCE, STRICT LIABILITY OR OTHERWISE, SHALL NOT EXCEED THE PURCHASE PRICE PAID, OR AT REDEAGLE INTERNATIONAL LLC'S ELECTION, THE REPLACEMENT OF PRODUCT.