80346-2

09/12/2007



UNITED STATES ENVIRONMENTAL PROTECTION AGENCY WASHINGTON D.C., 20460

> OFFICE OF PREVENTION, PESTICIDES AND TOXIC SUBSTANCES

Ag-Chem Consulting Pesticide Science and Registration c/o for Modec, Inc. 12208 Quinque Lane Clifton, VA 20124

Attention: Dr. Matthew Brooks Regulatory Specialist SEP 12 2007

Subject: MDF-200 Bottle (Part B) EPA Reg. No. 80346-2 Amendment Letter Dated April 16, 2007

The following amendment, submitted in connection with registration under section 3(c)(7)(A) of the Federal Insecticide, Fungicide, and Rodenticide Act (FIFRA), as amended, is acceptable provided the following label revisions are incorporated:

- On page 1, under the statement "SEE BACK PANEL FOR ADDITIONAL **PRECAUTIONARY STATEMENTS**, in the underlined wording, delete the statement "sanitizer". No data was submitted to support sanitization claims.
- On page 1, all references to **mildewcide** should be changed to **mildewstat**. Available data conclude that this product is effective to "control and inhibit" and not "kill" intended organisms which the term mildewcide implies.
- On page 2, in the **First Aid** box in the **IF INHALED** section, change "and ambulance" to read "an ambulance".
- On page 3, under the section that says Foaming Action, change "Pseudomonas aeroginosa" to read "Pseudomonas aeruginosa"
- On page 3, under the section that says Foaming Action, delete all language that refers to "porous surfaces". Data was not submitted to support these claims.
- On page 3, under the wording "**Photo Plate 2**" after the word, "aluminum" add the word "siding".
- On page 3, under the wording "**Photo Plate 2**", delete the last sentence in this paragraph: "This technology is used by professionals for remediation in hospitals, schools, homes, and commercial facilities". This product is intended for general house hold, institutional and commercial use as a mold control alternative. Based on conversations with the registrant, all language and images in reference to use as a "mold remediation" alternative to be applied by "professionals" will be deleted from this label.

• On page 3, under the section that says Foaming Action, delete the word professional. (See bullet 7 above).

)

)

- On page 4, in the 3<sup>rd</sup> statement, delete the word "restores". *Restores* gives the impression that the integrity of the affected hard non-porous area will be dramatically improved by using this product. Those surfaces have been compromised by mold damage. Therefore, complete restoration of an infected area cannot be justified.
- On page 4, delete the following statement: "Professionals recommend appropriate eye and respiratory equipment be worn when undertaking mold abatement procedures". (See bullet 7 above).
- On page 5, starting at the statement "Remove stains from surfaces...", delete the language on that page and all of the following pages up to page 11 (See bullet 7 above).
- On page 7, in the 1<sup>st</sup> paragraph, delete the statement "This product has been shown to be bactericidal in the presence of 5% serum contamination. Although data was submitted to support this claim for a number of bacterial organisms, no information was submitted for Listeria monocytogenes. Staphylococcus auereus, and Salmonella enterica (Salmonella choleraesuis). Further, no data has been submitted to support that the product is effective against fungi and viruses. Therefore, EPA has determined that the proposed language did not fully address all the supported data as listed by this claim and thus, should be removed
- On page 13, change "Safe Pesticide...Agency" to read "State Pesticide...Agency."

Submit and/or cite all data required for registration/reregistration of your product under FIFRA section 3(c)(5) and section 4(a) when the Agency requires all registrants of similar products to submit such data.

If the above conditions are not complied with, the registration will be subject to cancellation in accordance with FIFRA section 6(e). Your release for shipment of the product bearing the amended labeling constitutes acceptance of these conditions.

A stamped copy of the accepted labeling is enclosed. Submit three copies of your final printed labeling to the Agency before distributing or selling the product bearing the revised labeling.

If you have any questions concerning this letter, please contact Demson Fuller at (703) 308-8062.

Sincerely M & For Morshall Swind M

Marshall Swindell Product Manager (33) Regulatory Management Branch 1 Antimicrobials Division (7510C)



# Modec Decon Formulation Antibacterial Disinfectant and Cleaner

## Cleaner · Mildewside Mildewstat Disinfectant · Deodorizer · Fungicide Algaecide Virucide

MDF-200 Part A - Active Ingredient:	
Alkyl (50% C14, 10% C16, 40% C12,)	
Dimethyl benzyl ammonium chlorides	3.2%
Inert Ingredients:	<u>96.8%</u>
Total	100.0%

MDF 200 Part B - Active Ingredient:	
Hydrogen Peroxide	7.95%
Inert Ingredients:	. <u>92.05%</u>
Total	

# DANGER

#### KEEP OUT OF REACH OF CHILDREN.

Corrosive. Causes irreversible eye damage. SEE BACK PANEL FOR ADDITIONAL PRECAUTIONARY STATEMENTS

This is a proven disinfectant, cleaner, and indianar, fungicide, anti-maniner and virucide. <u>This product has been shown to control and inhibit</u> mold and mildew on porous and nonporous surfaces.

#### **NET CONTENTS:**

ACCEPTED with COMMENTS in EPA Letter Dated SEP 12 2007 Under the Faderal Insecticide, Poopleide, and Rodenticide Act es smended, for the pesticide, to the second state of the 80346-2

September 20, 2007

1

3

# **First Aid**

**IF SWALLOWED**: Call a poison control center or doctor immediately for treatment advice. Have a person sip a glass of water if able to swallow. Do not induce vomiting unless told to do so by a poison control center or doctor. Do not give anything by mouth to an unconscious person.

**IF IN EYES**: Hold eye open and rinse slowly and gently with water for 15-20 minutes. Remove contact lenses, if present, after the first 5 minutes, then continue rinsing. Call a poison control center or doctor for further treatment advice.

**IF ON SKIN**: Take off contaminated clothing. Rinse skin immediately with plenty of water for 15-20 minutes. Call a poison control center or doctor for further treatment advice.

**IF INHALED**: Move person to fresh air. If person is not breathing, call 911 or and ambulance, then give artificial respiration, preferably mouth to mouth, if possible. Call a poison control center or doctor for further treatment advice.

. . . .

### NOTE TO PHYSICIAN

Probable mucosal damage may contraindicate the use of gastric lavage.

Modec's Decon Formula (MDF) is Commercially Manufactured using the Formula Licensed by



ACCEPTED with COMINENTS in EPA Letter Dated: JEP 7 2001 Under the Federal Insecticide, Pangicide, and Rodenticide Act 63 smended, for the pesticide, Registered under EPA Reg. No. 80346-2

#### Modec Decon Formulation Antibacterial Disinfectant and Cleaner

Advanced Restoration, Remediation & Disinfectant System Coverage up to 500 square feet

Technology originally developed and patented by Sandia National Laboratories. A Serious Product for a Serious Problem

MDF 200 is Produced Commercially using the Formula Licensed by Sandia National Laboratories

**Foaming Action** 

- Inhibits and Retards Growth of Mold, Mildew and Fungus on porous and nonporous surfaces.
- Shown to be effective against the pathogenic bacteria Staphylococcus aureus, Salmonella choleraesuis, and Pseudomonas aeroginosa
- Cleans & Controls Mold Growth on Porous and Non-Porous Surfaces as listed on the label
- Cleaner, Mildewstat, Fungicide, Disinfectant, and Deodorizer
- Used generation of the Schools, Hospitals, Homes, and Commercial Facilities

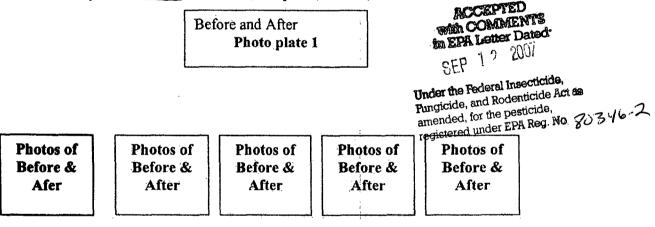


Photo Plate 2

MDF 200 is a breakthrough product based on technology originally developed and patented by Sandia National Laboratories.

MDF 200 is commercially manufactured using the license from Sandia National Laboratories. MDF 200 prevents mildew & fungus (the causative agent for Athlete's Foot) on hard nonporous surfaces and inhibits the growth of mold, mildew and fungal spores on wooden decks, cement, aluminum, wood siding and other porous and nonporous surfaces.

MDF 200 effectively cleans and disinfects all hard nonporous surfaces including those in basements and bathrooms as well as metal, plastic and ceramic tile.

Siding

MDF 200 is an effective biocide that cleans and restores basements, bathrooms, fences, walkways and any other place mold grows.

#### STOPS MOLD COLD

)

Mold spores are ever-present in the environment and will grow when food and moisture are present.

#### HAZARDS TO HUMANS AND DOMESTIC ANIMALS DANGER

Corrosive. Causes irreversible eye damage. Causes skin irritation. Harmful if inhaled. Do not get in eyes, on skin, or on clothing. Avoid breathing vapor or spray mist. Wear protective eyewear such as goggles, face shield or safety glasses. Wear chemical resistant gloves. Wash thoroughly with soap and water after handling and before eating, drinking, chewing gum, or using tobacco. Remove and wash contaminated clothing before reuse.

When Applied as an Aerosol

# Picture of Assembled Spray Container

ACCEPTED with COMMENTS in EPA Letter Dated SEP 1 2 2007

)

Under the Federal Insecticide, Fungicide, and Rodenticide Act as amended, for the pesticide, registered under EPA Reg. No. Xu 3 46-2

Photo Plate 3

ASSEMBLY: MDF 200 is a two part system. Fill empty mixing container with equal portions of Part A and Part B. Screw mixing container onto the spray-bridge (dip-tube side). Snap aerosol container onto the small end of spray-bridge making sure container is firmly seated. USE: Depress round actuator tab of spray-bridge to dispense newly mixed solution.

Note: To prevent the possibility of spraying pure propellant from the aerosol container, do not allow liquid in mixing bottle to become empty during use. The combined liquid from Parts A & B remains active for 12 hours after mixing. Product must remain in contact with surface area for a minimum of 10 minutes.

Contents of aerosol container is under pressure. Do not puncture or incinerate container. Do not expose to heat, fire, sparks or flame. Do not store at temperatures above 120F. Intentional misuse by intentionally or deliberately concentrating and inhaling contents can be harmful or fatal.

Remove stains from surfaces prior to mold and mildew treatment MDF 200 may be used to clean surfaces. Spray liberally to soat surfaces and allow to remain we for 30 minutes. Scrub satisfice with sponge to remove stains

Mold Remediation Clean-up Methods

Prior to application of MDF 200, clean the affected area using one of the following or another preferred professional method.

Method 1: Wet Vacuum (in the case of porous material, some mold spores fragments will remain in the material but will not grow if the material is completely dired). Method 3: Damp wipe surfaces with plain water or use a wood floor cleaner: scrub as

needed. Method 3: High efficiency particulate air (HEPA) vacuum after the material has been thoroughly dried. Dispose of the contents of the HEPA vacuum in well-scaled plastic bags.

REOFESSIONAL MOLE REMEDIATION THE FOLLOWING **ADDITIONAL** INSTRUC TIONS REOLIRED FOR INCLU OF PHOTOGRA THES FOOTNOTED "ONL PHS PHOTOGR APHS ARE PROFESSIONAL WHICH REMEDIA STRUCTIONS

## PROFESSIONAL REMEDIATION INSTRUCTIONS

Personal Protective Equipment (PPE):

- > Handlers myst wear
- > long-sleeved shirt and long pants;
- Shoes plus socks;
- Protective eye wear;

Waterproof gloves (some of the materials that are chemical-resistant to this product are barrier laminate, burk rubber, nitrile rubber, neoprene rubber polyethylene, polyvinyl chloride, or viton; If you want more options, follow the instructions for category A on an Er A chemical-resistance category selection chart).

Follow manufacturer's instructions for cleaning/maintaining PPE. If no such instructions for washables, use detergent and hot water. Keep and wash PPC separately from other laundry. Discard clothing and other absorbent materials that have been drenched or heavily contaminated with this product's concentrate. Dep NOT reuse them.

in EPA Letter Dated SEP

Under the Federal Insecticide, Fungicide, and Rodenticide Aster emended, for the pesticide, registered under EPA Reg. No. 80346-2

Containment of Affected Materials Total Surface Area Affected Between 10 and 100 Square Feet (All Surfaces) Use polyachylene she sing ceiling to floor around affected area with a slit entry and covering flap; mainteen area under negative pressure with HEPA filtered for unit. Block suppresent return to vents within containment area.

Total Surface Area Affected Greater Than 1200 Square feet or Potential for Increased Occupant or Remediator Exposure During Remediation Estimated to be Significant Use two layers of fire-retardant polyethylene sheating with one airlock chamber. Maintain area under negative pressure with HEPA filtered fan exhausted outside of building Block supply and return ar vents within containment area.]

## SURFACE CLEANING PROCEDURES

Prior to application of MDF 200 as an antimicrobial agent, gross filth, heavy soil, blood and other bodily fluids must be thoroughly cleaned from surfaces and objects before application of this product. Blood and other bodily fluids should be autoclaved and disposed of according to local regulations and infectious waste disposal. Use appropriate personal protection when handling items exposed to blood and bodily fluids.

## **DIRECTIONS FOR USE**

It is a violation of Federal law to use this product in a manner inconsistent with its labeling. The product is designed specifically as a general cleaner and disinfectant for use in homes, hospitals, and commercial facilities. It is formulated to disinfect hard, non-porous, inanimate environmental surfaces such as floors, walls, metal surfaces, stainless steel, porcelain, glazed ceramic tile, plastic surfaces, bathrooms, shower stalls, bathtubs, cabinets, and <u>walls of swimming</u> <u>pools.</u> May be used in the kitchen on non-food contact surfaces. In addition, this product deodorizes areas that are hard to keep fresh smelling including garbage cans, basements, restrooms and areas prone to odors caused by microorganisms.

MODEC DECON FORMULA – "MDF" is a binary (two part) system. Before use, mix equal parts of MDF PART A and MDF PART B. Apply the newly mixed solution as a spray onto surfaces as directed below.

DISINFECTION AND DEODORIZING – Prior to disinfection of surfaces, spray the mixture (Part A and Part B) onto the surface and allow to penetrate, and then clean all surfaces thoroughly. To disinfect surfaces reapply the mixture and allow to remain wet for ten minutes. No scrubbing is **ACCESSION** The product will not leave grit.

September 20, 2007

SEP 1 9 2007 Under the Federal Insection Fungicide, and Rodenticide Arren amended, for the staticide, registered under EPA Reg. No. 80346-2 80346-2 BACTERICIDAL ACTIVITY - When used as directed, this product exhibits effective disinfectant activity against the organisms: Staphylococcus aureus, including Methicillin-Resistant Staphylococcus aureus, Staphylococcus epidermidis, Salmonella choleraesuis, Pseudomonas aeruginosa, Klebsiella pneumoniae, Proteus mirabilis, Vancomycin-Resistant Enterococcus faecalis and Enterobacter aerogenes, Escherichia coli (0157:H7) and Escherichia coli (ESBL), and <u>Listeria monocytogenes</u>. When uses as directed, this product is virucidal against Influenza A and Influenza B virus. This product mosts the requirements for heapitel-use, This product has been used as directed in the product of the product of

FUNGICIDAL ACTIVITY - This product has been demonstrated to be fungicidal against *Trichophyton mentagrophytes*, <u>Aspergillus niger and Penicillium</u> <u>variabile</u>. Use as directed on hard, non-porous surfaces.

MOLD AND MILDEW CONTROL- This product controls and inhibits mold and mildew on porous and hard nonporous surfaces. Clean the surface to be treated, then spray with the product, making sure to wet completely. Let the surface air dry but surface must remain wet for at least 10 minutes. Reapply as necessary.

DEODORIZING - Mix equal parts of MDF 200 PART A and MDF 200 PART B and apply to surfaces until they appear wet to eliminate odors. Allow product to air dry or surface to remain wet for at least 10 minutes.

CONTACT TIME FOR ALL SURFACES - Allow surface to remain wet for 10 minutes.

#### Swimming Pool Applications

When used as directed, this product may be used as an algaecide to treat walls of swimming pools

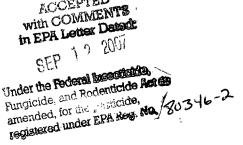
Mix equal parts of MDF 200 Part A and MDF 200 Part B prior to application.

Algaecide Use

After draining or before filling pool, spray and scrub walls with product. Allow to remain on surface for 30 minutes prior to rinsing.

#### To Clean by Spray Applications

For outdoor use on cement, aluminum and wood siding, wood decks and roofs to inhibit the growth of mold and mildew.



12

Remove stains from surfaces prior to disinfection

MDF-200 may be used to clean surfaces. Mix 4 ounces of MDF PART A and Part B into one gallon of water. Apply liberally to coat surfaces and allow to remain wet for 30 minutes. Scrub surface with sponge to remove stains.

SPRAYING - MDF" is a binary (two part) system. Mix equal parts of MDF PART A and MDF PART B directly into ULV spray equipment. Apply mixed product at a rate of 1 ounce to 100-sq. ft. of surface area. Allow surface to air dry or remain wet for at least 30 minutes.

STORAGE AND DISPOSAL Do not contaminate water, food, or feed by storage or disposal.

STORAGE – Store in a dry place no lower in temperature than 50°F or higher than 120°F.

CONTAINER DISPOSAL – Do not reuse empty container. Rinse empty container with water. Plastic containers may be disposed of in a sanitary landfill, incinerated, or if allowed by local authorities, by burning. If burned, stay out of smoke. For containers 1 gallon or more: Do not reuse empty container (bottle, can, and bucket). Wrap container and put in trash.

PESTICIDE DISPOSAL – Pesticide wastes are acutely hazardous. Improper disposal of excess pesticide, spray mixture, or rinse is a violation of Federal Law. If these wastes cannot be disposed of by use according to label instructions contact your Safe Pesticide or Environmental Control Agency, or the Hazardous Waste Representative at the nearest EPA Regional Office for guidance.

 EPA REG. NO. 80346-1
 (Part A)

 EPA REG. NO. 80346-2
 (Part B)

 EPA EST. NO. 65001-CO-01
 (Part B)


US. Patent No. 6,566,574 B1 Made in USA

Manufactured by Modec, Inc. - 4725 Oakland Street Denver, Colorado 80239 - 800-967-7887 1-800-967-7887 - www.deconsolutions.com info@deconsolutions.com



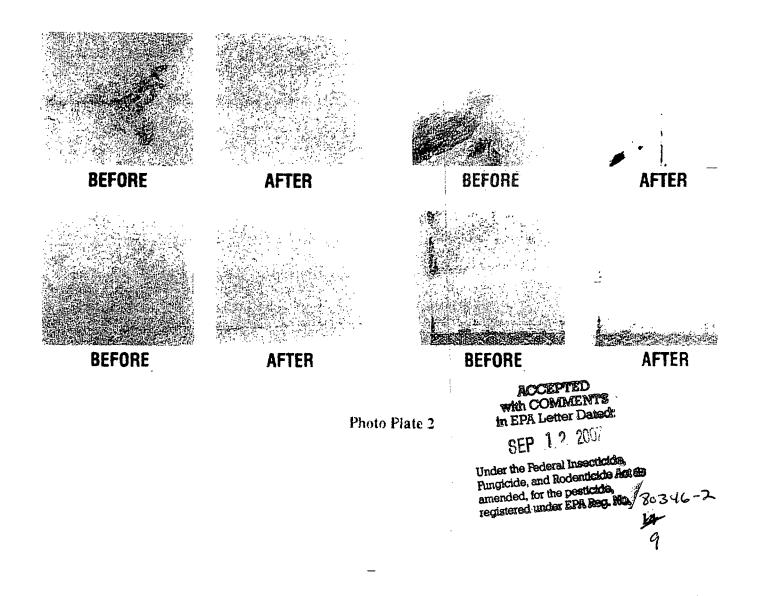
SEP 1 2 2007 Under the Federal Insecticide, Pungicide, and Rodenticide Act as amended, for the pesticide, registered under EPR Rag. No.

80346-2



)





11/16



)

ASSEMBLY & USE: MOLD SOLUTION is a binary [2-part] system. Assemble spray attachment by inserting dip tube onto spray tip. Fill empty mixing container with equal portions of PART A and PART B. Place dip tube into mixing container and screw on firmly to seal. Snap small and of spray attachment onto power spray making sure attachment is seated firmly. The combined liquid remains active for 12 hours after mixing and must be in contact with the mixing and must be in contact with the mold for 10 minutes. Covers up to 500 square feet.

)

Photo Plate 3


ACCEPTED with COMMENTS in EPA Letter Dated:

Under the Federal Insecticide, Pungicide, and Rodenticide Ast as amended, for the pesticide, registered under EPA Reg. No.

80346-2

-----

12/16



13/16

16

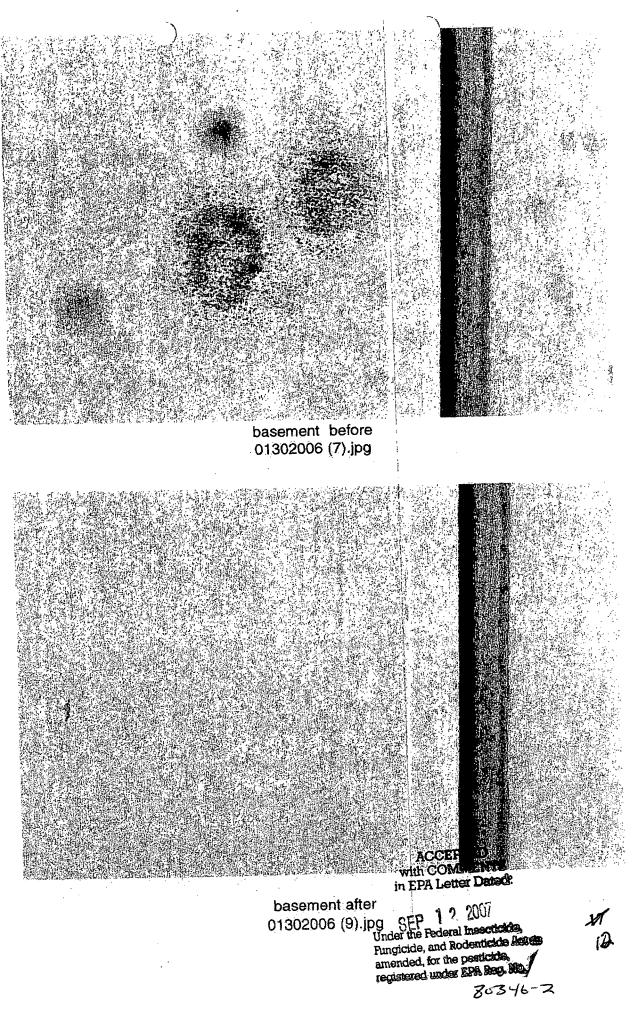
11


ACCEPTED with COMMENTS in EPA Letter Dated:

1 ^

siding after 01302006 (6).jpg

SEP Under the Rederal Insecticide, Fungicide, and Rodenticide Act as amended, for the pesticide, registered under EPA Reg. No. 70346-2





15/16

sink before Image\_0077.jpg

