PRECAUTIONARY STATEMENTS HAZARDS TO HUMANS & DOMESTIC ANIMALS

DANGER: May cause ineversible physical eye damage if sprayed in the eye. Contact mrough rouching or rubbing eyes may result in substantial but temporary eveningry Avoid contact with skin or clothing Wash thoroughly with soap, and water, after handling. Remove contaminated clothing and wash clothing before reuse. FIRST AID

Have label with you when obtaining treatment advice IF ON SKIN OR CLOTHING: Take off contaminated clothing. Rinsel skin immediately with plenty of water for 15-20 minutes. Call a poison control center doctor or 1800.8587.378 immediately for treatment advice.

IF IN EVES. Hold seve open and tinse slowly and gently with water for 15-20 minutes. Remove contact lenses, if present, after the first 5 minutes then continue insing eve Call a poison control. center, doctor, or, 1-800-858-7378 immediately for treatment

advice ENVIRONMENTAL HAZARDS Dognot apply directly to water. Do not contaminate water by disposing of unused material. PHYSICAL OR CHEMICAL HAZARDS

Contents under pressure. Do not use constructioned and an open flame. Do not puncture or incinerate container Exposure to temperatures above 130% F may cause bursting:

STORAGE & DISPOSAL STORAGE: STORE IN A COOL, DRY PLACE INACCESSIBLE TO CHILDREN AND PETS. Do not store in places where the temperature is above 120°F or below 32°F. Do not store in hot vehicle or in direct sunlight. Spills: Call 1-800-535-5053 for CHEMICAL EMERGENCY. **DISPOSAL: DO NOT INCINERATE OR PUNCTURE** If empty: Do not reuse empty container. Place in trash or offer for recycling if gvallable. If partially filled: Call your local solid waste agency for disposal instructions.

Disclaimer: To the extent allowed by law, UDAP Industries, Inc. shall not be liable for damage, injury, loss, direct or consequential including death arising out of the use of, or inability to use this product. Contact local law enforcement officials about regulations concerning this product. Note: As part of an ongoing research project, UDAP Industries needs your true account of UDAP Pepper Power¹⁴ use against bear attacks. Please call 1-800-232-7941 for detaik.

BE PREPARED!

200

DO NOT SEEK OUT ENCOUNTERS WITH BEARS. THIS PRODUCT IS A BEAR ATTACK DETERRENT WHICH MAY PROTECT USERS IN SOME UNEXPECTED CONFRONTATIONS WITH BEARS BUT MAY NOT BE *EFFECTIVE/IN/ALL-SITUATIONS OR PREVENT ALL INJURIES. READ CAREFULLY THE ENTIRE LABEL UPON PURCHASE & BEFORE TAKING THIS PRODUCT INTO AREAS WHERE BEARS MIGHT BE ENCOUNTERED. **KEEP OUT OF REACH OF CHILDREN**

DANGER

Strong irritant to eyes, nose and skin. Wash thoroughly with soap and water after handling. See Side Panel for additional precoutions.

Active Ingredients: Capsaicin and related capsaicinoids* 2.0% Inert Ingredients

TOTAL

"Made from Oleoresin of Capsicum



UDAP Industries Inc. P.O. Box 10808 Bozeman, MT 59719 1-800-232-7941

98.0%

100.0%

Produced by a grizzly attack survivor! CHEMICAL EMERGENCY: 1-800-535-5053

EPA Reg. No. 72007-1 EPA Est. No. 72007-MT-001 Net Contents: 7.9 ounces (225a)

DIRECTIONS FOR USE

t is a violation of Federal law to use this product in a manner inconsistent with its lobelina.

USE RESTRICTIONS: This product may be used only to deter bears High are attacking or appear likely to attack humans.

Do not seek out encounters with bears or intentionally provoke them. This Les no seen ou encounters and all situations or prevent all injuries. Do not spray this product on tents, other objects, or on dothing. Such use has no deterrent effect on bears. Keep sofety clip in place except when practicing with or using the product. Do not eat or allow to be eaten any food or feed materials which may have become contaminated with this product. Use with caution. Contents will cause pain and temporary impairment to eyes, nose, mouth and lunas. Individuals who suffer from asthma or emphysema may have a more severe reaction.


This product has a range of up to 30 feet (9 meters).

This canister empties completely in approximately 4 seconds [225a container] 5.4 seconds [260a container].

APPLICATION DIRECTIONS: Special procedures must be followed to arm the container, apply the product, and restore the safety clip to disorm the container. Before taking this product into bear country, read the directions and familiarize yourself with these procedures. If you test-fire this container, do so with your back to the wind in an area away from people and bears. Do not test-fire Pepper Power" in an area where you plan to camp, hunt, hike, or fish. Do not test-fire for more than a half a second. After test-firing, clean nozzle and can with soap and water to remove residue. If you have not used this product before, you should obtain a UDAP training can and practice with it until you can perform, quickly and accurately, the

activities described in the column below. TO ARM AND APPLY: Place forefinger through loop in handle with thumb on curl of safety clip (Fig. 1). With thumb, pull safety clip up and straight back. This will expose the trigger lever. Depress trigger lever with thumb, releasing a 1 second burst of spray (Fig. 2). This should be done as the attacking bear is charging. toward you and is about 40 feet away (2-3 seconds from reaching you). Be aware that wind or rain cangreatly affect the accuracy of the initial burst of soray. In some cases, you may have to wait until the bear is quite dose before spraying. If the bear makes it through the initial burst of spray, continue spraying, aiming for the face. Shield your eyes and face if you must face the wind.

TO DISARM: Replace safety clip as illustrated (Fig. 3).



00

006/81/01

PRECAUTIONARY STATEMENTS HAZARDS TO HUMANS & DOMESTIC ANIMALS

DANGER: May cause irreversible physical eye damage if sprayed in the eye. Contact through touching or rubbing eyes may result in substantial but temporary eye injury Avoid contact with skin or dothing. Wash thoroughly with soap and water after handling. Remove contaminated clothing and wash clothing before reuse.

FIRST AID Have label with you when obtaining treatment advice

IF ON SKIN OR CLOTHING: Take off contaminated clothing. Rinse skin immediately with plenty of water for 15-20 minutes. Call a poison control center, doctor, or 1800 858 7378 immediately for treatment advice

IF IN EYES Hold eye open and inse slowly and gently with water for 15-20 minutes. Remove contact lenses, it present, after the hist 5 minutes, then continue inising eye? Call a poison control 2center_doctor_or_1-800-858-7378 immediately_for treatment-

ENVIRONMENTAL HAZARDS Do not apply directly to water. Do not contaminate water by disposing of unused material.

indvice:

PHYSICAL OR CHEMICAL HAZARDS Contents under pressure. Do not use or store near heat, or open flame. Do not puncture or incinerate container Exposure to temperatures above 130° F may cause bursting

STORAGE & DISPOSAL STORAGE: STORE IN A COOL, DRY PLACE INACCESSIBLE TO CHILDREN AND PETS: Do not store in places where the temperature is above 120°F or below 32°F. Do not store in hot vehicle or in direct sunlight Spills: Call 1-800-535-5053 for CHEMICAL EMERGENCY. **DISPOSAL: DO NOT INCINERATE OR PUNCTURE** If empty: Do not reuse empty container. Place in trash or offer for recycling if available. If partially filled, Call your local solid waste agency for disposal instructions.

Disclaimer: To the extent allowed by law, UDAP Industries, Inc. shall not be liable for damage, injury, loss, direct or consequential including death arising out of the use of, or inability to use this aroduct. Contact local law enforcement officials about regulations concerning this product. Note: As part of an ongoing research project, UDAP Industries needs your true account of UDAP Pepper PowerTM use against bear attacks. Please call 1-800-232-7941 for

BE PREPARED!

DOINOT/SEEK OUT ENCOUNTERS WITH BEARS. THIS PRODUCT IS A BEAR ATTACK DETERRENT WHICH MAY PROTECT USERS IN SOME UNEXPECTED CONFRONTATIONS WITH BEARS BUT MAY NOT BE EFFECTIVE IN ALL SITUATIONS OR PREVENT ALL INJURIES. READ CAREFULLY THE ENTIRE LABEL UPON PURCHASE & BEFORE TAKING THIS PRODUCT INTO AREAS WHERE BEARS MIGHT BE ENCOUNTERED. **KEEP OUT OF REACH OF CHILDREN**

DANGER

Strong initiant to eyes, nose and skin. Wash thoroughly with soap and water after handling. See Side Panel for additional precautions.

Active Ingredients:

Capsaicin and related capsaicin	oids* 2.0%
Inert ingredients	98.0%
TOTAL	100.0%
*Made from Oleoresin of (Capsicum
del - unani-d	-

UDAP Indüstriës, Inc. P.O. Box 10808 Bozeman, MT 59719 1-800-232-7941

Produced by a grizzly attack survivor! CHEMICAL EMERGENCY: 1-800-535-5053 EPA Reg. No. 72007-1 EPA Est. No. 72007-MT-001

Net Contents: 9.2 ounces (260g)

DIRECTIONS FOR USE

It is a violation of Federal law to use this product in a manner inconsistent with its labeling.

USE RESTRICTIONS: This product may be used only to deter bears which are attacking or appear likely to attack humans.

Do not seek out encounters with bears or intentionally provoke them. This product may not be effective in all situations or prevent all injuries. Do not spray this product on tents, other objects, or on clothing. Such use has no deterrent effect on bears. Keep safety clip in place except when practicing with or using the product. Do not eat or allow to be eaten any food or feed materials which may have become contaminated with this product. Use with caution. Contents will cause pain and temporary impairment to eyes, nose, mouth and lunas. Individuals who suffer from asthma or emphysema may have a more severe reaction.

This product has a range of up to 30 feet (9 meters).

This canister empties completely in approximately 4 seconds [225g container] 5.4 seconds [260g container].

APPLICATION DIRECTIONS: Special procedures must be followed to arm the container, apply the product, and restore the safety clip to disarm the container. Before taking this product into bear country, read the directions and familiarize yourself with these procedures. If you test-fire this container, do so with your back to the wind in on area away from people and bears. Do not test-fire Pepper Power" in an area where you plan to camp, hunt, hike, or fish. Do not test-fire for more than a half a second. After test-firing, clean nozzle and can with soap and water to remove residue. If you have not used this product before, you should obtain a UDAP training can and practice with it

until you can perform, quickly and accurately, the activities described in the column below.

thumb, releasing a 1 second burst of spray (Fig. 2).

from reaching you). Be aware that wind or rain can

greatly affect the accuracy of the initial burst of spray.

In some cases, you may have to wait until the bear is

quite close before spraying. If the bear makes it through

the initial burst of spray, continue spraying, aiming for

the face. Shield your eves and face if you must face the

TO DISARM: Replace safety clip

as illustrated (Fig. 3).

wind.

TO ARM AND APPLY: Place forefinger through loop in handle with thumb on curl of safety clip (Fig. 1). With thumb, pull safety dip up and straight back. This will expose the trigger lever. Depress trigger lever with This should be done as the attacking bear is charging toward you and is about 40 feet away (2-3 seconds Fig. 2 Fia. 3



PRECAUTIONARY STATEMENTS HAZARDS TO HUMANS'& DOMESTIC ANIMALS DANGER. May cause ineversible physical aye damage if sprayed in the eye. Contact through touching or tubing eyes may result in substantial but temporary eyes injury. Avoid contact with skin or clothing: Wash thoroughly with soap and water ofter handling. Remove contaminated clothing and wash clothing before reuse.

FIRST AID Have label with you when obtaining freatment advice IF ON SKIN OR CLOTHING, Take off contaminated clothing. Rinse skin immediately with plenty of water (or 1.5 20 minutes. Call'a pason control center, doctor, or 1.800-858-7378 immediately to rearment advice IF IN EYES. Hold eve open and rinse slowly and gently with water

(Ir, INEVES) Hold reversion and innse slowly and gently with water for 15=20 minutes. Remove contact lenses, it present, after the first 5 minutes, men continue mising eye. Call a poison controlly center, doctor, or 1:800-858-7378 immediately for treatment.

advice ENVIRONMENTAL HAZARDS Do not: apply, directly to water. Do not, contaminate water, br disposing of unused material.

PHYSICAL OR CHEMICAL HAZARDS.

Contents under pressure. Do not use or store near hear hear o open flame. Do not puncture or incinerate container. Exposure to temperatures abave 300 Fimay cause bursting

STORAGE & DISPOSAL

STORAGE: STORE IN A COOL, DRY PLACE INACCESSIBLE TO: CHILDREN AND PETS Do not store in places where the temperature is above 120°F or below 32°F. Do not store in hot vehicle or in direct sunlight.

Spills: Call 1-800-535-5053 for CHEMICAL EMERGENCY. DISPOSAL: DO NOT INCINERATE OR PUNCTURE If empty: Do not reuse empty container. Place in trash or offer for recycling if available. If partially filled: Call your local solid waste agency for disposal instructions.

Disclaimer: To the extent allowed by law, UDAP Industries, Inc. shall not be liable for damage, injury, loss, direct or consequential including death arising out of the use of, or inability to use this product. Contact local law enforcement officials about regulations concerning this product. **Note:** As part of an ongoing research project, UDAP Industries needs your true account of UDAP Pepper Power® use against bear attacks. Please call 1-800-232-7941 for details.



BE PREPARED!

DO NOT SEEK OUT ENCOUNTERS WITH BEARS. THIS PRODUCT IS A BEAR ATTACK DETERRENT WHICH MAY PROTECT USERS IN SOME UNEXPECTED CONFRONTATIONS WITH BEARS BUT MAY NOT BE EFFECTIVE INALL SITUATIONS OR PREVENT ALL INJURIES. READ CAREFULLY THE ENTIRE LABEL UPON PURCHASE & BEFORE TAKING THIS PRODUCT INTO AREASIWHERE BEARS MIGHT BE ENCOUNTERED. KEEP OUT OF REACH OF CHILDREN

DANGER

Strong initiant to eyes, nose and skin. Wash thoroughly with soap and water after handling. See Side Panel for additional precautions.

Active Ingredients: Capsaicin and related capsaicinoids* 2.0% Inert ingredients 98.0% TOTAL 100.0% *Made from Oleoresin of Capsicum



UDAP Industries, Inc. P.O. Box 10808 Bozeman, MT 59719 1-800-232-7941

Produced by a grizzly attack survivori CHEMICAL EMERGENCY: 1-800-535-5053 EPA Reg. No. 72007-1 EPA Est. No. 72007-MT-001

Net Contents: 13:4 ounces (380g)

DIRECTIONS FOR USE

It is a violation of Federal law to use this product in a manner incansistent with its labeling.

USE RESTRICTIONS: This product may be used only to deter bears which are attacking or appear likely to attack humans.

Do not seek out encounters with bears or intentionally provoke them. This product may not be effective in all situations or prevent all injuries. Do not spray this product on tents, other objects, or an dothing. Such use has no deternent effect on bears. Keep safety clip in place except when practicing with or using the product. Do not eat or allow to be eaten any food or feed materials which may have become contaminated with this product. Use with caution. Contents will cause pain and temporary impairment to eyes, nose, mouth and lungs. Individuals who suffer from asthma or emphysema may have a more severe reaction.

This product has a range of up to 35 feet [380g size]. This product has a range of up to 30 feet [260g, 225g size]. This consister empties completely in approximately 7 seconds [380g container], 5.4 seconds [260g container], 4 seconds [225g container].

APPLICATION DIRECTIONS: Special procedures must be followed to arm the container, apply the product, and restore the safety clip to disarm the container. Before taking this product into bear country, read the directions and familiarize yourself with these procedures. If you test-fire this container, do so with your back to the wind in an area where you plan to camp, hunt, hike, or fish. Do not test-fire for more than a half a second. After test-firing, clean nozzle and can with soap and water to remove residue. If you have not used this

product before, you should obtain a UDAP training can and practice with it until you can perform, auckly and accurately, the activities described in the column below. TO ARM AND APPLY: Place forefinger through loop in handle with thumb on curl of safety clip (Fig. 1). With thumb, pull safety clip up and straight back. This will expose the trigger lever. Depress trigger lever with thumb, releasing a 1 second burst of spray (Fig. 2). This should be done as the attacking bear is charging toward you and is about 40 feet away (2-3 seconds from' reaching you). Be aware that wind or roin can greatly affect the accuracy of the initial burst of spray. In some cases, you may have to wait until the bear is quite close before spraying. If the bear makes it through the initial burst of spray, continue spraying, aiming for the face. Shield your eyes and face if you must face the wind.

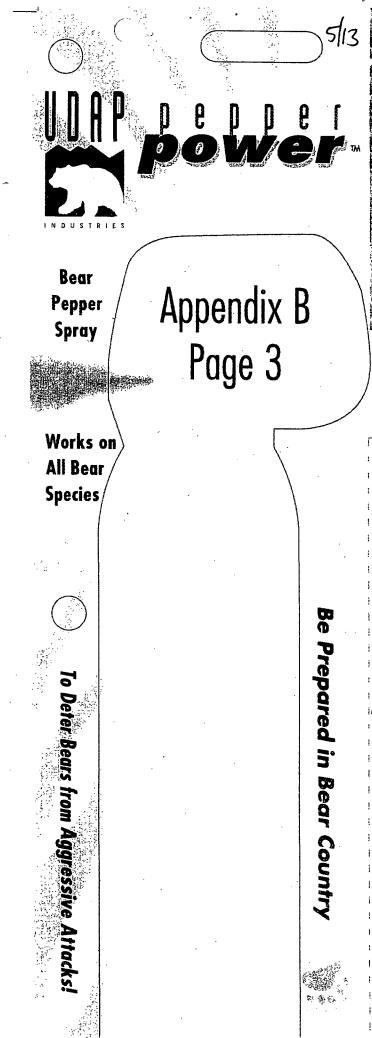
TO DISARM: Replace safety clip as illustrated (Fig. 3).




Fig. 3

510







CHEST HOLSTER DIRECTIONS:

Hold chest halster upright, facing away from the body at chest level. Unbuckle bottom strap, Put left arm and head through top strap and place strap on shoulder. Wrap bottom strap around midsection and reattach buckle. Adjust straps to desired fit.

UDAP Bear Defense Products

 ITEM#
 NET CONTENTS
 DESCRIPTION

 #12 7.902-225g - Bear Spray (can only)

 #12HP 7.902-225g - Bear Spray w/Hip Holster

 #12CP 7.902-225g - Bear Spray w/Hip Holster

 #12F 9.2 02-260g - Bear Spray w/Chest Holster

 #15 9.2 02-260g - Bear Spray w/Hip Holster

 #15HP 9.2 02-260g - Bear Spray w/Hip Holster

 #15HP 9.2 02-260g - Bear Spray w/Hip Holster

 #15CP 9.2 02-260g - Bear Spray w/Chest Holster

Bear Spray Accessories

Ć

GM Geta Grip - for mounting bear spray to: bikes, ATV's, RV's, boats and security locations 12ASC Pro-Tech - Aerosol safety case (small aircraft) 15ASC Pro-Tech - Aerosol safety case (small aircraft) (ALLBG Grizzly Grip - Clamp-on Bracket for Hiking Poles)

Read Carefully the entire label upon purchase

In any kind of attack situation you have to **react**. **under pressure. Bear Attacks** can be fast, often leaving you no time to think, anly time to react. We strongly recommend you take time to familiaitize yourself with this products operation. Practice makes perfect sense!

Thank you for purchasing this product

BEAR 941 (2327) Stay alert



Mark Matheny a grizzly bear attack surviva

Bear At

Mark Matheny was attacked by a female grizzly bear on a main trail. In less than half a minute the grizzly charged and mauled Mark twice. Mark's partner, Dr. Fred Bahnson, reacted immediately to Mark's condition and treated his wounds. Fortunately Dr. Bahnson got Mark out of the woods and to the emergency room without further modent. Mark suffered extensive bite lacerations to the head and neck, bite lacerations to the right arm, and also to the left unterior cliest. This bear attack is what mativated Mark to establish UDAP Industries, Inc.

Be Prepared in Bear Country

a, the schely w in the day To provent loss, the safety wedge is oth hed to the bondle. a

BEAR IN

It is a violation of Federal law to use this product in a manner inconsistent with its labeling no aurang. USE RESTRICTIONS: This product may be used only to deter bears which are attacking or appear likely to attack humans. Do not seek out encounters with bears or intentionally provake them. This product may not be effective in all situations or prevent all injuries. Do not product may have been used in the statutions of prevention in themes, but not sprortly this product on tents, other objects, or on clathing. Such use has mo deterrent effect on bears. Keep safety dip in place except when practicing with or using the product. Do not eat or above to be enter any food or feed materials which may have become contaminated with this product. Use with caution. Contents will cause pain and temporary impairment to evers ease, mouth and lungs. Individuals who softer from astrong as emphysicital may

DIRECTIONS FOR USE

This product has a range of up to 30 feet (9 meters).

have a more severe reaction.

This conster empties completely in approximately 4 seconds (225g container) 5.4 seconds (266g container)

APPLICATION DIRECTIONS: Special processings must be followed to arm the container, apply the product and restore the subsylicity to disarm the container. Before taking this preased into beer caunty, and the directions and familiarize yourself with these procedures. If you test the his container, do so to with your back to the word in an area away from people and bears. Do nottest fire Paper. Power: in in an area where you dan to comp, hunt, hike, or fair. Do not restrice for more than a bat a second. After test-firing, clean bazzle and can with soap and water to remove residue.

nazze and can with scop and water to remove institue, B, rou have not used this product before, you should obtain UDA2 manage can and protice with it unit you can perform, quickly and accurately, the activities described in the column below. TO ARAIAND/APPLY Place, foreinger through loop in handle with thank on cart of streng do, (Fig.31), with thamb jull steep, the up and finalistic beer is the will activity in the provide the strength of the strength thamb, releasing (D) second busit of comp. (Fig. 2). This struct be done as the utility beer, is changing toward you and is done 40 feet hereit (25 seconds from reaching you). Be owner that wild of main a con greatly afted the commony of the table basis of spray. In some cases you imply now to wait will the beer put afted the commony of the table basis from the put afted the commony of the table basis of spray. In some cases you imply now to wait will the beer put afted the commony of the table basis for the put afted busy of spray, continue spraying timings for the from the strengt spray, after the spray timings for the from the strengt spray and the strengt timings for the from the strengt spray and the strengt timings for the from the Strengt spray and the strengt timings for the from the strengt spray and the strengt timings for the from the Strengt spray and the strengt timings for the from the Strengt spray and the strengt timings for the from the Strengt spray and the strengt timings for the from the Strengt spray and the strengt timings for the from the spray and the strengt timings for the from the strengt timings for the from the Strengt spray and the strengt timings for the from the spray and the strengt timings for the spray and the strengt timings for the strengt spray and the strengt time spray and the str

wind. 10 Disarm: Replace safety dip as illustrated (Fig. 3).

or use on All Bear Specie:

領

UDAP'S HOLSTERS

Pia. 3

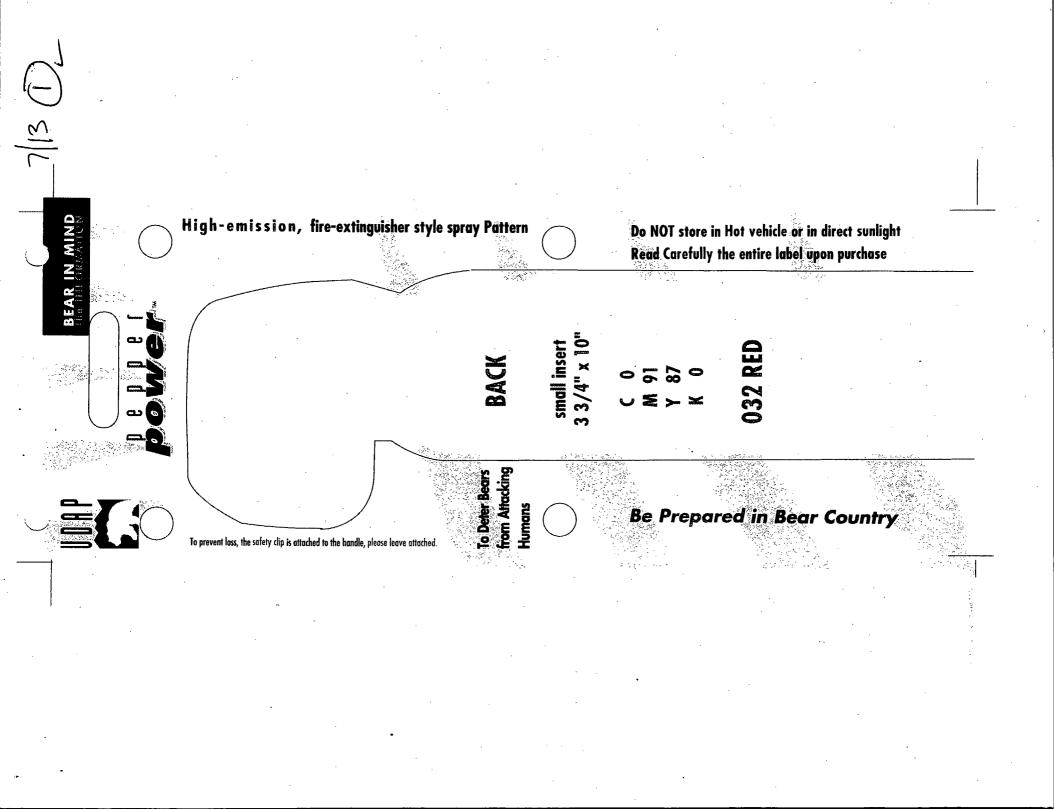
Shoot from the Holster designs, providing silent and easy access to the trigger.

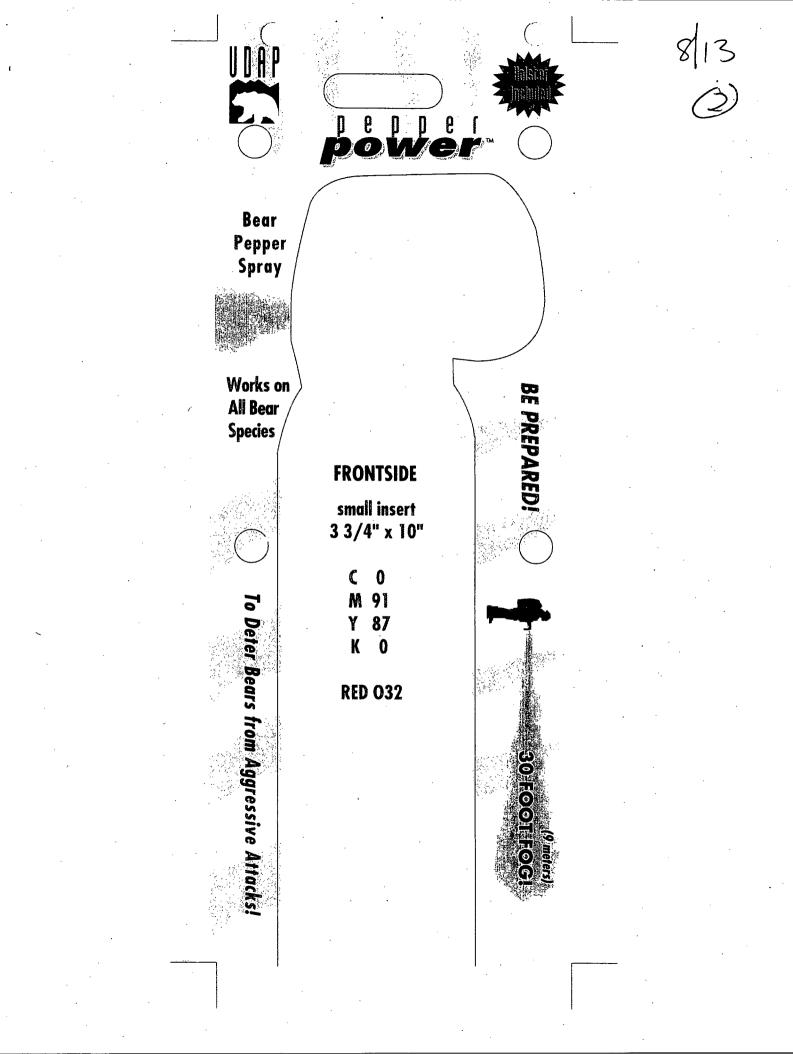
Chest holster can be converted to a hip holster.

Hip Holster Chest Holster

Appendix B Page 4

2 NOT store 2, the entire label upon purchase Hot vehicle ę 3 direct sunlight










#12HP Bear Spray with Holster 6

UDAP Industries Bozeman, MT 800-BEAR 941


2

BASE 15CP-682 SIZE 3" x 6.75 Die cut and score



color -Red 032 **7% Screen**

BASE 12CP-681 SIZE 3" x 6.75 score





Appendix C page 1

Advertising claims for UDAP Industries Inc. Pepper Power Bear Deterrent

- 1. 2Q outside curl, internally lined, seamless aluminum can
- 2. Affects eyes, nose and throat rapidly
- 3. All Holsters designed for rapid removal
- 4. Bear spray works
- 5. Crosses over Canada border (See Appendix C Page 2 for information regarding this claim)
- 6. Deters bears from aggressive attacks
- 7. Effective range up to 30 feet
- 8. Each batch is coded and has an expiration date of three years
- 9. Fog pattern (presented with illustration)
- 10. High-emission, fire-extinguisher style spray pattern
- 11. Highly visible spray
- 12. Large rectangular nozzle
- 13. Mark Matheny, President UDAP Industries, a grizzly attack survivor
- 14. Successful in many bear attacks
- 15. Established by a Grizzly Attack Survivor
- 16. Spray'em don't slay'em
- 17. UDAP Bear spray works
- 18. We are dedicated to helping safeguard people from attacks and to help co-exist with our wildlife.