
Please read instructions on reverse before completing form.	7-10-2004 Form Approx	ved OMB No. 2070-0	0060. Approval Expires 2-28-95
United Sta Environmental Prot Washington, D	ection Agency	Registration Amendmen Other	n OPP Identifier Number
Application for Pesticide – Section I			
Company/Product Number EPA Reg. No. 71995-21 Company/Product (Name) Roundup Ready-To-Use Weed & Grass Killer Plus	2. EPA Product Manag Jim Tom PM#	pkins	3. Proposed Classification None Restricted
WeedPrevent 5. Name and Address of Applicant (Include ZIP Code) Monsanto Company 1300 I (Eye) Street, N.W., Suite 450 East Washington, DC 20005 Check if this is a new address	6.Expedited Review. In accordance with FIFRA Section 3(c)(3) (b)(i), my product is similar or identical in composition and labeling to: EPA Reg. No. Product Name		
Section – II			
Amendment – Explain below. Resubmission in response to Agency letter dated Notification – Explain below.	Final printed la Agency letter d "Me Too" Appli Other – Explair	cation.	NOTIFICATION SEP 1 0 2004
Explanation: Use additional page(s) if necessary. (For section I and Section II.) Submission of final printed label and notification label text changes. This notification is consistent with the provisions of PR Notice 98-10 and EPA regulations at 40 CFR 152.46, and no other changes have been made to the labeling or the confidential statement of formula of this product. I understand that it is a violation of 18 U.S.C Sec. 1001 to willfully make any false statement to EPA. I further understand that if this notification is not consistent with the terms of PR Notice 98-10 and 40 CFR 152.46, this product may be in violation of FIFRA and I may be subject to enforcement action and penalties under sections 12 and 14 of FIFRA.			
	Section - III		
1. Material This Product Will Be Packaged In: Child-Resistant Packaging Yes* No No * Certification must be submitted Vinit Packaging Yes No If "Yes" Unit Packaging Container	Water Soluble Packaging Yes No If "Yes" No. per Package wgt. Container	2. Type of Contai Metal Plastic Glass Paper Other (Sp	ner ecify) <u>Plant Cells</u>
6. Manner in Which Label is Affixed to Product Lithog Paper	Various raph Other glued	Location of Label Dir On Label On Labeling accon	ections
Section – IV			
Contact Point (Complete items directly below for identification of		ary, to process this ar	oplication.)
Name Dr. Russ Schneider	Title Director, Regulatory Affairs		ohone No. (Include Area Code) (202) 383-2866
Certific I certify that the statements I have made on this form and all I acknowledge that any knowingly false or misleading statem both under applicable law. 2. Signature 1. Unda M. Mannion 314/694-8785	attachments thereto are true, accurat		6. Date Application Received (Slamped)
Thionida IVI, IVIANINOTE - 514/ 054-0705	JO August 2004		

SEP 1 0 2004



file: 42545_label_art created by customer folder: 42545_Monsanto_170oz_X alt: 8-11-04 bm colors: Roto White / Black / 430 / 362 / 485 / 129 / 131 ITF_25%_58micron size: 5.5x7.125



DOES

WHAT IT Kills and prevents all types of weeds and grasses.

HOW IT WORKS

IMPORTANT: To prevent new weeds and grasses from growing YOU MUST SPRAY THE ENTIRE AREA you want to control, NOT JUST the emerged weeds.

Roundup Extended Control works two ways: 1. One ingredient enters plants through

- foliage and moves systemically to the roots, killing weeds by stopping the production of a substance found in plants. Weeds begin to yellow and within 24 hours with complete kill in 1 to 2 weeks.
- 2. The other ingredient provides an invisible barrier in the soil that prevents growth of sprouting weeds and grasses for up to 3

TO USE

Apply Roundup Extended Control to BOTH existing weeds and weed-prone areas where weeds have not yet appeared.

- On cracks and crevices in driveways, sidewalks, walkways, and patios.
- · Along fences, foundations, curbs, retaining walls, and edge of lawns.
- Around the base or in mulched beds of well-established (at least 6 months old) plants, shrubs or trees.
- On gravel areas.

USE

- WHERE . DO NOT SPRAY plants or grasses you llike,- they may die too.
 - . DO NOT USE in lawns or for lawn renovation as Roundup Extended Control prevents desirable grasses from growing too.
 - DO NOT USE for vegetable garden preparation or in and around fruits and vegetables.
 - . DO NOT SPRAY around young plants or in an area that will be planted or seeded within 4 months. Note: For weed control in these areas use

Roundup Weed & Grass Killer Ready-To-Use Plus. People and pets may enter treated area

after spray has dried.

It is a violation of Federal law to use this product in a manner inconsistent with its labeling.



- Remove sprayer from side carrier and unwrap hose completely.
- Insert plug at end of hose into spout on cap until it clicks.
- Flip up spout.



- Point sprayer away from body.
- Grasp sprayer by the handle.
- SLOWLY pull ring at bottom of sprayer handle out until it stops and hold for 2 seconds to prime the sprayer.
- Twist nozzle at end of sprayer to adjust spray pattern.
- Press and hold trigger button on sprayer to begin spraving.
- Pull ring at sprayer bottom again as needed to prime sprayer and continue spraying.

HOW TO APPLY

- · Point sprayer at unwanted weeds, grasses, and weed-prone areas where weeds typically emerge and press sprayer trigger, hold for continuous spray.
- · Spray the existing weeds AND the entire surrounding weedprone area you want to keep free of weeds for up to 3 months. Spray the area until THOROUGHLY WET.
- When spraying around the base of well-established (at least 6 months old) ornamental plants, shrubs or trees, shield desirable plants from drift with a sheet of cardboard or plastic. If desirable plant is accidentally sprayed, rinse off immediately with water.

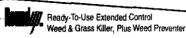
WHEN TO **APPLY**

- . Spray when air is calm to prevent drift to desirable plants.
- For fastest visual results, apply during warm, sunny weather (above 600 F).
- RAINPROOF[™] Protection: Rain or watering within 30 minutes of application will NOT wash away effectiveness.

REPLANT

WHEN TO | • All ornamental bedding plants, trees, shrubs, sod, and seed (flowers and grasses) may be planted 4 months after application.

ppn2013



STORAGE: Completely dispense product in sprayer prior to storage. Rotate nozzle to the OFF position. Flip down spout on cap. NO NEED TO DISCONNECT SPRAYER HOSE FROM CAP. Place sprayer back inside carrier on bottle with nozzle facing down. Store product in original container in a safe place away from direct sunlight. Keep from freezing. DISPOSAL: Do not reuse container. Empty Container: Put in trash (recycle where available). Partially Full Container: Call your local waste disposal service or 1-800-CLEANUP. Never pour product down any drain.

HAZARDS TO HUMANS & DOMESTIC ANIMALS

CAUTION: Causes moderate eye irritation. Avoid contact with eyes or clothing. Wash thoroughly with soap and water after handling.

If In Eves

- Hold eye open and rinse slowly and gently for 15-20 minutes.
- Remove contact lenses, if present, after first 5 minutes, then continue rinsing eyes.
- Call a poison control center, 1-800-246-7219, or doctor for treatment advice.

EMERGENCY MEDICAL INFORMATION

- Have the product container or label with you when calling a poison control center or doctor, or going for treatment.
- You may contact 1-800-246-7219 for emergency medical treatment information.
- This product is identified as Roundup Ready-to-Use Extended Control Weed & Grass Killer, Plus Weed Preventer, EPA Reg. No. 71995-21.

ENVIRONMENTAL HAZARDS: Do not apply directly to water. Do not contaminate water when disposing of equipment washwaters.

NOTICE: Buyer assumes all responsibility for safety and use not in accordance with directions. **ROUNDUP FAMILY OF PRODUCTS**

 Visit the Roundup website to learn more about the Roundup family of products for the best solution to vour toughest weed problems.

QUESTIONS, COMMENTS, INFORMATION

Call 1-800-246-7219

www.roundup.com

Roundup is a trademark of Monsanto Technology LLC. ©2004 MONSANTO COMPANY

Manufactured for Monsanto Company, Lawn & Garden Products

P.O. Box 418, Marysville, OH 43041

EPA Reg. No. 71995-21

EPA Est. 239-IA-3¹ 58996-MQ-1 ^A


Superscript is first letter of lot number

PPN 2013 Made in USA

80% Size 12-digit UPC (For Position Only) 0 70183 50024 6



file: 42546_fabel_art folder: 42546_Monsanto_170oz_X Colors: white / black / 485 red size: 2.0625x2.0625 created by customer alt: 7-21-04 jw





MONSANTO COMPANY
1300 I (EYE) STREET, NW
SUITE 450 EAST
WASHINGTON, D.C. 20005
PHONE (202) 383-2866
FAX (202) 789-1748
http://www.monsanto.com

30 August 2004

Hand Delivered

Document Processing Center (NOTIF)
Office of Pesticide Programs
U.S. Environmental Protection Agency
Room 266A, Crystal Mall 2,
1801 South Bell Street
Arlington, VA 22202-4501

Attention:

Mr. Jim Tompkins (7505C)

Product Manager (Team 25)

Subject:

EPA Reg. No. 71995-21. Submission of Revised Final Printed Label.

Dear Mr. Tompkins:

As a result of consumer focus group testing, Monsanto Company, Lawn & Garden Products has revised the final printed label for *Roundup® Ready-To-Use Extended Control Weed & Grass Killer*₁ *Plus Weed Preventer* (Reg. No. 71995-21) to better communicate to the consumer how to effectively use this product to receive its full residual benefit.

Enclosed you will find the revised final printed label (print plate nos. 10022C1-1, 10022C1-2, 10022C1-3, 2013, and 2016) which is consistent with the EPA stamped Master Label dated 6 February 2003 and the subsequent label notification dated 14 July 2004 with the following exceptions:

- An additional page was added to the back label (front page of the back panel booklet) to highlight important product usage information. The text is duplicative of existing back label text and consistent with the Master Label with the following exceptions:
 - The advisory statement "IMPORTANT: To prevent new weeds NOT JUST the emerged weeds" was moved to the **How It Works** section (change was also made inside the back panel booklet).
 - The Where To Use section heading was changed to Where and How To Use.
 - The statement "Yellow color represents area to be sprayed in order to receive 3 month weed-free control" was added to the Where and How To Use section.
 - Used an abbreviated version of the Where To Use section located inside the back panel booklet. "Tree Rings and Mulched Areas" was substituted for "Around the base or in mulched beds of well-established plants, shrubs or trees"

9/9

- Added <u>walkway cracks</u> to the Where To Use section inside the back panel booklet.
 Walkway cracks are a subset of the approved use "on walkways".
- Added a definition for well-established plants, shrubs or trees.
 "Around the base of well-established (at least 6 months old) plants, shrubs or trees."
- The When To Apply section now follows the How To Apply section.
- Extended the replanting interval for bedding plants, trees, shrubs and sod from 3 to 4 months.
- Chose not to repeat the Re-entry statement in the **Precautionary Statements** section. It was already printed in the **Product Facts Box**.

The following documents are enclosed with this letter:

- Application for Pesticide (8750-1) OPP ID No. 307434
- Three (3) copies of the revised final printed label for Roundup Ready-To-Use Extended Control Weed & Grass Killer, Plus Weed Preventer

Should you have any questions, please contact Dr. Russ Schneider at our Washington office (202) 383-2866, or me directly at (314) 694-8785 or by email at rhonda.m.mannion@monsanto.com.

Sincerely,

Rhonda M. Mannion Registration Manager

Runda M. Mannin

cc: R. Schneider / DC Office

M. Brown / A2ND

D. Hinton / A2ND

T. Schafer / A2ND

File copy