

## UNITED STATES ENVIRONMENTAL PROTECTION AGENCY WASHINGTON, DC 20460

OFFICE OF CHEMICAL SAFETY AND POLLUTION PREVENTION

April 1, 2022

Lawrence J. Feller Director Global Regulatory Affairs Thermacell Repellents, Inc. 26 Crosby Drive Bedford, MA 01730-1402

Subject: Label Amendment – Removal of DEET free claims & other label changes

Product Name: Thermacell Mosquito Repellent

EPA Registration Number: 71910-2 Application Date: 07/19/2021 Decision Number: 577886

Dear Mr. Feller:

The amended label referred to above, submitted in connection with registration under the Federal Insecticide, Fungicide and Rodenticide Act, as amended, is acceptable. This approval does not affect any conditions that were previously imposed on this registration. You continue to be subject to existing conditions on your registration and any deadlines connected with them.

A stamped copy of your labeling is enclosed for your records. This labeling supersedes all previously accepted labeling. You must submit one copy of the final printed labeling before you release the product for shipment with the new labeling. In accordance with 40 CFR 152.130(c), you may distribute or sell this product under the previously approved labeling for 18 months from the date of this letter. After 18 months, you may only distribute or sell this product if it bears this new revised labeling or subsequently approved labeling. "To distribute or sell" is defined under FIFRA section 2(gg) and its implementing regulation at 40 CFR 152.3.

Should you wish to add/retain a reference to the company's website on your label, then please be aware that the website becomes labeling under the Federal Insecticide Fungicide and Rodenticide Act and is subject to review by the Agency. If the website is false or misleading, the product would be misbranded and unlawful to sell or distribute under FIFRA section 12(a)(1)(E). 40 CFR 156.10(a)(5) list examples of statements EPA may consider false or misleading. In addition, regardless of whether a website is referenced on your product's label, claims made on the website may not substantially differ from those claims approved through the registration process. Therefore, should the Agency find or if it is brought to our attention that a website contains false or misleading statements or claims substantially differing from the EPA approved registration, the website will be referred to the EPA's Office of Enforcement and Compliance.

Your release for shipment of the product constitutes acceptance of these conditions. If these conditions are not complied with, the registration will be subject to cancellation in accordance

Page 2 of 2 EPA Reg. No. 71910-2 Decision No. 577886

with FIFRA section 6. If you have any questions, please contact Jamey Shuler by phone at (202) 566-2898, or via email at <a href="mailto:Shuler.Jamey@epa.gov">Shuler.Jamey@epa.gov</a>.

Id Herrick

Sincerely,

Jacquelyn Herrick, Product Manager 03 Invertebrate & Vertebrate Branch 1 Registration Division (7505P) Office of Pesticide Programs

Enclosure

{Front Panel and Insert when applicable}
{[] Denotes alternate/optional verbiage; { } Denotes verbiage not printed on market labeling; # = Number}

### Thermacell® Mosquito Repellent



{Select appropriate marketing verbiage, and additional graphics and/or symbols from "Optional Marketing Statements" section may be added to the front panel}

{Thermacell devices are all listed and shown at the end of the Directions for Use}

Active	Ingredient	•
, toti • c	migrouterit	

 d-cis/trans allethrin
 21.97%

 Other Ingredients
 78.03%

 Total
 100.00%

Contains petroleum distillate

Keep Out of Reach of Children

#### CAUTION

See [back] [side] [bottom] [panel] [and insert] for additional First Aid and Precautions<sup>1</sup>

[This package] Contains
[#] [Reusable][marketing name] Device(s) [with] [protective] [cover]<sup>2</sup>

[#] [Thermacell] Mosquito Repellent Mat(s) Net Weight [Wt.] [0.073 oz] [2.07 g] [each] Total Net Wt<sup>3</sup> [ oz] [ g]

[#] [Thermacell] [Butane] [Fuel] Cartridge(s) [Net Wt [0.41 oz] [11.5 g] [each] Total Net Wt<sup>4</sup> [\_\_\_ oz] [\_\_\_ g]

### ACCEPTED

04/01/2022

Under the Federal Insecticide, Fungicide and Rodenticide Act as amended, for the pesticide registered under EPA Reg. No. 74040

<sup>''</sup> 71910-2

EPA Reg. No. 71910-2 EPA Est. No. {Determined at time of order}

©Thermacell Repellents, Inc. 26 Crosby Drive Bedford, MA 01730 Toll Free: 1-866-753-3837 Email: Service@Thermacell.com

© Copyright 2021 Thermacell Repellents, Inc. All Rights Reserved

<sup>&</sup>lt;sup>1</sup> {NOTE TO REVIEWER: All of the Thermacell devices use an insert. All outer boxes carry all Precautionary Statements, First Aid and Disposal. Inserts also carry all Precautionary Statements, First Aid and Disposal along with the Front Panel and Directions For Use.}

<sup>&</sup>lt;sup>2</sup> Device packages contain from 1-10 devices

<sup>&</sup>lt;sup>3</sup> Device packages contain from 3 to 60 mats (0.22 - 4.38 oz)(6.21 - 124.2 gm).

<sup>&</sup>lt;sup>4</sup> Device packages contain from 1 to 20 fuel cartridges (0.41 – 8.2 oz)(11.5 – 230 gm) and 0 for Backpacker.

#### [Mats] [Made][Manufactured][packaged] in [country of origin]

#### **(NOTES TO THE REVIEWER)**

- {Numbering items are for document clarity only. Numbered items may appear in a different order on marketing label.}
- {statements may be combined into small paragraphs or remain as bullets on marketing label}
- {"Appliance" is interchangeable throughout with device, lantern, torch, backpacker, mosquito repeller, repeller {marketing product name}}
- {Mat is interchangeable throughout with "{marketing name} mat". (i.e.: Thermacell mat, Thermacell Blue Mat, Blue Mat... see Marketing Statements (Refills) for options)}
- {The fuel source may come in different containers. Cartridge is interchangeable throughout with {marketing name} fuel cartridge, butane cartridge, cartridge, tank, canister, fuel source, (i.e.: cartridge, or T-cartridge or fuel cartridge) see Marketing Statements (Refills) for options)}

{Side or Bottom Panel of outer box and separate Precautionary – Storage and Disposal Insert}

## PRECAUTIONARY STATEMENTS Hazards to Humans & Domestic Animals

**CAUTION:** Contains petroleum distillate. Harmful if swallowed or absorbed through skin. Causes moderate eye irritation. Avoid contact with skin, eyes or clothing. Wash hands thoroughly with soap and water after handling and before eating, drinking, chewing gum, using tobacco or using the toilet. Remove and wash contaminated clothing before reuse.

#### First Aid

	111007110
If Swallowed:	• Call a poison control center or doctor immediately for treatment advice. Do not induce vomiting unless told to do so by a poison control center or doctor. Do not give <b>any</b> liquid to the person. Do not give anything by mouth to an unconscious person.
If On Skin or Clothing:	Take off contaminated clothing. Rinse skin immediately with plenty of water for 15-20 minutes. Call a poison control center or doctor for treatment advice.
If In Eyes:	• Hold eye open and rinse slowly and gently with water for 15-20 minutes. Remove contact lenses, if present, after the first 5 minutes, then continue rinsing eyes. Call a poison control center or doctor for treatment advice.
For additional in	ct container or label with you when calling a poison control center or doctor, or going for treatment. Information on this pesticide product (including health concerns, medical emergencies or pesticide may call 1-866-753-3837, Monday through Friday, 8:30 AM to 4:30 PM EST. After 4:30 PM, call introl center.
· ·	cian: Contains petroleum distillate. Vomiting may cause aspiration pneumonia.

#### {If fuel cartridge is included:}

If Inhaled:	•	Inhaling	the	contents	may	be	harmful	or	fatal.	Intentional	misuse	by	deliberately
		concentr person to	_		ng the	conf	tents may	be	harmfu	ıl or fatal. If v	apors are	inh	aled, remove

{Note: The first aid statements' grid format will be used if market label space permits; otherwise a paragraph format will be used.}

#### Physical and Chemical Hazards

*[fuel cartridge is included:]* [Fuel Cartridge] Hazard: Extremely flammable. Contents under pressure. Vapors may cause flash fire. Use only in a well ventilated area. Do not use, store, or dispose near heat, sparks, flames or other ignition sources. Do not puncture or incinerate. Containers exposed to direct sunlight or otherwise heated above 120°F (49°C) may burst, causing injury. Store in cool, dry, well-ventilated area.

#### **Environmental Hazards**

This product is toxic to fish and aquatic invertebrates. Do not apply directly to water. Do not contaminate water when cleaning equipment or disposing of equipment washwater or rinsate. Drift may be hazardous to aquatic organisms in water adjacent to treated areas.

#### **DIRECTIONS FOR USE**

It is a violation of Federal law to use this product in a manner inconsistent with its labeling. [See [leaflet] [insert] [s] inside box for usage directions.]

#### Storage and Disposal

Do not contaminate water, food or feed by storage or disposal.

Pesticide Storage: Store unused mats in original box in a cool, dry place inaccessible to children and pets. Store device and fuel cartridges in original box in a cool, dry place away from sources of heat. [Store Post Cap on [deck] [post] with cover closed [to keep out dirt and water]]. [Store [alkaline] [lithium] batteries in cool, dry place away from heat or open flame.] Pesticide Disposal and Container Handling: Non-refillable container; do not refill or reuse this container. If cartridge is empty or for used mats: Do not reuse empty packaging, [envelopes] {or} [wrappers] or cartridges. Do not puncture or incinerate empty cartridges. Place in trash or offer for recycling if available. If cartridge is partly filled or for unused mats: Call your local solid waste agency for disposal instructions. Never place unused mats down any indoor or outdoor drain. For unwanted device: [Place in trash or offer for recycling if available.] [Thermacell products contain recyclable materials and should not be put into the municipal waste stream.] [Contact your local municipality for recycling directions.] Batch Code [Lot Number]:

[Warranty, Limitation of Liability and Disclaimers:

Thermacell warrants that this product, when used in accordance with this label and all other instructions accompanying this product, complies with the product specifications set forth in this label. Except as otherwise provided by applicable law. Thermacell makes no other warranties, and disclaims all other warranties, express or implied, including but not limited to warranties of merchantability and fitness for a particular purpose. Except as otherwise provided by applicable law, Thermacell's liability for default, breach or failure of the product to perform in accordance with the product specifications set forth in this label shall be limited to the amount of the purchase price. Except as otherwise provided by applicable law, Thermacell shall have no liability for incidental or consequential damages.]

{Guarantee statements}{#1 will always be used in conjunction with #2 or #3 or both #2 and #3. If #2 or #3 is separated for placement elsewhere an asterick will so indicate. (i.e. 100% guarantee may be on front, but details would appear on bottom of box)}:

- 1. [100%] [Money –Back] [Satisfaction] Guarantee [Guaranteed]
- 2. At Thermacell, we stand behind our products and [our] [their] performance [quality]. If you are not completely satisfied with your [Thermacell] purchase, you may return it to us for [(at our option)] repair, replacement, or refund.] [We will repair or replace product up to [#] years from date of purchase.]
- 3. [For refunds, requests must be received within [#] days from date of purchase with the original store receipt. Any product received later than [#] days from the date of purchase will be replaced or repaired by Thermacell at the company's option. Please call customer service at 866-753-3837 for a return authorization number. Ship only the Thermacell device [no repellent mats, no fuel cartridge] back to us.] [statement on return shipping is the responsibility of the consumer]
- 4. This product is backed by a satisfaction guarantee [If you are experiencing any issues with your product contact us before returning to your retailer]

Thermacell® is a Registered Trademark of Thermacell Repellents, Inc.

#### [Product][Warranty] [Registration]

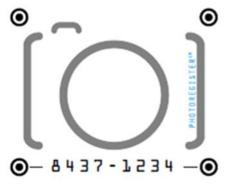
{Thermacell uses a third party to register their products. The third party supplies an image to accomplish this with a specific code in the image.}

1. Register with your smartphone in two easy steps.

# REGISTER WITH YOUR SMARTPHONE IN TWO EASY STEPS

STEP 1: Take a photo of the camera icon including the (◉)

**STEP 2:** Send it in using one of the methods below:







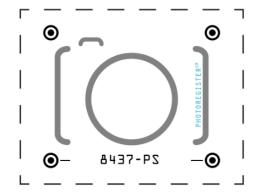


Need help? Visit photoregister.com/help or text HELP to 71403.

## REGISTER TODAY

and extend your warranty coverage to **TWO YEARS**.

**1** Take a photo of the camera icon. **2** Text photo to 71403 (US only).



### Or register online at thermacell.photo

Need help? Visit photoregister.com/help or text HELP to 71403.

#### { Side or Bottom Panel of outer box and separate User Guide insert}

#### *{NOTES TO REVIEWER:}*

- {With the box insert the device specific directions, useful tips, use restrictions and troubleshooting are printed on the insert(s) only. The outer box and separate precautionary insert both will carry, "DIRECTIONS FOR USE It is a violation of Federal law to use this product in a manner inconsistent with its labeling., all precautionary statements and storage and disposal statements"}
- {Statements may be combined into small paragraphs or remain as bullets on marketing label}
  Many of the Useful Tips and Troubleshooting are common for all devices since the mosquito repellency works the same in all devices. The differences occur in the added functions (lights for example) or which mat is included (4 hour or 12 hour). Only the applicable bullets for each device will appear on the marketing label, in any order, bulleted or numbered. We may use some, none or all as applicable.}
- {"Device" is interchangeable with repeller, or other {marketing product name}} {"Mat" is interchangeable with "{marketing name} mat"}
- {Fuel cartridge is interchangeable with {marketing name} cartridge, butane cartridge, cartridge, tank, canister, gas canister, fuel, fuel source}

#### **Use Restrictions:**

Only for outdoor use as a mosquito repellent. Do not use indoors, in tents or in any enclosed area. Cover or remove all exposed food. Do not leave device unattended. Always operate device on a flat, stable surface with the grill facing upward. Only use Thermacell® mats and cartridges in this device. Ensure vents and grill are not covered during use.

71910-2.20211215t.Final.34921 Page 6 of 25

**(Handheld appliance)** Do not attach device to your body or clothing while in operation. If using device with any accessory, Keep Repeller in the OFF position during transport.

**{If product uses batteries}** Batteries - Use only with [type] battery[batteries]. Do not pry batteries with any instrument or tool, and do not store or use batteries near heat, sparks or flames. Batteries may leak or release toxic materials. If battery electrolyte leakage occurs and makes contact with skin or eyes, wash the affected area with water immediately.

#### User Guide

#### Welcome [to Thermacell]

- 1. [[Get ready to experience] [You're ready to discover] [a remarkable] way to repel mosquitoes.] Thermacell products create a zone of protection from mosquitoes, without the use of [sprays or other topical products][messy sprays or lotions] [candles or torches].
- 2. Thermacell patented technology uses heat to continuously release mosquito repellent, providing hours of protection.
- 3. 15 ft Protection Zone

In the Box {See footnotes on page 1

- 1. [x] Thermacell [marketing name] [Mosquito] [repeller]<sup>5</sup>
- 2. [x] Thermacell [marketing name] [cap][cover][case][storage][travel][bag][pole(s)][belt clip][holster] [ground stakes] [post mounts] [pole connectors] { {accessory to go with device}<sup>6</sup>
- 3. [x] Thermacell [marketing name] [12 hour fuel] cartridge[s]<sup>7</sup>
- 4. [x] Thermacell [marketing name] [4 hour] mosquito repellent mats<sup>8</sup>
- 5. [[x] CR2032 battery for ZoneCheck] [XXXX] [batteries] [battery]]
- 6. [x] Pole pieces [segments]<sup>9</sup>
- 7. [x]Hours of protection<sup>10</sup>

<sup>5</sup>See footnote on pg one

<sup>&</sup>lt;sup>6</sup> Device can contain from 1-12 [cap][cover][case][storage][travel][bag][pole(s)][belt clip][holster] [ground stakes] [post mounts] [pole connectors]

<sup>&</sup>lt;sup>7</sup> See footnote on pg one

<sup>&</sup>lt;sup>8</sup> See footnote on page one

<sup>&</sup>lt;sup>9</sup> Device can contain from 1-12 pole pieces

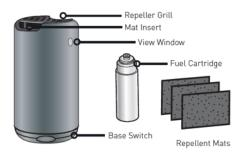
<sup>&</sup>lt;sup>10</sup> Packaging will contain from 12-120 hours of protection in increments of 12. Hours of protection are calculated by each mat lasting 4 hours and each fuel cartridge lasting 12 hours

8.

{Product illustration components; as appropriate to each device }

1. [Repeller][Mat]Grill	10. [Accessory] Rail [door][system]	19. Device [body]	28. Adapter Cover	
2. Mat Insert [slot] [storage]	11. Cap [Endcap][Cover]	20.[LED] Light [button] [switch]	29. Start [Ignition][Button]	
3. View [window][hole]	12. [XX] Battery[Batteries]	21. [adjustable][full height] Pole [adapter] [connector][segment]	30. Base Switch	
4. Mode selector[switch]	13. Sold Seperately	22. Post Mount [Surface mount]		
5. ON/OFF[start][power] [fuel] [mode selector switch]	14. Pole Connector	23. Ground Stake		
6. Fuel [cartridge] port	15. Fuel Cartridge [port]	24. Gas [canister] adapter		
7. Battery [Pack] [door] [cover] [compartment]	16. Fuel Window	25. Fuel Cartridge Cap		
8. ZoneCheck [indicator]	17. [Mosquito] [Repellent] [blue] [white] Mats	26. Globe		
9. Hang hook	18. [Thermacell] Core [repeller]	27. Head		

{Example illustration of components. Please see additional illustrations at the end of manuscript.}



{Use instructions; steps and sub-bullets may or may not be used as appropriate to each device}

#### Let's get started

- 1. [Assemble pole [and install torch head] [{marketing name} head]]
  - a. Insert [top] pole section [letter] into section [letter][pole connector] [letter][bottom of pole]
  - b. Insert pole at least [6] [3] {depending on perimeter or torch} inches into the ground
  - c. [Note:] Adjust the number of [letter] poles used to set desired torch height
  - d. Insert pole adapter on top of pole
- e. [The Perimeter pole can be used at multiple heights. To use the pole at full height, insert the pole connector into one end of the pole segment[making sure to fully insert until stop is reached]. Connect the additional pole segment to the other half of the pole connector. Next insert the ground stake in either end. Place pole into the ground until the ground stake is at least [X] inches into the ground.]

- 2. [To attach deck post mount] [Tools Needed][Drill][Screwdriver][Level][XX Drillbit] [Assemble surface mount]
  - a. Mark desired mounting height onto deck post [predrill holes]
  - b. Align provided screws into dedicated screw holes and attach to deck post
  - c. Do not overtighten
  - d. Mount can be flipped up when not in use
- e. [Using provided screws, fasten mounting plate to desired location. (please note that the two screw holes should be aligned vertically) Snap circular ring into the mounting plate making sure that the wider portion of the ring is facing up. The deck mount [surface mount] can be flipped up when not in use.]
- 3. [Remove the cap[core] [from the] [repeller][from][body of][torch][lantern].] [Separate the globe from the body of the[torch] [lantern]
  - a. Lift to core of the torch up and out of the body of the torch
  - b. [Never operate with cap on]
  - c. [During use, the cap can be placed under the repeller]
- 4. Unwrap [Open] a Thermacell mosquito repellent mat and slide under the [Thermacell] [appliance] grill
  - a. Repeller must be off when inserting or changing mats
  - b. Always center mats under the grill [to fully cover the metal plate]
  - c. Mats change from blue to white when they need to be replaced
  - d. To replace a mat, push the old mat out using a new mat
  - e. Keep new mats in wrapper until [you are] ready to use.
- 5. Remove the [plastic] cap [from a fuel cartridge and insert [screw] into fuel [cartridge] port] {Alternate language:} Screw repeller onto gas canister until tight [ensure unit is fully seated]
  - a. [Remove [Lift] CORE [repeller] from [Torch] [Lantern] body to access fuel [cartridge] port]
  - b. To access Fuel Cartridge Port, squeeze the two tabs on the bottom of repeller to release lantern globe.
  - c. Thread [screw] the [fuel] cartridge into the port until hand tight.
  - d. [Fuel] cartridges [last] [provide] up to 12 hours [of operation] each
  - e. [[Dock] [Place] [Slide][snap][Click] the [Thermacell] CORE [repeller] into [body] [torch] [lantern] [housing]]
  - f. Keep gas canister upright while attaching
  - g. [Use only with [pressurized] [self-sealing] [isobutane] [butane] [propane] [mix] camping [fuel][gas] canisters (sold separately).]
  - h. [Tip: Always replace rubber adapter cover when not in use]
  - i. [Tip: Store extra mats in the [device] [fuel] compartment [for convenience]]
- 6. Start the repeller [fuel] by [turning] [twisting][sliding] [pressing] [pinching] [rotating] the [[ON/OFF] [start][power] [fuel][mode selector] [switch] to the ON position [for] [. Wait] 5 seconds and then [push[ing]] [turning to][twisting to][pinching] [rotate] the START [switch] [position] [button] [3-5 times] [until you hear a click]]
  - a. [[Dock][insert] the Thermacell CORE in the [body][torch] [lantern]] before starting your device ]
  - b. Check the view window for an orange glow. [A small flame should be visible] [through the view window] [when product is properly started]. [ [Click][twist][pinch] to START again if you do not see a flame [orange glow].] [See Useful Tips if the Device is difficult to Light.]
  - c. Insert onto pole or place in deck mount.
  - d. Allow up to 15 minutes for the full zone to be established

- e. When finished using the repeller, [twist][slide][turn] the [base][[ON/OFF[start][power] [fuel][mode selector] [switch] to the OFF position.
- f. [Backpacker] Repeller should be separated from canister when not in use.
- g. Turn off: When finished using rotate the [on / off] [mode selector] switch to the off position. Once cooled, replace the protective [cap][cover] over the grill. This cap protects the torch from the weather, dirt and debris. The torch cannot be turned on with the [cap][cover] in place.
  - h. When finished

## {Device features; as appropriate to each device} Mat Storage

- 1. [Up to] [#11] additional mats can be kept in the bottom of the repeller [core]
- 2. Keep new mats in wrapper until ready to use.

#### ZoneCheck ([marketing name] model only)

- 1. This repeller [Marketing name] features ZoneCheck indicator to provide a visual indication of repeller status.
- 2. ZoneCheck lets you know if [when] the fuel or flame goes out.
- 3. [When you first start the repeller, the light [ring] will [pulse][take up to [#] minutes to illuminate] as it preheats to the right temperature.]
- 4. When the light [ring] [stops pulsing] [is on], the repeller [ is heated to release repellent from mosquito repellent mats] [has reached operating temperature].
- 5. Battery must be installed for ZoneCheck.
- 6. ZoneCheck will illuminate once repeller is up to tempreture
- 7. Unit does not require ZoneCheck to function

#### Light

- 1. This repeller can also be used [as a light] [for lighting] [for accent lighting].
- 2. The repeller can be used without the light functionality [if desired].
- 3. To turn the light on[off], [press][slide] the [light][power] button[switch][to the on[off] position.
- 4. [This] [Camp][marketing name] lantern [torch] has multiple light settings.
- 5. [To adjust [brightness level][light mode], press the button [switch] again [to select desired setting].
- 6. [On the] [marketing name] the [power][light] button [switch] will turn from [(color)] to [(color)] [to (color)] indicating remaining battery power

#### **Installing Batteries**

- 1. Tip: Batteries are required to use the [ZoneCheck][Light][ feature][only]. However, the repeller can be used without batteries if this feature, [or the illumination it provides], is not desired.
- 2. [Remove fuel port cover from repeller]. Remove battery pack and insert [# and type] batteries as indicated. [Re-install battery pack.]
- 3. Remove the two [battery door] screws and remove the [battery][rail] [door][wing][panel]. Remove [color] battery tray. Insert new [battery type/size] battery with + side [up] [down]. Replace battery tray, battery[rail] [door][wing][panel] [and tighten the two screws.]
- 4. [Lantern:] Remove the battery door [cover] [from lantern]. Insert [# and type] batteries as indicated. Reinstall battery cover.
- 5. [Torch:] Remove torch from the [pole] [adapter] [base] [ battery compartment]. [Remove battery door [cap]]. Insert [[# and type] batteries as indicated [into the battery pack]. Re-install battery pack. [Battery pack is keyed to ensure proper reinstallation.]

 $<sup>^{11}</sup>$  1 to 4

#### **Useful Tips**

- 1. For best results, place in the center of the area you want protected from mosquitoes.
- 2. Start the device and put in place 15 minutes before using the area.
- 3. Allow 15 minutes for the full zone to be established.
- 4. For optimal protection in larger areas, use multiple repellers spaced up to 15 feet apart
- 5. Effectiveness can be impacted by wind [and air movement]. Place upwind on a windy day.
- 6. Do not expose open mats [or device(s)] to rain.
- 7. Remove cap prior to starting. The device will not operate with the cap in place.

#### Maintenance [storage] [travel] [and] [Care]


- 1. Condensation can build up on and around the grill over time. Clean with a damp cloth if needed. Do not use chemicals or abrasives.
- 2. [Replace cap and] store in a dry place when not using the repeller.
- 3. Partially used mats should be disposed of [and batteries should be removed] prior to storing for extended periods of time. [See Storage and Disposal Instructions]
- 4. Fuel cartridges are not permitted on a plane, either as checked or carry on luggage. Please remove from repeller prior to air travel.

#### **Troubleshooting**

- 1. Wind and other conditions may cause the flame to go out. Restart the repeller if flame is not visible through the view window.
- 2. [Altitude above [4,000] [7,000] ft may prevent repeller from functioning properly]
- 3. If the repeller won't [turn on][light] or stay [on][lit]:
  - a. Confirm that the fuel cartridge [canister] is not empty
  - b. Ensure the fuel cartridge [canister] is fully threaded into the fuel port
  - c. Listen for fuel flow to ensure fuel is properly running
- d. [Turn the repeller to the START position][pinch the start switch][press the start button], confirming [until] you hear a click
  - e. [Repeat start instructions]

If you are still bothered by mosquitoes [after 15 minutes], [check that]:

- 4. [Check that] the device is lit by looking for a small [orange or blue] glow inside the view window.
- 5. [Check that] fuel remains in the cartridge.
- 6. [Ensure that you are using a fresh mat][ Replace used mosquito repellent mat with a new mat.]
- 7. Call or email customer service if you are still experiencing issues.



Questions? [Need help?] We're here to help[, 24/7.] Call us: 1-866-753-3837

Email us: service@thermacell.com

Write us: Thermacell Repellents, Inc., 26 Crosby Drive, Bedford, MA 01730

#### Thermacell® Mosquito Repellent Mat

**Active Ingredient:** 

Total ...... 100.00%

Contains petroleum distillate

**Keep Out of Reach of Children** CAUTION

See outer carton for additional First Aid, precautionary statements and Directions for Use.

Net Weight [Wt.]: [0.073 oz] [2.07 g]

**EPA Est. No.** {Determined at time of order} EPA Reg. No. 71910-2

> [Manufactured for:] ©Thermacell Repellents, Inc.

[26 Crosby Drive] Bedford, MA 01730-1402 Made [and Printed] in {Determined at time of order}

{Note to reviewer- This is the dual country butane cartridge label EPA-PMRA}

Thermacell\* Fuel Cartridge. Keep Out of Reach of Children. DANGER Extremely flammable. Contents under pressure. Vapors may cause flash fire. Use only in a well ventilated area. Do not use, store, or dispose near heat, sparks, or flames or other ignition sources. Do not puncture or incinerate. Containers exposed to direct sunlight or otherwise heated above 120°F (49°C) may burst, causing injury. Store in cool, dry, well-ventilated area. Inhaling the contents may be harmful or fatal. If vapors are inhaled, remove person to fresh air. Intentional misuse by deliberately concentrating and inhaling the contents may be harmful or fatal. Use only with Thermacell® products. Net Wt 0.41 oz Thermacell Repellents Inc. Bedford, MA 01730-1402

THERMACELL® MOSQUITO AREA REPELLENT/INSECTIFUGE DE ZONE POUR MOSTIQUES. READ THE LABEL AND LEAFLET BEFORE USING/LIRE L'ÉTIQUETTE AVANT L'EMPLOI. KEEP OUT OF REACH OF CHILDREN/TENIR HORS DE LA PORTÉE DES ENFANTS, THERMACELL® BUTANE CARTRIDGE/CARTOUCHE DE BUTANE DANGER: Contains Butane, Contents under pressure. Do not puncture or incinerate. Do not use near sparks or open flames, store at temperatures above 49°C (120°F) or expose cartridge to prolonged sunlight. Keep cartridge out of children's reach. This cartridge is to be used only with Thermacell products. Seller is not responsible for damage caused by using this butane cartridge in other butane products. **DANGER:** Contient du butane. Contenu sous pression. Ne pas percer ni incinérer le contenant. Ne pas utiliser en présence d'une flamme nue ou d'étincelles. Ne pas entreposer la cartouche à des températures supérieures à 49°C (120°F) ni l'exposer au soleil pendant de longues périodes. Tenir la cartouche hors de la portée des enfants. Cette cartouche ne doit être utilisée qu'avec les insectifuges de zone pour moustigues Thermacell suivants. Le vendeur n'est pas responsable des dommages causés par suite de l'utilisation de la cartouche de butane dans d'autres produits au butane. Reg. Nos./N°s HOM. 27878, 28367, 28368, 28834, 28835, 29107, 31738, 31994, 31998, 32022, 32023, 32024, 32043, 32722, 32796, 32963 P.C.P. Act./LPA. THERMACELL REPELLENTS, INC 26 Crosby Drive, Bedford, MA 01730 USA/E.-U. • 781-541-6900

Domestic/ Domestique Net Weight 12 gm / Poids net 12 g chacune

EXTREME DANGER DANGER EXTRÉME



12 Hour Fuel Cartridge Cartouche de Combustible 12 Heures

/VIDE`

E

#### {Labeling - all devices }

#### Thermacell® Mosquito Repellent [Device]

{Labeling for device top}

#### ATTENTION - HOT SURFACE [Insert mat under grill]

{Labeling for device base, lid or other integral part of the device and backpacker travel bag and/or tag/insert}

### Keep Out of Reach of Children CAUTION

Read **Directions for Use**, **First Aid and Precautionary Statements** on all packaging prior to use.

Only for outdoor use as a mosquito repellent. Do not use indoors, in a tent or any enclosed area. Do not touch the [black] grill while the device is in use.Do not cover while in use.

**[Handheld Appliance]** Grill is hot while in use. Place on a flat, stable surface with the grill facing upward. Do not cover repeller during use. Do not expose device to rain.

**{Standing (lantern) appliances}** Place on a flat, stable surface. Do not cover repeller during use. Do not expose device to rain. [Place cover under repeller during use.]

**[Mountable appliances]** [Place on pole as directed] [Place cover under repeller during use.]

**{Backpacker appliance}** To ensure proper fuel flow, tighten unit onto gas canister until [color][threaded adapter] makes contact with rim of canister.]

Use only Thermacell refills[and][cartridges]

EPA Reg. No. 71910-2 EPA Est. No. {Determined at time of order}

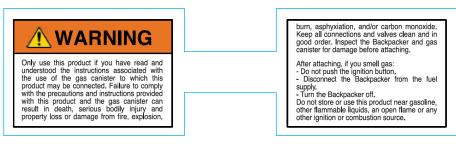
©Thermacell Repellents, Inc.

[26 Crosby Drive] Bedford, MA 01730-1402

Toll Free: 1-866-753-3837

[Thermacell® is a Registered Trademark of Thermacell Repellents, Inc.]

{Backpacker device only<sup>12</sup>. Attached separately to carry bag}



<sup>12 {</sup>NOTE TO EPA REVIEWER: Requirement per ANSI publication Z535.4, Warning choice, text and associated pictogram applicable to the backpacker.}

#### {Labeling - Shipping Cases }

{Product SKU}-[#]{Case Quantity} {Product Description}{[Product imagery]} {Marketing Statements}

#### Thermacell® Mosquito Repellent [Device]

**Active Ingredient:** 

 d-cis/trans allethrin
 21.97%

 Other Ingredients
 78.03%

 Total
 100.00%

 Contains petroleum distillate

EPA Reg. No. 71910-2 EPA Est. No. {Determined at time of order}

©Thermacell Repellents, Inc.
[26 Crosby Drive], Bedford, MA 01730-1402

{NOTE: Additional information such a DOT and Battery hazard symbols will be included.}

#### {Front Panel AND Insert when applicable}

### Thermacell® Mosquito Repellent

#### **REFILLS**

{Select appropriate marketing verbiage, and additional graphics and/or symbols from "Marketing Text" section may be added to the front panel}

 d-cis/trans allethrin
 21.97%

 Other Ingredients
 78.03%

 Total
 100.00%

Contains petroleum distillate

## Keep Out of Reach of Children CAUTION

See [back] [side] [bottom] [panel] [and insert] for additional First Aid and Precautions<sup>13</sup>

#### Contains

[#] [Thermacell®] Mosquito Repellent Mat(s)

Net Weight [Wt.] [0.073] oz [2.07 g] each

Total Net Wt¹⁴ [\_\_\_\_ oz] [\_\_\_ g]]

[#] [Thermacell®] [Fuel] Cartridge(s) [Net Wt [0.41 oz] [11.5 g] [each] Total Net Wt<sup>15</sup> [\_\_\_ oz] [\_\_\_ g]]

EPA Reg. No. 71910-2 EPA Est. No. {Determined at time of order}

[Manufactured for:]
©Thermacell Repellents, Inc.
26 Crosby Drive
Bedford, MA 01730
Toll Free: 1-866-753-3837
Email: Service@Thermacell.com

[Mats] [Made][Manufactured][packaged] in [determined at time or order]

<sup>&</sup>lt;sup>13</sup> {NOTE TO REVIEWER: All outer boxes carry all Precautionary Statements, First Aid and Disposal. When used, inserts also carry all Precautionary Statements, First Aid and Disposal along with the Front Panel and Directions For Use.}

 $<sup>^{14}</sup>$  Refill packages contain from 3 to 75 mats (0.22-5.5 oz)(6.2-155.25 gm).

<sup>&</sup>lt;sup>15</sup> Refill packages contain from 1 to 25 fuel cartridges (0.41 – 10.25 oz)(11.5 – 287.5 gm) and 0 for the Backpacker refill.

{Side / Bottom Panel AND Insert when applicable}

#### PRECAUTIONARY STATEMENTS Hazards to Humans & Domestic Animals

CAUTION: Contains petroleum distillate. Harmful if swallowed or absorbed through skin. Causes moderate eye irritation. Avoid contact with skin, eyes or clothing. Wash hands thoroughly with soap and water after handling and before eating, drinking, chewing gum, using tobacco or using the toilet. Remove and wash contaminated clothing before reuse.

#### First Aid

If Swallowed:	<ul> <li>Call a poison control center or doctor immediately for treatment advice. Do not induce vomiting unless told to do so by a poison control center or doctor. Do not give any liquid to the person. Do not give anything by mouth to an unconscious person.</li> </ul>
If On Skin or Clothing:	• Take off contaminated clothing. Rinse skin immediately with plenty of water for 15-20 minutes. Call a poison control center or doctor for treatment advice.
If In Eyes:	• Hold eye open and rinse slowly and gently with water for 15-20 minutes. Remove contact lenses, if present, after the first 5 minutes, then continue rinsing eyes. Call a poison control center or doctor for treatment advice.
For additional in	ct container or label with you when calling a poison control center or doctor, or going for treatment. Information on this pesticide product (including health concerns, medical emergencies or pesticide may call 1-866-753-3837, Monday through Friday, 8:30 AM to 4:30 PM EST. After 4:30 PM, call

your poison control center.

Note to Physician: Contains petroleum distillate. Vomiting may cause aspiration pneumonia.

{Note: The first aid statements' grid format will be used if market label space permits; otherwise a paragraph format will be used.}

#### **Physical and Chemical Hazards**

{If fuel cartridge is included:} [Fuel Cartridge] Hazard: Extremely flammable. Contents under pressure. Vapors may cause flash fire. Use only in a well ventilated area. Do not use, store, or dispose near heat, sparks, or flames or other ignition sources. Do not puncture or incinerate. Containers exposed to direct sunlight or otherwise heated above 120°F (49°C) may burst. Store in cool, dry, well-ventilated area. Inhaling the contents may be harmful or fatal. Intentional misuse by deliberately concentrating and inhaling the contents may be harmful or fatal. If vapors are inhaled, remove person to fresh air.

#### **Environmental Hazards**

This product is toxic to fish and aquatic invertebrates. Do not apply directly to water. Do not contaminate water when cleaning equipment or disposing of equipment washwater or rinsate. Drift may be hazardous to aquatic organisms in water adjacent to treated areas.

#### {Side / Bottom Panel AND Insert when applicable}

#### **DIRECTIONS FOR USE**

It is a violation of Federal law to use this product in a manner inconsistent with its labeling. [See [leaflet] [insert] [s] inside box for usage directions.]

#### **Use Restrictions:**

Only for outdoor use as a mosquito repellent. Do not use indoors, in tents or in any enclosed area. Cover or remove all exposed food. Do not leave device unattended.

Always operate device on a flat, stable surface with the grill facing upward. Only use Thermacell® mats and cartridges in this device. Ensure vents and grill are not covered during use.

[{Handheld appliance} Do not attach device to your body or clothing while in operation. If using device with any accessory, Keep Repeller in the OFF position during transport.]

- 1. If the repeller has a fuel port cover or base, remove the fuel port cover or the repeller core from the base to access the fuel cartridge port. Remove cap from fuel cartridge and screw into fuel cartridge port. Screw the fuel cartridge into the port until hand-tight. Place the fuel port cover back on the repeller or place the repeller core into the base once fuel cartridge is inserted.
- 2. If the repeller has a cap, remove cap from repeller.
- 3. Unwrap a Thermacell Mosquito Repellent mat and slide under the grill of repeller. To replace an old mat, push the old mat out using a new mat. Repeller must be off when inserting or changing mats.
- 4. Twist or slide the ON/OFF switch to the ON position. Wait 5 seconds and listen for fuel flow to ensure fuel is properly running.
- 5. Twist or slide switch to the START position; the switch will then return to the ON position. On certain models, Push START button until you hear a click. Check the view window for an orange glow. Click to START again if you do not see an orange glow.
- 6. Place repeller in the center of the area where protection is desired and allow up to 15 minutes for the full zone to be established
- 7. When finished using the repeller, twist the base or slide the switch to the OFF position.

#### Troubleshooting:

- 1. If you are still bothered by mosquitoes:
  - a. Change repellent mat. Mats change from blue to white when they need to be replaced.
  - b. Confirm the device is properly running by looking for a small orange glow inside the view window.
- 2. If the repeller won't stay on:
  - a. Confirm that the fuel cartridge is not empty.
  - b. Ensure the fuel cartridge is fully threaded into the fuel port.
  - c. Confirm cap is removed from the repeller.
  - d. Repeat start instructions.

#### {Side / Bottom Panel AND Insert when applicable}

#### Storage and Disposal

Do not contaminate water, food or feed by storage or disposal.

Pesticide Storage: Store unused mats in original box in a cool, dry place inaccessible to children and pets. Store device and fuel cartridges in original box in a cool, dry place away from sources of heat. [Store Post Cap on [deck] [post] with cover closed [to keep out dirt and water]]. [Store [alkaline] [lithium] batteries in cool, dry place away from heat or open flame.] Pesticide Disposal and Container Handling: Non-refillable container; do not refill or reuse this container. If cartridge is empty or for used mats: Do not reuse empty packaging, [envelopes] {or} [wrappers] or cartridges. Do not puncture or incinerate empty cartridges. Place in trash or offer for recycling if available. If cartridge is partly filled or for unused mats: Call your local solid waste agency for disposal instructions. Never place unused mats down any indoor or outdoor drain. For unwanted device: [Place in trash or offer for recycling if available.] [Thermacell products contain recyclable materials and should not be put into the municipal waste stream.] [Contact your local municipality for recycling directions.]

Batch Code [Lot Number]:

## {Optional Marketing Statements} {Descriptors for devices}

6. Core 8. Colors (graphite, 9. Perimeter 1. Backpacker 2. [M][R] [#] 7.[Compact [[Mini] fiesta red, glacier [System][Expansion][ 3. Patio Shield [ Metal [Camp] white, greenery, Kit][Pack] Edition] [Color name] [Large][Small]Lantern] 10. Torch Mossy Oak, Blue 4. [#] Series 11. Color descriptor [-S][X][XL] Marlin, etc.) Redhook 5. True Timber example:



#### {Repellency Claims}

- 1. Repels mosquitoes
- 2. [Provides] [15 x] 15 ft [Zone][of] Mosquito Protection [Mosquito Repellent] [Mosquito Protection Zone]
- 3. 15 ft Zone {only used on packaging, will include graphic}
- 4. [Zone][Area] Mosquito Repellent
- 5. On demand mosquito protection
- 6. No Spray [mosquito repellent]
- 7. Repel[s] Mosquitoes without Spray
- 8. Change the way you fight mosquitoes
- 9. Long Lasting Protection
- 10. XXX sq ft pack {multi pack ((X) number of repellers X (225 sq ft))<sup>16</sup>}
- 11. [provides] up to XXX<sup>17</sup> sq feet of protection [from mosquitoes]{For Multipacks}
- 12. [expand][customize] your zone [size] [with additional units]
- 13. [Expandable] [Extended][Backyard][Porch][Deck][Patio] Mosquito [Defense] [System]
- 14. Turn it on... Mosquitoes Gone™

#### {Promotional statements}

- 1. Bonus[Club][Pro][Camo][Hunt][Hunter's][Camp][Patio][#][Hour][Value] Pack
- 2. [Includes] [additional] [extra] [Free] [XX hour] refill [included]
- 3. [Original] 4 hour mats [and fuel cartridge] included [FREE] [Inside]
- 4. Includes [Bonus] [Camo] [Holster for Mat and Fuel Storage] [with] [molle bag][belt clip][LED light][tree hanger] [clamp] [Multi-Purpose] [Clamp] [Carry] Case [inside] [included] [The "no-hands" way to transport and secure Thermacell [appliances]]. [Convenient way to transport appliance]
- 5. (X) [repeller][Value] pack {multiple unit pack}

#### {Education statements}

How it works [how does it work] [How [Does] the System Work[s]]:

1. [Heat activated] mat releases repellent into the air creating a 15 ft [x 15 ft] Mosquito Protection Zone [Zone [of] Mosquito Protection]

<sup>&</sup>lt;sup>16</sup> Efficacy data reports a 15 ft area of mosquito protection. For large areas requiring protection appliances are set 15 ft apart. This marketing information is only for packages containing more than one appliance.

<sup>&</sup>lt;sup>17</sup> For large areas requiring protection appliances are set 15 ft apart. Efficacy data reports a 15 ft area (225 sq ft) of mosquito protection per appliance. This marketing information is only for packages containing more than one appliance.

#### {Company statements}

About Us:

1. The Thermacell BLUE Mat® is a Registered Trademark of Thermacell Repellents Inc.

## {Quick Start information; used on all devices as appropriate; may be printed on product tags, inserts or sleeves} Quick Start [Guide]:

- 1. [Remove Cap][tie tether to [pole][mount]]
- 2. Insert [mosquito] [repellent] Mat
- 3. [Remove Cap [from cartridge]]. Insert [Screw in] [attach] [twist and pull][to access] Fuel Cartridge [canister][until tight]
- 4. Twist[Turn] [Rotate] [Slide][Flip] [mode] [ON/OFF][fuel][switch] [rotate] [to] ON [and] [wait 5 seconds]
- 5. Click [push] [twist][pinch] [rotate] [to] [START] [button][position][tab] [(switch will return to on)] [2-3 times]
- 6. [When Finished] Click [push][twist][pinch][rotate][the][button][position][tab][switch][base][to][turn][the device] OFF[position].
- 7. [Look] [Check Flame] [.] [to] [Confirm] [flame is lit] [orange glow] [Check [look through] the view window for an orange glow[to confirm product is started]]. [A small flame should be visible] [through the view window]
- 8. Place in center [of area you want protected from mosquitoes. [Allow 15 minutes]
- 9. Replace mat when [it turns] white [Mat is ready to be replaced when white].
- 10. Refer to user guide provided for complete directions for use.
- 11. See insert for additional First Aid and Precautions.
- 12. Location Varies {device view window}.
- 13. New {Image of a new, white mat}. Replace {images of an exhausted mat}.
- 14. [Check] Orange Glow.

#### {Battery statements – used on devices as appropriate}

- 1. Do not mix old and new batteries. Do not mix alkaline, standard or rechargeable batteries. This
- 2. [#] [size] battery [for] [Zone Indicator] [ZoneCheck]
- 3. [#] [size] Batteries [not] [included] [sold separately] [required for light] [required for] [ZoneCheck] [Zone indicator]

#### {Refill statements<sup>18</sup>}

- 1. [#] hour pack includes [#] fuel cartridges and [#] mats
- 2. Each mat lasts a maximum of 4 hours
- 3. Refills Available
- 4. Thermacell® refills may be used in [other] [all] [any] [these] Thermacell® Mosquito Repellent products
- 5. [#] mosquito repellent mats [provide] [=] [work for a total of] [#] hours
- 6. [#] fuel Cartridge[s] lasting 12 hours each
- 7. [Each] [fuel] cartridge lasts a maximum of 12 hours
- 8. [Includes] [#] hours [mosquito] protection.[#] mosquito repellent mats [lasting] 4 hours each {i.e. 48 hours mosquito protection. 12 mosquito repellent mats lasting 4 hours each}
- 9. [#] mosquito repellent mats [lasting] 4 hours each [#] hours total mosquito protection.] {i.e.: 12 mosquito repellent mats lasting 4 hours each, 48 hours mosquito protection.}
- 10. Mats only. [fuel cartridges not included.]
- 11. [Value Pack] [Bonus Pack] [Mega Pack] [mats =] [#] hours of protection against mosquitoes
- 12. Powered by [image of refill] [Mat and Fuel Refills]
- 13. [Package] Includes {image of refill} [Refill]
- 14. Utilizes mat and fuel refill
- 15. Intended for use with Thermacell Backpacker Repeller only [does not include fuel cartridges needed to operate other Thermacell Fuel and Mat products]
- 16. Stay protected with refills

 $^{18}$  All refill statements are calculated as number of mats x 4 hrs = total hours (ex. 4 mats time 4 hrs ea = 16 hrs)

- 17. Use only with Thermacell BLUE Mat & Fuel Refills.
- 18. Not for use in [Radius][Rechargeable] Devices
- 19. + 12 hours of Protection (3 mats x 4-hours each plus 1 fuel cartridge x 12 hours each)
- 20. Refills:
- 21. [Device name] Mats

#### {Non-repellency marketing statements}

- 1. No candle(s)
- 2. No open flame
- 3. Lightweight and Silent [and Portable]
- 4. Easy to use.
- 5. Scent-free [No Scent]
- 6. Turn it on when you need it, Turn it off when you don't
- 7. Silent
- 8. Heat Activated Repellent Mat
- 9. Ideal for use on decks, patios and backyards.
- 10. [brand name] Ideal for {areas product can be used, not all products will list the same items from this list} Backyard, Camping, Hunting, Basecamp, DIY, Fishing, Patio, Deck, Spectator Sports, Swimming, Beaches, Parties, Gardening, [Outdoor] Entertaining, Campsites, Docks, All Around Outdoor Use, Jobsites, Poolside, Camp
- 11. [Ideal for use in] [Ideal uses][Use]:



- 12. Remove [prior to] [before] [and during] use
- 13. [This package] [Package] contains
- 14. Essential gear for adventure
- 15. Live Life Outdoors
- 16. Fuel canister sold separately {Backpacker appliance only}
- 17. Does not damage plastic
- 18. Will not Damage [Fishing Lines,] [Gear,] [Plastics] [or other Synthetic Materials]
- 19. Will not harm gear and equipment [Will not harm plastics and fabric]
- 20. Gear Friendly
- 21. No Smoke
- 22. Invisible [Zone of] Protection
- 23. Won't [will not] spook game
- 24. Fuel [Cartridge] Provides Heat
- 25. Heat Activates Mosquito Repellent [in Mat]
- 26. [In 15 Minutes] [Mosquito Repellent Forms a Protection Zone] A 15' Protection Zone Forms
- 27. Simple

#### {Product claims as appropriate to each device}:

- 1. [#<sup>19</sup>] hour fuel capacity
- 2. [Fuel efficient] [Uses only # g/hr of fuel]
- 3. [#20] oz Canister [=] [#] hour(s) run time

 $^{20}$  4 oz canister = 90 hour runtime, 8 oz = 180 hr, 16 oz = 360 hr

<sup>&</sup>lt;sup>19</sup> 4, 8, 16 oz canisters

- 4. Compatible with all major brands of [pressurized] [self-sealing] [isobutane] [butane] [propane] [mix] camping [fuel][gas] canisters (sold separately)
- 5. Weather-resistant design and cover protect the repeller from the elements when not in use
- 6. [water resistant][protective] Travel bag [included]
- 7. [Optimal] [Dependable] performance up to [#21] feet of elevation
- 8. ZoneCheck
- [Solid] [Blue] [=] the [zone [of] mosquito protection] [mosquito protection zone] is active
- 10. [#] mm [tall] x [#] mm [wide] [#] mm [deep] {dimensions of the device}
- 11. Integrated [Accessory] Rail System
- 12. Protective [storage] cover
- 13. Compact [design]
- 14. Lightweight [only] [#] [ounces] [g]
- 15. Portable
- 16. Includes [all-season] [weather-resistant] cover
- 17. Rubber Armored [body]
- 18. Adjustable pole [length][height] [from X ft to X ft][[X] or [X] height pole
- 19. [#] Pole pieces Total [pole] length [is] [#] [inches] [feet]
- 20. The [camp] [lantern] [torch] that [repels] [doesn't attract] mosquitoes.
- 21. Impact resistant [construction] [material]
- 22. [Built in] [recessed] hook on lantern base
- 23. Water [weather] resistant [light]
- 24. [Dual use:] Repels mosquitoes and provides [bright] [ambient] [flickering] light
- 25. Provides warm light
- 26. [#] Lumens<sup>22</sup>
- 27. [Bright] LED light
- 28. [#] Light Settings: [high, low and SOS strobe]
- 29. [#] LED Torch(s) with tabletop stand and protective [safety] cover [cap]
- 30. [Lantern] [Torch] LEDs provide [bright] light with no open flame
- 31. [Lantern] [Torch] Light + Mosquito repellent
- 32. [#] [hours][hr][s] [=] [long][LED] [run time] [on [high][low][setting] {this may appear as a chart see below, this claim indicates how long the light will run under battery power, significant for camping}

	Lumens	LED Runtime
High Setting	300	50hr
Low Setting	55	300hr

LED <b>LIGHT</b>						
Lumens LED Runtime						
High Setting	220	10hr				
Low Setting	55	40 <sub>hr</sub>				

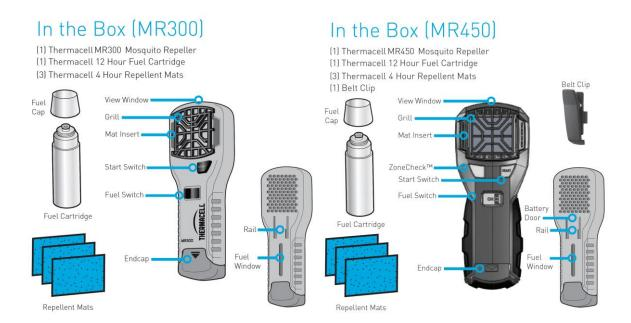
- 33. [Just] twist to start
- 34. No Mess
- 35. 2 in 1 [Torch] [Light + Mosquito Repellent][multiple uses] [Post mount] [ground stake] [multi use torch]
- 36. Multi Use Torch
- 37. Award Winning
- 38. Use as landscape height or attach to deck post
- 39. [Premium][Metal] [Brushed Aluminum] [anodized] [all-weather][rust-free] [finish]
- 40. Breakaway Post mount
- 41. Post mount flips up when not in use

<sup>&</sup>lt;sup>21</sup> The butane products, Handhelds, Lanterns, have an altitude limitation of 4,500ft. The Backpacker product has an altitude limitation of 7,000ft

<sup>&</sup>lt;sup>22</sup> Items 25 thru 32 are not used as primary claims on the product or packaging. When offered, the light features are in addition to the primary mosquito repellency function.

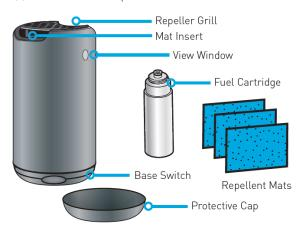
- 42. Look [See] inside for [usage instructions] [troubleshooting].
- 43. Open for Instructions [User Guide]
- 44. [Breakaway] [Pole] [Post] [Deck] [pole] [surface] mount [Shown]
- 45. Protect [Decks], [Patios], [Outdoor Areas], [Doorways].
- 46. Dual Use. [Pole] [Stake] [Landscape] [or] [Post] [Deck] Mount.
- 47. Adjustable Height [Pole]. [X] or [X] Height Pole
- 48. Place [A Repeller] Every 15' [to Establish a Continuous Zone of Protection]
- 49. Easy to Install
- 50. XXX sq ft pack (multi pack ((X) number of appliances X (225 sq ft))<sup>23</sup>}
- 51. [Multiple] [Versatile] [Mounting] [Usage] [Installation] options
- 52. [Item component name] {description of device component like fuel port cap, grill, fuel port, fuel switch, start [ignition] switch and/or other product features listed on the approved label}
- 53. [Stop]Important: Read First
- 54. Versatile
- 55. [Tip][Check][Check that]: {instructions or marketing statement}
- 56. Replace mat when [it turns][it is] white [Mat is ready to be replaced when white].
- 57. [New][Fresh][replace][old] Mat is [if][when] [it turns] blue[white]
- 58. [Look][Check][View window][for] Orange Glow [\*Location Varies][means][=][On]
- 59. When finished
- 60. [Refill][Repellent][Fuel] Level [1/4][1/2][3/4][Empty][Full]
- 61. Patio Shield Mosquito Protection
- 62. Mosquito repellent works independent of light
- 63. Fuel Cartridge
- 64. Become an insider by registering today.

<sup>&</sup>lt;sup>23</sup> Efficacy data reports a 15 ft area of mosquito protection. For large areas requiring protection appliances are set 15 ft apart. This marketing information is only for packages containing more than one appliance.



#### In the Box

- (1) Thermacell® Patio Shield™ Mosquito Repeller
- (1) Thermacell® Patio Shield™Cap
- (1) Thermacell® 12 Hour Fuel Cartridge
- (3) Thermacell® 4 Hour Repellent Mats





### Contains:

Mosquito Repeller Unit Pole

Cover

- 1 Thermacell Mosquito Repellent Cartridge
- 3 Thermacell Mosquito Repellent Mats



### In the Box

- [2] Thermacell Perimeter System Mosquito repellers [2] Thermacell 12 hour fuel cartridges
- [6] Thermacell 4 hour mosquito repellent mats
- (4) Pola segments
- [2] Thermacell Thermacell Perimeter System ground stakes [2] Thermacell Thermacell Perimeter System post mounts





