
10f(0



UNITED STATES ENVIRONMENTAL PROTECTION AGENCY

WASHINGTON, DC 20460

OFFICE OF PREVENTION, PESTICIDES AND TOXIC SUBSTANCES

MAR 2 1 2008

Margery M. Exton Agent for Pin/Nip A Division of 1, 4Group, Inc. 3719 Thomasson Crossing Drive Triangle, VA 22172

Subject: PIN NIP 98% Chlorpropham EPA Reg. No. 65726-3 Your Submission Dated March 18, 2008 Response to Agency Letter Dated March 6, 2008

Dear Ms. Exton,

The amended label referred to above, submitted in connection with registration under the Federal Insecticide, Fungicide and Rodenticide Act as amended is acceptable. One copy of the label stamped "Accepted" is enclosed for your records. This label supersedes all labels previously accepted for this product. Please submit one copy of the final printed label that incorporates the required changes before the product is released for shipment. Should you have any further questions, please feel free to contact Tawanda Maignan via e-mail at <u>Maignan.Tawanda@epa.gov</u> or telephone at 703.308.8050.

Sincerely,

Tony Kish^V Product Manager (22) Fungicides Branch Registration Division

20f(p

PIN NIP[®] 98% CHLORPROPHAM

AEROSOL GRADE - POTATO SPROUT INHIBITOR

otal	<u></u>				
ontains 9.709	pounds of active ingredient per gallon.				
	KEEP OUT OF REACH OF CHILDREN				
	CAUTION				
	PRECAUTIONARY STATEMENTS				
	HAZARDS TO HUMANS AND DOMESTIC ANIMALS				
	Harmful if swallowed or absorbed through skin or inhaled.				
Av	oid contact with eyes, skin and clothing. Avoid breathing aerosol.				
	First Aid				
	Have the product container or label with you when				
	calling a poison control center or doctor, or going for treatment.				
f on skin or	Take off contaminated clothing.				
clothing	Rinse skin immediately with plenty of water for 15-20 minutes.				
	Call a poison control center or doctor for treatment advice.				
If swallowed	Call a poison control center or doctor immediately for treatment advice				
	Have a person sip a glass of water if able to swallow.				
	Do not induce vomiting unless told to do so by the poison control center or doctor.				
	 Do not give anything by mouth to an unconscious person. 				
lf inhaled	Move person to fresh air.				
	 If person is not breathing call 911 or an ambulance, then give artificial 				
	respiration, preferably by mouth-to-mouth, if possible.				
	Call a poison control center or doctor for treatment advice.				
	Personal Protective Equipment (PPE)				
Applicators and	other handlers must wear chemical resistant gloves such as or made of any				
vaterproof mate	rial.				
	application and continuing until the ventilation requirements listed on this				
	en completed, for entry into the enclosed treated area, handlers must also				
	e shirt, long pants, shoes and socks and a respirator with an organic-vapor ge with a prefilter approved for pesticides (MSHA/NIOSH approval number				
	or a canister approved for pesticides (MSHA/NIOSH approval number prefix				
	OSH approved respirator with an organic vapor (OV) cartridge or canister with				
any N, R, P or H					
	rea contains less than 19.5 percent oxygen, the respirator worn by handlers				
	he following types:				
	ir respirator (MSHA/NIOSH approval number prefix TC-21C) OR a self- eathing apparatus (SCBA) (MSHA/NIOSH approval number prefix TX-13F).				
contained bi	eating apparatus (SCDA) (MSTANIOST approval humber prenx TA-151).				
ollow manufact	urer's instructions for cleaning/maintaining PPE. If no such instructions for				
	use detergent and hot water. Keep and wash PPE separately from other				
aundry.					
	Emergency Information				
For spill, leak, fir	e, exposure, or accident, call PERS 1-800-633-8253.				
	Environmental Hazards				
بمنام محمد مح	ectly to water, to areas where surface water is present or to intertidal areas				

Do not apply directly to water, to areas where surface water is present or to intertidal areas below the mean high water mark. Do not contaminate water by disposal of equipment washwaters.

Pin/Nip, a division of 1,4GROUP, Inc. P.O. Box 860 Meridian, ID 83680

、 ·

NET CONTENTS

EPA Reg. Number 65726-3 EPA Est. Number 65726-ID-2 Made in Finland Revision 053107

DIRECTIONS FOR USE

It is a violation of federal law to use this product in a manner inconsistent with its labeling.

Notice

- PIN NIP[®] is used as an aerosol for treating potatoes for sprout inhibition during storage.
- Do not apply in the field.
- This product inhibits germination of seed potatoes. Do not use on seed potatoes.
- Do not allow aerosol to come in contact with, or get near to, storage areas used for seed potatoes.
- Let six months elapse before using treated storage area for seed potatoes. Air system components (including ducts) and building must be thoroughly cleaned before area is used for storage of seed potatoes.
- The inhibition of sprouting at recommended rates is usually effective regardless of removal from storage.
- PIN NIP[®] will prevent periderm formation of potatoes, therefore, it should be used only after bruises and cuts have healed (normally minimum of two weeks.)

Entry Restrictions

Do not enter or allow any person, other than a person equipped with the appropriate handler personal protective equipment including the appropriate respirator, to enter the treated area until the area has been ventilated. Ventilation may be for either a total of two (2) hours with fans or other mechanical ventilation or four (4) hours with windows, vents, or other passive ventilation, or until such time that there have been 10 complete air exchanges. The ventilation time may be interrupted, i.e., the time may be accumulated at sporadic intervals, such as 15 minutes of ventilation followed by a period with no ventilation, until the total required ventilation time has accumulated.

Forced Air Distribution Method

- 1. Assemble unit as shown. Insert aerosol generator intake hose in PIN NIP[®] container.
- 2. Set air ducts for recirculation.
- Place exhaust end of aerosol generator at center of plenum (air mixing chamber) pointing it in direction of air flow. This will assure the best possible distribution of PIN NIP[®] throughout the duct system.

Existing graphic of application scene will be inserted here.

Treatment of Storages or Other Areas that Do Not Have Recirculating Air Systems

Prior to placing the potatoes in the area to be treated, make the following preparations:

- 1. On the floor of the area, install an air duct approximately 12 inches by 12 inches running the length or width of the potato pile leaving a false wall space at both ends for air circulation. The ducts should be spaced 10 to 12 feet apart and can be perforated metal pipe, slotted wood construction or if the potatoes are in bags, by bridging a 12 inch space between two rows of bags in the bottom layer with bags placed crosswise the space.
- At the end of each duct in the false wall space where the fog is to be introduced, place a squirrel cage fan positioned to force air through the duct. The exit end of the duct must be blocked to force the air up through the piled potatoes.

When the area is filled and ready to treat, the following steps should be taken:

- 1. Close off any ventilating systems.
- 2. Start the squirrel cage fans.
- 3. Introduce the fog as near as possible to the bottom of the false wall space containing the fans.
- 4. Operate the fans until the fog has settled.

NOTE: When treating small areas such as trailer trucks or railroad cars, it is recommended that low volume aerosol generators, such as a "Swing Fog," be used.

Application

Application of PIN NIP[®] should be made anytime after the curing period and before sprouting of potatoes occurs.

- 1. Apply at rates from 1 to 2 pounds active ingredient per 1,000 bushels [600 hundred weight (cwt)]. Treat according to volume of storage (see table below for conversion).
- 2. Use the lowest FORCED AIR recirculation through the pile. Check for uniform air distribution throughout the storage and adjust the airflow if necessary.
- 3. Keep storage closed during application. After application, initiate ventilation as described in the Entry Restriction.

1 cwt. = 1.67 bushels = 2.5 cubic feet; 1 bushel = 60 pounds = 1.5 cubic feet

Recommended Chlorpropham Rate

To calculate the rate needed use the following formula:

% of Standard Application Rate = (2 X T) + [(5 X M)-5]

Where: Standard Application Rate = 1 pound active ingredient/600 cwt. (60,000 lbs.)

T = Storage Temperature

M = Number of Months Storage Time

Example Calculation: (Potatoes stored at 45°F for six (6) months)

Required Rate = (2 X 45) + [(5 X 6) - 5] = 115%

Application Rate

When treating long-term storage potatoes, the Standard Application Rate (1 lb) can be raised to 2 pounds active ingredient/600 cwt. (60,000 lbs).

TIME	STORAGE TEMPERATURE					
MONTHS	40°F	45°F	50°F	55°F /1	60°F/1	
1	80%	90%	100%	110%	120%	
2	85%	95%	105%	115%	125%	
3	90%	100%	110%	120%	130%	
4	95%	105%	115%	125%	135%	
5	100%	110%	120%	130%	140%	
6	105%	115%	125%	135%	145%	
7	110%	120%	130%	140%	150%	
8	115%	125%	135%	145%	155%	
9	120%	130%	140%	150%	160%	
10	125%	135%	145%	155%	165%	

/1 - Rates for 55°F and 60°F are for processing potatoes only. Chart assumes treatment soon after suberization time.

Re-Treatment For Extended Storage

If the potatoes are held in storage longer than originally anticipated, the potatoes may be re-treated as necessary. However, using either the above chart or the rate formula, the re-treatment application must be no greater than the total amount required for the extended storage time *minus* the amount already applied.

For example, potatoes stored at 45°F were treated based on a two (2) month storage period. A decision was made to extend storage to five (5) months (three months in addition to the original 2 months). The total extended storage would require a total of 110% of the standard rate; the original treatment would have used 95% of the standard rate. In this case, re-treatment would require 15% (110%-95%) of the standard treatment.

The maximum application for *either* a single treatment *or* the total amount of chlorpropham applied via aerosol fog to potatoes destined for the fresh market is 145% of the label's 2 pound application rate.

The maximum application for *either* a single treatment *or* the total amount of chlorpropham applied via aerosol fog to potatoes destined for processing is 165% of the label's 2 pound application rate.

User Safety Recommendations

- Users should wash hands before eating, drinking, chewing gum, using tobacco or using the toilet.
- Users should remove clothing immediately if pesticide gets inside. Then wash thoroughly and put on clean clothing.
- Users should remove PPE immediately after handling this product. Wash the outside of gloves before removing. As soon as possible, wash thoroughly and change into clean clothing.

Storage and Disposal

Do not contaminate water, food, or feed by storage or disposal.

Pesticide Storage Keep container closed.

Pesticide Disposal


Pesticide wastes are toxic. Improper disposal of excess pesticide, spray mixture, or rinsate is a violation of Federal Law. If these wastes cannot be disposed of by use according to label instructions, contact your State Pesticide or Environmental Control Agency, or the Hazardous Waste representative at the nearest EPA Regional Office for guidance.


Container Disposal

Do not reuse as a container. Triple rinse (or equivalent). Then offer for recycling or reconditioning, or puncture and dispose of in a sanitary landfill, or by other procedures approved by state and local authorities.

Conditions of Sale

Pin/Nip, a division of 1,4GROUP, Inc. warrants that the product conforms to its chemical description and is reasonably fit for the purpose stated on the label when used in accordance with directions under normal conditions of use, but neither this warranty nor any other warranty of merchantability or fitness for a particular purpose, express or implied, extends to the use of this product contrary to label instructions, or under abnormal conditions or under conditions not reasonably foreseeable to manufacturer, and to the extent consistent with applicable law, buyer assumes the risk for any such use.





Q V V