

UNITED STATES ENVIRONMENTAL PROTECTION AGENCY WASHINGTON, DC 20460

OFFICE OF CHEMICAL SAFETY AND POLLUTION PREVENTION

May 24, 2016

Georgia Anastasiou Agent for Combat Insect Control System Combat Insect Control Systems c/o Lewis & Harrison, LLC 122 C Street, Suite 505 Washington, DC 20001

Subject: Notification per PRN 98-10 Label Notification – adding non-FIFRA language

Product Name: Combat Flik R

EPA Registration Number: 64240-67 Application Date: May 4, 2016 Decision Number: 517018

Dear Ms. Anastasiou:

The Agency is in receipt of your Application for Pesticide Notification under Pesticide Registration Notice (PRN) 98-10 for the above referenced product. The Registration Division (RD) has conducted a review of this request for its applicability under PRN 98-10 and finds that the action requested falls within the scope of PRN 98-10.

The label submitted with the application has been stamped "Notification" and will be placed in our records.

Should you wish to add/retain a reference to the company's website on your label, then please be aware that the website becomes labeling under the Federal Insecticide Fungicide and Rodenticide Act and is subject to review by the Agency. If the website is false or misleading, the product would be misbranded and unlawful to sell or distribute under FIFRA section 12(a)(1)(E). 40 CFR 156.10(a)(5) list examples of statements EPA may consider false or misleading. In addition, regardless of whether a website is referenced on your product's label, claims made on the website may not substantially differ from those claims approved through the registration process. Therefore, should the Agency find or if it is brought to our attention that a website contains false or misleading statements or claims substantially differing from the EPA approved registration, the website will be referred to the EPA's Office of Enforcement and Compliance.

If you have any questions, you may contact Letu Kassa at 709-347-0462 or via email at kassa.letu@epa.gov.

Sincerely,

Kable Bo Davis, Product Manager 3 Invertebrate and Vertebrate Branch 1 Registration Division (7505P) Office of Pesticide Programs

Page 1 of 13

Combat® Flik R

Previously Approved Alternate Brand Name:
[Combat Roach Killing Bait Strips]
[Combat Max Roach Killing Bait Strips]



Place holder for an illustration of the product – sample illustration on the left

NOTIFICATION

64240-67

The applicant has certified that no changes, other than those reported to the Agency have been made to the labeling. The Agency acknowledges this notification by letter dated:

05/24/2016

Place holder for an illustration of roaches – may be on front or back or side panels



USE ONLY IN AREAS INACCESSIBLE TO CHILDREN AND PETS KEEP OUT OF REACH OF CHILDREN

CAUTION:

See [side] [and][or] [back] [panel] [of pouch] for additional precautionary statements and directions

Contains: [6 [to] [-] 24] [10] [8] [5][4][3][2] [Gel] [Bait] [Strips,]

[Each Containing][:] [0.07 oz. (2.0 g) [to][-] 0.14 oz. (4.0 g)] [0.07 oz. (2.0 g)]

[TOTAL] NET WT[:]_____

EPA Reg. No: 64240-67 EPA Est. No.

[Manufactured for] [Distributed by] [&] © [year] Combat Insect Control Systems

[7201] [E. Henkel Way], Scottsdale, [AZ] [ARIZONA] 85255

MADE IN [USA][KOREA]

[The distinctive design and elements of this package are proprietary and owned by The Dial Corporation, A Henkel Company.]

[All trademarks and the distinctive design and elements of this package are proprietary to and owned by Henkel and its affiliates in the USA and elsewhere.]

[Combat® Information Helpline: 1-800-426-6228]

[Patent Pending] [Patent Number]

Combat Flik R EPA Reg. No. 64240-67 Master Label, May 4, 2016

Keep [gel] bait strips away from foods and food contact surfaces

PRECAUTIONARY STATEMENTS:

HAZARDS TO HUMANS AND DOMESTIC ANIMALS.

CAUTION: Harmful if absorbed through skin. Causes moderate eye irritation. Avoid contact with skin, eyes and clothing. Wash thoroughly with soap and water after handling and before eating, drinking, chewing gum, using tobacco, or using the toilet.

FIRST AID:

If on Skin or Clothing: Take off contaminated clothing. Rinse skin immediately with plenty of soap and water for 15 to 20 minutes. Call a poison control center or doctor for treatment advice.

If in Eyes: Hold eye open, rinse slowly and gently with water for 15 to 20 minutes. Remove contact lenses, if present, after the first 5 minutes, then continue rinsing eye. Call a poison control center or doctor for treatment advice. Have the product container or label with you when calling a poison control center or doctor or going for treatment.

PHYSICAL OR CHEMICAL HAZARDS: Do not use this product in or on electrical equipment due to the possibility of a shock hazard.

STORAGE AND DISPOSAL:

PESTICIDE STORAGE: Store in a cool, dry area out of reach of children.

CONTAINER HANDLING:

If empty: Nonrefillable container. Do not reuse or refill this container. Offer for recycling, if available. If recycling is not available, place in trash.

If partly filled: Call your local solid waste agency for disposal instructions. Never place unused product down any indoor or outdoor drain.

{Note to Reviewer: Per PR-Notice 2007-4, this product will receive a batch code. The batch code number will appear on each bait strip.}

For front or back or side panel:

[[Satisfaction guaranteed] [Guaranteed to work] or your money back[!]]

[EFFECTIVENESS GUARANTEED: COMBAT® [Insect Control Systems] stands behind this [insect killing system] [product] with a full [Satisfaction] Guarantee. Should you have any questions regarding COMBAT® [baits] [products], please call 1-800-426-6228.]

[For information, call the Combat® [Labs] [Information] Helpline at 1-800-426-6228.]

[[For questions or comments, please] call the Combat $^{\circ}$ [Labs] [Information] Helpline at 1-800-426-6228 [for information].

[[[The] [Paperboard in this] Carton [contains] [is made from] _____% Recycled fiber [minimum _____% post consumer content].] [PLEASE RECYCLE EMPTY CARTON]





Page 2 of 13

Page 3 of 13

[PRODUCT INFORMATION] [USE INFORMATION]

[[This product] [Combat Flik R or alternate brand name] provides fast control of roaches.] [[This product] [Combat Flik R or alternate brand name] is formulated to effectively control roaches.]

[[That's because] [This product] [Combat Flik R or alternate brand name] [has] [contains] Fipronil, [a [fast-acting] [fast-killing] active ingredient]][.] [[lts speed is] [That's] [[still] slow enough for [exposed] [foraging] [roaches] [the roaches you see] to return to the nest [where] [so] [that] [[roach] nestmates] [other roaches] [roaches in the nest] are [also] exposed to the insecticide [and] [so] [that] the entire nest is [killed] [destroyed] [through] [by] [the Domino Effect™].]

[[This is] [How] [This Product] [Combat Flik R or alternate brand name] Work[s]:]

- [•][1] [Roaches [visit] [find] the [gel] [bait][s] [strips] and [eat] [feed on] the [gel] bait]
- [•][1] [This product attracts [foraging] roaches [to the [insecticide] [gel] bait strip][s][.][and] [the] [Roaches] [feed on] [eat] [are exposed to] the [gel] [bait][s] [strips]]
- [•][2] [[Exposed] Roaches carry [the] [gel] [bait] [insecticide] back [on and in their bodies] to [the] [nest] [where] [so] [that] [[roach] nestmates] [other roaches] [roaches] [in the nest] are exposed to the insecticide [and] [so] [that] the entire nest is [killed] [destroyed]]

Combat Flik R EPA Reg. No. 64240-67 Master Label, May 4, 2016

Page 4 of 13

DIRECTIONS FOR USE:

It is a violation of federal law to use this product in a manner inconsistent with its labeling. Do not use for control of insects other than those listed on this label.

[[Combat Flik R or alternate brand name] [This product] may be used for the indoor and outdoor (adjacent to homes & structures) control of cockroaches in residential areas.]

For indoor and outdoor (adjacent to [the home][homes & structures]) use:

- [1.] Break [bait] strips apart. [See] [Illustration A] [Picture A] [Figure] [1][A]
- [2.] [To] place [a] [gel] [bait][s] [strip[s]] [securely] [in a chosen location] indoors or outdoors (adjacent to the home), peel off [protective] [covering][tape][film] [on the bottom of the strip] [marked] ["Remove to Adhere"]. [See] [Illustration B] [Picture B] [Figure] [2][B]
- [3.] [Stick][Adhere] [it] [the exposed side] [the strip] to [a] clean surface. [[The] [D][d]iagram[s] [above] [below] [at right] [at left] show[s] recommended placement locations.]

 [See] [Illustration C] [Picture C] [Figure] [3][C] [of] [for] [showing] [gel] [bait] strip before peeling off [covering] [tape] [film].
 - Discard [the] [covering] [tape] [film] in the trash.
 - Use all bait strips [at one time].
- [4.] To activate [a] [gel] [bait] strip [already stuck to a clean surface], peel off the [protective] [covering] [tape] [film] [on top of the strip] [marked] ["Peel Here"].
 - [See [Illustration C] [Picture C] [Figure [3][C]] [of] [for] [showing] [gel] [bait] strip ready to be activated.]
 - [See] [Illustration D] [Picture D] [Figure [4][D] [of] [for] [showing] [shows] [a] strip being activated.]
 - [Discard [the] [removed] [covering] [tape] [film] in the trash.]

[RESTRICTIONS]

Do not use in beehives.

Do not spray insecticide on or around [the] [bait][s] [strip][s][,] as sprays will contaminate [bait][s] [strip][s] and reduce effectiveness.

Replace [strips] after 3 months.

[Discard [used] [old] [replaced] strips [to be replaced] [by placing] in [the] trash.]

DIRECTIONS FOR USE (continued):

[Note to reviewer: Label may include alternate usage instructions outlined below instead of those listed above. The only difference is how the adhesive is placed on the strip.]

- [1.] Break [bait] strips apart. [See] [Illustration A] [Picture A] [Figure [1][A]]
- [2.] [To] place [a] [gel] bait[s] [strip[s]] [securely] [in a chosen location] indoors or outdoors (adjacent to the home), remove adhesive tab from pouch and adhere to [bottom of] strip [marked "Place Sticker Here"]. [See] [Illustration] [Picture] [Figure]_[2 alt] [B alt]. Peel off [protective] [covering][tape][film] [on the bottom of the strip] [marked] ["Remove to Adhere"]. [See] [Illustration] [Picture] [Figure [2] [B]
- [3.] [Stick][Adhere] [it] [the exposed side] [the strip] to [a] clean surface. [[The] [D][d]iagram[s] [above] [below] [at right] [at left] show[s] recommended placement locations.]

 [See] [Illustration] [Picture] [Figure] [3] [C] [of] [for] [showing] [gel] [bait] strip before peeling off [covering] [tape] [film].
 - Discard [the] [covering] [tape] [film] in the trash.
 - Use all bait strips [at one time].
- [4.] To activate [a] [gel] [bait] strip [already stuck to a clean surface], peel off the [protective] [covering] [tape] [film] [on top of the strip [marked] ["Peel Here"].
 - [See] [Illustration] [Picture] [Figure] [3] [C] [of] [for] [showing] [gel] [bait] strip ready to be activated.]
 - [See] [Illustration] [Picture] [Figure] [4] [D] [of] [for] [showing] [shows] [a] strip being activated.]
 - [Discard [the] [removed] [covering] [tape] [film] in the trash.]

Do not use in beehives.

[RESTRICTIONS]

Do not spray insecticide on or around [the] [bait][s] [strip][s][,] [as sprays will contaminate [bait][s] [strip][s] and reduce effectiveness].


Replace [strips] after 3 months.

[Discard [used] [old] [replaced] strips [to be replaced] [by placing] in [the] trash.]

[Do not interfere with [the] roaches or [the] [product] [gel] [bait][s] [strips] during use] [[Replace] [Place more] [gel] [bait][s] [strips] if roaches return]

Page 6 of 13

{Note: All photos below are optional. These or similar photos may be added to the directions for use.}



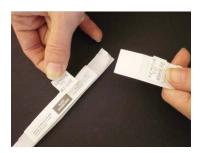
[Illustration] [Picture] [Figure] [1] [A]



[Illustration] [Picture] [Figure] [2] [B]



[Illustration] [Picture] [Figure] [3] [C]



[Illustration] [Picture] [Figure] [2 alt] [B alt]

Page 7 of 13

[Note to reviewer: Label may include these or similar graphic depictions of recommended placement locations.]

[Recommended [Bait] Strip Placement [Locations]:]











Example illustration of suggested bait strip placement sites.

Page 8 of 13

Optional claims for front or back or side panel of label

- 1. [Easy to use] [Easy-to-use]
- 2. Easy to apply [anywhere]
- 3. [Leaves] no [messy] [residue] [or] [messy clean up]
- 4. [There's] no [residue] [or] [mess to clean up]
- 5. Convenient
- 6. [Mess free] [Mess-free]
- 7. No mess
- 8. No [vapors][,] [fumes] [or] [mess]
- 9. [Kills] [Stops] [Eliminates] roaches [without] [messy] [residue] [and] [without insecticide] odors [and] [or] [fumes]
- 10. Works [without] [messy] [residue] [and] without [insecticide] odors [or fumes]
- 11. [This] [product is] [gel] [bait] [strip][s] [are] easy to use [and [has] [have] no insecticide odor]
- 12. No insecticide odor
- 13. [It's] [the] [clean][,] [easy] way to solve your [roach] problem
- 14. [Thin][,] [clear][,] adhesive strips
- 15. [COMBAT®] [Combat Flik R or alternate brand name] [killing] [gel] [bait] [strips] for roaches
- 16. [COMBAT®] [Combat Flik R or alternate brand name] [roach killing] [gel] [bait] [strips]
- 17. [COMBAT®] [Combat Flik R or alternate brand name] [roach killing] [gel] [bait][s] [strips] [aren't] [are not] [tape] [or] [glue] [or sticky] [traps] [that] roaches stick to
- 18. [Inconspicuous] [and] [Discreet] [and easy to apply [anywhere] [where] [roaches [are] [may be] [a problem] [found]]
- 19. [Roach] [insecticide] [Gel] [bait] [in] [convenient][,] [easy-to-use] [form] [strip][s]
- 20. [Roach killing] [gel] [bait] in [convenient][,] [easy-to-use] [form] [strip][s]
- 21. Goes where bait[s] [stations] [can't] [cannot]
- 22. COMBAT® [Combat Flik R or alternate brand name] [roach killing] [gel] [bait] [strips] go where bait stations can't
- 23. [The convenient] roach killing [bait] [gel] [form] [strip][s] [that] go[es] where bait stations can't
- 24. [Large] [and] [+] [Small] [Roach]es]
- 25. [For [Kills] [both] [Small and Large] Roaches]
- 26. Gain control of your roach problem
- 27. Food [&][and][+] water [formulation][formula] attracts roaches to the [insecticide] [gel] [bait] [strips]
- 28. What roaches are looking for
- 29. With fipronil
- 30. COMBAT®'s [potent] [roach killing] [insecticide] [gel] [bait][s] [strip][s] [with Fipronil]
- 31. Advanced [food] formula* * [versus][vs] the previous COMBAT® bait formula
- 32. COMBAT® *[Combat Flik R or alternate brand name]* has [a] [specific] [combination of] roach food attractants and a [fast] [fast-killing] [fast-acting] [active ingredient] [insecticide] [to create] [and is] [making it] [a highly effective tool] [in the fight against roaches] [to kill roaches] [to fight your roach problem]

Page 9 of 13

Optional claims for front or back or side panel of label - continued

- 33. The [insecticide] [gel] [bait] attracts roaches in search of food and water [to the bait] [to the strip]
- 34. [COMBAT®] [insecticide] [Bait][s] [gel] [strips] [contain][s] [food and water] [for roaches] [roaches seek] [but] do not spill
- 35. Fast killing formula
- 36. Visible results overnight
- 37. Fast control of [even large] roaches
- 38. Starts [working] [killing] [roaches] in hours
- 39. COMBAT® [Combat Flik R or alternate brand name] [roach killing] [gel] [bait] [strips] kill[s] roaches fast
- 40. Kills roaches continuously
- 41. Kills [roaches] non-stop
- 42. [Ongoing] [Non-stop] roach control
- 43. Keeps [killing [roaches]] [working] until [it's] [the bait is] gone
- 44. Long residual action [for up to 3 months]
- 45. Keeps [working] [killing roaches] [for] up to 3 months
- 46. Provides round the clock protection [for up to 3 months]
- 47. Kill roaches 24/7 [[for] up to 3 months]
- 48. Provides 24/7 [roach] protection [for up to 3 months]
- 49. Kills roaches while you sleep
- 50. Kills roaches for up to 3 months
- 51. [The] Domino EffectTM
- 52. [COMBAT®] [G[g]el] [bait][s] [strips] [Kill][s] [Get][s] [to] [the nest] [,] [the source of [the] [your] [roach] problem]
- 53. [COMBAT®] [G[g]el] [bait][s] [strips] Kill[s] [roaches] [in hard-to-reach] [and] [inaccessible] [areas] [places]
- 54. [COMBAT®] [G[g]el] [bait][s] [strips] [Kill][s] [Stop][s] [Eliminate][s] [Destroy][s] roaches where they [hide] [breed] [live] [nest]
- 55. [COMBAT®] [G[g]el] [bait][s] [strips] [Kill][s] [Stop][s] [Eliminate][s] [Destroy][s] roaches you don't see
- 56. [COMBAT®] [G[g]el] [bait][s] [strips] [Kill][s] [Stop][s] [Eliminate][s] [Destroy][s] roaches [where] you can't see them

Page 10 of 13

Optional claims for front or back or side panel of label - continued

- 57. [COMBAT®] [G[g]el] [bait][s] [strips] [Kill][s] [Stop][s] [Eliminate][s] [Destroy][s] roaches you see and [those] [ones] you don't [see]
- 58. [COMBAT®] [G[g]el] [bait][s] [strips] [Kill][s] [Stop][s] [Eliminate][s] [Destroy][s] [the roach] [roaches at the] source
- 59. [COMBAT®] [G[g]el] [bait][s] [strips] [Kill][s] [Stop][s] [Eliminate][s] [Destroy][s] roaches in the nest
- 60. [COMBAT®] [G[g]el] [bait][s] [strips] [Kills] [Stop][s] [Eliminate][s] [Destroy][s] the [roach] [entire] [nest
- 61. [COMBAT®] [G[g]el] [bait][s] [strips] Lets roaches [Kill] [Stop] [Eliminate] [Destroy] [other] roaches
- 62. Roaches [take] [share] [it] [COMBAT®] ['s ingredients] [the] [insecticide] [gel] [bait] [back to] [back at] [with] [in] the nest
- 63. Roaches share the [insecticide] [gel] [bait] [where they breed] [where they nest] [in the nest][,] [killing other roaches] [and] [destroying the nest]
- 64. Roaches share the [insecticide] [gel] [bait] [where they breed] [where they nest] [in the nest][,] [killing other roaches] [and] [destroying [the] [local] [your] [roach] population]
- 65. Roaches eat the [insecticide] [gel] [bait] and die in the nest
- 66. Roaches are attracted to the [insecticide] [bait] [gel] and take it back to their nest
- 67. Roaches ingest the [insecticide] [gel] [bait] and return to die in their nest
- 68. [Fast acting] formula [that] quickly kills roaches [in the nest]
- 69. Kills guickly and keeps on killing [roaches] [back at the nest]
- 70. Kills roaches [at their source] [in the nest]
- 71. As [The] [Domino Effect[™]] [insecticide] [bait] [gel] spreads through the roach population, [most] roaches are killed]
- 72. This product['s patented action formula] kills roaches
- 73. This product provides complete roach control
- 74. Kills roaches while you sleep
- 75. Kills roaches for 3 months
- 76. [Kills] [Stops] [Eliminates] [indoor and outdoor (adjacent to the home)] roaches
- 77. [Kills] [Stops] large roaches outdoors (adjacent to the home) before they come indoors [so that they don't] [and] [invade your home]
- 78. [Indoor and] Outdoor (adjacent to the home) [roach] control
- 79. [Ideal for] use with COMBAT® [another Combat product name]

Page 11 of 13


Optional claims for front or back or side panel of label - continued

- 80. [COMBAT®] [G[g]el] [bait] [strips] [are] [ideal for] use [in combination] with [other] COMBAT® roach bait [station][s] products [for maximum control]
- 81. [COMBAT®] [G[g]el] [bait] [strips] [are] [ideal for] use [in combination] with [other] COMBAT® roach gel[s] [products] [in syringe form] [for maximum control]
- 82. [Ideal for] use [in combination] with other COMBAT® roach [bait][s] [products] [for maximum control]
- 83. Kills fast [!]
- 84. Works fast [!]
- 85. Leaves no mess [!]
- 86. Kills the [entire] nest [!]
- 87. Discreet design
- 88. Starts working as soon as roaches feed on bait
- 89. Starts killing overnight
- 90. Kills quickly [and keeps on killing] [[for] up to 3 months]
- 91. [Kills] [Starts Killing] in hours up to 3 months
- 92. Kills non-stop [for] [up to 3 months]
- 93. Kills fast up to 3 months
- 94. Kills in hours, [Non-stop] [for] up to 3 months
- 95. [Fast Acting] [and] [effective] killing [[for] up to 3 months]
- 96. Kills [with][in] 24 hours [and [for] [Lasts] up to 3 months]
- 97. Kill the ones you see and the ones you don't [see]
- 98. Kill[s] [the] [entire] nest
- 99. [Your] Secret weapon [against roaches]

Optional Claims







Value claims below are only for packs with net contents greater than 6 baits but not to exceed 24:

- Bonus Pack
- Value Pack [– More Baits]
- [x][More]^{††} [Free] [Bonus] Baits^{††} [With Purchase]
- [x%] More^{††} [Free] [Bonus] Bait(s)^{††} [With Purchase]
- More Baits Better Value^{††}
- Value Pack More Baits^{††}

Page 12 of 13

Combat Flik R EPA Reg. No. 64240-67 Master Label, May 4, 2016

- Better Value^{††}
- More Baits^{††}
- [x] [x [Bait]] {[x%] More^{††} [With Purchase]
- [x%] for free^{††} [With Purchase]
- [X][Extra] [Free] [Bonus] [Bait(s)]^{††} [With Purchase] ^{††} [for free]
- More Baits [– Better Value]
- Value Size [– More Baits]
- SUPER VALUE
- INSTITUTIONAL SIZE
- ECONOMY SIZE
- ECONOMY PACK
- GREAT VALUE [X] number [more] [extra] bait stations]
- Double Pack

For smaller Strip Count:

- Trial Size
- Prevention Pack
- Value Size
- For [small] [minor][roach] infestations only
- [Roach][Strip]Trial Pack
- [Use] [For][on][a][small] [minor][roach][colony][nest][use]
- New [size][count]
- Recommended for [small homes] [or] [apartments]
- Perfect for apartments [with a minor [small] [roach] infestation]
- Perfect for [a] small[er] home[s] [with a minor [small][roach] infestation]
- Recommended for small [minor] [roach] infestations
- Use all strips [, recommend for small infestations,] larger infestations may require more [bait strips] [than one pouch].
- Moderate [or severe] roach problems may require 2 pouches [or more].
- Number of bait strips needed varies depending on the size of the infestation.

^{††}vs. [standard] [x] [count][ct.][package][pkg.][of this product]

Adhesive Claims:

- [New] [Improved] [More] adhesive [strength][**]
- [Better] [Improved] [More] adhesion power[**]
- [Now] [3x] [longer] [more] [adhesive][**]

{Note: This footnote applies to all ** above.}

[**vs. previous adhesive]

Bait Strip Unit Label for Combat® Flik R



TOP VIEW - AS IT APPEARS BEFORE STRIPS ARE BROKEN APART

Text below is what will appear on strip.

Combat brand logo {as it appears in the photo or similar graphics} Peel Here



BOTTOM VIEW - AS IT APPEARS BEFORE adhesive is removed

Text below is what will appear on strip. Batch code will be added to the label or to the bait strip. KEEP OUT OF REACH OF CHILDREN.

CAUTION: See [Outer Carton] [Pouch] for Complete Directions & Precautions

Remove to Adhere

EPA Reg. No. 64240-67

EPA Est. No.

ACTIVE INGREDIENT: Fipronil 0.01%



TOP VIEW - AS IT APPEARS AFTER PLACEMENT BUT NOT YET ACTIVATED

Combat logo {as it appears in the photo or similar graphics}



TOP VIEW - AS IT APPEARS AFTER PLACEMENT AND ACTIVATION