64240-67

06/21/2012





UNITED STATES ENVIRONMENTAL PROTECTION AGENCY WASHINGTON D C 20460

OFFICE OF CHEMICAL SAFETY AND POLLUTION PREVENTION

Christina M Swick Agent for Combat Insect Control Systems c/o Lewis and Harrison LLC 122 C Street NW Suite 740 Washington DC 20001 NOTIFICATION
JUN 2 1 2012

Subject Applie

Application for Pesticide Notification EPA Registration Number 64240 67 Date of Submission May 11 2012

Dear Registrant

The Agency is in receipt of your Application for Pesticide Notification under Pesticide Registration (PRN) 98 10 dated May 11 2012 for the abovementioned product The Registration Division (RD) has conducted a review of this request for its applicability under PRN 98 10 and finds that the actions requested fall within the scope of PRN 98 10 The label submitted with the application has been stamped Notification and will be placed in our records

If you have any questions regarding this letter please contact Clayton Myers at (703) 347 8874 or via email at myers clayton@epa gov

Sincerely

- و

Richard Gebken Product Manager Insecticide Branch

Registration Division (7505P)

Enclosures Copy of Label Stamped Notification



k.	((~	
ase read instructions on reverse before	ore completing form		Form Approv	ed OMB No 2070	0 0060 Approval expires 05 31 98	
O EDA	United States		☐ Regist	ration	OPP Identifier Number	
EPA Env	ronmental Protectio	n Agency				
	Washington DC 204	•		ament		
	Application	on for Pe	sticide Sectio	n l		
Company/Product Number		I	roduct Manager		3 Proposed Classification	
54240 67			Gebken		None Restricted	
Company/Product (Name)		PM#				
Combat Flik R	oludo ZID Codo)	10	14 15		1 5155 4 6 4 6 4 6 4 6 6	
Name and Address of Applicant (<i>Include ZIP Code</i>)		6 Expedited Review In accordance with FIFRA Section 3(c)(3)				
19001 N Scottsdale Rd		(b)(l) my product is similar or identical in composition and labeling				
Scottsdale AZ 85255		to				
NOTE PLEASE SEND ALL CORR	ESPONDENCE TO	EPA R	eg No			
CONTACT POINT LISTED BEL		Dan dan	4 MI			
Check if this is a new ac	ddress	Produc	t Name		<u>"</u>	
		Section	on II			
Amendment Explain below			Final printed la	hels in response to	Agency letter dated	
Resubmission in response to Agency letter dated			Final printed labels in response to Agency letter dated Me Too Application			
Notification Explain below			Other Explain			
Explanation Use additional	nage(s) if necessary	(For Section				
Explanation 000 additional	NOTIFICATION IN				ኒ 1በ	
			ver letter for de		7.10	
other changes have been made to th willfully make any false statement to product may be in viola		t if this notific e subject to en	ation is not consistent w forcement action and pe	oth the terms 6 PR N	Noti e 95 2 and 40 CFR 152 46 this	
		Sectio	n – III			
1 Material This Product Will Be Pag						
Child Resistant Packaging	Unit Packaging		Water Soluble Pac	kaging	2 Type of Container	
Yes	☐ Yes		∐ Yes		Metal	
∐ No	NoIf Yes	No per	No If Yes	No per	Plastic	
***		container	Package wgt	container	Glass	
*Certification must					Paper	
be submitted				ļ <u>.</u>	Other (Specify)	
3 Location of Net Contents Informat	` '	etail Containe	er		of Label Directions	
Label Container		On Lal				
C. Managara Maran I ali I a Affirmati	to Doods at 1		D 045	On label	ing accompanying product	
6 Manner in Which Label is Affixed	to Product Lithogra	•	Other	11000		
	Stencile	•				
		Sectio	n – IV			
1 Contact Point (Complete items di	rectly below for identification	of individual	to be contacted if nec	cessary to process	s this application)	
Name Christina M Swick Lewis & Harrison Title Telephone No (Include Area C					Telephone No (Include Area Code)	
LLC 122 C St NW #740 Washi	1 4	gent for Co	mbat Insect Conti	ol Systems	202 393 3903 ext 16	
Certification					6 Date Application	
1 colding that the electricities I have the decimal the and all all all all all all all all all al					Received	
acknowledge that any knowingly fals under applicable law	se or misleading statement n	iay be punisi	lable by fine or impriso	omnent of both	(Stamped)	
					_i	

Agent for Combat Insect Control Systems

May 11 2012

5 Date

Christina M Swick Lewis & Harrison LLC

2 Signature



122 C Street N W Suite 740 Washington D C 20001

telephone 202 393 3903 fax 202 393 3906

Consultants in Government Affairs

May 11 2012

HAND DELIVERED

Document Processing Desk [NOTIF]
Office of Pesticide Programs (7504P)
U S Environmental Protection Agency
Room S 4900 One Potomac Yard
2777 South Crystal Drive
Arlington VA 22202 4501

ATTENTION

Richard Gebken

Product Manager, Team 10

SUBJECT

Combat Insect Control Systems

Combat® Flik R (EPA Reg No 64240 67)

Notification per PR Notice 98 10

Dear Mr Gebken

On behalf of Combat Insect Control Systems I am submitting a notification in accordance with PR Notice 98 10 for the product Combat® Flik R (EPA Reg No 64240 67) The purpose of this notification is as follows

- Add the previously approved Alternate Brand Name Combat Roach Killing Bait Strips
- Add a batch code to the bait strip
- Propose minor language revisions including the optional marketing claim. New Please note that while this product has been registered since 2010 it has not been sold on the market and Combat intends to use the New claim for a period of 6 months only

Enclosed please find the following documents in support of this submission

- A) Application for Pesticide Notification
- B) One (1) copy of the label with changes highlighted and
- C) (1) copies of the revised label

If you have any questions about this submission please call me at 202 393 3903 ext 16 or e mail me at cswick@lewisharrison.com

Sincerely

Christina M Swick

Agent for

Combat Insect Control Systems

Christina M Lunck

4/15

Combat® Flik R

(Alternate Brand Name - Combat Roach Killing Bait Strips)

Place holder for an illustration of the product

Place holder for an illustration of small and/or large roaches - may be on front or back or side panels

USE ONLY IN AREAS INACCESSABLE TO CHILDREN AND PETS KEEP OUT OF REACH OF CHILDREN

CAUTION:

See [side] [and][or] [back] [panel] [of pouch] for additional precautionary statements and directions

ACTIVE INGREDIENT: Fipronil	0.01%
OTHER INGREDIENTS:	
TOTAL	100.00%
[†] CAS No. 120068-37-3	

NOTIFICATION
JUN 2 1 2012

Contains: 6 [to] [-] 24 [Gel] [Bait] [Strips,]

[Each Containing][:] [0.07 oz. (2.0 g) [to][-] 0.14 oz. (4.0 g)] [TOTAL] NET WT[:] 0.42 oz (12.0 g) [to][-] 3.39 oz (96.0 g)

EPA Reg. No:	64240-67
EPA Est. No.	

[Manufactured for] [Distributed by] & ©[2012] [2013] [2014] Combat Insect Control Systems [19001] [N. Scottsdale Rd.], Scottsdale, [AZ] [ARIZONA] 85255

MADE IN [USA][KOREA]

Note Bold Italicized text is information for the reader and is not part of the label [Bracketed information is optional text]

Combat Flik R EPA Reg No 64240-67 Master Label Amended 5 11 12 Page 2 of 12

PRECAUTIONARY STATEMENTS

HAZARDS TO HUMANS AND DOMESTIC ANIMALS

CAUTION Keep [gel] bait strips away from foods and food contact surfaces Harmful if absorbed through skin Causes moderate eye irritation. Avoid contact with skin eyes and clothing. Wash thoroughly with soap and water after handling and before eating drinking chewing gum or using tobacco.

FIRST AID

If on Skin or Clothing Take off contaminated clothing Rinse skin immediately with plenty of soap and water for 15 to 20 minutes Call a poison control center or doctor for treatment advice

If in Eyes Hold eye open rinse slowly and gently with water for 15 to 20 minutes Remove contact lenses if present after the first 5 minutes then continue rinsing eye. Call a poison control center or doctor for treatment advice. Have the product container or label with you when calling a poison control center or doctor or going for treatment.

PHYSICAL OR CHEMICAL HAZARDS Do not use this product in or on electrical equipment due to the possibility of a shock hazard

STORAGE AND DISPOSAL Do not contaminate water food or feed by storage or disposal STORAGE Store in a cool dry area out of reach of children DISPOSAL

If empty Nonrefillable container Do not reuse or refill this container Offer for recycling if available If recycling is not available place in trash

If partly filled Call your local solid waste agency for disposal instructions Never place unused product down any indoor or outdoor drain

{Note to Reviewer Per PR Notice 2007-4 this product will receive a batch code The batch code number will appear on each bait strip}

For front or back or side panel

[Satisfaction guaranteed] [Guaranteed to work] [or your money back][1]

[EFFECTIVENESS GUARANTEED COMBAT® [Insect Control Systems] stands behind this [insect killing system] [product] with a full [Satisfaction] Guarantee Should you have any questions regarding COMBAT® [baits] [products] please call 1 800 426 6228]

[For information call the Combat[®] [Labs] [Information] Helpline at 1 800 426 6228] [For questions or comments please call the Combat[®] [Labs] [Information] Helpline at 1 800 426 6228 [for information]

[[The] [Paperboard in this] Carton [contains] [is made from] ______% Recycled fiber [minimum _______% post consumer content]] [PLEASE RECYCLE EMPTY CARTON]



Note Bold Italicized text is information for the reader and is not part of the label
[Bracketed information is optional text]

Combat Flik R EPA Reg No 64240-67 Master Label Amended 5 11 12 Page 3 of 12

DIRECTIONS FOR USE

It is a violation of federal law to use this product in a manner inconsistent with its labeling Do not use for control of insects other than those listed on this label

[[Combat Flik R] [This product] may be used for the indoor and outdoor (adjacent to homes & structures) control of cockroaches in residential areas]

[GENERAL INFORMATION]

[[This product] [Combat Flik R] provides fast control of roaches]

[[This product] [Combat Flik R] is formulated to effectively control roaches]

[[That s because] [This product] [Combat Flik R] [has] [contains] Fipronil [a [fast acting] [fast killing] active ingredient]][] [[Its speed is] [That s] [[still] slow enough for [exposed] [foraging] [roaches] [the roaches you see] to return to the nest [where] [so] [that] [[roach] nestmates] [other roaches] [roaches in the nest] are [also] exposed to the insecticide [and] [so] [that] the entire nest is [killed] [destroyed] [through] [by] [the Domino EffectTM]]

[[This is] [How] [This Product] [Combat Flik R] Works]

- [•][1] [Roaches [visit] [find] the [gel] [bait][s] [strips] and [eat] [feed on] the [gel] bait]
- [•][1] [This product attracts [foraging] roaches [to the [insecticide] [gel] bait strip][s][][and] [the] [Roaches] [feed on] [eat] [are exposed to] the [gel] [bait][s] [strips]]
- [•][2] [[Exposed] Roaches carry [the] [gel] [bait] [insecticide] back [on and in their bodies] to [the] [nest] [where] [so] [that] [[roach] nestmates] [other roaches] [roaches in the nest] are exposed to the insecticide [and] [so] [that] the entire nest is [killed] [destroyed]]
- [] [Do not interfere with [the] roaches or [the] [product] [gel] [bait][s] [strips] during use]
- [] [[Replace] [Place more] [gel] [bait][s] [strips] if roaches return]
- [♠] [Do not use sprays on or around [the] [product] [gel] [bait][s] [strips] [placements]]
- [•] [Do not use strong cleaners around [the] [product] [gel] [bait][s] [strips] [placements]]
- [\[\] [Do not use sprays or strong cleaners on or around [the] [product] [gel] [bait][s] [strips] [placements]]
- [•] [Place [the] [product] [gel] [bait][s] [strips] out of reach of children and pets]

Note Bold Italicized text is information for the reader and is not part of the label [Bracketed information is optional text]

Combat Flik R EPA Reg No 64240-67 Master Label Amended 5 11 12 Page 4 of 12

DIRECTIONS FOR USE (continued)

For indoor and outdoor (adjacent to [the home][homes & structures]) use

- [1] Break [bait] strips apart [See] [Illustration A] [Picture A] [Figure [1][A]]
- [2] [To] place [a] [gel] bait[s] [strip[s]] [securely] [in a chosen location] indoors or outdoors (adjacent to the home) peel off [protective] [covering][tape][film] [on the bottom of the strip] [marked]

 [Remove to Adhere] [See] [Illustration B] [Picture B] [Figure [2][B]]
- [3] [Stick][Adhere] [it] [the exposed side] [the strip] to [a] clean surface [[The] [D][d]iagram[s] [above] [below] [at right] [at left] show[s] recommended placement locations]

 [See [Illustration C] [Picture C] [Figure [3][C]] [of] [for] [showing] [gel] [bait] strip before peeling off [covering] [tape] [film]

Discard [the] [covering] [tape] [film] in the trash

Use all bait strips [at one time]

[4] To activate [a] [gel] [bait] strip [already stuck to a clean surface] peel off the [protective] [covering] [tape] [film] [on top of the strip] [marked] [Peel Here]

[See [Illustration C] [Picture C] [Figure [3][C]] [of] [for] [showing] [gel] [bait] strip ready to be activated]

[See [Illustration D] [Picture D] [Figure [4][D]] [of] [for] [showing] [shows] [a] strip being activated]

[Discard [the] [removed] [covering] [tape] [film] in the trash]

Do not use in beehives

[TIPS]

[Do not spray insecticide on or around [the] [bait][s] [strip][s][] as sprays will contaminate [bait][s] [strip][s] and reduce effectiveness]

Replace [strips] after 3 months

[Discard [used] [old] [replaced] strips [to be replaced] [by placing] in [the] trash]

[Note to reviewer Label may include alternate usage instructions outlined below instead of those listed above The only difference is how the adhesive is placed on the strip]

- [1] Break [bait] strips apart [See] [Illustration A] [Picture A] [Figure [1][A]]
- [2] [To] place [a] [gel] bait[s] [strip[s]] [securely] [in a chosen location] indoors or outdoors (adjacent to the home) remove adhesive tab from pouch and adhere to [bottom of] strip [marked Place

 Sticker Here] [See] [Illustration B alt] [Picture B alt] [Figure [2 alt][B alt]] Peel off [protective] [covering][tape][film] [on the bottom of the strip] [marked] [Remove to Adhere] [See]

 [Illustration B] [Picture B] [Figure [2][B]]
- [3] [Stick][Adhere] [it] [the exposed side] [the strip] to [a] clean surface [[The] [D][d]iagram[s] [above] [below] [at right] [at left] show's] recommended placement locations.]

[See [Illustration C] [Picture C [ligure [3][C]] [of] [for] [showing] [gel] [bait] strip before peeling off [covering] [tape] [film]

Note Bold Italicized text is information for the reader and is not part of the label [Bracketed information is optional text] Combat Flik R EPA Reg No 64240-67 Master Label Amended 5 11 12 Page 5 of 12

Discard [the] [covering] [tape] [film] in the trash

Use all bait strips [at one time]

[4] To activate [a] [gel] [bait] strip [already stuck to a clean surface] peel off the [protective] [covering] [tape] [film] [on top of the strip [marked] [Peel Here]

[See [Illustration C] [Picture C] [Figure [3][C]] [of] [for] [showing] [gel] [bait] strip ready to be activated]

[See [Illustration D] [Picture D] [Figure [4][D]] [of] [for] [showing] [shows] [a] strip being activated]

[Discard [the] [removed] [covering] [tape] [film] in the trash]

Do not use in beehives


[TIPS]


[Do not spray insecticide on or around [the] [bait][s] [strip][s][] as sprays will contaminate [bait][s] [strip][s] and reduce effectiveness]

Replace [strips] after 3 months

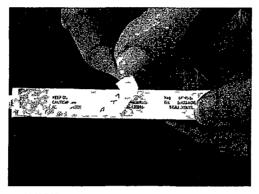
[Discard [used] [old] [replaced] strips [to be replaced] [by placing] in [the] trash]

DIRECTIONS FOR USE (continued)






[Illustration A] [Picture A] [Figure [1][A]]




[Illustration B] [Picture B] [Figure [2][B]]




[Illustration C] [Picture C] [Figure [3][C]]





[Illustration D] [Picture D] [Figure [4][D]]



[Illustration B alt] [Picture B alt] [Figure [2 alt][B alt]]

[Note to reviewer Label may include graphic depictions of recommended placement locations]







Example illustration of suggested bait strip placement sites

Note Bold Italicized text is information for the reader and is not part of the label [Bracketed information is optional text.]

Combat Flik R EPA Reg No 64240 67 Master Label Amended 5 11 12 Page 8 of 12

Optional claims for front or back or side panel of label

- 1 [Easy to use] [Easy to use]
- 2 Easy to apply [anywhere]
- 3 [Leaves] no [messy] [residue] [or] [messy clean up]
- 4 [There s] no [residue] [or] [mess to clean up]
- 5 Convenient
- 6 [Mess free] [Mess free]
- 7 No mess
- 8 No [vapors][] [fumes] [or] [mess]
- 9 [Kills] [Stops] [Eliminates] roaches [without] [messy] [residue] [and] [without insecticide] odors [and] [or] [fumes]
- 10 Works [without] [messy] [residue] [and] without [insecticide] odors [or fumes]
- 11 [This] [product is] [gel] [bait] [strip][s] [are] easy to use [and [has] [have] no insecticide odor]
- 12 No insecticide odor
- 13 [It s] [the] [clean] [] [easy] way to solve your [roach] problem
- 14 [Thin][] [clear][] adhesive strips
- 15 COMBAT® [Combat Flik R] [killing] [gel] [bait] [strips] for roaches
- 16 COMBAT® [Combat Flik R] [roach killing] [gel] [bait] [strips]
- 17 COMBAT® [Combat Flik R] [roach killing] [gel] [bait][s] [strips] [aren t] [are not] [tape] [or] [glue] [or sticky] [traps] [that] roaches stick to
- 18 [Inconspicuous] [and] [Discreet] [and easy to apply [anywhere] [where] [roaches [are] [may be] [a problem] [found]]
- 19 [Roach] [insecticide] [Gel] [bait] [in] [convenient][] [easy to use] [form] [strip][s]
- 20 [Roach killing] [gel] [bait] in [convenient][] [easy to use] [form] [strip][s]
- 21 Goes where bait[s] [stations] [can t] [cannot]
- 22 COMBAT® [Combat Flik R] [roach killing] [gel] [bait] [strips] go where bait stations can t
- 23 [The convenient] roach killing [bait] [gel] [form] [strip][s] [that] go[es] where bait stations can t
- 24 [Small Roach] [Large Roach] [ROACH]
- 25 [For [Kills] [both] [Small and Large] Roaches]
- 26 Gain control of your roach problem
- 27 Food [&l[and][+] water [formulation][formula] attracts roaches to the [insecticide] [gel] [bait] [strips]
- 28 What roaches are looking for
- 29 With fipronil
- 30 COMBAT® s [potent] [roach killing] [insecticide] [gel] [bait][s] [strip][s] [with Fipronil]
- 31 Advanced [food] formula* * [versus][vs] the previous COMBAT® bait formula
- 32 COMBAT® [Combat Flik R] has [a] [specific] [combination of] roach food attractants and a [fast] [fast killing] [fast acting] [active ingredient] [insecticide] [to create] [and is] [making it] [a highly effective tool] [in the fight against roaches] [to kill roaches] [to fight your roach problem]
- 33 The [insecticide] [gel] [bait] attracts roaches in search of food and water [to the bait] [to the strip]
- 34 [COMBAT®] [insecticide] [Bait][s] [gel] [strips] [contain][s] [food and water] [for roaches] [roaches seek] [but] do not spill
- 35 Fast killing formula
- 36 Visible results overnight
- 37 Fast control of [even large] roaches
- 38 Starts [working] [killing] [roaches] in hours
- 39 COMBAT® [Combat Flik R] [roach killing] [gel] [bait] [strips] kill[s] roaches fast

Combat Flik R EPA Reg No 64240 67 Master Label Amended 5 11 12 Page 9 of 12

Optional claims for front or back or side panel of label

- 40 Kills roaches continuously
- 41 Kılls [roaches] non stop
- 42 [Ongoing] [Non stop] roach control
- 43 Keeps [killing [roaches]] [working] until [it s] [the bait is] gone
- 44 Long residual action [for up to 3 months]
- 45 Keeps [working] [killing roaches] [for] up to 3 months
- 46 Provides round the clock protection [for up to 3 months]
- 47 Kill roaches 24/7 [for up to 3 months]
- 48 Provides 24/7 [roach] protection [for up to 3 months]
- 49 Kılls roaches while you sleep
- 50 Kills roaches for up to 3 months
- 51 [The] Domino EffectTM
- 52 [COMBAT®] [G[g]el] [bait][s] [strips] [Kill][s] [Get][s] [to] [the nest] [] [the source of [the] [your] [roach] problem]
- 53 [COMBAT®] [G[g]el] [bait][s] [strips] Kill[s] [roaches] [in hard to reach] [and] [inaccessible] [areas] [places]
- 54 [COMBAT®] [G[g]el] [bait][s] [strips] [Kill][s] [Stop][s] [Eliminate][s] [Destroy][s] roaches where they [hide] [breed] [live] [nest]
- 55 [COMBAT®] [G[g]el] [bait][s] [strips] [Kill][s] [Stop][s] [Eliminate][s] [Destroy][s] roaches you don t see
- 56 [COMBAT®] [G[g]el] [bait][s] [strips] [Kill][s] [Stop][s] [Eliminate][s] [Destroy][s] roaches [where] you can t see them
- 57 [COMBAT®] [G[g]el] [baɪt][s] [strɪps] [Kɪll][s] [Stop][s] [Eliminate][s] [Destroy][s] roaches you see and [those] [ones] you don t [see]
- 58 [COMBAT®] [G[g]el] [baɪt][s] [strips] [Kill][s] [Stop][s] [Eliminate][s] [Destroy][s] [the roach] [roaches at the] source
- 59 [COMBAT®] [G[g]el] [bait][s] [strips] [Kill][s] [Stop][s] [Eliminate][s] [Destroy][s] roaches in the
- 60 [COMBAT®] [G[g]el] [bait][s] [strips] [Kills] [Stop][s] [Eliminate][s] [Destroy][s] the roach nest
- 61 [COMBAT®] [G[g]el] [bait][s] [strips] Lets roaches [Kill] [Stop] [Eliminate] [Destroy] [other] roaches
- 62 Roaches [take] [share] [it] [COMBAT®] [s ingredients] [the] [insecticide] [gel] [bait] [back to] [back at] [with] [in] the nest
- Roaches share the [insecticide] [gel] [bait] [where they breed] [where they nest] [in the nest][] [killing other roaches] [and] [destroying the nest]
- Roaches share the [insecticide] [gel] [bait] [where they breed] [where they nest] [in the nest][] [killing other roaches] [and] [destroying [the] [local] [your] [roach] population]
- 65 Roaches eat the [insecticide] [gel] [bait] and die in the nest
- 66 Roaches are attracted to the [insecticide] [bait] [gel] and take it back to their nest
- 67 Roaches ingest the [insecticide] [gel] [bait] and return to die in their nest
- 68 [Fast acting] formula [that] quickly kills roaches [in the nest]
- 69 Kills quickly and keeps on killing [roaches] [back at the nest]
- 70 Kills roaches [at their source] [in the nest]
- 71 Prevents roach reproduction
- 72 As [The] [Domino EffectTM] [insecticide] [bait] [gel] spreads through the roach population [most] roaches are killed [and [still] others lose their ability to reproduce]

Note Bold Italicized text is information for the reader and is not part of the label
[Bracketed information is optional text]

Combat Flik R EPA Reg No 64240-67 Master Label Amended 5 11 12 Page 10 of 12

Optional claims for front or back or side panel of label

- 73 This product[s patented action formula] kills roaches
- 74 This product provides complete roach control
- 75 This product disrupts the reproductive cycle of roaches
- 76 Kills roaches while you sleep
- 77 Kills roaches for 3 months
- 78 [Kills] [Stops] [Eliminates] [indoor and outdoor (adjacent to the home)] roaches
- 79 [Kills] [Stops] large roaches outdoors (adjacent to the home) before they come indoors [so that they don t] [and] [invade your home]
- 80 [Indoor and] Outdoor (adjacent to the home) [roach] control
- 81 [Ideal for] use with COMBAT® [another Combat product name]
- 82 [COMBAT®] [G[g]el] [bait] [strips] [are] [ideal for] use [in combination] with [other] COMBAT® roach bait [station][s] products [for maximum control]
- 83 [COMBAT®] [G[g]el] [bait] [strips] [are] [ideal for] use [in combination] with [other] COMBAT® roach gel[s] [products] [in syringe form] [for maximum control]
- 84 [Ideal for] use [in combination] with other COMBAT® roach [bait][s] [products] [for maximum control]
- 85 New [1]
- 86 Kills fast [1]
- 87 Works fast [1]

Value claims


Value claims below are only for packs with net contents greater than 6 baits but not to exceed 24

- Bonus Pack
- Value Pack
- [x][More]^{††} [Free] [Bonus] Baits^{††} [With Purchase]
- [x%] More^{††} [Free] [Bonus] Batt(s)^{††} [With Purchase]
- More Baits Better Value^{††}
- Value Pack More Baits^{††}
- Better Value^{††}
- More Baits^{††}


^{††}vs [standard] [x] [count][ct][package][pkg][of this product]

BAIT STRIP UNIT LABEL

Combat® Flik R



TOP VIEW - AS IT APPEARS BEFORE STRIPS ARE BROKEN APART
Text below is what will appear on strip
Combat brand logo
Peel Here



BOTTOM VIEW – AS IT APPEARS BEFORE adhesive is removed

Text below is what will appear on strip Batch code will be added to this label


KEEP OUT OF REACH OF CHILDREN CAUTION See Outer Carton for Complete Directions & Precautions
Remove to Adhere (before removed)
EPA Reg No 64240 67
EPA Est No 85632 KOR 001
ACTIVE INGREDIENT Fipronil 0 01%

Ċ

15/15

Note Bold Italicized text is information for the reader and is not part of the label
[Bracketed information is optional text]

Combat Flik R EPA Reg No 64240-67 Master Label Amended 5 11 12 Page 12 of 12



TOP VIEW - AS IT APPEARS AFTER PLACEMENT BUT NOT YET ACTIVATED Combat logo



TOP VIEW - AS IT APPEARS AFTER PLACEMENT AND ACTIVATION