11/25/2013



64240-45

#### UNITED STATES ENVIRONMENTAL PROTECTION AGENCY WASHINGTON, D.C. 20460

OFFICE OF CHEMICAL SAFETY AND POLLUTION PREVENTION 19

NOV 2 5 2013

Ms. Georgia Anastasiou Agent for Combat Insect Systems Lewis & Harrison 122 C Street, N.W. Suite 740 Washington, DC 20001

Subject: Label Notification(s) for Pesticide Registration Notice 98-10

Dear Ms. Anastasiou:

The Agency is in receipt of your Application(s) for Pesticide Notification under Pesticide Registration Notice (PRN) 98-10 dated October 25, 2013 for the following product(s):

Combat Defense System Brand Alte Max Roach Killing Gel

Alternate Brand Name

The Registration Division (RD) has conducted a review of this request for applicability under PR Notice 98-10 and finds that the label change(s) requested falls within the scope of PRN 98-10. The label has been date-stamped "Notification" and will be placed in our records.

Combat<sup>®</sup> Quick Kill Roach EP Killing Gel

EPA Reg. No. 64240-45

If you have any questions, please contact Linda A. DeLuise at 703-305-5428.

Sincerely,

Richard J. Gebken Product Manager Insecticide Branch Registration Division (7504P)

·	ı				i	2/	
Please read instructions on reverse be	fore completi	ng form.		Form Appr	oved, OMB No. 2070	0-0060, Approval expires 05-31-98	
			s		stration	OPP Identifier Numbe	
EPA Environmental Protectio			tion Agency		ndment		
Washington, DC 204							
				Othe			
4. On an and the state of the s		Applica		sticide - Secti	ion I		
1. Company/Product Number 64240-45				2. EPA Product Manager Richard Gebken		3. Proposed Classification	
4. Company/Product (Name)			PM#		None _ Restricte		
Combat Quick Kill Roach Killing Gel			10				
5. Name and Address of Applicant (Include ZIP Code)			6. Expe	dited Review.	ith FIFRA Section 3(c)(3)		
Combat Insect Control Systems c/o Lewis & Harrison, LLC				(b)(I), my product is similar or identical in composition and labeling to:			
c/o Lewis & Harrison, LLC 122 C Street, Suite 505							
Washington, DC 20001				EPA Reg. No NOV 2 5 2013 Product Name Index the Lederal Insecticide,			
Check if this is a new address			Produc	t Name	Ender the Lederal In	secticide,	
			Sectio	on - II	as amended, for the r registered under	besticide	
Amendment - Explain below.				Final printed	Tabels in response to	Agency letter dated	
Resubmission in response to Agency letter dated				Me Too" App	olication		
Notification - Explain below.				Other - Expla	ain below		
Explanation: Use additionation	al page(s) il	<sup>i</sup> necessar	y. (For Secti	on I and Section	II.)		
4 Meterial This Draduat Mill Do D	ackered in		Sectio	on – III	<u> </u>		
1. Material This Product Will Be P Child-Resistant Packaging	Unit Pac	ckaging		Water Soluble Packaging		2. Type of Container	
Yes*	Ye			Yes		Metal	
Νο		<b>)</b>		No No		Plastic	
	If "Yes"		No. per	If "Yes"	No. per	Glass	
*Certification must	Unit Pad	ckaging wgt.	container	Package wgt.	container	Paper Paper	
be submitted						Other (Specify)	
3. Location of Net Contents Inform	ation	4. Size(s	s) Retail Contain	er	5. Location	of Label Directions	
	ntainer				On Labe	·	
6. Manner in Which Label is Affixe	d to Product	iith	ograph	Other	On label	ing accompanying product	
6. Manner in Which Label is Affixed to Product Lithograph Other Paper glued Stenciled							
	ł		Sectio	n – IV			
1. Contact Point (Complete items	directly below	for identifica	tion of individual	to be contacted, if r	necessary, to proces	s this application)	
Name Georgia Anastasiou - Lewis	& Harrison,	LLC	Title Agent for	Combat Insect Cor	ntrol Systems	Telephone No <sub>3</sub> (Include Area Cod 202-393-3903 ext. 19	
I certify that the statements I have acknowledge that any knowingly fa under applicable law.			attachments the			6. Date Application Received (Stamped)	
2. Signature Georgia anassasion	Signature 3. T			Combat insect C			
			5. Date	October 25, 20			
					· · · · · · · · · · · · · · · · · · ·		

EPA Form 8570-1 (Rev. 8-94) Previous editions are obsolete

White- EPA File Copy (original) Yellow- Applicant Copy

Master Label, October 25, 2013 EPA Reg. No. 64240-45 Combat Quick Kill Roach Killing Gel Pg 1 of 7

# **COMBAT<sup>®</sup> QUICK KILL ROACH KILLING GEL**

## Approximate position of approved marketing claims & bursts

Approved Alternate Brand Names: [Combat Platinum Brand Roach Killing Gel] [Combat Source Kill Max R3] [Combat Defense System Brand Source Kill Max3] [Combat Max Roach Killing Gel] [Combat Defense System Brand Max Roach Killing Gel]



NOV 2 5 2013



|--|--|

## USE ONLY IN AREAS INACESSABLE TO CHILDREN AND PETS KEEP OUT OF REACH OF CHILDREN

# **CAUTION:**

See [side] [and] [back] panel for [additional] precautionary statements [and directions]

ACTIVE INGREDIENT: Fipronil*	0.01%
OTHER INGREDIENTS:	99.99%
TOTAL:	
*CAS No. 120068-37-3	

Contains: 1 Syringe TOTAL NET WT [0.42 OZ (12g)] [1.05 OZ (30g)] [2.1 OZ (60g)]

EPA Reg. No: 64240-45 EPA Est. No.

[Manufactured for] [Distributed by] [&] ©[2012] [2013] [2014] Combat Insect Control Systems [19001] [N. Scottsdale Rd.], Scottsdale, [AZ] [ARIZONA] 85255 MADE IN [USA][KOREA]

Master Label, October 25, 2013 EPA Reg. No. 64240-45 Combat Quick Kill Roach Killing Gel Pg 2 of 7

Product may stain textiles and clothing.

#### PRECAUTIONARY STATEMENTS: HAZARDS TO HUMANS AND DOMESTIC ANIMALS.

**CAUTION:** Keep gel away from foods and food contact surfaces. Harmful if absorbed through skin. Causes moderate eye irritation. Avoid contact with skin, eyes and clothing. Wash thoroughly with soap and water after handling and before eating, drinking, chewing gum, using tobacco or using the toilet.

**FIRST AID:** IF ON SKIN OR CLOTHING: Take off contaminated clothing. Rinse skin immediately with plenty of soap and water for 15 to 20 minutes. Call a poison control center or doctor for treatment advice. IF IN EYES: Hold eye open, rinse slowly and gently with water for 15 to 20 minutes. Remove contact lenses, if present, after the first 5 minutes, then continue rinsing eye. Call a poison control center or doctor for treatment advice. Have the product container or label with you when calling a poison control center or doctor or going for treatment.

**PHYSICAL OR CHEMICAL HAZARDS:** Do not use this product in or on electrical equipment due to the possibility of a shock hazard.

**STORAGE AND DISPOSAL:** Do not contaminate water, food or feed by storage or disposal. **STORAGE:** Store in a cool, dry area out of reach of children.

**DISPOSAL**: If empty: Nonrefillable container. Do not reuse or refill this container. Offer for recycling if available. If recycling is not available, place in trash. If partially filled: Call your local solid waste agency for disposal instructions.

<u>{Note to Reviewer</u>: Per PR-Notice 2007-4, this product will receive a batch code. The batch code will be printed on each syringe.}

#### For front or back or side panel:

[Satisfaction guaranteed] [Guaranteed to work] [or your money back][!]

[EFFECTIVENESS GUARANTEED: COMBAT<sup>®</sup> [Insect Control Systems] stands behind this [insect killing system] [product] with a full [Satisfaction] Guarantee. Should you have any questions regarding COMBAT<sup>®</sup> [baits] [products], please call 1-800-426-6228.]

[For information], [call the] Combat<sup>®</sup> [Labs] [Information] Helpline [:] [at] 1-800-426-6228.]

[[For questions or comments, please] call the Combat<sup>®</sup> [Labs] [Information] Helpline at 1-800-426-6228 [for information].

[For questions or comments about COMBAT, call 1-800-426-6228].

[The distinctive design and elements of this package are proprietary and owned by The Dial Corporation, A Henkel Company.]

[[] [[The] [Paperboard in] [this] Carton [contains] [is made from] \_\_\_\_\_% Recycled fiber [minimum % post consumer content].] [PLEASE RECYCLE EMPTY CARTON]

## **DIRECTIONS FOR USE:**

It is a violation of federal law to use this product in a manner inconsistent with its labeling. Do not use for control of insects other than those listed on this label.

[See the entire label inside this package for complete directions]

COMBAT® [Alternate Brand Name] may be used as a spot or crack and crevice treatment for the indoor and outdoor (adjacent to homes & structures) control of cockroaches in residential areas.]

### **GENERAL DIRECTIONS:**

Application rate is dependent on level of infestation and species to be controlled. Gel can be applied only as spots or [as a bead] [in a line] [in a strip] in cracks and crevices. The lower application rate should be used for low to moderate infestations or re-treatments, and the higher rate for more severe infestations or where the population occurs in inaccessible areas, such as in walls. Gel placements should be made at or near areas of roach traffic and suspected nesting areas, such as corners, cracks and crevices. Numerous smaller placements will provide faster control than fewer larger spots, especially for German cockroach control.

[Inis chart is optional]					
LEVEL OF INFESTATION OR SPECIES	APPLICATION RATE (PER SQ. YD.)				
MODERATE INFESTATIONS OR RE-TREATS	1 - 2 SPOTS (DIME-SIZED) OR				
FOR GERMAN OR BROWN-BANDED ROACHES	11/2" - 3" BEAD (LINE/STRIP)				
SEVERE OR HEAVY INFESTATIONS					
FOR GERMAN OR BROWN-BANDED ROACHES	2 - 4 SPOTS (DIME-SIZED) OR				
LARGE ROACHES SUCH AS AMERICAN,	3" - 6" BEAD (LINE/STRIP)				
SMOKEY-BROWN OR ORIENTAL					

Do not apply gel to areas that have recently been sprayed with insecticide, and do not spray insecticide over gel as it may cause the bait to become repellent. Do not apply gel to surfaces where food is handled or prepared. Do not contaminate food or utensils with gel.

#### FOR INDOOR USE:

- 1. To apply gel: Remove cap from tip, touch tip to surface and depress plunger. Gel can be applied only as spots or [as a bead] [in a line] [in a strip] along cracks or crevices. For first application, apply gel in 4 dime-sized spots or several 1<sup>1</sup>/<sub>2</sub> to 6-inch [beads] [lines] [strips] per square yard. Recap tube after use.
- 2. Place many spots or dabs of gel near areas of roach traffic and suspected nesting areas. Gel can be placed in cracks, crevices, corners and spots where roaches occur.
- 3. Inspect gel after one month and reapply if [it is] no longer visible. Refresh with a new application after 3 months. Gel cleans up with a damp paper towel. Discard towel after use.

FOR OUTDOOR USE (adjacent to home or structure): Place gel in areas adjacent to structures where roaches may nest or breed. Apply gel to places where roaches may enter your home, such as eaves, sills and expansion joints. Apply gel in protected areas whenever possible, as direct sunlight and water will reduce the residual effectiveness. Inspect gel after one month and reapply if no longer visible. Refresh with a new application after 3 months.

Master Label, October 25, 2013 EPA Reg. No. 64240-45 Combat Quick Kill Roach Killing Gel Pg 4 of 7

#### **Optional Label Claims:**

- 1. Easy to use
- 2. No vapors or fumes
- 3. For hard-to-reach places such as cracks and crevices
- 4. Fast control of even large roaches
- 5. Long residual action
- 6. Ideal for use with COMBAT® bait stations
- 7. Guaranteed to work or your money back
- 8. Starts working in hours
- 9. [COMBAT®] [Alternate Brand Name] kills [roaches] fast
- 10. Roaches eat the gel and die in the nest
- 11. COMBAT® [Alternate Brand Name] has a specific combination of roach food attractants and a fast-acting active ingredient to create a highly effective tool in the fight against roaches
- 12. [THIS IS] [HOW] [THIS] [COMBAT® [Alternate Brand Name] WORKS]
- 13. The gel attracts roaches in search of food and water to the bait
- 14. Roaches ingest the bait and return to die in their nest
- 15. Advanced [food] formula\*

\*versus previous [Combat] gel formula

- 16. [COMBAT®] [*Alternate Brand Name*] [Kill][s] [Get][s] [to] [the nest] [,] [the source of [the] [your] [roach] problem]
- 17. [COMBAT®] [*Alternate Brand Name*] [Kill][s] [Stop][s] [Eliminate][s] [Destroy][s] roaches where they [hide] [breed] [live] [nest]
- 18. [COMBAT®] [Alternate Brand Name] [Kill][s] [Stop][s] [Eliminate][s] [Destroy][s] roaches you [see[don't see]
- 19. [COMBAT®] [Alternate Brand Name] [Kill][s] [Stop][s] [Eliminate][s] [Destroy][s] roaches [where] [you] can't see [them]
- 20. [COMBAT®] [Alternate Brand Name] [Kill][s] [Stop][s] [Eliminate][s] [Destroy][s] roaches you see and [those] [the ones] you don't [see]
- 21. [COMBAT®] [Alternate Brand Name] [Kill][s] [Stop][s] [Eliminate][s] [Destroy][s] [the roach] [roaches at the] source
- 22. [COMBAT®] [Alternate Brand Name] [Kill][s] [Stop][s] [Eliminate][s] [Destroy][s] [roaches in the nest] [the roach nest]
- 23. [COMBAT®] [Alternate Brand Name] Lets roaches [Kill] [Stop] [Eliminate] [Destroy] [other] roaches
- 24. Roaches [take] [share] [it] [COMBAT®] ['s ingredients] [the] [insecticide] [gel] [back to] [back at] [with] [in] the nest
- 25. Roaches share the [insecticide] [gel] [where they breed] [where they nest] [in the nest][,] [killing other roaches] [and] [destroying the nest]
- 26. Roaches share the [insecticide] [gel] [where they breed] [where they nest] [in the nest][,] [killing other roaches] [and] [destroying [the] [local] [your] [roach] population]
- 27. Roaches eat the [insecticide] [gel] and die in the nest
- 28. Roaches are attracted to the [insecticide] [gel] and take it back to their nest
- 29. Roaches ingest the [insecticide] [gel] and return to die in their nest
- 30. [Fast acting] formula [that] quickly kills roaches [in the nest]
- 31. Kills quickly and keeps on killing [roaches] [back at the nest]

- 32. Kills roaches [at their source] [in the nest]
- 33. [Destroys] [kills] the nest
- 34. Prevents roach reproduction
- 35. As [The] [Domino Effect<sup>™</sup>] [insecticide] [bait] [gel] spreads through the roach population, [most] roaches are killed [, and [still] others lose their ability to reproduce ]
- 36. This product['s patented action formula] kills roaches
- 37. This product disrupts the reproductive cycle of roaches
- 38. Kills roaches while you sleep
- 39. [Kills] [Stops] [Eliminates] [indoor and outdoor (adjacent to the home)] roaches
- 40. [Kills] [Stops] large roaches outdoors (adjacent to the home) before they come indoors [so that they don't] [and] [invade your home]
- 41. [Indoor and] Outdoor (adjacent to the home) [roach] control
- 42. [Ideal for] use with COMBAT® [another Combat product name]
- 43. [COMBAT®] [*Alternate Brand Name*] [is] [Ideal] [for] use [in combination] with [other] COMBAT® roach bait [station][s] products [for maximum control]

44. ROACH

45. [Works] for [even] severe infestations

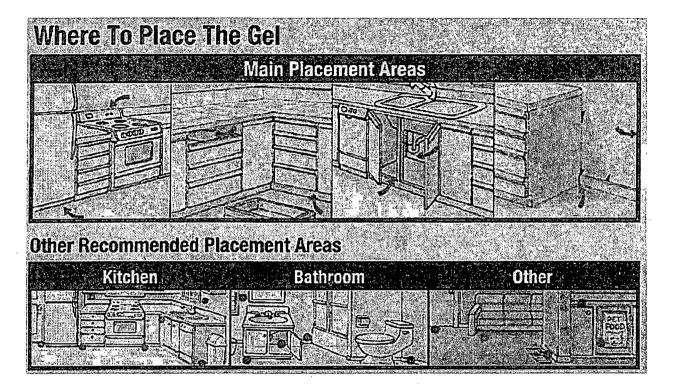
### **Optional Henkel Quality statement for front or back or side panel:**

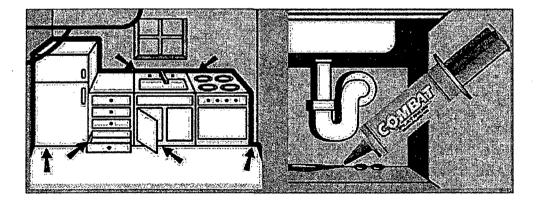
Quality & Henke Henke Responsibility


Master Label, October 25, 2013 EPA Reg. No. 64240-45 Combat Quick Kill Roach Killing Gel Pg 6 of 7

# **Optional Graphics:**

Note to reviewer: Label may include graphic depictions of recommended placement locations.







Master Label, October 25, 2013 EPA Reg. No. 64240-45 Combat Quick Kill Roach Killing Gel Pg 7 of 7

## Syringe Label for: COMBAT QUICK KILL ROACH KILLING GEL

## [Syringe sizes] [Net wt.]: [0.42 OZ (12 g)] [1.05 OZ (30 g)] [2.1 OZ (60 g)]

(This syringe label is approximately 100% of the size for the 30g syringe. Actual size will be adjusted to fit each of the 3 different sizes of syringe.)

#### [ROACH]

NOTE: DO NOT REMOVE THIS LABEL.

SEE [CARTON] [INSERT] FOR COMPLETE DIRECTIONS AND PRECAUTIONS

LEER LAS INSTRUCCIONES Y PRECAUCIONES EN EL CARTON.

KEEP OUT OF REACH OF CHILDREN AND PETS

Use only in areas inaccessible to children and pets.

#### PRECAUTIONARY STATEMENTS:

Hazards to Humans and Domestic Animals

**CAUTION:** Keep gel away from foods and food contact surfaces. Harmful if absorbed through skin. Causes moderate eye irritation. Avoid contact with skin, eyes and clothing. Wash thoroughly with soap and water after handling and before eating, drinking, chewing gum, using tobacco or using the toilet.

[FIRST AID: IF ON SKIN OR CLOTHING: Take off contaminated clothing. Rinse skin immediately with plenty of soap and water for 15 to 20 minutes. Call a poison control center or doctor for treatment advice. IF IN EYES: Hold eye open, rinse slowly and gently with water for 15 to 20 minutes. Remove contact lenses, if present, after the first 5 minutes, then continue rinsing eye. Call a poison control center or doctor for treatment advice. Have the product container or label with you when calling a poison control center or doctor or going for treatment.]

[PHYSICAL OR CHEMICAL HAZARDS: Do not use this product in or on electrical equipment due to the possibility of a shock hazard.]

[STORAGE AND DISPOSAL: Do not contaminate water, food or feed by storage or disposal. STORAGE: Store in a cool, dry area out of reach of children. DISPOSAL: If empty: Nonrefillable container. Do not reuse or refill this container. Offer for recycling if available. If recycling is not available, place in trash. If partially filled: Call your local solid waste agency for disposal instructions.]

#### COMBAT® QUICK KILL ROACH KILLING GEL [Alternate Brand Name]