
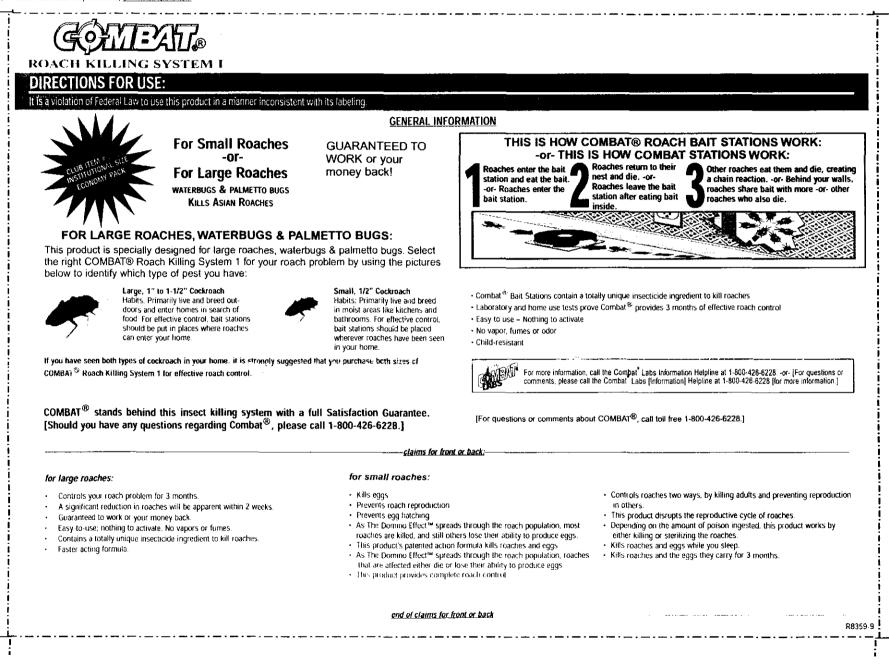
Note: Bold, italicized text is information for the reader and is not part of the label. Bracketed information is optional text. Underlined text is new.

EPA Reg. No. 64240-4 Combat Roach Killing System I Page 1 of 4



EPA Reg. No. 64240-4 Combat Roach Killing System I Page 2 of 4

Note: Bold, italicized text is information for the reader and is not part of the label. [Bracketed information is optional text.] Underlined text is new.



 $\wedge$ 

R8359090 F master 5/9/02 1:05 PM Page 3

#### Note: Bold, italicized text is information for the reader and is not part of the label. [Bridsketed information is optional text] Underlined text is new.

## General Precautions and Restrictions Do not remove or puncture the white label on bait station

#### **APPLICATION INSTRUCTIONS**

- 1. Open pouch and separate the bait stations from plastic frame. Do not remove or puncture the label on bait station.
- 2. For best results, use all 8 [or 12] bait stations at one time.
- 3. Place at least 6 [or 10] bait stations in the kitchen and 1 [or 2] in each bathroom (food storage and water sources are the most common roach areas). Specific placement areas include under appliances and sinks, on floor along baseboards, near pet food storage, and inside cabinets and drawers.
- 4. Place baits wherever you see small -or- large roaches; severe roach problems may require 2 boxes or more. The more bait stations placed out, the more roaches find the bait. This means faster and more effective control of your small -or- large roach problem.
- Bait stations work best when touching walls or corners. Use enclosed stickers when placing them upside down. It is not necessary to use stickers on all baits.
- 6. Replace all \_\_\_\_\_ bait stations every 3 months, or sooner if they return, because roaches have probably eaten all of the bait.

Do not use sprays or foggers around bait stations: they can contaminate bait stations and reduce effectiveness. Bait stations work best on horizontal surfaces touching corners and next to walls. Use enclosed stickers for vertical surfaces.

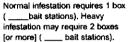
### PLACEMENT OF COMBAT® BAIT STATIONS

The kitchen, bathroom and other

points of entry (garage, basement, attic, doors, windows) are the most important locations.



The kitchen and bathrooms are the most important locations, but use COMBAT<sup>®</sup> bait stations wherever roaches have been found (laundry room, garage, bedrooms, attic, living room).



[or more] ( \_\_\_\_ bait stations).



R8359-9

# STORAGE AND DISPOSAL

STORAGE: Store in cool, dry area [out of reach of children]. DISPOSAL: <u>If empty</u>: Do not reuse this container. Place in trash. If partly filled: Call your local solid waste agency or toll free number. 1-800-CLEANUP for disposal instructions. Never place unused product down any indoor or outdoor drain.

EPA Reg. No. 64240-4 Combat Roach Killing System I Page 4 of 4

Note: Bold, italicized text is information for the reader and is not part of the label Bracketed information is optional text | Underlined text is new.

> Unit Label The artwork shown below is approximately 200% of actual size. **ROACH KILLING SYSTEM I** THIS SIDE DOWN OR AGAINST SURFACE Note: Do not remove or puncture this label †CAS NO. 67485 29 4 DO NOT ALLOW CHILDREN OR PETS TO PLAY WITH THE BAIT STATION. CAUTION **DISPOSAL:** If empty: Do not reuse this container, Place in trash. If partly filled: Call your local solid waste agency or toll free number 1-800-CLEANUP for disposal instructions. Never place unused product down any indoor or outdoor drain. Should you have any questions regarding COMBAT<sup>'</sup>, please call 1-800-426-6228. -0**r**-[For questions or comments, please c] [C]all the Combat [Information] Helpline at 1-800-426-6228 [for more information]. Distributed by & © 1995 EPA Reg. No. 64240-4 Combat Insect Control Systems EPA Est. No. 5813-MS-01 1221 Broadway Oakland, CA 94612 SEE OUTER CARTON FOR COMPLETE DIRECTIONS AND PRECAUTIONS NET WT\_ R8359-9