9/30/2011



UNITED STATES ENVIRONMENTAL PROTECTION AGENCY WASHINGTON, D.C. 20460

> OFFICE OF CHEMICAL SAFETY AND POLLUTION PREVENTION

> > 3

Mr. John J. Jachetta, Ph.D. Dow AgroSciences LLC 9330 Zionsville Road Indianapolis, IN 46248 SEP 3 0 2011

Subject: Notification of Minor Label Change Per PR Notice 98-10 GrazonNext® EPA Reg. No. 62719-587 Your Application, Dated September 21, 2011

Dear Dr. Jachetta:

The Agency is in receipt of your Application for Pesticide Notification under Pesticide Registration Notice (PRN) 98-10 for the subject product. The Registration Division (RD) has conducted a review of this request for its applicability under PRN 98-10 and finds that the action requested (minor revision of the directions for seeding grasses) falls within the scope of PRN 98-10. The label submitted with the application has been date-stamped "Notification" and will be placed in our records.

If you have any questions, please call me directly at (703) 305-1243 or Susan Stanton of my staff at (703) 305-5218.

Sincerely, Martin Mart

Kathryn Montague, Product Manager 23 Herbicide Branch Registration Division (7505P) Office of Pesticide Programs

4. Company/Product (Name) PMF 23 5. Name and Address of Applicant (Include 2IP Code) 5. Name and Address of Applicant (Include 2IP Code) 5. Name and Address of Applicant (Include 2IP Code) 5. Expedited Reveiw. In accordance with FIFRA Section 3(c)(3) Dow AgroSciences LLC 3302 Clonewille Road Indianapolis, IN 46268 Product Name SEP 3 8 2011 Product Name SEP 3 8 2011 Product Name Resubmission in response to Agency later dated Product Name Resubmission in response to Agency later dated Product Name Categorian in response to Agency later dated Product Name Resubmission in response to Agency later dated Product Name Resubmission in response to Agency later dated Product Name Resubmission in response to Agency later dated Product Name Resubmission in response to Agency later dated Product Name Resubmission in response to Agency later dated Product Name Resubmission in response to Agency later dated Product Name Resubmission in response to Agency later dated Product Name Resubmission in response to Agency later dated Product Name Resubmission in response to Agency later dated Product Name Resubmission in response to Agency later dated Product Name Resubmission in response to Agency later dated Product Name Resubmission in response to Agency later dated Product Name Resubmission in response to Agency later dated Product Name Resubmission in response to Agency later dated Product Name Resubmission in response to Agency later dated Product Name Resubmission in response to Agency later dated Product Name Response Product Nam	\$epa	Environmenta	United States II Protection ington, DC 2046			- 1	Registrat Amendm Dther		OPP Identifier Number
Dow AgroSciences/62719-587       Katherine Montague       Image: State in the			Application	n for Pestic	ide - Sec	tion I			
Dow AgroSciences/GrazonNext@     23       Si. Name and Address of Applicant Include ZIP Codel     6. Expedited Reveiw. In accordance with FIFRA Section 3(c)(3)       Dow AgroSciences LLC     6. Expedited Reveiw. In accordance with FIFRA Section 3(c)(3)       9330 Zionsville Road     6. Expedited Reveiw. In accordance with FIFRA Section 3(c)(3)       9330 Zionsville Road     FPA Reg. No.       Manadament - Explain below.     Section - II       Amendment - Explain below.     Final printed labels in response to Agency letter deted       Wolffication - Explain below.     Other - Explain below.       Notification - Explain below.     Other - Explain below.       Motification - Explain below.     Other - Explain below.       Product Name     Section - II       Ibio Indication accessary.     For exection 1 and Section 11.0       This notification balow.     Other - Explain below.       Explanation: Use additional pagets if messesary.     For exection 1 and Section 11.0       This notification in ordiformal pagets if messesary.     For exection 4.0 CFR 152.46, and no other changes have been made to be labeling or the confidential atalement of formula of this product. Understand that fits a violation of the modelsato in and for social state with the modelsato in and onestent with the thread OFR Notices 8-10 and the product.       Part Interto motification and participation and labeling with a violation of the diversion of the Container     Material The Product Will Be Packagain       Indication Free Section - III <td></td> <td></td> <td></td> <td></td> <td></td> <td>-</td> <td></td> <td>3. Pr</td> <td></td>						-		3. Pr	
Dow AgroSciences LLC       (b)(i), my product is similar or identical in composition and labeling         9303 Zionsville Road       (b)(ii), my product is similar or identical in composition and labeling         9303 Zionsville Road       (b)(ii), my product is similar or identical in composition and labeling         (b)(ii), my product Name       SEP 3 0 2011         (c) Check H this is a new address       Product Name         (c) Check H this is a new address       Section - II         (c) Check H this is a new address       Final printed labels in response to Agency letter dated         (c) Resubmission in response to Agency letter dated       "Mo Toe" Application.         (c) Notification - Explain below.       Other - Explain below.         Explanation: Use additional page(s) If necessary. (For section 1 and Section 11).       This notification is consistent with the provisions of PR Noice 98-10 and EPA regulations at 40 CPR 152.46, and no other changes have been made to the babeling or the confidential astemment of formula of the product. Lumestand that it Behaves         Explanation: Use additional page(s) If necessary. (For section 1 and Section 11).       Section - III         11       Material Subject to enforcement action and penalties under sections 12 and 14 of FIFRA.         12       No. prime       Yes         (c) Container       I. Section - III         13       Material Subject to enforcement action and penaltites under sectains 12 and 14 of FIFRA.									
Doin Jigotochinks LEC       Section - II         EPA Reg. No.       SEP 3 0 2011         Product Name       SEP 3 0 2011         Product Name       SEP 3 0 2011         Product Name       Section - II         Amendment - Explain below.       Final printed labels in response to Agency letter dated         Product Name       Other - Explain below.         Notification - Explain below.       Other - Explain below.         Explanation: Use additional page(s) if necessary. (For section 1 and Section 1.)       This notification is consistent with the provisions of PR Notice 89-10 and EPA regulations at 40 CFR 152.46, and no other changes have been made to the isoleng of the Confidential statement of formula of the product. Independent of the UL and Section 1.3         This notification is consistent with the provisions of PR Notice 89-10 and EPA regulation at 40 CFR 152.46, and no other changes have been made to the isoleng of the Confidential statement of formula of the product. Independent of the UL and the of FIRA.         Explanation:       Use addition is not consistent with the terms of PR Notice 89-10 and 40 CFR 152.46, this product may be in violation of FIFRA and I may be subject to enforcement action and penalties under scales 12 and 14 of FIRA.         The transmitter       Yes       No.       Pressio         Carification must       Yes       No.       Pressio         Section - IV       Section - IV       Section - IV       Section - IV         Statel	5. Name and Address of	Applicant <i>(Include ZIP Co</i>	ode)						
Inclianapolis, IN 42265  Check if this is a new address  Product Name SEP 3 0 2011  Section - II  Amendment - Explain below.  Resubmission in response to Agency latter dated  Notification : Lesplain below.  Notification : Lesplain below.  Notification : Lesplain below.  Section - III  This notification is consistent with the provisions of PR Nolice 98-10 and EPA regulations at 40 CPR 152-46, and no other changes have been made to the labeling or the confidential statement of formula of this product. Lunderstand that its a volation of 16 U.S.C. Sec. 100 to willfully make any talks datament  FireA and may be subject to enforcement action and penalties under sections 12 and 14 of FIFRA  Section - III  Meterial This Product Will Be Packaged In:  Child-Resistant Packaging Unit Packaging with: Container  Section - III  Meterial This Product Mill Be Packaged In:  Child-Resistant Packaging with: Container  Section - IV  Section - IV  Section - IV  Contact Paint (Complete items directly below for identification of individual to be contacted, if necessary, the process this application.]  Amener in Which Label is Affixed to Product  Certification  Location of Net Contents I have made on this form and all attachments thereto are true, accurate and complete.  Section - IV  Section -				to:					
					neg. no			· · · · · · · · · · · · · · · · · · ·	· · · · · · · · · · · · · · · · · · ·
Arrondment - Explain below.  Resubmission in response to Agency latter dated  Resubmis	Check if i	his is a new address							2011
Resubmission in response to Agency letter dated		······································		Section -	<u>  </u>	····			
Resubmission in response to Agency letter dated	Amendment - Exp	ain below.					•	0	
	Resubmission in re	sponse to Agency lette	r dated						
This notification is consistent with the provisions of PR Nolice 98-10 and EPA regulations at 40 CFR 152.46, and no other changes have been made to the labeling or the confidential statement of formula of this product. I understand that it is a violation of 18 USC. Sec. 100 to wilfully make any faile statement PERA. Further understand that this notification is not consistent with the terms of PR Note 98-10 and 40 CFR 152.46, this product may be in violation of FIFRA and I may be subject to enforcement action and penalties under sections 12 and 14 of FIFRA.	Notification - Expl	in below.			Other - Expl	lain belo	w.		
hild-Resistant Packaging       Unit Packaging       Ves       No         Yes       No       No       Plastic         Certification must       If "Yes"       No. per       Paper         Unit Packaging wgt.       container       If "Yes"       No. per         Location of Net Contents Information       4. Size(s) Retail Container       S. Location of Label Directions         Label       Container       4. Size(s) Retail Container       Other         Manner in Which Label is Affixed to Product       Utitograph       Other       Contact Container         Manner in Which Label is Affixed to Product       Utitograph       Other       Contact Container         Contact Point       (Complete items directly below for identification of individual to be contacted, if necessary, to process' this application.]         Iarme       Title       Telephone No. (Include Area Code (317) 337-4696 °c C         I certify that the statements I have made on this form and all attachments thereto are true, accurate and complete. I acknowledge that any knowlingilly false or misleading statement may be punishable by fine or imprisonment or both under applicable law.       S. Date         Signature       3. Title       Regulatory Manager       Glass C         Manne       5. Date       September 21, 2011       Contact Contact Contact Contact Contact Contact Contacon Contacon Contact Contact Contact Contact Contacon				······					
Yes       Yes       Yes       Metal         No       No       No       No       Pastic         Certification must       If "Yes"       No. per       Pastic       Glass         Paper       Unit Packaging wgt.       container       No. per       Paper         . Location of Net Contents Information       4. Size(s) Reteil Container       5. Location of Label Directions         Label       Container       Gases         Manner in Which Label is Affixed to Product       Uithograph       Other       Gases         Stenciled       Section - IV       Cortainer       4. Size(s) Reteil Container         Contact Point (Complete items directly below for identification of individual to be contacted, if necessary, to process <sup>a</sup> this application, (Include Area Code (317) 337-4636 <sup>3</sup> sc <sup>4</sup> 6. Dete, Application (217) 337-4636 <sup>3</sup> sc <sup>4</sup> Iame       Iohn J. Jachetta, Ph.D.       Certification       6. Dete, Application (217) 337-4636 <sup>3</sup> sc <sup>4</sup> I certify that the statements I have made on this form and all attachments thereto are true, accurate and complete. I acknowledge that any knowlinglify false or misleading statement may be punishable by fine or imprisonment or both under applicable law.       3. Title         Signature       3. Title       Regulatory Manager       (Stamped)         John J. Jachetta, Ph.D.       September 21, 2011       (Stamped)	. Material This Product \	Vill Be Packaged In:		1					
No       No       No       Plastic         Certification must       If "Yes" Unit Packaging wgt.       No. per container       No. per Package wgt       No. per container         Location of Net Contents Information       4. Size(s) Retail Container       5. Location of Label Directions         Label       Container       0 ther (Specify)         Manner in Which Label is Affixed to Product       Paper glued       0 ther         Standald       Standald       0 ther       Certification of Individual to be contacted, if necessary, to process this application.)         Iame       Title       Telephone No. (Include Area Code (317) 337-4636° *c <sup>c</sup> John J. Jachetta, Ph.D.       Certification       Certification find all attachments thereto are true, accurate and complete.         . Signature       3. Title       Regulatory Manager       6. Date Application (Camplete law.         . Signature       3. Title       Regulatory Manager       (Stamped)         . Typed Name       5. Date       September 21, 2011       Certification					Packaging	2			
Certification must be submitted       If "Yes" Unit Packaging wgt.       No. per container       If "Yes" Package wgt       No. per container       No. per Package wgt       No. per container         . Location of Net Contents Information       4. Size(s) Retail Container       5. Location of Label Directions         . Location of Net Contents Information       4. Size(s) Retail Container       5. Location of Label Directions         . Manner in Which Label is Affixed to Product       Lithograph Paper glued Stencifed       Other       6000 Container         . Manner in Which Label is Affixed to Product       Lithograph Paper glued Stencifed       Other       6000 Container         . Contact Point (Complete items directly below for identification of individual to be contacted, if necessary, to process this application.]       Include Area Code (317) 337-4636 % c <sup>C</sup> Imme John J. Jachetta, Ph.D.       Certification I certify that the statements I have made on this form and all attachments thereto are true, accurate and complete. I scknowledge that any knowlinglly false or misleading statement may be punishable by fine or imprisonment or both under applicable law.       6. Date (Stamped)         . Signature       3. Title Regulatory Manager       6. Date         . Typed Name       5. Date       September 21, 2011								Plastic	
Location of Net Contents Information       4. Size(s) Retail Container       5. Location of Label Directions         Label       Container       0000         Manner in Which Label is Affixed to Product       Lithograph Paper glued Stenciled       Other       0000         Section - IV       Contact Point (Complete items directly below for identification of individual to be contacted, if necessary, to process <sup>6</sup> this application.)       Title         Iame       Title       Title       Certification         I certify that the statements I have made on this form and all attachments thereto are true, accurate and complete. I acknowledge that any knowlinglig false or misleading statement may be punishable by fine or imprisonment or both under applicable law.       6. Date Application (Ctamped)         Signature       3. Title       Regulatory Manager         John J. Jachetta, Ph.D.       September 21, 2011	Certification must	lf "Yes"		If "Yes"				Paper	Specify)
Label       Container         S. Manner in Which Label is Affixed to Product       Lithograph Paper glued Stenciled       Other       Container         S. Manner in Which Label is Affixed to Product       Lithograph Paper glued Stenciled       Other       Container         S. Manner in Which Label is Affixed to Product       Lithograph Paper glued Stenciled       Other       Container         Section - IV       Container       Container       Container       Container         I. Contact Point (Complete items directly below for identification of individual to be contacted, if necessary, to process this application.)       Container         I. Arme John J. Jachetta, Ph.D.       Title Regulatory Manager       Telephone N2, (Include Area Code (317) 337-4636° vc <sup>2</sup> I. certify that the statements I have made on this form and all attachments thereto are true, accurate and complete. I acknowledge that any knowlinglly false or misleading statement may be punishable by fine or imprisonment or both under applicable law.       6. Date Application (CodeVed (Ctamped)         S. Signature       3. Title Regulatory Manager       Container         W. W. W. Manne       5. Date       September 21, 2011		ts Information	4. Size(s) Retei	L Container	<u>I</u> T	5. Locat	tion of Label	Directio	
B. Manner in Which Label is Affixed to Product       Lithograph Peper glued Stenciled       Other       CCCC         Section - IV         Section - IV         Contact Point (Complete items directly below for identification of individual to be contacted, if necessary, to process this epolication.)         Item         John J. Jachetta, Ph.D.         Certification         I certify that the statements I have made on this form and all attachments thereto are true, accurate and complete. I acknowledge that any knowlinglly false or misleading statement may be punishable by fine or imprisonment or both under applicable law.       6, Date Application Regulatory Manager         Signature       3. Title       Regulatory Manager         Way Advance       5. Date         John J. Jachetta, Ph.D.       September 21, 2011	[   [ ]			Containor					
Section - IV         . Contact Point (Complete items directly below for identification of individual to be contacted, if necessary, to process this application.]         Iame       Title       Telephone No. (Include Area Code         John J. Jachetta, Ph.D.       Certification       (317) 337-4636 ° c °         I certify that the statements I have made on this form and all attachments thereto are true, accurate and complete. I acknowledge that any knowlinglly false or misleading statement may be punishable by fine or imprisonment or both under applicable law.       6, Date Application         . Signature       3. Title       Regulatory Manager         . Typed Name       5. Date       September 21, 2011	<u></u>			ph	Other	·			
. Contact Point (Complete items directly below for identification of individual to be contacted, if necessary, to process this application.)         Iame       Title         John J. Jachetta, Ph.D.       Title         Certification       (317) 337-4636° ··· C         I certify that the statements I have made on this form and all attachments thereto are true, accurate and complete.       6. Date Application         I certify that the statements I have made on this form and all attachments thereto are true, accurate and complete.       6. Date Application         I acknowledge that any knowlinglly false or misleading statement may be punishable by fine or imprisonment or both under applicable law.       6. Date Application         Signature       3. Title       Regulatory Manager         John J. Jachetta, Ph.D.       5. Date         John J. Jachetta, Ph.D.       September 21, 2011			Stencile						
ame     Title       John J. Jachetta, Ph.D.     Title       Regulatory Manager     (317) 337-4€36° · e <sup>-</sup> Certification     Certification       I certify that the statements I have made on this form and all attachments thereto are true, accurate and complete.     6, Date, Application       I acknowledge that any knowlinglly false or misleading statement may be punishable by fine or imprisonment or both under applicable law.     6, Date, Application       Signature     3. Title     Regulatory Manager       . Typed Name     5. Date       John J. Jachetta, Ph.D.     September 21, 2011		·						03-000 ( <b></b>	ί.
John J. Jachetta, Ph.D.       Regulatory Manager       (317) 337-4696 and fill         I certify that the statements I have made on this form and all attachments thereto are true, accurate and complete. I acknowledge that any knowlinglly false or misleading statement may be punishable by fine or imprisonment or both under applicable law.       6. Date Application Roceived         . Signature       3. Title       (Stamped)         . Typed Name       5. Date       5. Date		te items directly below i	· · · · · · · · · · · · · · · · · · ·		be contacted,	if neces:	TO-C	-(- <del></del> (	
I certify that the statements I have made on this form and all attachments thereto are true, accurate and complete.       Received         I acknowledge that any knowlinglly false or misleading statement may be punishable by fine or imprisonment or both under applicable law.       3. Title         Signature       3. Title         Regulatory Manager       F. Date         I typed Name       5. Date         John J. Jachetta, Ph.D.       September 21, 2011					ager			•	
Concy     Concy     Regulatory Manager       . Typed Name     5. Date       John J. Jachetta, Ph.D.     September 21, 2011	l acknowledge that	any knowlinglly false or	n this form and a	Il attachments th					ERCCs.ved
. Typed Name 5. Date September 21, 2011	. Signature	when the			ger				
John J. Jachetta, Ph.D. September 21, 2011		'()	5	. Date				<u></u>	
®Trademark of Dow AgroSciences LLC	John J. Jachetta, Ph.D.	nark of Dow AgroScier			ptember 2	21, 20	11		



308/2E September 21, 2011

Document Processing Desk (NOTIF) Office of Pesticide Programs (7504P) U. S. Environmental Protection Agency One Potomac Yard 2777 S. Crystal Drive Arlington, VA 22202

8

GRAZONNEXT (A.I.: AMINOPYRALID, 2,4-D) EPA REGISTRATION NUMBER: 62719-587 NOTIFICATION OF MINOR LABEL CHANGE PER PR NOTICE 98-10

Enclosed please find labeling for the notification action of GrazonNext<sup>®</sup> specialty herbicide based on EPA accepted label dated August 4, 2011. The following changes have been made by notification:

1. Seeding grasses, Preemergence: revise section for clarity to state that grasses can be reseeded in the fall following an application in the spring or early summer. This revision is acceptable via EPA notification per Agency email (Susan Stanton) dated August 29, 2011.

This notification is consistent with the provisions of PR Notice 98-10 and EPA regulations at 40 CFR 152.46, and no other changes have been made to the labeling or the confidential statement of formula of this product. I understand that it is a violation of 18 U.S.C. Sec. 1001 to willfully make any false statement to EPA. I further understand that if this notification is not consistent with the terms of PR Notice 98-10 and 40 CFR 152.46, this product may be in violation of FIFRA and I may be subject to enforcement action and penalties under sections 12 and 14 of FIFRA.

#### **Contents of Submission**

- Transmittal document (this letter)
- Application for Pesticide, EPA Form 8570-1
- Label entitled GrazonNext (S5E / GrazonNext / MSTR Notif / 09-21-11) (25 Pages plus Registration Notes) (1 Copy)
- Complimentary copy of Agency e-mail from S. Stanton dated August 29, 2011


If you require further information, please contact Amy Hudson, Regulatory Specialist at 317-337-3967.

Sincerely,

ny Auosn /fa

John J. Jachetta, Ph. D. Regulatory Leader Regulatory Success – Americas 317-337-4686 317-337-4649 (FAX)

JJJ/akh Enclosures



<sup>&</sup>lt;sup>®</sup>Trademark of Dow AgroSciences LLC

eccc

4/28

NOTIFICATION SEP 3 0 2011

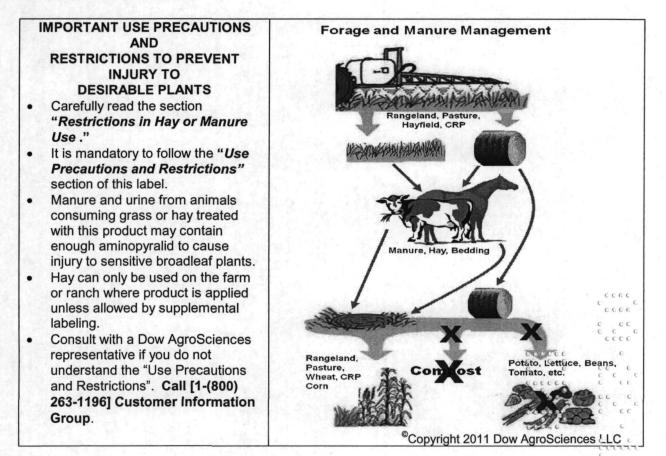
(Base label):

## **GrazonNext**<sup>®</sup>

**Specialty Herbicide** 

For control of broadleaf weeds, including invasive and noxious weeds, and certain woody plants on rangeland, permanent grass pastures (including grasses grown for hay\*), and Conservation Reserve Program (CRP) acres, non-cropland areas such as rights-of-way, roadsides, non-irrigation ditch banks, and natural areas such as wildlife management areas, natural recreation areas, campgrounds, trailheads and trails, and grazed areas in and around these noncrop sites.

\*Hay from grass treated with GrazonNext within the preceding 18-months can only be used on the farm or ranch where the product is applied unless allowed by supplemental labeling



Not For Sale, Distribution, or Use in New York State.

Group 4 HERBICIDE

ςc

100

( L L

Active I	ngredient:
----------	------------

Triisopropanolammonium salt of 2-pyridine	
carboxylic acid, 4-amino-3,6-dichloro	. 6.58%
Triisopropanolammonium salt of	
(2,4-dichlorophenoxy) acetic acid	51.06%
Other Ingredients	<u> 12.36%</u>
Total10	0.00%

Acid Equivalents:

aminopyralid (2-pyridine carboxylic acid, 4-amino-3,6-dichloro-) – 3.4% - 0.33 lb/gal (40 g/L) 2,4-D [(2,4-dichlorophenoxy) acetic acid] – 27.2% - 2.67 lb/gal (320 g/L)

# Keep Out of Reach of Children DANGER PELIGRO

Si usted no entiende la etiqueta, busque a alguien para que se la explique a usted en detalle. (If you do not understand the label, find someone to explain it to you in detail.)

#### **Precautionary Statements**

#### Hazards to Humans and Domestic Animals

#### Corrosive • Causes Irreversible Eye Damage • Harmful if Swallowed

Do not get in eyes or on clothing.

#### **Personal Protective Equipment (PPE)**

Some materials that are chemical-resistant to this product are listed below. If you want more options, follow the instructions for category A on an EPA chemical resistance category selections chart.

#### All mixers, loaders, applicators, flaggers, and other handlers must wear:

- Long-sleeved shirt and long pants
- Shoes plus socks
- Protective eyewear
- Chemical-resistant gloves, when applying with any handheld nozzle or equipment, mixing or loading, cleaning up spills or equipment, or otherwise exposed to the concentrate.
- Chemical resistant apron when mixing or loading, cleaning up spills or equipment, or otherwise exposed to the concentrate

See engineering controls for additional requirements

Discard clothing and other absorbent materials that have been drenched or heavily comain nated with this product's concentrate. Do not reuse them. Follow manufacturer's instructions for cleaning/maintaining. PPE. If no such instructions for washables, use detergent and hot water. Keep and wash PPE separately from other laundry.

#### **Engineering Controls Statements**

When handlers use closed systems or enclosed cabs in a manner that meets the requirements likted in the Worker Protections Standard (WPS) for agricultural pesticides [40 CFR 170.240 (d) (4-6)], the handler PPE requirements may be reduced or modified as specified in the WPS.

Pilots must use an enclosed cockpit that meets the requirements listed in the Worker Protections Standard (WPS) for agricultural pesticides [40 CFR 170.240 (d) (4-6)].

5128

6118

#### **User Safety Recommendations**

Users should:

- Wash hands before eating, drinking, chewing gum, using tobacco, or using the toilet.
- Remove clothing/PPE immediately if pesticide gets inside. Then wash thoroughly and put on clean clothing.
- Remove PPE immediately after handling this product. Wash the outside of gloves before removing. As soon as possible, wash thoroughly and change into clean clothing.

#### **First Aid**

**If in eyes:** Hold eye open and rinse slowly and gently with water for 15-20 minutes. Remove contact lenses, if present, after the first 5 minutes, then continue rinsing. Call a poison control center or doctor for treatment advice.

**If swallowed:** Call a poison control center or doctor immediately for treatment advice. Have person sip a glass of water if able to swallow. Do not induce vomiting unless told to do so by a poison control center or doctor. Do not give anything by mouth to an unconscious person.

Have the product container or label with you when calling a poison control center or doctor or going for treatment. You may also contact 1-800-992-5994 for emergency medical treatment information.

#### **Environmental Hazards**

This product is toxic to aquatic invertebrates and may be toxic to fish. Drift or runoff may adversely affect aquatic invertebrates and nontarget plants. Do not apply directly to water, to areas where surface water is present or to intertidal areas below the mean high water mark except as permitted on this label. Drift and runoff may be hazardous to aquatic organisms in water adjacent to treated areas. Do not contaminate water when disposing of equipment washwater or rinsate.

This chemical has properties and characteristics associated with chemicals detected in groundwater. The use of this chemical in areas where soils are permeable, particularly where the water table is shallow, may result in groundwater contamination. Application around a cistern or well may result in contamination of drinking water or groundwater.

#### **Agricultural Use Requirements**

Use this product only in accordance with its labeling and with the Worker Protection Standard, 40 CFR part 170. Refer to label booklet under "Agricultural Use Requirements" in the "Directions for Use" section for information about this standard.

	CECC
Nonrefillable containers 5 gallons or less:	ίτες ε
Storage and Disposal	2 0 0 0 0 0 0 0 0 0 0
Do not contaminate water, food, feed or fertilizer by storage or disposal.	с
Pesticide Storage: If this product is exposed to subfreezing temperatures, the active ingredient methods and the storage and t	
crystallize and settle out of solution. Under these conditions the product should be warmedeto at la	ອaຣt ັ
40°F and agitated well to dissolve any crystallized material prior to use.	
Pesticide Disposal: Wastes resulting from the use of this product may be disposed of presite or a	at anc
approved waste disposal facility.	ι
<b>Container Handling:</b> Nonrefillable container. Do not reuse or refill this container. Offer for recyclavailable, or puncture and dispose of in a sanitary landfill, or by incineration, or by other procedure allowed by state and local authorities.	
Triple rinse or pressure rinse container (or equivalent) promptly after emptying. <b>Triple rinse</b> as for Empty the remaining contents into application equipment or a mix tank and drain for 10 seconds a flow begins to drip. Fill the container 1/4 full with water and recap. Shake for 10 seconds. Pour ri- into application equipment or a mix tank or store rinsate for later use or disposal. Drain for 10 seconds a after the flow begins to drip. Repeat this procedure two more times. <b>Pressure rinse</b> as follows:	after the insate conds

#### **Refillable containers larger than 5 gallons:**

#### Storage and Disposal

Do not contaminate water, food, feed or fertilizer by storage or disposal.

**Pesticide Storage:** If this product is exposed to subfreezing temperatures, the active ingredient may crystallize and settle out of solution. Under these conditions the product should be warmed to at least 40°F and agitated well to dissolve any crystallized material prior to use.

**Pesticide Disposal:** Wastes resulting from the use of this product may be disposed of on site or at an approved waste disposal facility.

**Container Handling:** Refillable container. Refill this container with pesticide only. Do not reuse this container for any other purpose.

Cleaning the container before final disposal is the responsibility of the person disposing of the container. Cleaning before refilling is the responsibility of the refiller. To clean the container before final disposal, empty the remaining contents from this container into application equipment or a mix tank. Fill the container about 10% full with water. Agitate vigorously or recirculate water with the pump for two minutes. Pour or pump rinsate into application equipment or rinsate collection system. Repeat this rinsing procedure two more times.

#### Nonrefillable containers larger than 5 gallons:

#### Storage and Disposal

Do not contaminate water, food, feed or fertilizer by storage or disposal.

**Pesticide Storage:** If this product is exposed to subfreezing temperatures, the active ingredient may crystallize and settle out of solution. Under these conditions the product should be warmed to at least 40°F and agitated well to dissolve any crystallized material prior to use.

**Pesticide Disposal:** Wastes resulting from the use of this product may be disposed of on site or at an approved waste disposal facility.

**Container Handling:** Nonrefillable container. Do not reuse or refill this container. Offer for recycling if available, or puncture and dispose of in a sanitary landfill, or by incineration, or by other procedures allowed by state and local authorities.

Triple rinse or pressure rinse container (or equivalent) promptly after emptying. **Triple rinse** as follows: Empty the remaining contents into application equipment or a mix tank. Fill the container 1/4 full with water. Replace and tighten closures. Tip container on its side and roll it back and forth, ensuring at least one complete revolution, for 30 seconds. Stand the container on its end and tip it back and forth several times. Turn the container over onto its other end and tip it back and forth several times. Empty the <u>several</u> rinsate into application equipment or a mix tank or store rinsate for later use or disposal. Repeat this <u>several</u> procedure two more times. **Pressure rinse** as follows: Empty the remaining contents into application equipment or a mix tank and continue to drain for 10 seconds after the flow begins to drip. Hold container upside down over application equipment or mix tank or collect rinsate for later use or disposal. Insert <u>c</u> pressure rinsing nozzle in the side of the container, and rinse at about 40 psi for at least 30 seconds. <u>C</u>

#### Refer to label booklet for Directions for Use.

Notice: Read the entire label. Use only according to label directions. Before using this product; read Warranty Disclaimer, Inherent Risks of Use, and Limitation of Remedies at end of label booklet. If terms are unacceptable, return at once unopened.

In case of emergency endangering health or the environment involving this product, call 1-800-992-5994.

Page 4

ιιιι

S5E / GrazonNext MSTR Notif

Agricultural Chemical: Do not ship or store with food, feeds, drugs or clothing.

EPA Reg. No. 62719-587

,

.

.

<sup>®</sup>Trademark of Dow AgroSciences LLC

Produced for Dow AgroSciences LLC 9330 Zionsville Road Indianapolis, IN 46268 EPA Est.

Net Contents \_\_\_\_

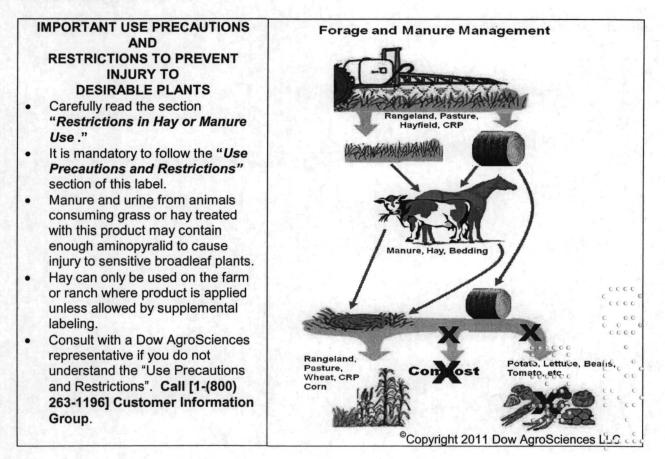
(cover/shipping container):

# GrazonNext®

**Specialty Herbicide** 

For control of broadleaf weeds, including invasive and noxious weeds, and certain woody plants on rangeland, permanent grass pastures (including grasses grown for hay\*), and Conservation Reserve Program (CRP) acres, non-cropland areas such as rights-of-way, roadsides, non-irrigation ditch banks, and natural areas such as wildlife management areas, natural recreation areas, campgrounds, trailheads and trails, and grazed areas in and around these noncrop sites.

\*Hay from grass treated with GrazonNext within the preceding 18-months can only be used on the farm or ranch where the product is applied unless allowed by supplemental labeling



Not For Sale, Distribution, or Use in New York State.

Group 4 HERBICIDE

1012 X

Active Ingredient:

Triisopropanolammonium salt of 2-pyridine	
carboxylic acid, 4-amino-3,6-dichloro	6.58%
Triisopropanolammonium salt of	
(2,4-dichlorophenoxy) acetic acid	51.06%
Other Ingredients	<u>42.36%</u>
Total	100.00%

Acid Equivalents:

aminopyralid (2-pyridine carboxylic acid, 4-amino-3,6-dichloro-) - 3.4% - 0.33 lb/gal (40 g/L) 2,4-D [(2,4-dichlorophenoxy) acetic acid] - 27.2% - 2.67 lb/gal (320 g/L)

# Keep Out of Reach of Children DANGER PELIGRO

Si usted no entiende la etiqueta, busque a alguien para que se la explique a usted en detalle. (If you do not understand the label, find someone to explain it to you in detail.)

#### Agricultural Use Requirements

Use this product only in accordance with its labeling and with the Worker Protection Standard, 40 CFR part 170. Refer to label booklet under "Agricultural Use Requirements" in the "Directions for Use" section for information about this standard.

#### Refer to inside of label booklet for Directions for Use.

Notice: Read the entire label. Use only according to label directions. Before using this product, read Warranty Disclaimer, Inherent Risks of Use, and Limitation of Remedies at end of label booklet. If terms are unacceptable, return at once unopened.

In case of emergency endangering health or the environment involving this product, call 1-800-992-5994.

Agricultural Chemical: Do not ship or store with food, feeds, drugs or clothing.

EPA Reg. No. 62719-587

EPA Est. \_\_\_\_\_

<sup>®</sup>Trademark of Dow AgroSciences LLC

Produced for Dow AgroSciences LLC 9330 Zionsville Road Indianapolis, IN 46268



(Page 1 through end):

#### **Precautionary Statements**

#### Hazard to Humans and Domestic Animals

### DANGER

Corrosive • Causes Irreversible Eye Damage • Harmful if Swallowed

Do not get in eyes or on clothing.

#### **Personal Protective Equipment (PPE)**

Some materials that are chemical-resistant to this product are listed below. If you want more options, follow the instructions for category A on an EPA chemical resistance category selections chart.

#### All mixers, loaders, applicators, flaggers, and other handlers must wear:

- Long-sleeved shirt and long pants
- Shoes plus socks
- Protective eyewear
- Chemical-resistant gloves, when applying with any handheld nozzle or equipment, mixing or loading, cleaning up spills or equipment, or otherwise exposed to the concentrate.
- Chemical resistant apron when mixing or loading, cleaning up spills or equipment, or otherwise exposed to the concentrate

See engineering controls for additional requirements

Discard clothing and other absorbent materials that have been drenched or heavily contaminated with this product's concentrate. Do not reuse them. Follow manufacturer's instructions for cleaning/maintaining PPE. If no such instructions for washables, use detergent and hot water. Keep and wash PPE separately from other laundry.

#### **Engineering Controls Statements**

When handlers use closed systems or enclosed cabs in a manner that meets the requirements listed in the Worker Protections Standard (WPS) for agricultural pesticides [40 CFR 170.240 (d) (4-6)], the handler PPE requirements may be reduced or modified as specified in the WPS.

Pilots must use an enclosed cockpit that meets the requirements listed in the Worker Protections Standard (WPS) for agricultural pesticides [40 CFR 170.240 (d) (4-6)]. cccc

User Safety Recommendations		2 2 2 2 2 2 2 2 2 2 2 2 2 2 2 2 2 2 2
Users should:	CCCCCC	с
<ul> <li>Wash hands before eating, drinking, chewing gum, using tobacco, or using the</li> </ul>	ne toilet.	cc c
<ul> <li>Remove clothing/PPE immediately if pesticide gets inside. Then wash thorough the set of the set o</li></ul>	ughly and put o	on ໔leǎn ີ
clothing.	ι	<b>ιι</b> ι
Remove PPE immediately after handling this product. Wash the outside of g	loves bofore re	emõving.
As soon as possible, wash thoroughly and change into clean clothing.	ι <u>ι</u> τ ιιζιτο	ç
		с с ссссьо
First Aid		C

If in eves: Hold eve open and rinse slowly and gently with water for 15-20 minutes. Remove contact lenses, if present, after the first 5 minutes, then continue rinsing. Call a poison control center or doctor for treatment advice.

If swallowed: Call a poison control center or doctor immediately for treatment advice. Have person sip a glass of water if able to swallow. Do not induce vomiting unless told to do so by a poison control center or doctor. Do not give anything by mouth to an unconscious person.

Have the product container or label with you when calling a poison control center or doctor or going for treatment. You may also contact 1-800-992-5994 for emergency medical treatment information.

#### **Environmental Hazards**

This product is toxic to aquatic invertebrates and may be toxic to fish. Drift or runoff may adversely affect aquatic invertebrates and nontarget plants. Do not apply directly to water, to areas where surface water is present or to intertidal areas below the mean high water mark except as permitted on this label. Drift and runoff may be hazardous to aquatic organisms in water adjacent to treated areas. Do not contaminate water when disposing of equipment washwater or rinsate.

This chemical has properties and characteristics associated with chemicals detected in groundwater. The use of this chemical in areas where soils are permeable, particularly where the water table is shallow, may result in groundwater contamination. Application around a cistern or well may result in contamination of drinking water or groundwater.

#### **Directions for Use**

It is a violation of Federal law to use this product in a manner inconsistent with its labeling. Read all Directions for Use carefully before applying.

Do not apply this product in a way that will contact workers or other persons, either directly or through drift. Only protected handlers may be in the area during application. For any requirements specific to your State or Tribe, consult the agency responsible for pesticide regulation.

#### Not For Sale, Distribution, or Use in New York State.

#### Agricultural Use Requirements

Use this product only in accordance with its labeling and with the Worker Protection Standard, 40 CFR part 170. This Standard contains requirements for the protection of agricultural workers on farms, forests. nurseries, and greenhouses, and handlers of agricultural pesticides. It contains requirements for training, decontamination, notification, and emergency assistance. It also contains specific instructions and exceptions pertaining to the statements on this label about Personal Protective Equipment (PPE) and restricted-entry interval. The requirements in this box only apply to uses of this product that are covered by the Worker Protection Standard.

Do not enter or allow worker entry into treated areas during the restricted entry interval (REI) of 48 hours.

PPE required for early entry to treated areas that is permitted under the Worker Protection Standard and that involves contact with anything that has been treated, such as plants, soil, or water, is: 6 6646 ιυ r

- Coveralls
- Chemical-resistant gloves made of any waterproof material such as natural rubber.
- Protective evewear
- Shoes plus socks

#### **Non-Agricultural Use Requirements**

The requirements in this box apply to uses of this product that are NOT within the scope of the Worker Protection Standard for Agricultural Pesticides (40 CFR Part 170). The WPS applies when this product is used to produce agricultural plants on farms, forests, nurseries, or greenhouses.

Entry Restrictions for Non-WPS Uses: For applications on rangeland and permanent grass pastures. and non-cropland areas, do not enter or allow worker entry into treated areas until sprays have dried.

#### Storage and Disposal

Do not contaminate water, food, feed or fertilizer by storage or disposal.

Page 9

c è e a

c

1.6

LLLL

. . . . . .

. . . . .

13/28

**Pesticide Storage:** If this product is exposed to subfreezing temperatures, the active ingredient may crystallize and settle out of solution. Under these conditions the product should be warmed to at least 40°F and agitated well to dissolve any crystallized material prior to use.

**Pesticide Disposal:** Wastes resulting from the use of this product may be disposed of on site or at an approved waste disposal facility.

#### Nonrefillable containers 5 gallons or less:

**Container Handling:** Nonrefillable container. Do not reuse or refill this container. Offer for recycling if available, or puncture and dispose of in a sanitary landfill, or by incineration, or by other procedures allowed by state and local authorities.

Triple rinse or pressure rinse container (or equivalent) promptly after emptying. **Triple rinse** as follows: Empty the remaining contents into application equipment or a mix tank and drain for 10 seconds after the flow begins to drip. Fill the container 1/4 full with water and recap. Shake for 10 seconds. Pour rinsate into application equipment or a mix tank or store rinsate for later use or disposal. Drain for 10 seconds after the flow begins to drip. Repeat this procedure two more times. **Pressure rinse** as follows: Empty the remaining contents into application equipment or a mix tank and continue to drain for 10 seconds after the flow begins to drip. Hold container upside down over application equipment or mix tank and continue to drain for 10 seconds after the flow begins to drip. Hold container upside down over application equipment or mix tank and continue to drain for 10 seconds after the flow begins to drip. Hold container upside down over application equipment or mix tank and continue to drain for 10 seconds after the flow begins to drip. Hold container upside down over application equipment or mix tank and continue to drain for 10 seconds after the flow begins to drip. Hold container upside down over application equipment or mix tank and continue to drain for 10 seconds after the flow begins to drip. Hold container upside down over application equipment or mix tank and continue to drain for 10 seconds after the flow begins to drip. Hold container upside down over application equipment or mix tank and continue to drain for 10 seconds after the flow begins to drip. Hold container upside down over application equipment or mix tank and continue to drain for 10 seconds after the flow begins to drip.

#### Refillable containers larger than 5 gallons:

**Container Handling:** Refillable container. Refill this container with pesticide only. Do not reuse this container for any other purpose.

Cleaning the container before final disposal is the responsibility of the person disposing of the container. Cleaning before refilling is the responsibility of the refiller. To clean the container before final disposal, empty the remaining contents from this container into application equipment or a mix tank. Fill the container about 10% full with water. Agitate vigorously or recirculate water with the pump for two minutes. Pour or pump rinsate into application equipment or rinsate collection system. Repeat this rinsing procedure two more times.

#### Nonrefillable containers larger than 5 gallons:

**Container Handling:** Nonrefillable container. Do not reuse or refill this container. Offer for recycling if available, or puncture and dispose of in a sanitary landfill, or by incineration, or by other procedures allowed by state and local authorities.

Triple rinse or pressure rinse container (or equivalent) promptly after emptying. **Triple rinse** as follows: Empty the remaining contents into application equipment or a mix tank. Fill the container 1/4 full with water. Replace and tighten closures. Tip container on its side and roll it back and forth, ensuring at least one complete revolution, for 30 seconds. Stand the container on its end and tip it back and forth several times. Turn the container over onto its other end and tip it back and forth several times. Empty the c<sup>cc</sup> rinsate into application equipment or a mix tank or store rinsate for later use or disposal. Repeat this<sup>cc</sup> procedure two more times. **Pressure rinse** as follows: Empty the remaining contents in 60 application equipment or a mix tank and continue to drain for 10 seconds after the flow begins to drip. Hold container upside down over application equipment or mix tank or collect rinsate for later use or disposal. Insert pressure rinsing nozzle in the side of the container, and rinse at about 40 psi for at least 30 seconds.

#### **Product Information**

GrazonNext<sup>®</sup> specialty herbicide controls broadleaf weeds, including invasive and noxious weeds, and certain woody plants\_on rangeland, permanent grass pastures (including grasses grown for hay\*), and Conservation Reserve Program (CRP) acres, non-cropland areas such as rights-of-way, roadsides, non-irrigation ditch banks, and natural areas such as wildlife management areas, natural recreation areas, campgrounds, trailheads and trails, and grazed areas in and around these non-crop sites.

14/28

# \*Hay from grass treated with GrazonNext within the preceding 18-months can only be used on the farm or ranch where the product is applied unless allowed by supplemental labeling

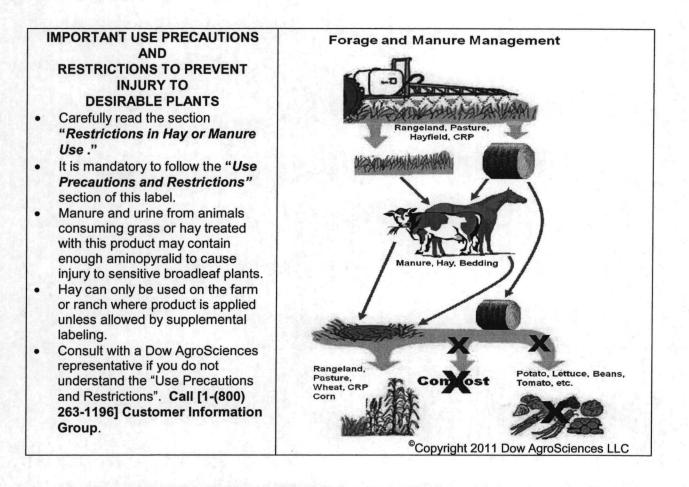
It is permissible to treat non-irrigation ditch banks, seasonally dry wetlands (such as flood plains, deltas, marshes, swamps, or bogs) and transitional areas between upland and lowland sites. GrazonNext can be used to the waters edge. Do not apply directly to water and take precautions to minimize spray drift onto water.

#### **Resistance Management Guidelines**

- Development of plant populations resistant to this herbicide mode of action is usually not a problem on rangeland, permanent grass pastures, or CRP, non-cropland sites since these sites receive infrequent pesticide applications.
- In croplands, use an effective integrated pest management (IPM) program, integrating tillage or other mechanical methods, crop rotation or other cultural control methods into weed control programs whenever practical.
- Similar looking biotypes of a given weed species occurring in a treated area may vary in their susceptibility to a herbicide. Application of a herbicide below its recommended rate may allow more tolerant weeds to survive and a shift to more tolerant biotypes within the treated area.
- Where identified, spreading of resistant weeds to other fields may be prevented by cleaning harvesting and tillage equipment before moving to other areas and by planting weed-free seed.
- Contact your extension specialist, certified crop consultant, or Dow AgroSciences representative for the latest resistance management information.

#### **Use Precautions and Restrictions**

Consult with a Dow AgroSciences representative if you do not understand the "Use Precautions and Restrictions." Call (1-800-263-1196) for more information.



- Do not use grasses treated with GrazonNext in the preceding 18-months for hay intended for export outside the United States.
- Hay from areas treated with GrazonNext in the preceding 18-months CANNOT be distributed or made available for sale off the farm or ranch where harvested unless allowed by supplemental labeling.
- Hay from areas treated with GrazonNext in the preceding 18-months CANNOT be used for silage, haylage baylage and green chop unless allowed by supplemental labeling.
- Do not move hay made from grass treated with GrazonNext within the preceding 18-months off farm unless allowed by supplemental labeling.
- Do not use hay or straw from areas treated with GrazonNext within the preceding 18-months or manure from animals feeding on hay treated with GrazonNext in compost.
- Do not use grasses treated with GrazonNext in the preceding 18-months for seed production.

15/28

- This product is not intended for reformulation or repackaging into other end-use products.
- Maximum Application Rate: Do not broadcast apply more than 42 fl oz (2.6 pints) per acre of GrazonNext per year. The total amount of GrazonNext applied broadcast, as a re-treatment, and/or spot treatment per year must not exceed 42 fl oz (2.6 pints) per acre. Spot treatments may be applied at an equivalent broadcast rate of up to 84 fl oz of GrazonNext per acre per annual growing season; however, not more than 50% of an acre may be treated at that rate.
- Avoiding Injury to Non-Target Plants: Do not aerially apply GrazonNext within 50 feet of a border downwind (in the direction of wind movement), or allow spray drift to come in contact with, any broadleaf crop or other desirable broadleaf plants, including, but not limited to, alfalfa, cotton, dry beans, flowers, grapes, lettuce, potatoes, radishes, soybeans, sugar beets, sunflowers, tobacco, tomatoes or other broadleaf or vegetable crop, fruit trees, ornamental plants, or soil where sensitive crops are growing or will be planted. Avoid application under conditions that may allow spray drift since very small quantities of spray may seriously injure crops. Read and consider the Precautions for Avoiding Spray Drift and Spray Drift Advisory at the end of this label to help minimize the potential for spray drift.
- GrazonNext is highly active against many broadleaf plant species. Do not use this product on areas where loss of desirable broadleaf forage plants, including legumes, cannot be tolerated.
- **Chemigation:** Do not apply this product through any type of irrigation system.
- **Do not contaminate water intended for irrigation or domestic purposes.** Do not treat inside banks or bottoms of irrigation ditches, either dry or containing water, or other channels that carry water that may be used for irrigation or domestic purposes.
- Do not apply this product to lawns, turf, ornamental plantings, urban walkways, driveways, tennis courts, golf courses, athletic fields, commercial sod operations, or other high-maintenance, fine turfgrass areas, or similar areas.
- Applications made during periods of intense rainfall, to soils saturated with water, surfaces paved with
  materials such as asphalt or concrete, or soils through which rainfall will not readily penetrate may
  result in runoff and movement of this product. Injury to crops may result if treated soil and/or runoff
  water containing this product is washed, or moved onto land used to produce crops. Exposure to this
  product may injure or kill susceptible crops and other plants, such as grapes, soybeans, tobacco,
  sensitive ornamentals. Do not treat frozen soil where runoff could damage sensitive plants.
- Trees adjacent to or in a treated area can occasionally be affected by root uptake of GrazonNext through movement into the soil. Do not apply GrazonNext within the root zone of desirable trees unless such injury can be tolerated. Use special caution near roses, and leguminous trees such as locusts, redbud, mimosa, and caragana.
- **Crop Rotation:** Do not rotate non-cropland to cropland for one year following an application of GrazonNext. Cereals and corn can be planted one year after treatment. Most broadleaf crops are more sensitive and can require **at least** 2 years depending on the crop and environmental conditions. Do not plant a broadleaf crop until an adequately sensitive field bioassay shows that the level of aminopyralid present in the soil will not adversely affect that broadleaf crop.
- Seeding grasses:
  - Preemergence: Grasses may be reseeded in the fall following an application of GrazonNext applied in the spring or early summer.
  - Postemergence: During the season of establishment, GrazonNext should be applied only after perennial grasses are well established (have developed a good secondary root system and show good vigor). Most perennial grasses are tolerant to GrazonNext at this stage of development. GrazonNext may suppress certain established grasses, such as smooth bromegrass (*Bromus inermis*), especially when plants are stressed by adverse environmental conditions. Plants should recover from this transient suppression with the onset of environmental conditions favorable to grass growth and upon release from weed competition.
- Seeding Legumes: Do not plant forage legumes until a soil bioassay has been conducted to determine if aminopyralid residues remaining in the soil will adversely affect the legume establishment.
- **Grazing and Haying Restrictions:** There are no restrictions on grazing following application of GrazonNext at labeled rates. Do not harvest forage for hay within 7 days of GrazonNext application. Cutting hay too soon after spraying weeds can compromise the weed control. Wait 14 days prior to

cutting grass hay to allow for maximum herbicide activity. Do not transfer grazing animals from areas treated with GrazonNext to areas where sensitive broadleaf crop occur without first allowing 3 days of grazing on an untreated pasture. Otherwise, urine and manure may contain enough aminopyralid to cause injury to sensitive broadleaf plants.

- Grazing Poisonous Plants: Herbicide application may increase palatability of certain poisonous plants. Do not graze treated areas until poisonous plants are dry and no longer palatable to livestock.
- Restrictions in Hay or Manure Use:
  - Do not use treated plant residues, including hay or straw from areas treated within the preceeding 18-months, in compost, mulch or mushroom spawn.
  - Do not use manure from animals that have grazed forage or eaten hay harvested from treated areas within the previous 3 days, in compost, mulch or mushroom spawn.
  - Do not spread manure from animals that have grazed or consumed forage or hay from treated areas within the previous 3 days on land used for growing broadleaf crops.
  - Manure from animals that have grazed forage or eaten hay harvested from aminopyralid-treated areas within the previous 3 days may only be used on pasture grasses, grass grown for seed, and wheat and corn.
  - Do not plant a broadleaf crop (including soybeans, sunflower, tobacco, vegetables, field beans, peanuts, and potatoes) in fields treated with manure from animals that have grazed forage or eaten hay harvested from aminopyralid-treated areas until an adequately sensitive field bioassay is conducted to determine that the aminopyralid residues in the soil is at level that is not injurious to the crop to be planted.
  - Do not plant a broadleaf crop in fields treated in the previous year with manure from animals that have grazed forage or eaten hay harvested from aminopyralid-treated areas until an adequately sensitive field bioassay is conducted to determine that the aminopyralid concentration in the soil is at level that is not injurious to the crop to be planted.
  - To promote herbicide decomposition, plant residues should be evenly incorporated in the surface soil or burned. Breakdown of aminopyralid in plant residues or manure is more rapid under warm, moist soil conditions and may be accelerated by supplemental irrigation.
- Field Bioassay Instructions: In fields previously treated with this product, plant short test rows of the intended rotational crop across the original direction of application in a manner to sample variability in field conditions such as soil texture, soil organic matter, soil pH, rainfall pattern or drainage. The field bioassay can be initiated at any time between harvest of the treated crop and the planting of the intended rotational crop. Observe the test crop for symptoms of herbicidal activity, such as poor stand (effect on seed germination), chlorosis (yellowing), and necrosis (dead leaves or shoots), or stunting (reduced growth). If herbicidal symptoms do not occur, the test crop can be grown. If there is apparent herbicidal activity, do not plant the field to the intended rotational crop; plant only to wheat, forage grasses, native grasses or grasses grown for hay.

#### **Sprayer Clean-Out Instructions**

## It is recommended that separate spray equipment be used on highly sensitive crops such as tobacco, soybeans, peanuts, and tomatoes.

Do not use spray equipment used to apply GrazonNext for other applications to land planted to, or to be planted to, crops or desirable sensitive plants, unless it has been determined that all residues of this herbicide has been removed by thorough cleaning of equipment.

Equipment used to apply GrazonNext should be thoroughly cleaned before reusing to apply any other chemicals as follows.

- 1. Rinse and flush application equipment thoroughly after use. Dispose of rinse water away from water supplies.
- 2. Rinse a second time, adding 1 quart of household ammonia or tank cleaning agent for every 25 gallons of water. Circulate the solution through the entire system so that all internal surfaces are contacted (15 to 20 minutes). Let the solution stand for several hours, preferably overnight.
- 3. Flush the solution out of the spray tank through the boom.
- 4. Rinse the system twice with clean water, recirculating and draining each time.
- 5. Spray nozzles and screens should be removed and cleaned separately.

18/28

#### **Application Methods**

Apply the recommended rate of GrazonNext as a coarse low-pressure spray. Do not apply this product with mist blower systems that deliver very fine spray droplets. Use of mist blower equipment can reduce weed control and increase spray drift potential.

Spray volume should be sufficient to uniformly cover foliage. Increase spray volume to ensure thorough and uniform coverage when target vegetation is tall and/or dense. To enhance foliage wetting and coverage, an approved non-ionic agricultural surfactant may be added to the spray mixture as recommended by the surfactant label.

**Ground Broadcast Application:** Higher spray volumes (greater than 10 gallons per acre) generally provides better coverage and better control, particularly in dense and/or tall foliage.

Aerial Broadcast Application: Do not apply less than 2 gallons per acre total spray volume. Five gallons per acre or greater will generally provide better coverage and better control, particularly in dense and/or tall foliage.

**High-Volume Foliar Application:** High volume foliar treatments may be applied at rates equivalent to a maximum of 42 fl oz (2.6 pints) per acre per annual growing season. Use sufficient spray volume to thoroughly and uniformly wet foliage and stems.

**Spot Application:** Spot treatments may be applied at rates equivalent to broadcast-applied rate of up to a maximum of 84 fl oz (5.2 pints) on 50% of the treated field. Spray volume should be sufficient to thoroughly and uniformly wet weed foliage. Repeat treatments may be made, but the total amount of GrazonNext applied must not exceed 42 fl oz (2.6 pints) per acre per year (see comments in the Use Precautions and Restrictions section above on Maximum Application Rate).

Table 1: Amount of GrazonNext herbicide (in fl oz) to mix in 3 gallon of water

	Rates					
GPA	24 fl oz/A	32 fl oz/A	42 fl oz/A			
20	3.6	4.8	6.3			
30	2.4	3.2	4.2			
40	1.8	2.4	3.2			
50_	1.4	1.9	2.5			
60	1.2	1.6	2.1			
70	1.0	1.4	1.8			
80	0.9	1.2	1.6			
90_	0.8	1.1	1.4			
100	0.7	1.0	1.3			

GrazonNext Amount (In fl oz) To Mix In 3 Gal Of Water With Various Application

**Table 2:** Application rates in the table below are based on treating an area of 1000 sq ft. An area of 1000 sq ft is about 10.5 by 10.5 yards in size. Mix the amount of GrazonNext (fl oz or milliliters) corresponding to the desired broadcast rate in 0.5 to 2.5 gallons of water, depending upon the spray volume required to treat 1000 sq ft. A delivery volume of 0.5 gallons per 1000 sq ft is equivalent to 22 gallons per acre and 2.5 gallons per 1000 sq ft is equivalent to 109 gallons per acre.

Amount of GrazonNext per 1000 sq ft to Equal Broadcast Rate				
Broadcast Rate		Amount of GrazonNext per 1000 sq ft		
(fl oz/acre) (pt/acre) (fl oz) (m		(mL)		

24	1.5	0.55	16.3
32	2	0.74	21.7
42	2.6	0.96	28.5

Note: 1 mL = 1cc and 1 fluid ounce (fl oz) = 29.6 milliliters (mL) = 2 tablespoons = 6 teaspoons

To calculate the amount of GrazonNext for areas larger than 1000 sq ft: Multiply the table value (fl oz or milliliters) by the area to be treated in "thousands" of square feet. For example, if the area to be treated is 3500 sq ft, multiply the table value by 3.5 (3500 sq ft divided by 1000 sq ft = 3.5).

#### **Mixing Instructions**

#### Mixing with Water

To prepare the spray, add about half the required amount of water in the spray tank. Then, with agitation, add the recommended amount of GrazonNext and other registered tank mix herbicides. Finally, with continued agitation, add the rest of the water and additives such as surfactants or drift control and deposition aids.

Addition of Surfactants or Adjuvants on All Labled Use Sites: The addition of a high quality non-ionic surfactant (of at least 80% active ingredient) at 0.25 to 0.5 % volume per volume (1 to 2 quarts per 100 gallons of spray) is recommended to enhance herbicide activity under adverse environmental conditions (such as, high temperature, low relative humidity, drought conditions, dusty plant surfaces) or when weeds are heavily pubescent or more mature.

#### Tank Mixing with Other Herbicides

GrazonNext at rates of up to 42 fl oz (2.6 pints) per acre may be mixed with labeled rates of other labeled herbicides to broaden the spectrum of weeds controlled or to improve control of certain weeds. GrazonNext may be applied in tank mix combination with labeled rates of other herbicides provided: (1) the tank mix product is labeled for the timing and method of application for the use site to be treated and (2) mixing is not prohibited by the label of the registered tank mixed products, and (3) that the tank mix combination is physically compatible (see tank mix compatibility testing below). When tank mixing, use only in accordance with the restrictions, precautions and limitations on the respective product labels

- Read carefully and follow all applicable use directions, precautions, and limitations on the respective product labels.
- Do not exceed recommended application rates. If products containing the same active ingredient are mixed, do not exceed the maximum allowable active ingredient use rates.
- For direct injection or other spray equipment where the product formulations will be mixed in undiluted form, special care should be taken to ensure tank mix compatibility.
- Always perform a jar test to ensure the compatibility of products to be used in tank mixture.

#### **Tank Mixing Precautions:**

- For products packaged in water soluble packaging, do not tank mix with products containing boron or mix in equipment previously used to apply a product mixture containing boron unless the tank and spray equipment has been adequately cleaned. (See Sprayer Clean-Out instructions.)
- Always perform a (jar) test to ensure the compatibility of products to be used in tank mixture.

**Tank Mix Compatibility Testing:** Perform a jar test prior to mixing in a spray tank to ensure compatibility of GrazonNext and other pesticides or carriers. Use a clear glass jar with lid and mix ingredients in the same order and proportions as will be used in the spray tank. The mixture is compatible if the materials mix readily when the jar is inverted several times. The mixture should remain stable after standing for 1/2 hour or, if separation occurs, should readily mix if agitated. An incompatible mixture is indicated by separation into distinct layers that do not readily remix when agitated and/or the presence of flakes, precipitates, gels, or heavy oily film in the jar. Use of an appropriate compatibility agent may resolve mix incompatibility.

GrazonNext is usually compatible with liquid fertilizer solutions. It is anticipated that GrazonNext will not require a compatibility agent for mixing with fertilizers; however, a compatibility test (jar test) should be made prior to mixing. Jar tests are particularly important when a new batch of fertilizer or pesticide is used, when water sources change, or when tank mixture ingredients or concentrations are changed. Compatibility may be determined by mixing the spray components in the desired order and proportions in a clear glass jar before large scale mixing of spray components in the spray tank. Use of a compatibility agent is recommended to help obtain and maintain a uniform spray solution during mixing and application. Note: The lower the temperature of the liquid fertilizer solutions is more difficult than mixing with straight nitrogen fertilizer and should not be attempted without first conducting a successful compatibility jar test. Agitation in the spray tank must be vigorous to be comparable with jar test agitation. Apply the spray mixture the same day it is prepared while maintaining continuous agitation. Rinse the spray tank thoroughly after use.

**Note:** Foliar-applied liquid fertilizers themselves can cause yellowing of the foliage of forage grasses and other vegetation.

#### **Use Rates and Timing**

#### Do not use GrazonNext if loss of legumes species or other broadleaf species cannot be tolerated.

GrazonNext may be applied postemergence as a broadcast spray or as a spot application to control weeds listed on this label; weeds other than those listed may also be controlled by this herbicide. When a rate range is given, use a higher rate in the range to control weeds at advanced growth stages or under less-than-favorable growing conditions (e.g., drought stress) or for longer residual control. Best weed control results are obtained when spray volume is sufficient to provide uniform coverage of treated plants. For optimum uptake and translocation of the herbicide, avoid mowing, haying, shredding, burning or soil disturbance in treated areas for at least 7 days following application.

GrazonNext also provides preemergence control of germinating seeds or emerging seedlings of susceptible weeds and re-growth of certain perennial weeds following application. Weed establishment following GrazonNext application will depend upon application rate, season of application, and growing condition.

GrazonNext can provide long-term control of weeds. The length of control is dependent upon the application rate, condition and growth stage of target weeds, environmental conditions at and following application, and the density and vigor of competing desirable vegetation. Long-term broadleaf weed control is most effective where forage grasses are allowed to recover from overgrazing, drought, etc., and compete with weeds.

GrazonNext can be an important component of integrated vegetation management programs designed to renovate or restore desired non-cropland plant communities. To maximize and extend the benefits of weed control provided by GrazonNext, it is important that vegetation management practices, including grazing management, biological control agents, replanting, fertilization, prescribed fire, reseeding with desirable plants, etc., be used to increase the competitiveness of desired forages. Used as part of an integrated management program, GrazonNext can serve as a catalyst for rapid improvement of rangeland, permanent grass pasture, and CRP, and non-cropland sites by alleviating the adverse competitive effect of weeds on the yield and quality of forages and other desirable plant species. Agricultural and natural resources specialists with federal and state government agencies can provide guidance on best management practices and development of integrated vegetation management systems.

#### **Broadleaf Weeds Controlled**

The following weeds will be controlled at 1.5 to 2.6 pint/acre. For best results, apply when weeds are actively growing and conditions are favorable for plant growth. Use a higher rate in the rate range when

growing conditions are less than favorable, when weeds are mature, when weed foliage is tall and dense or when residual control is important. GrazonNext also provides preemergence control of germinating seeds or seedlings of susceptible weeds that emerge following application. Increasing application rate to the high end of the rate range specified will extend period of residual control.

	Weed Species	5	
Common Name	Scientific Name	Life Cycle***	Plant Family
	Rate Range: 1.5 to 2 pir	nts/acre	
bedstraw	Galium spp.	perennial	Rubiaceae
bedstraw, smooth	Galium mollugo	perennial	Rubiaceae
broomweed, annual*	Amphiachyris dracunculoides	annual	Asteraceae
carrot, wild*	Daucus carota	biennial	Apiaceae
Cinquefoil, hoary	Potentilla argentea	perennial	Rosaceae
cinquefoil, sulfur*,**	Potentilla recta	perennial	Rosaceae
clover, sweet	Melilotus officinalis	biennial	Fabaceae
clover, white	Trifolium repens	perennial	Fabaceae
cocklebur*	Xanthium strumarium	annual	Asteraceae
croton, woolly*,**	Croton capitatus	annual	Euphorbiaceae
crownvetch*	Securigera varia	perennial	Fabaceae
daisy, oxeye*,**	Leucanthemum vulgare	perennial	Asteraceae
falsedandelion, Carolina*	Pyrrhopappus carolinianus	annual/biennial	Asteraceae
fleabane, annual*	Erigeron annus	annual	Asteraceae
gumweed, curlycup	Grindelia squarrosa	biennial	Asteraceae
horsenettle, Carolina*,**	Solanum carolinense	perennial	Solanaceae
lettuce, prickly*	Lactuca serriola	annual	Asteraceae
pokeweed, common	Phytolacca americana	perennial	Phytolaccaceae
ragweed, common*,**	Ambrosia artemisiifolia	annual	Asteraceae
ragweed, western	Ambrosia psilostachya	perennial	Asteraceae
ragwort, tansy*,***	Senecio jacobaea	perennial	Asteraceae
sneezeweed, bitter*	Helenium amarum	annual	Asteraceae
starthistle, yellow*,***	Centaurea solstitialis	annual	Asteraceae
thistle, bull*,**	Cirsium vulgare	biennial	Asteraceae
thistle, musk*,**	Carduus nutans	biennial	Asteraceae
thistle, plumeless*,**	Carduus acanthoides	biennial	Asteraceae
vervain, blue*	Verbena hastata	perennial	Asteraceae
vervain, hoary*	Verbena stricta	perennial	Asteraceae
vetch, common*	Vicia sativa	annual	Fabaceae
woodsorrel, yellow*	Oxalis stricta	perennial	Oxalidaceae
wormwood, absinth*,**	Artemisia absinthium	perennial	Asteraceae
	Rate Range: 2 to 2.6 pin	ts/acre	
actinomeris, wingstem	Verbesina alternifolia	perennial	Asteraceae
amaranth, spiny*	Amaranthus spinosus	annual	Amaranthaceae
burdock, common*,**	Arctium minus	biennial	Asteraceae
buttercup, hairy*	Ranunculus sardous	perennial	Ranunculaceae
buttercup, tall*,**	Ranunculus acris	perennial	Ranunculaceae
camphorweed*	Heterotheca subaxillaris	annual	Asteraceae
chickweed, common*	Stellaria media	annual	Caryophyllaceae
chicory*	Cichorium intybus	perennial	Asteraceae
cudweed, purple	Gnaphalium purpureum	annual	Asteraceae
dandelion, common*	Taraxacum officinale	perennial	Asteraceae

#### Table 3: Broadleaf Weeds Controlled

(

dock, broadleaf*	Rumex obtusifolius	perennial	Polygonaceae
dock, curly*	Rumex crispus	perennial	Polygonaceae
dogfennel***	Eupatorium capillifolium	perennial	Asteraceae
evening primrose, cutleaf*	Oenothera laciniata	annual	Asteraceae
false dandelion, Carolina*	Tragopogon dubius	biennial	Asteraceae
fiddleneck, common	Amsinckia intermedia	annual	Boraginaceae
fireweed	Epilobium angustifolium	perennial	Onagracee
fleabane, annual*	Erigeron annus	annual	Asteraceae
goldenrod, Canada*	Solidago canadensis	perennial	Asteraceae
goldenrod, Missouri*	Solidago missouriensis	perennial	Asteraceae
goldenrod, rigid	Solidago rigida	perennial	Asteraceae
hawkweed, orange*,**	Hieracium aurantiacum	perennial	Asteraceae
hawkweed, yellow*,**	Hieracium pratense	perennial	Asteraceae
henbit*	Lamium amplexicaule	annual/biennial	Lamiaceae
horseweed*	Conyza canadensis	annual	Asteraceae
ironweed, tall	Vernonia gigantea	perennial	Asteraceae
ironweed, western	Vernonia baldwinii	perennial	Asteraceae
knapweed	Centaurea sp.	biennial	Asteraceae
knapweed, brown	Centaurea jacea	perennial	Asteraceae
knapweed, diffuse*,**	Centaurea diffusa	biennial	Asteraceae
knapweed, Russian*,**	Acroptilon repens	perennial	Asteraceae
knapweed, spotted*,**	Centaurea stoebe	biennial	Asteraceae
kudzu*,**	Pueraria montana	perennial	Fabaceae
lambsquarters, common*	Chenopodium album	annual	Chenopodiaceae
lespedeza, annual	Lespedeza striata	annual	Fabaceae
locust	Robinia pseudoacacia	perennial	Fabaceae
marshelder, annual*	Iva annua	annual	Asteraceae
mayweed, scentless*	Tripleurospermum	annual	Asteraceae
	perforata		
mayweed, stinking*,**	Anthemis cotula	annual	Asteraceae
medic, black*	Medicago lupulina	perennial	Fabaceae
Mexican-tea	Dysphania ambrosioides	annual/	Chenopodiaceae
		perennial	
mullein****	Verbascum spp.	biennial	Scrophulariaceae
partridgepea*	Chamaecrista fasciculata	annual	Fabaceae
plantain, broadleaf*	Plantago major	perennial	Plantaginaceae
plantain, buckhorn*	Plantago lanceolata	perennial	Plantaginaceae
rose, multiflora****	Rosa multiflora	perennial	Rosaceae
sicklepod*	Senna obtusifolia	annual	Fabaceae
smartweed, Pennsylvania	Polygonum pensylvanicum	annual	Polygonaceae
soda apple, tropical*,**	Solanum viarum	perennial	Solanaceae
sowthistle, perennial*,**	Sonchus arvensis	perennial	Asteraceae
sowthistle, prickly*	Sonchus asper	annual	Asteraceae
Spanish needles	Bidens bipinnata	annual	Asteraceae
starthistle, yellow*,**	Centaurea solstitialis	annual	Asteraceae
sunflower, common*	Helianthus annua	annual	Asteraceae
teasel*	Dipsacus spp.	biennial	Dipsacaceae
thistle, Canada*,**	Cirsium arvense	perennial	Asteraceae
		perennial biennial	Asteraceae Asteraceae

23/28

\*These plants are indicated to be invasive in the USDA-NRCS, PLANTS Database (http://plants.usda.gov/index.html).

- \*\*Plants designated as noxious weeds in at least one state (PLANTS Database, USDA-NRCS, http://plants.usda.gov/index.html).
- \*\*\*Spot treatment at rates up to 84 fl oz (5.2 pints) of GrazonNext may be particularly effective against dense patches of perennial broadleaf plants.
- \*\*\*\* apply during rosette stage
- \*\*\*\*\* see specific use recommendations below for multiflora rose.

#### **Specific Use Recommendations**

**Multiflora rose, individual plant treatment** - Use 42 fl oz of GrazonNext in 100 gal of water with 32 fl oz (0.25% v/v) of a non-ionic surfactant. Or, 32 fl oz of GrazonNext can be tank mixed with Remedy Ultra at 32 fl oz. Apply from full leaf through flowering. For best results, delay treatment for 9-12 months after mowing. Spot treatments may be applied at an equivalent broadcast rate of up to 84 fl oz of GrazonNext per acre per annual growing season; however, not more than 50% of an acre may be treated at that rate.

**Multiflora rose, broadcast treatment:** 32 to 42 fl oz of GrazonNext can be tank mixed with Remedy Ultra at 16 fl oz. Apply from full leaf through flowering. For best results, delay treatment for 9-12 months after mowing.

#### **Spray Drift Management**

Avoid application under conditions that may allow spray drift because very small quantities of spray, which may not be visible, may seriously injure crops. This product should be applied only when the potential for drift to adjacent sensitive areas (e.g., residential areas, bodies of water, known habitat for threatened or endangered species, non-target crops and other plants) is minimal (e.g., when wind is blowing away from the sensitive areas. A drift control aid may be added to the spray solution to further reduce the potential for drift. If a drift control aid is used, follow the use directions and precautions on the manufacturer's label. Do not use a thickening agent with Microfoil, Thru-Valve booms, or other spray delivery systems that cannot accommodate thickened spray solutions.

A variety of factors including weather conditions (e.g., wind direction, wind speed, temperature, relative humidity) and method of application (e.g., ground, aerial, airblast, chemigation) can influence pesticide drift. The applicator must evaluate all factors and make appropriate adjustments when applying this product.

#### **Droplet Size**

When applying sprays that contain 2,4-D as the sole active ingredient, or when applying sprays that contain 2,4-D mixed with active ingredients that require a Coarse or coarser spray, apply only as a Coarse or coarser spray (ASAE standard 572) or a volume mean diameter of 385 microns or greater for spinning atomizer nozzles.

When applying sprays that contain 2,4-D mixed with other active ingredients that require a Medium or more fine spray, apply only as a Medium or coarser spray (ASAE standard 572) or a volume mean diameter of 300 microns or greater for spinning atomizer nozzles.

#### Wind Speed

Do not apply at wind speeds greater than 15 mph. Only apply this product if the wind direction favors ontarget deposition and there are not sensitive areas (including, but not limited to, residential areas, bodies of water, known habitat for nontarget species, nontarget crops) within 250 feet downwind. If applying a Medium spray, leave one swatch unsprayed at the downwind edge of the treated field.

#### **Temperature Inversions**

If applying at wind speeds less than 3 mph, the applicator must determine if: a) conditions of temperature inversion exist, or b) stable atmospheric conditions exist at or below nozzle height. Do not make applications into areas of temperature inversions or stable atmospheric conditions.

#### Susceptible Plants

Do not apply under circumstances where spray drift may occur to food, forage, or other plantings that might be damaged or crops thereof rendered unfit for sale, use or consumption. Susceptible crops include, but are not limited to, cotton, okra, flowers, fruit trees, grapes (in growing stage), fruit trees (foliage), soybeans (vegetative stage), ornamentals, sunflowers, tomatoes, beans, and other vegetables, or tobacco. Small amounts of spray drift that may not be visible may injure susceptible broadleaf plants.

#### **Other State and Local Requirements**

Applicators must follow all state and local pesticide drift requirements regarding application of 2,4-D herbicides. Where states have more stringent regulations, they must be observed.

#### Equipment

All aerial and ground application equipment must be properly maintained and calibrated using appropriate carriers or surrogates.

#### **Aerial Application**

The boom length must not exceed 75% of the wingspan or 90% of the rotor blade diameter.

Release spray at the lowest height consistent with efficacy and flight safety. Do not release spray at a height greater than 10 feet above the crop canopy unless a greater height is required for aircraft safety. This requirement does not apply to forestry or rights-of-way applications.

When applications are made with a crosswind, the swath will be displaced downwind. The applicator must compensate for this by adjusting the path of the aircraft upwind.

#### **Ground Boom Application**

Do not apply with a nozzle height greater than 4 feet above the crop canopy.

#### Non-Cropland Areas

GrazonNext may be applied alone or in tank mix combination to non-cropland areas, such as nonirrigation ditch banks, industrial and storage areas, airports, roadsides, railroad and utility rights-of-way, including grazed areas on these sites as an aerial or ground broadcast treatment, as a spot application, or as a high volume foliar application (see Application Methods section). Refer to the Broadleaf Weeds Controlled section for application rates recommended for specific broadleaf weeds.

#### Terms and Conditions of Use

If terms of the following Warranty Disclaimer, Inherent Risks of Use and Limitation of Remedies are not acceptable, return unopened package at once to the seller for a full refund of purchase price paid. To the extent permitted by law, otherwise, use by the buyer or any other user constitutes acceptance of the terms under Warranty Disclaimer, Inherent Risks of Use and Limitation of Remedies.

#### Warranty Disclaimer

Dow AgroSciences warrants that this product conforms to the chemical description on the label and is reasonably fit for the purposes stated on the label when used in strict accordance with the directions, subject to the inherent risks set forth below. To the extent permitted by law, Dow AgroSciences MAKES NO OTHER EXPRESS OR IMPLIED WARRANTY OF MERCHANTABILITY OR FITNESS FOR A PARTICULAR PURPOSE OR ANY OTHER EXPRESS OR IMPLIED WARRANTY.

#### Inherent Risks of Use

2512X

It is impossible to eliminate all risks associated with use of this product. Crop injury, lack of performance, or other unintended consequences may result because of such factors as use of the product contrary to label instructions (including conditions noted on the label, such as unfavorable temperatures, soil conditions, etc.), abnormal conditions (such as excessive rainfall, drought, tornadoes, hurricanes), presence of other materials, the manner of application, or other factors, all of which are beyond the control of Dow AgroSciences or the seller. To the extent permitted by law, all such risks shall be assumed by buyer.

#### **Limitation of Remedies**

To the extent permitted by law, the exclusive remedy for losses or damages resulting from this product (including claims based on contract, negligence, strict liability, or other legal theories), shall be limited to, at Dow AgroSciences' election, one of the following:

- 1. Refund of purchase price paid by buyer or user for product bought, or
- 2. Replacement of amount of product used.

To the extent permitted by law, Dow AgroSciences shall not be liable for losses or damages resulting from handling or use of this product unless Dow AgroSciences is promptly notified of such loss or damage in writing. To the extent permitted by law, in no case shall Dow AgroSciences be liable for consequential or incidental damages or losses.

The terms of the Warranty Disclaimer, Inherent Risks of Use and this Limitation of Remedies cannot be varied by any written or verbal statements or agreements. No employee or sales agent of Dow AgroSciences or the seller is authorized to vary or exceed the terms of the Warranty Disclaimer or this Limitation of Remedies in any manner.

<sup>®</sup>Trademark of Dow AgroSciences LLC

EPA accepted 08/04/11

26/28

# Supplemental Labeling

Dow AgroSciences LLC

9330 Zionsville Road

Indianapolis, IN 46268-1054 USA

Dow AgroSciences

# GrazonNext®

EPA Reg. No. 62719-587

For Distribution and Use Only in AL, AR, AZ, CO, FL, GA, ID, KS, KY, LA, MO, MS, MT, ND, NE, NM, NV, OK, SD, TN, TX, UT, WY

For Use on Grass Harvested for Hay Intended for Distribution or Sale Off the Farm or Ranch

For Use on Grass Harvested for Silage, Haylage, Baylage, or Green Chop Intended for Use On the Farm or Ranch

#### ATTENTION

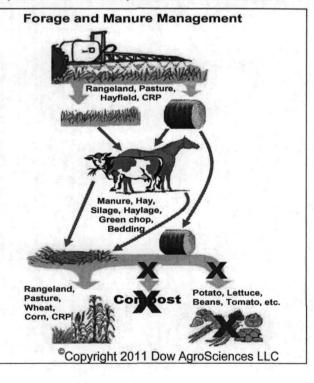
- It is a violation of Federal law to use this product in a manner inconsistent with its labeling.
- This labeling must be in the possession of the user at the time of application.
- Read the label affixed to the container for GrazonNext<sup>®</sup> herbicide before applying. Carefully follow all
  precautionary statements and applicable use directions.
- Use of GrazonNext according to this supplemental labeling is subject to all use precautions and limitations imposed by the label affixed to the container for GrazonNext.

#### **Use Precautions and Restrictions**

#### Consult with a Dow AgroSciences representative if you do not understand the "Use Precautions and Restrictions." Call (1-800-263-1196) for more information.

#### IMPORTANT USE PRECAUTIONS AND RESTRICTIONS TO PREVENT INJURY TO DESIRABLE PLANTS

- It is mandatory to follow the "Use Precautions and Restrictions" section of this product label.
- Manure and urine from animals consuming treated grass or forage may contain enough amnopyralid to cause injury to sensitive brodleaf plants.
- The Applicator must provide the land manager with a copy of the Dow AgroSciences Stewardship instructions regarding uses of forage from areas treated with aminopyralid.
- A printable version of the stewardship instructions can be found at www.aminopyralidstewardshipinstructions.com



- Do not use hay or straw from areas treated with GrazonNext within the preceding 18-months, or manure from animals feeding on hay treated with GrazonNext, in compost.
- Do not use grasses treated within the preceeding 18-months for seed production.
- **Grazing and Haying Restrictions:** There are no restrictions on grazing following application of GrazonNext at labeled rates. Do not harvest forage for hay within 7 days of GrazonNext application. Cutting hay too soon after spraying weeds can compromise the weed control. Wait 14 days prior to cutting grass hay to allow for maximum herbicide activity.
- **Transfer of Animals Feeding on GrazonNext-Treated Forage:** Do not transfer animals grazing or feeding on hay from areas treated with GrazonNext to areas where sensitive broadleaf crop occur without first allowing 3 days of grazing on an untreated pasture. Otherwise, urine and manure may contain enough aminopyralid to cause injury to sensitive broadleaf plants.
- **Grazing Poisonous Plants:** Herbicide application may increase palatability of certain poisonous plants. Do not graze treated areas until poisonous plants are dry and no longer palatable to livestock.

#### • Restrictions in Hay or Manure Use:

- Do not use treated plant residues, including hay or straw from areas treated within the preceding 18-months, in compost, mulch or mushroom spawn.
- Do not use manure from animals that have grazed forage or eaten hay harvested from treated areas within the previous 3 days, in compost, mulch or mushroom spawn.
- Do not spread manure from animals that have grazed or consumed forage or hay from treated areas within the previous 3 days on land used for growing broadleaf crops.
- Manure from animals that have grazed forage or eaten hay harvested from aminopyralid-treated areas within the previous 3 days may only be used on pasture grasses, grass grown for seed, wheat and corn.
- Do not plant a broadleaf crop (including soybeans, sunflower, tobacco, vegetables, field beans, peanuts, and potatoes) in fields treated with manure from animals that have grazed forage or eaten hay harvested from aminopyralid-treated areas until an adequately sensitive field bioassay is conducted to determine that the aminopyralid concentration in the soil is at level that is not injurious to the crop to be planted.
- Do not plant a broadleaf crop in fields treated in the previous year with manure from animals that have grazed forage or eaten hay harvested from aminopyralid-treated areas until an adequately sensitive field bioassay is conducted to determine that the aminopyralid concentration in the soil is at level that is not injurious to the crop to be planted.
- To promote herbicide decomposition, plant residues should be evenly incorporated in the surface soil or burned. Breakdown of aminopyralid in plant residues or manure is more rapid under warm, moist soil conditions and may be accelerated by supplemental irrigation.
- **Preharvest Interval:** Do not cut forage for hay within 7 days of application. For program lands, such as CRP, consult program rules to determine whether grass or hay may be used. The more restrictive requirements of the program rules or this label must be followed.
- Chemigation: Do not apply this product through any type of irrigation system.

S5E / GrazonNext MSTR Notific-09-21-11

- **Crop Rotation:** Do not rotate non-cropland to cropland for one year following an application of GrazonNext. Do not plant a broadleaf crop until an adequately sensitive field bioassay shows that the level of aminopyralid present in the soil will not adversely affect that broadleaf crop.
- Field Bioassay Instructions: In fields previously treated with this product, plant short test rows of the intended rotational crop across the original direction of application in a manner to sample variability in field conditions such as soil texture, soil organic matter, soil pH, rainfall pattern or drainage. The field bioassay can be initiated at any time between harvest of the treated crop and the planting of the intended rotational crop. Observe the test crop for symptoms of herbicidal activity, such as poor stand (effect on seed germination), chlorosis (yellowing), and necrosis (dead leaves or shoots), or stunting (reduced growth). If herbicidal symptoms do not occur, the test crop can be grown. If there is apparent herbicidal activity, do not plant the field to the intended rotational crop; plant only to wheat, forage grasses, native grasses or grasses grown for hay.
- **GrazonNext is highly active against many broadleaf plant species.** Do not use this product on areas where loss of desirable broadleaf forage plants, including legumes, cannot be tolerated.
- Trees adjacent to or in a treated area can occasionally be affected by root uptake of GrazonNext through movement into the soil. Do not apply GrazonNext within the root zone of desirable trees unless such injury can be tolerated. Use special caution near roses, and leguminous trees such as locusts, redbud, mimosa, and caragana.

Expiration Date: August 10, 2014

<sup>®</sup>Trademark of Dow AgroSciences LLC

R366-008 EPA Accepted: 08/04/11 Replaces: Initial 28/2X