

## UNITED STATES ENVIRONMENTAL PROTECTION AGENCY WASHINGTON, D.C. 20460

OFFICE OF PREVENTION, PESTICIDES AND TOXIC SUBSTANCES

September 18, 2008

Mr. Kenneth D. Racke Regulatory Manager Dow AgroSciences LLC 9330 Zionsville Road Indianapolis, IN 46268

Subject:

Label Amendment and Brand Name Change

Blackhawk (EPA Reg. No. 62719-523)

Application Dated June 17, 2008

Decision Number 397645

Dear Mr. Racke:

The brand name change from Success OPTIM (EPA Reg. No. 62719-523) to Blackhawk is acceptable and has been changed in the Agency's files for this product.

In addition, the above referenced amendment, submitted in connection with registrations under Federal Insecticide, Fungicide, and Rodenticide Act, as amended, is acceptable subject to the following comments:

- In all Storage and Disposal sections, please change the term "Container Reuse" to "Container Handling" to prevent the implication that nonrefillable containers could be reused.
- In the Storage and Disposal section for nonrefillable rigid containers (both in the base labels and in the label booklet), please move the sentence "Offer for recycling if available" to below the rinsing instructions and revise to read as follows: "Then offer for recycling if available, or puncture and dispose of in a sanitary landfill, or by incineration, or by other procedures allowed by state and local authorities." This provides the user with additional information on how to dispose of the cleaned container if recycling is not available.

- In the Storage and Disposal section for refillable rigid containers (both in the base labels and in the label booklet), please add the sentence "Then offer for recycling if available, or puncture and dispose of in a sanitary landfill, or by incineration, or by other procedures allowed by state and local authorities" below the rinsing instructions. This provides the user with information on how to dispose of the cleaned refillable container at the end of its useful life.
- In the Storage and Disposal section for nonrigid containers (both in the base labels and in the label booklet), please change the sentence "Offer for recycling if available" to "Completely empty bag into application equipment. Then offer for recycling if available, or dispose of in a sanitary landfill, or by incineration, or by other procedures allowed by state and local authorities." This provides the user with additional information on how to dispose of the empty container if recycling is not available.
- On page 16 in the Use of Adjuvants paragraph, change the phrase "...is required" to "...is necessary for pest control" to avoid the implication that penetration into waxy leaf surfaces is required by the label.
- On page 19 in the Asparagus directions for use, move the bullet "Do not make more than 3 applications per crop" from the Restrictions list to the Resistance Management paragraph.
- On page 28 in the Fruiting Vegetables and Okra directions for use, under Restrictions, change the bullet "Do not apply to seedling fruiting vegetables grown for transplant..." to "Do not apply to seedling fruiting vegetables and okra grown for transplant..." since the list of fruiting vegetables on page 27 does not include okra.
- On page 33 in the Pome Fruits directions for use, move the bullet "Do not apply more than 3 sprays targeted at leafrollers per season" from the Restrictions list to the Resistance Management paragraph.
- On page 37 in the Small Cereal Grains and Grain Amaranth directions for use, and on page 38 in the Sorgum directions for use delete the bullet "Do not allow cattle to graze treated area until spray has dried" that appears under Restrictions, as this may appear to conflict with the forage preharvest interval.
- On page 39 in the Stone Fruit directions for use, move the bullet "Do not apply more than 3 sprays targeted at leafrollers per season" from the Restrictions list to the Resistance Management paragraph.
- On page 40 in the Strawberries directions for use, move the bullet "Do not make more than 5 applications per year" from the Restrictions list to the Resistance Management paragraph.

- On page 43 in the Tree Fruits directions for use, move the bullet "Do not apply Blackhawk more than 2 times per year" from the Restrictions list to the Resistance Management paragraph.
- On page 44 in the Tree Nuts and Pistachios directions for use, move the bullet "Do not apply more than 3 sprays targeted at leafrollers per season" from the Restrictions list to the Resistance Management paragraph.

Please submit 3 copies of final, printed labeling prior to releasing the product for shipment. If you have any questions concerning this action, please contact me at (703) 308-8059.

Sincerely,

Kimberly Nesei Product Manager 11

Insecticide Branch

Registration Division (7505P)

Enclosure: Blackhawk label stamped "Accepted with Comments"

4 7 45

(Base label for rigid containers 5 gal or less):

## Blackhawk™

Naturalyte<sup>®</sup> Insect Control

For control of lepidopterous larvae (worms or caterpillars), leafminers, thrips and red imported fire ants.

Group	5	INSECTICIDE
Active Ingredient:		
spinosad		
(a mixture of spi	nosvn A	
and spinosyn D)		36%
Other Ingredients		
		100%
Contains 36% active ing	redient on a w	eight basis.

ACCEPTED
With COMMENTS
In EPA Letter Dated:

9/18/08

Under the Federal Insecticide, Fungicide and Rodenticide Act, As amended, for the pesticide Registered under EPA Reg. No:

102719-523

#### Keep Out of Reach of Children

U.S. Patent No. 5,362,634 and 5,496,931

#### **Precautionary Statements**

#### Personal Protective Equipment (PPE)

#### Applicators and other handlers must wear:

- Long-sleeved shirt and long pants
- Shoes plus socks
- Chemical-resistant gloves (such as natural rubber, selection category A)

Follow manufacturer's instructions for cleaning/maintaining PPE. If no such instructions for washables, use detergent and hot water. Keep and wash PPE separately from other laundry.

#### **User Safety Recommendations**

Users should:

- Wash hands before eating, drinking, chewing gum, using tobacco or using the toilet.
- · Remove clothing immediately if pesticide gets inside. Then wash thoroughly and put on clean clothing.

#### **Environmental Hazards**

This product is toxic to bees exposed to treatment for 3 hours following treatment. Do not apply this pesticide to blooming, pollen-shedding or nectar-producing parts of plants if bees may forage on the plants during this time period. This product is toxic to aquatic invertebrates. Do not apply directly to water, to areas where surface water is present or to intertidal areas below the mean high water mark. Do not contaminate water when disposing of equipment washwaters.

#### **Agricultural Use Requirements**

Use this product only in accordance with its labeling and with the Worker Protection Standard, 40 CFR Part 170. Refer to the label booklet under "Agricultural Use Requirements" in the Directions for Use section for information about this standard.

#### Storage and Disposal

Do not contaminate water, food, or feed by storage and disposal.

Pesticide Storage: Store in original container only.

**Pesticide Disposal:** Wastes resulting from the use of this product must be disposed of on site or at an approved waste disposal facility.

Container Reuse: Nonrefillable container. Do not reuse or refill this container. Offer for recycling if available.

Triple rinse or pressure rinse container (or equivalent) promptly after emptying. **Triple rinse** as follows: Empty the remaining contents into application equipment or a mix tank and drain for 10 seconds after the flow begins to drip. Fill the container 1/4 full with water and recap. Shake for 10 seconds. Pour rinsate into application equipment or a mix tank or store rinsate for later use or disposal. Drain for 10 seconds after the flow begins to drip. Repeat this procedure two more times. **Pressure rinse** as follows: Empty the remaining contents into application equipment or a mix tank and continue to drain for 10 seconds after the flow begins to drip. Hold container upside down over application equipment or mix tank or collect rinsate for later use or disposal. Insert pressure rinsing nozzle in the side of the container, and rinse at about 40 psi for at least 30 seconds. Drain for 10 seconds after the flow begins to drip.

#### Refer to label booklet for Directions for Use.

Notice: Read the entire label. Use only according to label directions. Before using this product, read Warranty Disclaimer, Inherent Risks of Use, and Limitation of Remedies at end of label booklet. If terms are unacceptable, return at once unopened.

In case of emergency endangering health or the environment involving this product, call 1-800-992-5994.

EPA Reg. No. 62719-523

TMTrademark of Dow AgroSciences LLC
Produced for
Dow AgroSciences LLC
9330 Zionsville Road
Indianapolis, IN 46268

Net Weight	
------------	--

7 45

(Base label for nonrigid containers any size):

## Blackhawk™

### Naturalyte® insect Control

For control of lepidopterous larvae (worms or caterpillars), leafminers, thrips and red imported fire ants.

Group	5	INSECTICIDE
Active Ingredient:		
spinosad		
(a mixture of sp	oinosyn A	,
and spinosyn D	))	36%
Other Ingredients	·····	64%
Total		100%

Contains 36% active ingredient on a weight basis.

U.S. Patent No. 5,362,634 and 5,496,931

#### Keep Out of Reach of Children

#### **Precautionary Statements**

#### Personal Protective Equipment (PPE)

Applicators and other handlers must wear:

- Long-sleeved shirt and long pants
- · Shoes plus socks
- Chemical-resistant gloves (such as natural rubber, selection category A)

Follow manufacturer's instructions for cleaning/maintaining PPE. If no such instructions for washables, use detergent and hot water. Keep and wash PPE separately from other laundry.

#### **User Safety Recommendations**

Users should:

- Wash hands before eating, drinking, chewing gum, using tobacco or using the toilet.
- Remove clothing immediately if pesticide gets inside. Then wash thoroughly and put on clean clothing.

#### **Environmental Hazards**

This product is toxic to bees exposed to treatment for 3 hours following treatment. Do not apply this pesticide to blooming, pollen-shedding or nectar-producing parts of plants if bees may forage on the plants during this time period. This product is toxic to aquatic invertebrates. Do not apply directly to water, to areas where surface water is present or to intertidal areas below the mean high water mark. Do not contaminate water when disposing of equipment washwaters.

#### **Agricultural Use Requirements**

Use this product only in accordance with its labeling and with the Worker Protection Standard, 40 CFR Part 170. Refer to the label booklet under "Agricultural Use Requirements" in the Directions for Use section for information about this standard.

#### Storage and Disposal

Do not contaminate water, food, or feed by storage and disposal.

Pesticide Storage: Store in original container only.

Pesticide Disposal: Wastes resulting from the use of this product must be disposed of on site or at an

approved waste disposal facility.

Container Reuse: Nonrefillable container. Do not reuse or refill this container. Offer for recycling if

available.

#### Refer to label booklet for Directions for Use.

Notice: Read the entire label. Use only according to label directions. Before using this product, read Warranty Disclaimer, Inherent Risks of Use, and Limitation of Remedies at end of label booklet. If terms are unacceptable, return at once unopened.

In case of emergency endangering health or the environment involving this product, call 1-800-992-5994.

EPA Reg. No. 62719-523

EPA Est.

®™Trademark of Dow AgroSciences LLC
Produced for
Dow AgroSciences LLC
9330 Zionsville Road
Indianapolis, IN 46268

Net Weight \_\_\_\_

(Base label for refillable rigid containers greater than 5 gal):

## Blackhawk™

## Naturalyte® insect Control

For control of lepidopterous larvae (worms or caterpillars), leafminers, thrips and red imported fire ants.

Group	5	INSECTICIDE
Active Ingredient:	•	
spinosad		
(a mixture of s	pinosyn A	
and spinosyn	D)	<i></i> 36%
Other Ingredients	·	64%
Total		100%
Contains 36% active in	ngredient on a we	eight basis.

U.S. Patent No. 5,362,634 and 5,496,931

### Keep Out of Reach of Children

### **Precautionary Statements**

#### Personal Protective Equipment (PPE)

Applicators and other handlers must wear:

- · Long-sleeved shirt and long pants
- · Shoes plus socks
- Chemical-resistant gloves (such as natural rubber, selection category A)

Follow manufacturer's instructions for cleaning/maintaining PPE. If no such instructions for washables, use detergent and hot water. Keep and wash PPE separately from other laundry.

#### **User Safety Recommendations**

Users should:

- · Wash hands before eating, drinking, chewing gum, using tobacco or using the toilet.
- Remove clothing immediately if pesticide gets inside. Then wash thoroughly and put on clean clothing.

#### **Environmental Hazards**

This product is toxic to bees exposed to treatment for 3 hours following treatment. Do not apply this pesticide to blooming, pollen-shedding or nectar-producing parts of plants if bees may forage on the plants during this time period. This product is toxic to aquatic invertebrates. Do not apply directly to water, to areas where surface water is present or to intertidal areas below the mean high water mark. Do not contaminate water when disposing of equipment washwaters.

#### Agricultural Use Requirements

Use this product only in accordance with its labeling and with the Worker Protection Standard, 40 CFR Part 170. Refer to the label booklet under "Agricultural Use Requirements" in the Directions for Use section for information about this standard.

Page 6

#### Storage and Disposal

Do not contaminate water, food, or feed by storage and disposal.

Pesticide Storage: Store in original container only.

Pesticide Disposal: Wastes resulting from the use of this product must be disposed of on site or at an

approved waste disposal facility.

Container Reuse: Refillable container. Refill this container with pesticide only. Do not reuse this

container for any other purpose.

Cleaning the container before final disposal is the responsibility of the person disposing of the container. Cleaning before refilling is the responsibility of the refiller. To clean the container before final disposal, empty the remaining contents from this container into application equipment or a mix tank. Fill the container about 10% full with water and, if possible, spray all sides while adding water. If practical, agitate vigorously or recirculate water with the pump for two minutes. Pour or pump rinsate into application equipment or rinsate collection system. Repeat this rinsing procedure two more times.

#### Refer to label booklet for Directions for Use.

Notice: Read the entire label. Use only according to label directions. Before using this product, read Warranty Disclaimer, Inherent Risks of Use, and Limitation of Remedies at end of label booklet. If terms are unacceptable, return at once unopened.

In case of emergency endangering health or the environment involving this product, call 1-800-992-5994.

EPA Reg. No. 62719-523

EPA Est. \_\_\_\_\_

<sup>®</sup>™Trademark of Dow AgroSciences LLC
Produced for
Dow AgroSciences LLC
9330 Zionsville Road
Indianapolis, IN 46268

Net Weight \_\_\_\_

10745

(Base label for nonrefillable rigid containers larger than 5 gal):

## Blackhawk™

## Naturalyte® Insect Control

For control of lepidopterous larvae (worms or caterpillars), leafminers, thrips and red imported fire ants.

36%
64%
100%

U.S. Patent No. 5,362,634 and 5,496,931

#### Keep Out of Reach of Children

#### **Precautionary Statements**

#### **Personal Protective Equipment (PPE)**

Applicators and other handlers must wear:

- · Long-sleeved shirt and long pants
- Shoes plus socks
- Chemical-resistant gloves (such as natural rubber, selection category A)

Follow manufacturer's instructions for cleaning/maintaining PPE. If no such instructions for washables, use detergent and hot water. Keep and wash PPE separately from other laundry.

#### **User Safety Recommendations**

Users should:

- · Wash hands before eating, drinking, chewing gum, using tobacco or using the toilet.
- Remove clothing immediately if pesticide gets inside. Then wash thoroughly and put on clean clothing.

#### **Environmental Hazards**

This product is toxic to bees exposed to treatment for 3 hours following treatment. Do not apply this pesticide to blooming, pollen-shedding or nectar-producing parts of plants if bees may forage on the plants during this time period. This product is toxic to aquatic invertebrates. Do not apply directly to water, to areas where surface water is present or to intertidal areas below the mean high water mark. Do not contaminate water when disposing of equipment washwaters.

#### **Agricultural Use Requirements**

Use this product only in accordance with its labeling and with the Worker Protection Standard, 40 CFR Part 170. Refer to the label booklet under "Agricultural Use Requirements" in the Directions for Use section for information about this standard.

Page 8

11 2 45

#### Storage and Disposal

Do not contaminate water, food, or feed by storage and disposal.

Pesticide Storage: Store in original container only.

**Pesticide Disposal:** Wastes resulting from the use of this product must be disposed of on site or at an approved waste disposal facility.

Container Reuse: Nonrefillable container. Do not reuse or refill this container. Offer for recycling if

Triple rinse or pressure rinse container (or equivalent) promptly after emptying. **Triple rinse** as follows: Empty the remaining contents into application equipment or a mix tank. Fill the container 1/4 full with water. Replace and tighten closures. Tip container on its side and roll it back and forth, ensuring at least one complete revolution, for 30 seconds. Stand the container on its end and tip it back and forth several times. Turn the container over onto its other end and tip it back and forth several times. Empty the rinsate into application equipment or a mix tank or store rinsate for later use or disposal. Repeat this procedure two more times. **Pressure rinse** as follows: Empty the remaining contents into application equipment or a mix tank and continue to drain for 10 seconds after the flow begins to drip. Hold container upside down over application equipment or mix tank or collect rinsate for later use or disposal. Insert pressure rinsing nozzle in the side of the container, and rinse at about 40 psi for at least 30 seconds. Drain for 10 seconds after the flow begins to drip.

#### Refer to label booklet for Directions for Use.

Notice: Read the entire label. Use only according to label directions. Before using this product, read Warranty Disclaimer, Inherent Risks of Use, and Limitation of Remedies at end of label booklet. If terms are unacceptable, return at once unopened.

In case of emergency endangering health or the environment involving this product, call 1-800-992-5994.

®TM Trademark of Dow AgroSciences LLC **Produced for** 

Produced for Dow AgroSciences LLC 9330 Zionsville Road Indianapolis, IN 46268

EPA Reg. No. 62719-523

EPA E	st	

Net Weight \_\_\_\_

12 2 45

(Label booklet cover):

## Blackhawk™

## Naturalyte® Insect Control

For control of lepidopterous larvae (worms or caterpillars), leafminers, thrips and red imported fire ants.

Active Ingredient:

spinosad

(a mixture of spinosyn A

Contains 36% active ingredient on a weight basis.

U.S. Patent No. 5,362,634 and 5,496,931

#### Keep Out of Reach of Children

#### **Agricultural Use Requirements**

Use this product only in accordance with its labeling and with the Worker Protection Standard, 40 CFR Part 170. Refer to the label booklet under "Agricultural Use Requirements" in the Directions for Use section for information about this standard.

Refer to inside of label booklet for additional precautionary information including Directions for Use.

Notice: Read the entire label. Use only according to label directions. Before using this product, read Warranty Disclaimer, Inherent Risks of Use, and Limitation of Remedies at end of label booklet. If terms are unacceptable, return at once unopened.

In case of emergency endangering health or the environment involving this product, call 1-800-992-5994.

EPA Reg. No. 62719-523

<sup>®</sup>™Trademark of Dow AgroSciences LLC Produced for Dow AgroSciences LLC 9330 Zionsville Road Indianapolis, IN 46268

Net Weight \_\_\_\_

## (Page 1 through end):

Table of Contents	Page
Precautionary Statements	
Personal Protective Equipment (PPE)	-00
User Safety Recommendations	
Environmental Hazards	en.
Directions for Use _	
Agricultural Use Requirements	Nation 1
Non-Agricultural Use Requirements	1
Storage and Disposal	
General Information	**
General Use Precautions	
Mixing	-
Application	•••
'Jses	
Asparagus	<u>.</u>
Bushberries	<u>~</u>
Caneberries	•
Citrus	•
Cole Crops (Brassica Vegetables)	<b></b>
Corn (Field Corn, Sweet Corn, Popcorn, and Corn Grown for Seed) and Teosinte	•
Cotton	
Cranberry	-
Cucurbits	-
Fig ,	-
Fruiting Vegetables and Okra	-
Grape	-
Grass Forages, Grass Grown for Seed, Pastures, Rangeland and Sod Farms	-
Herbs	-
Leafy Vegetables, Leaves of Root and Tuber and Legume Vegetables, and Watercress	
Legume Vegetables (Succulent and Dried Beans and Peas)	**
Peanut	
Pome Fruits	
Potatoes, Tuberous and Corm Vegetables, and Artichoke	
Root Vegetables	-
Small Cereal Grains and Grain Amaranth	**
Sorghum	•
Soybean	-
Stone Fruits	<del>*</del>
Strawberry	~
Tobacco	. **
Tree Farms or Plantations	-
Tree Fruits	₩
Tree Nuts and Pistachios	~
Fire Ants – Mound Application in Turfgrass and Ornamentals, in Greenhouses.	
and in Other Outdoor Areas	••
Terms and Conditions of Use	-
Warranty Disclaimer	~
Inherent Risks of Use	~
Limitation of Remedies	**



#### Personal Protective Equipment (PPE)

Applicators and other handlers must wear:

- · Long-sleeved shirt and long pants
- · Shoes plus socks
- Chemical-resistant gloves (such as natural rubber, selection category A)

Follow manufacturer's instructions for cleaning/maintaining PPE. If no such instructions for washables, use detergent and hot water. Keep and wash PPE separately from other laundry.

#### **User Safety Recommendations**

Users should:

- Wash hands before eating, drinking, chewing gum, using tobacco or using the toilet.
- Remove clothing immediately if pesticide gets inside. Then wash thoroughly and put on clean clothing.

#### **Environmental Hazards**

This product is toxic to bees exposed to treatment for 3 hours following treatment. Do not apply this pesticide to blooming, pollen-shedding or nectar-producing parts of plants if bees may forage on the plants during this time period. This product is toxic to aquatic invertebrates. Do not apply directly to water, to areas where surface water is present or to intertidal areas below the mean high water mark. Do not contaminate water when disposing of equipment washwaters.

#### **Directions for Use**

It is a violation of Federal law to use this product in a manner inconsistent with its labeling. Read all Directions for Use carefully before applying.

Do not apply this product in a way that will contact workers or other persons, either directly or through drift. Only protected handlers may be in the area during application. For any requirements specific to your state or tribe, consult the agency responsible for pesticide regulation.

#### **Agricultural Use Requirements**

Use this product only in accordance with its labeling and with the Worker Protection Standard, 40 CFR Part 170. This Standard contains requirements for the protection of agricultural workers on farms, forests, nurseries, and greenhouses, and handlers of agricultural pesticides. It contains requirements for training, decontamination, notification, and emergency assistance. It also contains specific instructions and exceptions pertaining to the statements on this label about personal protective equipment (PPE), restricted entry interval, and notification to workers (as applicable). The requirements in this box only apply to uses of this product that are covered by the Worker Protection Standard.

Do not enter or allow worker entry into treated areas during the restricted entry interval (REI) of 4 hours.

For early entry into treated areas that is permitted under the Worker Protection Standard and that involves contact with anything that has been treated, such as plants, soil, or water, wear:

- Coveralls
- Chemical-resistant gloves
- Shoes plus socks

#### Non-Agricultural Use Requirements

Page 12

245

The requirements in this box apply to uses of this product that are NOT within the scope of the Worker Protection Standard for Agricultural Pesticides (40 CFR Part 170). The WPS applies when this product is used to produce agricultural plants on farms, forests, nurseries, or greenhouses.

**Entry Restrictions for Non-WPS Uses:** Do not enter or allow others to enter the treated area until sprays have dried.

#### Storage and Disposal

Do not contaminate water, food or feed by storage and disposal.

Pesticide Storage: Store in original container only.

Pesticide Disposal: Wastes resulting from the use of this product must be disposed of on site or at an approved waste disposal facility.

#### Nonrefillable rigid containers 5 gallons or less:

Container Reuse: Nonrefillable container. Do not reuse or refill this container. Offer for recycling if available.

Triple rinse or pressure rinse container (or equivalent) promptly after emptying. **Triple rinse** as follows: Empty the remaining contents into application equipment or a mix tank and drain for 10 seconds after the flow begins to drip. Fill the container 1/4 full with water and recap. Shake for 10 seconds. Pour rinsate into application equipment or a mix tank or store rinsate for later use or disposal. Drain for 10 seconds after the flow begins to drip. Repeat this procedure two more times. **Pressure rinse** as follows: Empty the remaining contents into application equipment or a mix tank and continue to drain for 10 seconds after the flow begins to drip. Hold container upside down over application equipment or mix tank or collect rinsate for later use or disposal. Insert pressure rinsing nozzle in the side of the container, and rinse at about 40 psi for at least 30 seconds. Drain for 10 seconds after the flow begins to drip.

#### Nonrefillable nonrigid containers:

Container Reuse: Nonrefillable container. Do not reuse or refill this container. Offer for recycling if available.

#### Refillable rigid containers larger than 5 gal:

Container Reuse: Refillable container. Refill this container with pesticide only. Do not reuse this container for any other purpose.

Cleaning the container before final disposal is the responsibility of the person disposing of the container. Cleaning before refilling is the responsibility of the refiller. To clean the container before final disposal, empty the remaining contents from this container into application equipment or a mix tank. Fill the container about 10% full with water and, if possible, spray all sides while adding water. If practical, agitate vigorously or recirculate water with the pump for two minutes. Pour or pump rinsate into application equipment or rinsate collection system. Repeat this rinsing procedure two more times.

#### Nonrefillable rigid containers larger than 5 gal:

**Container Reuse:** Nonrefillable container. Do not reuse or refill this container. Offer for recycling if available.

Triple rinse or pressure rinse container (or equivalent) promptly after emptying. **Triple rinse** as follows: Empty the remaining contents into application equipment or a mix tank. Fill the container 1/4 full with water. Replace and tighten closures. Tip container on its side and roll it back and forth, ensuring at least one complete revolution, for 30 seconds. Stand the container on its end and tip it back and forth several times. Turn the container over onto its other end and tip it back and forth several times. Empty the rinsate into application equipment or a mix tank or store rinsate for later use or disposal. Repeat this procedure two more times. **Pressure rinse** as follows: Empty the remaining contents into application equipment or a mix tank and continue to drain for 10 seconds after the flow begins to drip. Hold container upside down over application equipment or mix tank or collect rinsate for later use or disposal. Insert pressure rinsing nozzle in the side of the container, and rinse at about 40 psi for at least 30 seconds. Drain for 10 seconds after the flow begins to drip.

#### **General Information**

Blackhawk<sup>™</sup> is a Naturalyte<sup>®</sup> insect control product for control of many foliage feeding pests including lepidopterous larvae (worms or caterpillars), Colorado potato beetles, leafminers and thrips infesting labeled crops. This product's active ingredient, spinosad, is biologically derived from the fermentation of Saccharopolyspora spinosa, a naturally occurring soil organism. Blackhawk should be mixed with water and applied as a foliar spray with aerial or ground equipment equipped for conventional insecticide spraying.

#### **General Use Precautions**

#### Integrated Pest Management (IPM) Programs

Blackhawk is recommended for IPM programs in labeled crops. Blackhawk should be applied when field scouting indicates target pest densities have reached the economic threshold, i.e., the point at which the insect population must be reduced to avoid economic losses beyond the cost of control. Other than reducing the target pest species as a food source, Blackhawk does not have a significant impact on certain parasitic insects or the natural predaceous arthropod complex in treated crops, including big-eyed bugs, ladybird beetles, flower bugs, lacewings, minute pirate bugs, damsel bugs, assassin bugs, predatory mites or spiders. The feeding activities of these beneficials will aid in natural control of other insects and reduce the likelihood of secondary pest outbreaks. If Blackhawk is tank mixed with any insecticide that reduces its selectivity in preserving beneficial predatory insects, the full benefit of Blackhawk in an IPM program may be reduced.

#### Insecticide Resistance Management (IRM)

Blackhawk contains spinosad, a Group 5 insecticide. Insect/mite biotypes with acquired resistance to Group 5 insecticides may eventually dominate the insect/mite population if Group 5 insecticides are used repeatedly in the same field or area, or in successive years as the primary method of control for targeted species. This may result in partial or total loss of control of those species by Blackhawk or other Group 5 insecticides. Currently, only spinetoram and spinosad active ingredients are classified as Group 5 insecticides. These two insecticide active ingredients share a common mode of action and must not be rotated with each other for control of pests listed on this label. Spinetoram and spinosad may be rotated with all other labeled insecticide active ingredients.

To delay development of insecticide resistance, the following practices are recommended:

- Carefully follow the specific label guidelines within the use directions sections of this label, especially in regard to IRM recommendations.
- Avoid use of the same active ingredient or mode of actoin (same insecticide group) on consecutive
  generations of insects. However, multiple applications to reduce a single generation are acceptable.
  Treat the next generation with a different active ingredient that has a different mode of action or use no
  treatment for the next generation.
- · Avoid using less than labeled rates of any insecticide when applied alone or in tank mixtures.
- Applications should be targeted against early insect developmental stages whenever possible.
- Base insecticide use on comprehensive IPM programs including crop rotations.
- Monitor treated insect populations in the field for loss of effectiveness.
- Contact your local extension specialist, certified crop advisor, and or manufacturer for insecticide resistance management and/or IPM recommendations for the specific site and resistant pest problems.
- For further information or to report suspected resistance, contact your local Dow AgroSciences representative or by calling 800-258-3033.

#### Mixing

#### **Application Rate Reference Table**

Application Rate of Blackhawk (oz/acre)	Active Ingredient Equivalent (Ib ai/acre)	Acres per Pound of Blackhawk
0.8	0.018	20.0

1.1	0.025	14.5
1.7	0.038	9.4
2.2	0.050	7.3
2.8	0.062	5.7
3.3	0.075	4.8
4.4	0.100	3.6
5.5	0.125	2.9

**Mixing Blackhawk Alone:** Fill the spray tank with water to about 1/2 of the required spray volume. Start agitation and add the required amount of Blackhawk. Continue agitation while mixing and filling the spray tank to the required spray volume. Maintain sufficient agitation during application to ensure uniformity of the spray mix. Do not allow water or spray mixture to back-siphon into the water source.

Tank Mixing: When tank mixing Blackhawk with other materials, a compatibility test (jar test) using relative proportions of the tank mix ingredients should be conducted prior to mixing ingredients in the spray tank. If foliar fertilizers are used, the jar test should be repeated with each batch of fertilizer utilizing the mixing water source. Do not use acidifying buffering agents in tank mixes with Blackhawk. Vigorous, continuous agitation during mixing, filling and throughout application is required for all tank mixes. Sparger pipe agitators generally provide the most effective agitation in spray tanks. To prevent foaming in the spray tank, avoid stirring or splashing air into the spray mixture.

**Mixing Order for Tank Mixes:** Fill the spray tank with water to 1/4 to 1/3 of the required spray volume. Start agitation. Add different formulation types in the order indicated below, allowing time for complete dispersion and mixing after addition of each product. Allow extra dispersion and mixing time for dry flowable products.

Add different formulation types in the following order:

- 1. Blackhawk and other water dispersible granules
- 2. Wettable powders

Maintain agitation and fill spray tank to 3/4 of total spray volume. Then add:

- 3. Emulsifiable concentrates and water-based solutions
- 4. Spray adjuvants, surfactants and oils
- 5. Foliar fertilizers

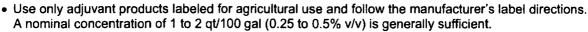
Finish filling the spray tank. Maintain continuous agitation during mixing, final filling and throughout application. If spraying and agitation must be stopped before the spray tank is empty, the materials may settle to the bottom. Settled materials must be resuspended before spraying is resumed. A sparger agitator is particularly useful for this purpose.

**Premixing:** Dry and flowable formulations may be premixed with water (slurried) and added to the spray tank through a 20 to 35 mesh screen. This procedure assures good initial dispersion of these formulation types.

**Spray Tank pH:** A spray tank pH between 6.0 and 9.0 is suggested to achieve maximum performance of Blackhawk. If the water source is outside of this pH range, or tank mixing other pesticides, adjuvants, or foliar nutrients will cause the pH to fall outside this range, consider adjusting the spray tank pH to be between 6.0 and 9.0 before adding Blackhawk. To do this, add all other tank mix components first, then check the spray tank pH, adjust if desired, and then add Blackhawk. If you require additional information on how to adjust spray tank pH, contact your Dow AgroSciences representative.

**Use of Adjuvants:** Adjuvants may be used to improve the control of leafminers and thrips in situations where achieving uniform plant coverage is difficult (such as closed crop canopy or dense foliage), or penetration into waxy leaf surfaces is required.

8 7 45



- For leafminers and thrips, emulsified crop oils or methylated crop oil plus organosilicone combination products are recommended.
- When using adjuvants, always conduct a jar test to determine the compatibility of the various
  components in the mixture. Crop safety should be determined in a small area of the crop whenever
  there is a significant change in spray mixture ingredients or source of water for the spray mixture.
- Do not use diesel fuel or pure mineral oil.

#### **Application**

Do not apply Blackhawk in greenhouses or other enclosed structures used for growing crops.

Proper application techniques help ensure thorough spray coverage and correct dosage for optimum insect control. The following directions are provided for ground and aerial application of Blackhawk. Attention should be given to sprayer speed and calibration, wind speed, and foliar canopy to ensure adequate spray coverage.

#### **Row Crop Application**

Use calibrated power-operated ground spray equipment capable of providing uniform coverage of the target crop. Orient the boom and nozzles to obtain uniform crop coverage. A minimum of 5 to 10 gallons per acre should be utilized, increasing volume with crop size and/or pest pressure. Use hollow cone, twin jet flat fan nozzles or other insecticide atomizer suitable for insecticide spraying to provide a fine to coarse spray quality (per ASABE S-572, see nozzle catalogs). Under certain conditions, drop nozzles may be required to obtain complete coverage of plant surfaces. Follow manufacturer's specifications for ideal nozzle spacing and spray pressure. Minimize boom height to optimize uniformity of coverage and maximize deposition (optimize on-target deposition) to reduce drift.

#### **Orchard Spraying**

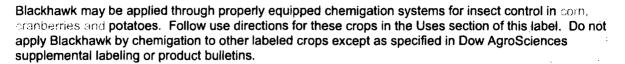
**Dilute Spray Application:** This application method is based upon the premise that all plant parts are thoroughly wetted, to the point of runoff, with spray solution. To determine the number of gallons of dilute spray per acre, contact your state agricultural experiment station, certified pest control advisor, or extension specialist for assistance.

Concentrate Spray Application: This application method is based upon the premise that all the plant parts are uniformly covered with spray solution but not to the point of runoff as with a dilute spray. Instead, a lower spray volume is used to deliver the same application rate per acre as used for the dilute spray.

#### **Aerial Application**

Apply in a spray volume of 5 gallons or more per acre (10 gallons or more per acre for trees, vines or orchard crops). Nozzle configuration should provide a median to fine dropsize per ASABE S-572 standard (se USDA-ARS or NAAA handbook). Guidance for ASABE S-572 nozzle configuration can be found at the following web site: www.cpproductsinc.com. Boom length must be less than 75% of wing or 85% of rotor span and swath adjustment (offset) to compensate for crosswinds. Observe minimum safe application height (maximum 12 feet for ag canopies). Use GPS equipment, swath markers or flagging to ensure proper application to the target area. The boom nozzle configurations used should be patterned (e.g., at NAAA Fly-In) for both crosswind and near parallel winds. If application is made parallel to the wind direction, swath width should be adjusted downward. Use swath adjustment (offset) to compensate for crosswinds. Do not apply under completely calm wind conditions. It is best to apply when wind speed is between 2 to 10 mph. Under conditions of low humidity and high temperatures, adjust spray volume and droplet size upward to compensate for evaporation of spray droplets. Insect control by aerial application may be less than control by ground application because of reduced coverage.

#### **Chemigation Application**



#### **General Directions for Chemigation:**

Blackhawk may be applied through drip or overhead sprinkler irrigation systems that will apply water uniformly, including center pivot, lateral move, end tow, side (wheel) roll, traveler, solid set, micro sprinkler, or hand move. Do not apply this product through any other type of irrigation system. Sprinkler systems that deliver a low coefficient of uniformity such as certain water drive units are not recommended.

For continuously moving systems, the mixture containing Blackhawk must be injected continuously and uniformly into the irrigation water line as the sprinkler is moving. If continuously moving irrigation equipment is used, apply in no more than 0.25 inch of water. For irrigation systems that do not move during operation, apply in no more than 0.25 inch of irrigation immediately before the end of the irrigation cycle.

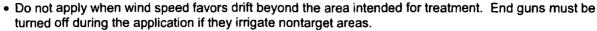
**Preparation:** The following use directions are to be followed when this product is applied through sprinkler irrigation systems. Thoroughly clean the chemigation system and tank of any fertilizer or chemical residues, and dispose of the residues according to state and federal laws. Flush the injection system with soap or a cleaning agent and water. Determine the amount of Blackhawk needed to cover the desired acreage. Mix according to instructions in the Mixing section above. Continually agitate the mixture during mixing and application.

Equipment Calibration: In order to calibrate the irrigation system and injector to apply the mixture containing Blackhawk, determine the following: 1) Calculate the number of acres irrigated by the system; 2) Calculate the amount of product required and premix; 3) Determine the irrigation rate and determine the number of minutes for the system to cover the intended treatment area; 4) Calculate the total gallons of insecticide mixture needed to cover the desired acreage. Divide the total gallons of insecticide mixture needed by the number of minutes (minus time to flush out) to cover the treatment area. This value equals the gallons per minute output that the injector or eductor must deliver. Convert the gallons per minute to milliliters or ounces per minute if needed. Calibrate the injector system with the system in operation at the desired irrigation rate. It is suggested that the injection pump/system be calibrated at least twice before operation, and the system should be monitored during operation.

**Operation:** Start the water pump and sprinkler, and let the system achieve the desired pressure and speed before starting the injector. Check for leaks and uniformity and make repairs before any chemigation takes place. Start the injection system and calibrate according to manufacturer's recommendations. This procedure is necessary to deliver the desired rate per acre in a uniform manner. When the application is finished, allow the entire irrigation and injection system to be thoroughly flushed clean before stopping the system.

#### **Precautions:**

- Lack of effectiveness or illegal pesticide residues in the crop can result from non-uniform distribution of treated water.
- If you have questions about calibration, contact state extension service specialists, equipment manufacturers or other experts.
- Do not connect an irrigation system used for pesticide application (including greenhouse systems) to a public water system unless the pesticide label-prescribed safety devices for public water systems are in place with current certification. Specific local regulations may apply and must be followed.
- A person knowledgeable of the chemigation system and responsible for its operation, or under the supervision of the responsible person, shall operate the system and make necessary adjustments should the need arise and continuously monitor the injection.



- Do not allow irrigation water to collect or run off and pose a hazard to livestock, wells, or adjoining crops.
- Do not enter treated area during the reentry interval specified in the Agricultural Use Requirements section of this label unless required PPE is worn.
- Do not apply through sprinkler systems that deliver a low coefficient of uniformity such as certain water drive units.

#### **Specific Equipment Requirements:**

- The system must contain an air gap, or approved back flow prevention device, or approved functional check valve, vacuum relief valve (including inspection port), and low-pressure drain appropriately located on the irrigation pipeline to prevent water source contamination from back flow. Refer to the American Society of Agricultural Engineer's Engineering Practice 409 for more information or state specific regulations.
- The pesticide injection line must contain a functional, automatic, quick-closing check valve to prevent the flow of fluid back toward the injection chemical supply.
- A pesticide injection pump must also contain a functional interlock, e.g., mechanical or electrical, to shut off chemical supply when the irrigation system is either automatically or manually shut down.
- The system must contain functional interlocking controls to automatically shut off the pesticide injection when the water pressure drops too low or water flow stops.
- Use of public water supply requires approval of a back flow prevention device or air gap (preferred) by both state and local authorities.
- Systems must use a metering pump, such as a positive displacement injection pump (or flow meter on eductor) effectively designed and constructed of materials that are compatible with pesticides and capable of being fitted with a system interlock. An electric powered pump must meet Section 675 for "Electrically Driven or Controlled Irrigation Machines" NEC 70.
- To insure uniform mixing of the insecticide into the water line, inject the mixture in the center of the pipe diameter or just ahead of an elbow or tee in the irrigation line so that the turbulence created at those points will assist in mixing. The injection point must be located after all back flow prevention devices on the water line.
- The tank holding the insecticide mixture should be free of rust, fertilizer, sediment, and foreign material, and equipped with an in-line strainer situated between the tank and the injection point.

#### Uses

#### Asparagus

(Post Harvest Protection of Ferns Only)

Pests and Application Rates:

	Blackhawk
Pests	(oz/acre)
asparagus beetle	2.2 - 3.3

#### Specific Use Directions:

**Application Timing:** For determining when to treat, scout with enough regularity to monitor the population size of the labeled pest. Make applications **only to asparagus ferns**. Treat when pests appear, targeting eggs at hatch or small larvae. Consult your Dow AgroSciences representative, extension specialist, certified crop advisor or your state agricultural experiment station for any additional local use recommendations for your area.

Application Rate: Apply Blackhawk as a foliar spray at the rate indicated to control asparagus beetle in asparagus fern. Use a higher rate in the rate range for heavy infestations or advanced growth stages of

the beetle. Heavy infestations may require repeat applications, but follow resistance management duidelines.

Resistance Management: Do not make more than 2 consecutive applications of Group 5 insecticides (spinetoram and spinosad). If additional treatments are required after 2 consecutive applications of Group 5 insecticides, rotate to another class of effective insecticides for at least one application. Consult your local Dow AgroSciences representative, extension specialist, certified crop advisor, or state agricultural experiment station for information on alternative effective products to use in your area.

#### Restrictions:

- · Preharvest Interval: This use is only for asparagus ferns: do not apply within 60 days of spear harvest.
- Do not apply more than a total of 12.4 oz of Blackhawk (0.28 lb ai of spinosad) per acre per crop.
- Do not make more than 3 applications per crop.
- · Do not feed treated ferns to meat or dairy animals.

#### **Bushberries**

#### (Insect Suppression)

Bushberries including blueberry, currant, elderberry, gooseberry, huckleberry, juneberry, lingonberry, salal

#### **Pests and Application Rates:**

Pests	Blackhawk (oz/acre)
armyworms cherry fruitworm cranberry fruitworm currant fruitfly fireworms leafrollers light brown apple moth loopers thrips	2.2 – 3.3

Control of thrips may be improved by addition of an adjuvant to the spray mixture. See Use of Adjuvants section under Mixing.

#### Specific Use Directions:

Application Timing: Treat when pests appear, targeting eggs at hatch or small larvae. Heavy infestations may require repeat applications but follow resistance management guidelines. Consult your Dow AgroSciences representative, extension service specialist, certified crop advisor or your state agricultural experiment station for any additional local use recommendations for your area.

**Application Rate:** The amount of Blackhawk per acre will depend upon plant size and volume of foliage present and pest pressure. Use a lower rate in the rate range for light infestations and/or small plants and a higher rate in the rate range for heavy infestations and/or larger plants.

Resistance Management: Do not make more than 2 consecutive applications of Group 5 insecticides (spinetoram and spinosad). If additional treatments are required after 2 consecutive applications of Group 5 insecticides, rotate to another class of effective insecticides for at least one application. Consult your local Dow AgroSciences representative, extension specialist, certified crop advisor, or state agricultural experiment station for information on alternative effective products to use in your area.

#### Restrictions:

- · Preharvest Interval: Do not apply within 3 days of harvest.
- · Minimum Treatment Interval: Do not make applications less than 6 days apart.

- Do not apply more than a total of 20 oz of Blackhawk (0.45 lb ai of spinosad) per acre per crop.
- Do not make more than 6 applications per calendar year or more than 3 applications per crop.

#### Caneberries

Caneberries including blackberry, logariberry, red and black raspberry, cultivars and/or hybrids of these

#### Pests and Application Rates:

Pests	Blackhawk (oz/acre)
beet armyworm	2.2 – 3.3
bertha armyworm	
green fruitworm	
leafrollers	
light brown apple moth	,
looper	
sawfly	•
western raspberry	,
fruitworm	

#### Specific Use Directions:

**Application Timing:** Treat when pests appear, targeting eggs at hatch or small larvae. Heavy infestations may require repeat applications not less than 5 days apart, but follow resistance management guidelines. Consult your Dow AgroSciences representative, extension service specialist, certified crop advisor or your state agricultural experiment station for any additional local use recommendations for your area.

**Application Rate:** The amount of Blackhawk per acre will depend upon plant size and volume of foliage present and pest pressure. Use a higher rate in the rate range for larger larvae or moderate to severe infestations and/or larger plant volume.

**Resistance Management:** Do not make more than 2 consecutive applications of Group 5 insecticides (spinetoram and spinosad). If additional treatments are required after 2 consecutive applications of Group 5 insecticides, rotate to another class of effective insecticides for at least one application. Consult your local Dow AgroSciences representative, extension specialist, certified crop advisor, or state agricultural experiment station for information on alternative effective products to use in your area.

#### Restrictions:

- Preharvest Interval: Do not apply within 1 day of harvest.
- · Minimum Treatment Interval: Do not make applications less than 5 days apart.
- Do not apply more than a total of 20 oz of Blackhawk (0.45 lb ai of spinosad) per acre per crop or make more than 6 applications per calendar year.

#### Citrus

Citrus including grapefruit, lemons, limes, oranges, tangerines

Pests	Blackhawk (oz/acre)
citrus leafminer citrus orangedog	2.2 – 5.5
citrus peelminer citrus thrips	
light brown apple moth	

#### T6P / Blackhawk / MSTR Amend / 06-04-08

Page 20

Control of thrips may be improved by addition of an adjuvant to the spray mixture. See Use of Adjuvants section under Mixing.

#### Specific Use Directions:

**Application Timing:** Freat when posts appear or in accordance with local economic thresholds. Consult your Dow AgroSciences representative, extension service specialist, certified crop advisor or your state agricultural experiment-station for any additional local use recommendations for your area.

**Application Rate:** The rate per acre of Blackhawk will depend upon tree size and pest pressure. Use a lower rate in the rate range for light infestations and/or small trees and a higher rate in the rate range for heavy infestations and/or large trees.

**Resistance Management:** Citrus thrips are present most of the time on the crop during the growing season and have demonstrated a high potential to develop resistance to insect control products. Do not apply Blackhawk more than 2 times per year. If additional treatments are required, rotate to another class of products. For resistance management purposes, do not apply to citrus nurseries or citrus in greenhouses.

#### Restrictions:

- Preharvest Interval: Do not apply within 4 day of harvest.
- Do not apply more than a total of 20 oz of Blackhawk (0.45 lb ai of spinosad) per acre per crop.

#### Cole Crops (Brassica Vegetables)

Cole crops (*Brassica* vegetables) including broccoli, broccoli raab, Brussels sprouts, cabbage, cauliflower, cavalo. Chinese broccoli, Chinese cabbage (bok choy), Chinese cabbage (napa), Chinese mustard cabbage (gai choy), collards, kale, kohlrabi, mizuna, mustard greens, mustard spinach, rape greens

#### Pests and Application Rates:

Pests	Blackhawk (oz/acre)
cabbage looper	1.7 - 3.3
diamondback moth	
imported cabbageworm	
armyworms (including	2.2 - 5.5
beet armyworm)	
leafminers	
thrips !	•

Control of leafminers and thrips may be improved by addition of an adjuvant to the spray mixture. See Use of Adjuvants section under Mixing.

#### Specific Use Directions:

**Application Timing:** Treat when pests appear, targeting eggs at hatch or small larvae. Heavy infestations may require repeat applications, but follow resistance management guidelines. Consult your Dow AgroSciences representative, extension service specialist, certified crop advisor or your state agricultural experiment station for any additional local use recommendations for your area.

**Application Rate:** Apply as a foliar spray at the rate indicated for target pest. Use a higher rate in the rate range for heavy infestations or advanced growth stages of target pests.

Resistance Management: Do not make more than 2 consecutive applications of Group 5 insecticides (spinetoram and spinosad). If additional treatments are required after 2 consecutive applications of Group 5 insecticides, rotate to another class of effective insecticides for at least one application. For diamondback moth, if additional treatments are required after 2 consecutive applications of Group 5

Page 21

insecticides, rotate to another class of effective insecticides for at least 2 applications. Consult your local Dow AgroSciences representative, extension specialist, certified crop advisor, or state agricultural experiment station for information on alternative effective products to use in your area. Make treatment decisions for the entire farm and consider area wide programs if other growers are in close proximity. Do not make more than 6 applications of Blackhawk per calendar year for diamondback moth over an entire farm (an area of abuiting or nearby fields).

#### Restrictions:

- Preharvest Interval: Do not apply within 1 day of harvest.
- Do not apply more than a total of 20 oz of Blackhawk (0.45 lb ai of spinosad) per acre per crop.
- Do not apply to seedling cole crops grown for transplant within a greenhouse, shade house, or field plot.

# Corn (Field Corn, Sweet Corn, Popcorn, and Corn Grown for Seed) and Teosinte Pests and Application Rates:

Pests	Blackhawk (oz/acre)
European com borer	1.1 – 3.3
fall armyworm true armyworm	
beet armyworm	2.2 - 3.3
corn earworm	
southwestern com borer	
western bean cutworm	

#### Specific Use Directions:

Application Timing: Scout for European corn borer and armyworms with enough regularity to monitor egg laying and egg hatch. Applications of Blackhawk should be timed to coincide with peak egg hatch of each generation. Frequent treatments may be necessary when the crop is growing rapidly, during silking or under heavy pest pressure. For corn earworm control, a 1- to 2-day re-treatment schedule may be necessary at silking. For control of all other pests, a 5- to 7-day re-treatment schedule may be necessary if the crop is growing rapidly or if there is heavy pest pressure.

**Application Rate:** Apply as a foliar spray at the rate indicated for target pest. Use a higher rate in the rate range for heavy infestations or advanced growth stages of target pests.

Spray Delivery: For control of first generation European corn borer and armyworms, apply broadcast or as a directed spray into the leaf whorls. For control of corn earworm, apply broadcast or direct spray to ear zone. Use sufficient spray volume and nozzle pressure to ensure thorough wetting of the silks.

**Chemigation:** Blackhawk may be applied to corn by chemigation at labeled rates. Refer to the Chemigation Application section for application guidelines for chemigation.

#### Restrictions:

#### Sweet Corn, Popcorn, Corn Grown for Seed

- Preharvest Interval: Do not apply within 1 day of grain harvest or within 3 days of forage or fodder harvest.
- Do not apply more than a total of 20 oz of Blackhawk (0.45 lb ai of spinosad) per acre per year.

#### Field Corn and Teosinte

- Preharvest Interval: Do not apply within 28 days of grain harvest or within 3 days of fodder or forage harvest.
- Do not apply more than a total of 8.3 oz of Blackhawk (0,188 lb ai of spinosad) per acre per year.



#### Pests and Application Rates:

Pests	Blackhawk (oz/acre)
cotton bollworm (pre-bloom) cotton leafperforator European corn borer tobacco budworm	1.7 – 3.3
armyworms (including beet armyworm, fall armyworm) cotton bollworm (post-bloom) leafminers loopers (including soybean looper, cabbage looper) saltmarsh caterpillar thrips	2.2 — 3.3

Control of thrips may be improved by addition of an adjuvant to the spray mixture. See Use of Adjuvants section under Mixing.

#### Specific Use Directions:

#### **Application Timing:**

Tobacco Budworm and/or Cotton Bollworm: For the most effective control, fields should be scouted twice per week and Blackhawk applied when the majority of the population is within the time of blackhead egg stage to 1/8-inch larval length. The following table illustrates the size of worms in relation to age and stage of development (instar) as a guide to timing treatments for optimum control:

Age (Days)	Average Size (Inches)	Instar <sup>1</sup>
Hatch	1/16	1st
3	1/4	2nd
5	1/2	3rd
3	7/8	4th
10	1	5th

**Note:** A scouting schedule of only once per week is risky since hatching worms will have grown to 3rd instar before the next scouting observation has determined the need to spray.

**Beet Armyworm:** Economic thresholds vary with local conditions and sampling methods. The following is an example of one such method: apply Blackhawk when field scouting reveals 3 or more occurrences of egg hatch or larval feeding per 100 feet of row.

**Loopers:** Economic thresholds vary with local conditions and sampling methods. The following is an example of one such method: apply Blackhawk when field scouting reveals 4 larvae per 1 foot of row or 25% defoliation.

Application Rate: Use a higher rate in the rate range and higher spray volume when one or more of the following is true: tobacco budworms or bollworms are more than 1/4 inch in length: target pest population is 2X above local threshold level; or foliage canopy is tail/dense and worms are present in the lower part of the canopy. Heavy infestations may require repeat applications, but follow resistance management guidelines.

Resistance Management: Do not make more than 2 consecutive applications of Group 5 insecticides (spinetoram and spinosad). If additional treatments are required after 2 consecutive applications of Group 5 insecticides, rotate to another class of effective insecticides for at least one application. Consult your local Dow AgroSciences representative, extension specialist, certified crop advisor, or state agricultural experiment station for information on alternative effective products to use in your area. For tobacco budworm and/or cotton bollworm where early season conservation of beneficial insects is practical, use Blackhawk to control the 1st and 3rd generations of tobacco budworm and/or cotton bollworm. Where conservation of beneficial insects is not as critical (for example, fields have received non-selective early season treatments for boll weevil or lygus bugs), use Blackhawk to control either the 2nd or 3rd generation of tobacco budworm and/or cotton bollworm.

#### Restrictions:

- · Preharvest Interval: Do not apply within 28 days of harvest.
- Minimum Treatment Interval: Do not make applications less than 5 days apart for high rates of application.
- Do not apply more than a total of 20 oz of Blackhawk (0.45 lb ai of spinosad) per acre per growing season.

#### Cranberry

(Insect Suppression)

#### Pests and Application Rates:

Pests	Blackhawk (oz/acre)
armyworms currant fruitfly fireworms leafrollers light brown apple moth loopers sparganothis fruitworm thrips 1	2.2 – 5.5

Control of thrips may be improved by addition of an adjuvant to the spray mixture. See Use of Adjuvants section under Mixing.

#### Specific Use Directions:

Application Timing: For determining when to treat, scout with enough regularity to monitor the population size of each of the labeled pests. Treat when pests appear, targeting eggs at hatch or small larvae. Consult your Dow AgroSciences representative, extension specialist, certified crop advisor or your state agricultural experiment station for any additional local use recommendations for your area.

**Application Rate:** Application rate within the rate range will depend upon plant size and volume of foliage present and pest pressure. Use a higher rate in the rate range for larger larvae or moderate to severe infestations and/or larger plant volume.

**Chemigation:** Blackhawk may be applied to cranberry by chemigation at labeled rates. Refer to the Chemigation Application section for application guidelines for chemigation.

**Resistance Management:** Do not make more than 2 consecutive applications of Group 5 insecticides (spinetoram and spinosad). If additional treatments are required after 2 consecutive applications of Group 5 insecticides, rotate to another class of effective insecticides for at least one application. Consult your local Dow AgroSciences representative, extension specialist, certified crop advisor, or state agricultural experiment station for information on alternative effective products to use in your area.

Page 24

Restrictions:

- · Preharvest Interval: Do not apply within 3 days of harvest.
- Minimum Treatment Interval: Do not make applications less than 7 days apart.
- On not apply more than a total of 20 oz of Blackhawk (0.45 lb ai of spinosad) per acre per crop or make more than 6 applications per calendar year.

#### Cucurbits

Cucurbits including cucumber, edible gourds, muskmelons (cantaloupe, honeydew, etc.), pumpkin, summer squash, watermelon, winter squash

#### Pests and Application Rates:

Pests	Blackhawk (oz/acre)	
armyworm cabbage looper melon worm pickleworm rindwonn	2.2 – 4.4	
leafminers thrips	3.3 – 4.4	

Control of leafminers and thrips may be improved by addition of an adjuvant to the spray mixture. See Use of Adjuvants section under Mixing.

#### Specific Use Directions:

Application Timing: Use Blackhawk at the dosages indicated as a foliar spray. Heavy infestations may require repeat applications, but make no more than 6 applications per crop. Treat when pests appear, targeting eggs at hatch or small larvae. Consult your Dow AgroSciences representative, extension service specialist, certified crop advisor or your state agricultural experiment station for any additional area use recommendations for your area.

**Application Rate:** Apply as a foliar spray at the rate indicated for target pest. Use a higher rate in the rate range for heavy infestations or advanced growth stages of target pests.

Resistance Management: Do not make more than 2 consecutive applications of Group 5 insecticides (spinetoram and spinosad). If additional treatments are required after 2 consecutive applications of Group 5 insecticides, rotate to another class of effective insecticides for at least one application. Consult your local Dow AgroSciences representative, extension specialist, certified crop advisor, or state agricultural experiment station for information on alternative effective products to use in your area.

#### Restrictions:

- Preharvest Interval: Do not apply within 3 days of harvest for all crops except cucumbers. Do not apply within 1 day of harvest for cucumbers.
- Do not apply more than a total of 20 oz of Blackhawk (0.45 lb a) of spinosad) per acre per season.

#### Fig

#### Pests and Application Rates:

	Blackhawk	
Pests	(oz/acre)	Dilute Spray (oz/100 gai)
light brown apple moth navel orangeworm	2.2 – 5.5	0.55 - 1.38

#### Specific Use Directions:

Application Timing: Apply Blackhawk as a foliar spray when pests appear or in accordance with local conditions. Apply as a concentrate or dilute spray using conventional, power operated spray equipment (see Orchard Spraying section under Application section). Consult your Dow AgroSciences representative, extension service specialist, certified crop advisor or your state agricultural experiment station for any additional local use recommendations for your area.

**Application Rate:** The rate per acre of Blackhawk will depend upon tree size and volume of foliage present and pest pressure. Use a higher rate in the rate range for large trees or heavy infestations.

**Spray Volume:** Dilute sprays are sprayed to the point of runoff. The application rate range for dilute sprays in the table is based upon a spray volume of 400 gallons per acre. Gallonage of dilute sprays will vary depending upon tree size, density of canopy, stage of seasonal growth, and spacing in the orchard.

Resistance Management: Do not make more than 2 consecutive applications of Group 5 insecticides (spinetoram and spinosad). If additional treatments are required after 2 consecutive applications of Group 5 insecticides, rotate to another class of effective insecticides for at least one application. Consult your local Dow AgroSciences representative, extension specialist, certified crop advisor, or state agricultural experiment station for information on alternative effective products to use in your area.

#### Restrictions:

- Preharvest Interval: Do not apply within 7 days of harvest.
- Do not apply more than a total of 20 oz of Blackhawk (0.45 lb ai of spinosad) per acre per crop.

#### Fruiting Vegetables and Okra

Fruiting vegetables including eggplant, ground cherry, pepino, pepper (except black), tomatillo, tomato

#### **Pests and Application Rates:**

Pests	Blackhawk (oz/acre)
lepidopterous larvae (maintenance only)	0.8 – 1.7
Colorado potato beetle European corn borer hornworms loopers tomato fruitworm	1.7 – 3.3
armyworms (including beet armyworm) flower thrips 1, 2 light brown apple moth thrips palmi 1, 2 tomato pinworm	2.2 – 4.4
leafminers¹ ( <i>Liriomyza</i> spp.)	3.3 – 5.5

Control of leafminers and thrips may be improved by addition of an adjuvant to the spray mixture. See Use of Adjuvants section under Mixing.

#### Specific Use Directions:

Application Timing: Scout weekly throughout the season to monitor and track populations of leafminers and thrips to determine when economic thresholds are exceeded. Scout weekly throughout the season to monitor and track pest and beneficial populations. For tracking lepidopterous larvae, scout with enough regularity to monitor the population size of each of the labeled pests. Applications of Blackhawk

<sup>&</sup>lt;sup>2</sup>For thrips, if additional treatments are required after 2 consecutive applications of Group 5 insecticides, rotate to another class of effective insecticides for at least 2 applications.

Page 26

should be timed to coincide with peak egg hatch in species without overlapping generations. Consult current pest management recommendations for specific guidelines.

**Application Rate:** Apply as a foliar spray at the rate indicated for target pest. Use a higher rate in the rate range for heavy infestations or advanced growth stages of target pests.

Resistance Management: Do not make more than 2 consecutive applications of Group 5 insecticides (spinetoram and spinosad). If additional treatments are required after 2 consecutive applications of Group 5 insecticides, rotate to another class of effective insecticides for at least one application. For thrips, if additional treatments are required after 2 consecutive applications of Group 5 insecticides, rotate to another class of effective insecticides for at least 2 applications. Consult your local Dow AgroSciences representative, extension specialist, certified crop advisor, or state agricultural experiment station for information on alternative effective products to use in your area. Do not apply Group 5 insecticides to consecutive generations of Colorado potato beetle and do not make more than 2 applications per single generation of Colorado potato beetle.

#### Restrictions:

- · Preharvest Interval: Do not apply within 1 day of harvest.
- Do not apply more than a total of 20 oz of Blackhawk (0.45 lb ai of spinosad) per acre per crop.
- Do not apply to seedling fruiting vegetables grown for transplant within a greenhouse, shade house, or field plot.

#### Grape

#### Pests and Application Rates:

Pests	Blackhawk (oz/acre)
climbing cutworms grape berry moth grape leaffolder grape leaf skeletonizer light brown apple moth omnivorous leafroller orange tortrix thrips <sup>1</sup>	2.2 – 4.4

Control of thrips may be improved by addition of an adjuvant to the spray mixture. See Use of Adjuvants section under Mixing.

#### **Specific Use Directions:**

**Application Timing:** Treat when pests appear, targeting eggs at hatch or small larvae. Heavy infestations may require repeat applications not less than 5 days apart, but follow resistance management guidelines. Consult your Dow AgroSciences representative, extension service specialist, certified crop advisor or your state agricultural experiment station for any additional local use recommendations for your area.

**Application Rate:** Equipment and spray volume should be carefully adjusted to assure thorough uniform coverage of infested parts of the crop. Use a higher rate in the rate range for larger larvae or moderate to severe infestations and/or larger plant volume.

Resistance Management: Do not make more than 2 consecutive applications of Group 5 insecticides (spinetoram and spinosad). If additional treatments are required after 2 consecutive applications of Group 5 insecticides, rotate to another class of effective insecticides for at least one application. Consult your local Dow AgroSciences representative, extension specialist, certified crop advisor, or state agricultural experiment station for information on alternative effective products to use in your area.

#### Restrictions:

- · Preharvest Interval: Do not apply within 7 days of harvest.
- Minimum Treatment Interval: Do not make applications less than 5 days apart.
- Do not apply more than a total of 20 bz of Blackhawk (0.45 ib all of spinosad) per acre per crop.
- The maximum seasonal application rate east of the Rocky Mountains is 0.36 th ai per acre (16 oz of Blackhawk).

## Grass Forages, Grass Grown for Seed, Pastures, Rangeland and Sod Farms Pests and Application Rates:

Pests	Blackhawk (oz/acre)
beet armyworm	1.1 - 2.2
fall armyworm	
sod webworms	
southern armyworm	
true armyworm	
other lepidopterous	
species	

#### Specific Use Directions:

Application Timing: Scout at least weekly and consider the impact of both pests and beneficials. Treat when economic thresholds are exceeded, targeting eggs at hatch or small larvae. Heavy infestations may require repeat applications, but follow resistance management guidelines on the product label. Consult your Dow AgroSciences representative, extension service specialist, certified crop advisor or your state agricultural experiment station for any additional recommendations applicable to your area.

**Application Rate:** Use a higher rate in the rate range for heavy infestations or advanced growth stages of target pests.

**Resistance Management:** Do not apply more than 3 times in any 21-day period. Whenever Blackhawk is applied up to 3 times in succession, this should be followed by no use of Blackhawk for a 21-day period or rotation to another insecticide class. Do not make more than 6 applications per season.

#### Restrictions:

- Preharvest Interval: Do not apply within 3 days of harvest for hay or fodder. There is no preharvest interval for forage.
- Do not apply more than a total of 8.3 oz of Blackhawk (0.188 lb ai spinosad) per acre per season.
- · Do not allow cattle to graze from treated area until spray has dried.

#### Herbs

#### (Insect Suppression)

Herbs including angelica, balm, basil, borage, burnet, camomile, catnip, chervil (dried), chive, chive (Chinese), cilantro, cilantro (leaf), clary, coriander (leaf), costmary, curry (leaf), dillweed, horehound, hyssop, lavender, lemongrass, lovage (leaf), marigold, marjoram, nasturtium, parsley (dried), pennyroyal, rosemary, rue, sage, savory (summer and winter), sweet bay, tansy, tarragon, thyme, wintergreen, woodruff, wormwood.

Pests	Blackhawk (oz/acre)
armyworms	2.2 - 3.3
loopers	
thrips 1	

Page 28

Control of theips may be improved by addition of an adjuvant to the spray mixture. See Use of Adjuvants section under Mixing.

#### Specific Use Directions:

Application Timing: For determining when to treat, scout with enough regularity to monitor the population size of each of the labeled pests. Treat when pests appear, targeting eggs at hatch or small larvae. Consult your Dow AgroSciences representative, extension specialist, certified crop advisor or your state agricultural experiment station for any additional local use recommendations for your area.

**Application Rate:** Apply as a foliar spray at the rate indicated to confrol target pests. Use a higher rate in the rate range for larger larvae or high infestations and/or larger plant volume. Heavy infestations may require repeat applications not less than 5 days apart, but follow resistance management quidelines.

Resistance Management: Do not make more than 2 consecutive applications of Group 5 insecticides (spinetoram and spinosad). If additional treatments are required after 2 consecutive applications of Group 5 insecticides, rotate to another class of effective insecticides for at least one application. Consult your local Dow AgroSciences representative, extension specialist certified crop advisor, or state agricultural experiment station for information on alternative effective products to use in your area.

#### Restrictions:

- · Preharvest Interval: Do not apply within 1 day of harvest.
- Do not apply more than a total of 20 oz of Blackhawk (0.45 lb ai of spinosad) per acre per crop.
- Do not make more than 5 applications per calendar year or more than 3 applications per crop.

## Leafy Vegetables, Leaves of Root and Tuber and Legume Vegetables, and Watercress

Leafy vegetables and leaves of root and tuber and legume vegetables including arugula, beets, celery, chervil, corn salad, cress, dandelion, dock, edible-chrysanthemum, endive, fennel, garden peas, head lettuce, leaf lettuce, parsley, purslane, radicchio, rhubarb, spinach, Swiss chard, turnip greens

#### Pests and Application Rates:

Pests	Blackhawk (oz/acre)
diamondback moth	0.8 - 1.7
cabbage looper imported cabbage worm	1.7 – 3.3
armyworms (including beet armyworm)	2.2 - 4.4
leafminers¹ thrips¹	3.3 – 5.5

Control of leafminers and thrips may be improved by addition of an adjuvant to the spray mixture. See Use of Adjuvants section under Mixing.

#### Specific Use Directions:

**Application Timing:** Scout at least weekly and consider the impact of both pests and beneficials. Treat when economic thresholds are exceeded, targeting eggs at hatch or small larvae. Heavy infestations may require repeat applications, but follow resistance management guidelines. Consult your Dow AgroSciences representative, extension service specialist, certified crop advisor or your state agricultural experiment station for any additional local use recommendations for your area.

**Application Rate:** Apply as a foliar spray at the rate indicated for target pest. Use a higher rate in the rate range for heavy infestations or advanced growth stages of target pests.

Resistance Management: Do not make more than 2 consecutive applications of Group 5 insecticides (spinetoram and spinosad). If additional treatments are required after 2 consecutive applications of Group 5 insecticides, rotate to another class of effective insecticides for at least one application. Consult your local Dow AgroSciences representative, extension specialist, certified crop advisor, or state agricultural experiment station for information on alternative effective products to use in your area.

#### Restrictions:

- Preharvest Intervals:
  - **Leafy vegetables (including watercress):** Do not apply within 1 day of harvest. **Leaves of root, tuber and legume vegetables:** Do not apply within 3 days of harvest.
- Do not apply more than a total of 20 oz of Blackhawk (0.45 lb ai of spinosad) per acre per crop.
- Do not apply to seedling leafy crops grown for transplant within a greenhouse or shade house.

#### Legume Vegetables (Succulent and Dried Beans and Peas)

Legume vegetables including adzuki bean, blackeyed pea, chickpea, cowpea, crowder pea, edible-pod pea, English pea, fava bean, field bean, field pea, garbanzo bean, garden pea, green pea, kidney bean, lentif, lima bean, lupins, mungbean, navy bean, pigeon pea, pinto bean, runner bean, snap bean, snow pea, sugar snap pea, tepary bean, wax bean, yardlong bean

#### **Pests and Application Rates:**

Pests	Blackhawk (oz/acre)
European corn borer (eggs and larvae)	1.7 – 3.3
armyworms corn earworm loopers	2.2 – 3.3
leafminers thrips	2.5 – 3.3

Control of leafminers and thrips may be improved by addition of an adjuvant to the spray mixture. See Use of Adjuvants section under Mixing.

#### Specific Use Directions:

Application Timing: For determining when to treat, scout with enough regularity to monitor the population size of each of the labeled pests. Heavy infestations may require repeat applications, but make no more than 6 applications per crop. Treat when pests appear, targeting eggs at hatch or small larvae. For European corn borer, initiate when moth flights first appear and use the lower rate of the rate range to control eggs and larvae every 3 days before they enter the plant. Consult your Dow AgroSciences representative, extension service specialist, certified crop advisor or your state agricultural experiment station for any additional recommendations for your area.

**Application Rate:** Apply as a foliar spray at the rate indicated for target pest. Use a higher rate in the rate range for heavy infestations or advanced growth stages of target pests.

Resistance Management: Do not make more than 2 consecutive applications of Group 5 insecticides (spinetoram and spinosad). If additional treatments are required after 2 consecutive applications of Group 5 insecticides, rotate to another class of effective insecticides for at least one application. Consult your local Dow AgroSciences representative, extension specialist, certified crop advisor, or state agricultural experiment station for information on alternative effective products to use in your area.

#### Restrictions:

#### Succulent Beans and Peas:

- · Preharvest Interval: Do not apply within 3 days of harvest.
- Do not apply more than a total of 20 oz of Blackhawk (0.45 lb ai of spinosad) per acre per season.

245



- · Preharvest Interval: Do not apply within 28 days of harvest.
- Do not apply more than a total of 8.3 oz of Blackhawk (0.188 lb ai of spinosad) per acre per season.
- · Do not feed treated forage or hay to meat or dairy animals.

#### Peanut

(Not for use in California)

Pests and Application Rates:

Pests	Blackhawk (oz/acre)
armyworms, including:	1.7 – 3.3
beet armyworm	
fall armyworm	
true armyworm	
yellowstriped	
armyworm	<u>.</u>
cabbage looper	
com earworm	
European corn borer	
green cloverleaf worm	
red-necked peanut worm	
saltmarsh caterpillar	
soybean looper	
velvetbean caterpillar	<u> </u>

#### Specific Use Directions:

**Application Timing:** Regularly monitor the population size of each of the labeled pests. Treat when pests appear, targeting eggs at hatch or small larvae. Consult your Dow AgroSciences representative, extension specialist, certified crop advisor or your state agricultural experiment station for any additional local use recommendations for your area.

**Application Rate:** Use a higher rate in the rate range for larger larvae or moderate to severe infestations and/or larger plant volume.

Resistance Management: Do not make more than 2 consecutive applications of Group 5 insecticides (spinetoram and spinosad). If additional treatments are required after 2 consecutive applications of Group 5 insecticides, rotate to another class of effective insecticides for at least one application. Consult your local Dow AgroSciences representative, extension specialist, certified crop advisor, or state agricultural experiment station for information on alternative effective products to use in your area.

#### Restrictions:

- Preharvest Interval: Do not apply within 3 days of nut harvest or within 14 days of forage.
- Minimum Treatment Interval: Do not make applications less than 7 days apart.
- Do not apply more than a total of 12.4 oz of Blackhawk (0.28 lb ai of spinosad) per acre per crop or make more than 3 applications per calendar year.
- Do not allow grazing of crop residue or harvest of crop residue for hay until 14 days after the last application.

#### **Pome Fruits**

Pome fruits including apples, crabapple, loquat, mayhaw, pears, quince

 			_
	В	lackhawk	

Pests	(oz/acre)
leafminers spotted tentiform western tentiform	2.2 – 5.5
apple maggot (suppression) codling moth leafrollers oblique-banded pandemis light brown apple moth oriental fruit moth thrips¹ tufted apple budmoth	3.3 – 5.5

Control of leafminers and thrips may be improved by addition of an adjuvant to the spray mixture. See Use of Adjuvants section under Mixing.

#### Specific Use Directions:

Application Timing: Optimal timing for leafminers and leafrollers may vary between species and geographic location. For leafminers, monitor the moth flights and infestation densities of both the sapfeeding and tissue-feeding stage. For optimum control, treat at first appearance of leaf mining activity. For leafrollers, monitor the moth flights and the infestation densities of the larval stages. Repeat application as necessary to maintain control. Codling moth and oriental fruit moth treatments should closely follow regional spray recommendations based upon biofix dates and pheromone trap catches. Codling moth and oriental fruit moth larvae must be controlled before they penetrate the fruit. Codling moth and oriental fruit moth applications will provide control for no more than 10 days. Repeat application as necessary to maintain control. Consult with your Dow AgroSciences representative, state agricultural experiment station, certified pest control advisor or extension specialist for specific application timings in your area.

**Application Rate:** The amount of Blackhawk per acre will depend upon tree size and pest pressure. Use a lower rate in the rate range for light infestations and/or small trees and a higher rate in the rate range for heavy infestations and/or larger trees.

Resistance Management: Do not make more than 3 consecutive applications of Group 5 insecticides (spinetoram and spinosad) within a crop season. If additional treatments are required after 3 consecutive applications of Group 5 insecticides, rotate to another class of effective insecticides for at least one application. Consult your local Dow AgroSciences representative, extension specialist, certified crop advisor, or state agricultural experiment station for information on alternative effective products to use in your area. Do not treat consecutive generations of codling moth, oriental fruit moth, and leafrollers.

#### Restrictions:

- · Preharvest Interval: Do not apply within 7 days of harvest.
- Do not apply more than a total of 20 oz of Blackhawk (0.45 lb ai of spinosad) per acre per crop.
- Do not apply more than 3 sprays targeted at leafrollers per season.

#### Potatoes, Tuberous and Corm Vegetables, and Artichoke

Potatoes and tuberous and corm vegetables including cassava, chayote root. Chinese artichoke, ginger, Jerusalem artichoke, potatoes, sweet potatoes, tumeric, yams

<u> </u>	
	Blackhawk
Pests	(oz/acre)

Colorado potato beetle European corn borer	1.7 – 3.3
armyworms artichoke plume moth dipteran leafminers ( <i>Liriomyza</i> ) <sup>1</sup> loopers thrips <sup>1</sup>	2.5 – 3.3

Control of leafminers and thrips may be improved by addition of an adjuvant to the spray mixture. See Use of Adjuvants section under Mixing.

#### **Specific Use Directions:**

**Application Timing:** Treat when pests appear, targeting eggs at hatch or small larvae. When plants are growing rapidly, repeat applications may be necessary to protect new foliage. Consult your Dow AgroSciences representative, extension service specialist, certified crop advisor or your state agricultural experiment station for any additional local use recommendations for your area.

**Application Rate:** Apply as a foliar spray at the rate indicated for target pest. Use a higher rate in the rate range for heavy infestations or advanced growth stages of target pests. Heavy infestations may require repeat applications but follow resistance management guidelines.

**Chemigation:** Blackhawk may be applied to potatoes by chemigation at labeled rates. Refer to the Chemigation Application section for application guidelines for chemigation.

Resistance Management: Do not make more than 2 consecutive applications of Group 5 insecticides (spinetoram and spinosad). If additional treatments are required after 2 consecutive applications of Group 5 insecticides, rotate to another class of effective insecticides for at least one application. Consult your local Dow AgroSciences representative, extension specialist, certified crop advisor, or state agricultural experiment station for information on alternative effective products to use in your area. Do not apply Blackhawk to consecutive generations of Colorado potato beetle and do not make more than 2 applications per single generation of Colorado potato beetle.

#### **Restrictions:**

#### • Preharvest Intervals:

Artichoke: Do not apply within 2 days of harvest. All others: Do not apply within 7 days of harvest.

- Minimum Treatment Interval: Do not make applications less than 7 days apart or apply more than 4 times per crop.
- Do not apply more than a total of 14.4 oz (16.7 oz for artichoke) of Blackhawk (0.33 lb ai of spinosad) per crop.

#### **Root Vegetables**

Root vegetables including black salsify, carrot, celeriac, chicory, edible burdock, garden beet, ginseng, horseradish, oriental radish, parsnip, radish, rutabaga, salsify, skirret, Spanish salsify, sugar beet, turnip, turnip-rooted chervil, and turnip-rooted parsley

	-	Blackhawk
Crop	Pests	(oz/acre)

36 745

black salsify	armyworms	1.7 - 3.3
carrot	dipteran leafminers1 🕟	
chicory	European com borer	
ginseng	fleabeetle	
horseradish	loopers	
parsnip	thrips	
salsify		
skirret		
Spanish salsify		
turnip-rooted chervil	•	
turnip-rooted parsley		
celeriac		,
edible burdock		,
oriental radish		
radish		·
rutabaga		
turnip		
garden beet	Colorado potato beetle	1.7 - 3.3
sugar beet	European com borer	
	armyworms	2.5 - 3.3
	artichoke plume moth	
	dipteran leafminers	
•	(Lìriomyza) <sup>†</sup>	
	loopers	
	thrips¹	

Control of dipteran leafminers and thrips may be improved by addition of an adjuvant to the spray mixture. See Use of Adjuvants section under Mixing

#### Specific Use Directions:

Application Timing: For determining when to treat, scout with enough regularity to monitor the population size of each of the labeled pests. Treat when pests appear, targeting eggs at hatch or small larvae. Consult your Dow AgroSciences representative, extension specialist, certified crop advisor or your state agricultural experiment station for any additional local use recommendations for your area.

**Application Rate:** Apply as a foliar spray at the rate indicated for target pest. Use a higher rate in the rate range for larger larvae or heavier infestations.

Resistance Management: Do not make more than 2 consecutive applications of Group 5 insecticides (spinetoram and spinosad). If additional treatments are required after 2 consecutive applications of Group 5 insecticides, rotate to another class of effective insecticides for at least one application. Consult your local Dow AgroSciences representative, extension specialist, certified crop advisor, or state agricultural experiment station for information on alternative effective products to use in your area. Do not apply Blackhawk to consecutive generations of Colorado potato beetle and do not make more than 2 applications per single generation of Colorado potato beetle.

#### Restrictions:

- · Preharvest Interval: Do not apply within 3 days of harvest.
- Garden beet and sugar beet
   Minimum Treatment Interval: Do not make applications less than 7 days apart.
   Do not apply more than a total of 14.4 oz of Blackhawk (0.33 lb ai of spinosad) per crop or make more than 4 applications per crop.
- Black salsify, carrot, chicory, ginseng, horseradish, parsnip, salsify, skirret; Spanish salsify, turnip-rooted chervil, turnip-rooted parsley:
   Minimum Treatment Interval: Do not make applications less than 5 days apart.

- Do not apply more than a total of 14.5 oz of Blackhawk (0.33 lb ai of spinosad) per acre per crop or make more than 4 applications per calendar year.
- Celeriac, edible burdock, oriental radish, radish, rutabaga, turnip and other root vegetables not specifically listed:

Minimum Treatment Interval: Do not make applications less than 5 days apart.

Do not apply more than a total of 12 oz of Blackhawk (0.28 lb ai of spinosad) per acre per crop or make more than 3 applications per calendar year.

#### Small Cereal Grains and Grain Amaranth

Small cereal grains including barley, buckwheat, milo, oats, pearl millet, proso millet, rye, sorghum, triticale, wheat

#### Pests and Application Rates:

Pests	Blackhawk (oz/acre)
cereal leaf beetle	1.1 – 3.3
armyworms corn earworm (headworm) southwestern corn borer webworms	1.7 – 3.3

#### **Specific Use Directions:**

**Application Timing:** Scout for **armyworms** and **headworms** with enough regularity to monitor egg laying and egg hatch and treat when thresholds are reached. Applications of Blackhawk perform best when timed to coincide with peak egg hatch of each generation.

**Application Rate:** Apply as a foliar spray at the rate indicated for target pest. Use a higher rate in the rate range for heavy infestations and/or difficult spray coverage situations.

Resistance Management: Do not make more than 2 consecutive applications of Group 5 insecticides (spinetoram and spinosad). If additional treatments are required after 2 consecutive applications of Group 5 insecticides, rotate to another class of effective insecticides for at least one application. Consult your local Dow AgroSciences representative, extension specialist, certified crop advisor, or state agricultural experiment station for information on alternative effective products to use in your area.

#### Restrictions:

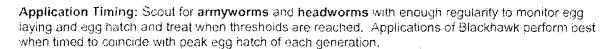
- Preharvest Interval: Do not apply within 21 days of grain or straw harvest or within 3 days of forage, fodder or hay harvest.
- Do not apply more than a total of 12.4 oz of Blackhawk (0.28 lb ai of spinosad) per acre per year.
- · Do not allow cattle to graze treated area until spray has dried.

#### Sorghum

#### Pests and Application Rates:

Pests	Blackhawk (oz/acre)
armyworms corn earworm (headworm) southwestern corn borer webworms	1.7 – 3.3

#### Specific Use Directions:



**Application Rate:** Apply as a foliar spray at the rate indicated for target pest. Use a higher rate in the rate range for heavy infestations and/or difficult spray coverage situations.

**Resistance Management:** Do not make more than 2 consecutive applications of Group 5 insecticides (spinetoram and spinosad). If additional treatments are required after 2 consecutive applications of Group 5 insecticides, rotate to another class of effective insecticides for at least one application. Consult your local Dow AgroSciences representative, extension specialist, certified crop advisor, or state agricultural experiment station for information on alternative effective products to use in your area.

#### Restrictions:

- Preharvest Interval: Do not apply within 7 days of grain or fodder harvest or within 14 days of forage harvest.
- Do not apply more than a total of 20 oz of Blackhawk (0.45 lb ai spinosad) per acre per year.
- Do not allow cattle to graze treated area until spray has dried.

#### Soybean

#### Pests and Application Rates:

Pests	Blackhawk (oz/acre)
green clover worm soybean looper true armyworm velvet bean caterpillar	1.1 – 2.2
armyworms (such as fall armyworm, yellowstriped armyworm, beet armyworm) corn earworm (podworm) saltmarsh caterpillar	1.7 – 2.2

#### Specific Use Directions:

**Application Timing:** Treat when field counts or crop injury indicates damaging pest populations are present or developing. Time applications to treat small larvae and use sufficient spray volume to ensure good coverage.

**Application Rate:** Use a higher rate in the rate range for heavy infestations and/or difficult spray coverage situations.

Resistance Management: Do not make more than 2 consecutive applications of Group 5 insecticides (spinetoram and spinosad). If additional treatments are required after 2 consecutive applications of Group 5 insecticides, rotate to another class of effective insecticides for at least one application. Consult your local Dow AgroSciences representative, extension specialist, certified crop advisor, or state agricultural experiment station for information on alternative effective products to use in your area.

#### Restrictions:

- Preharvest Interval: Do not apply within 28 days of harvest.
- Do not apply more than a total of 8.3 oz of Blackhawk (0.188 lb ai of spinosad) per acre per year.

• Do not feed treated forage or hay to meat or dairy animals.

#### Stone Fruits

Stone fruits including apricots, cherries, nectarines, peaches, plums, prunes

#### Pests and Application Rates:

Pests	Blackhawk (oz/acre)
cherry fruit fly	2.2 – 4.4
(suppression)	
green fruitworm	
leafminers (such as	
spotted tentiform,	Ī
western tentiform)1	)
leafrollers (such as	
oblique-banded	
fruit tree	
pandemis	
redbanded	
variegated)	
light brown apple moth	
oriental fruit moth	
peach twig borer	
thrips <sup>1</sup>	<b>[</b>
western cherry fruit fly	

Control of leafminers and thrips may be improved by addition of an adjuvant to the spray mixture. See Use of Adjuvants section under Mixing.

#### Specific Use Directions:

Application Timing: Peach twig borer applications can be made dormant, delayed dormant or as summer sprays. Optimal timing for leafminers and leafrollers may vary between species and geographic location. For leafminers, monitor the moth flights and infestation densities of both the sapfeeding and tissue-feeding stage, but for optimal control, treat before significant tissue-feeding mines are observed. For leafrollers, monitor the moth flights and the infestation densities of the larval stages. A 10-to 14-day re-treatment schedule may be necessary to maintain control if the crop is growing rapidly or if there is heavy pest pressure. Thorough coverage is necessary for optimal control. For thrips – A 3- to 4-day re-treatment schedule may be necessary at flowering. After flowering, a 5- to 7-day re-treatment schedule may be followed. For oriental fruit moth, no more than 10 days of residual control can be expected. If longer residual is required, make a second application of Blackhawk or other insecticide labeled for oriental fruit moth. For cherry fruit fly, maintain protective sprays at 7-day intervals while adults are present and fruit is susceptible to attack. Consult with your Dow AgroSciences representative, state agricultural experiment station, certified pest control advisor or extension specialist for specific application timings in your area.

**Application Rate:** Use a higher rate in the rate range for large trees, heavy infestations, or advanced growth stages of target pest, especially if spray volume or coverage is marginal.

Resistance Management: Do not make more than 3 consecutive applications of Group 5 insecticides (spinetoram and spinosad) within a crop season. If additional treatments are required after 3 consecutive applications of Group 5 insecticides, rotate to another class of effective insecticides for at least one application. Consult your local Dow AgroSciences representative, extension specialist, certified crop advisor, or state agricultural experiment station for information on alternative effective products to use in your area. Do not treat consecutive generations of oriental fruit moth and leafrollers. Do not apply more than 3 sprays targeted at leafrollers per season.

#### Restrictions:

- Preharvest Interval: Do not apply within 7 days of harvest for chemies, clums, prunes and other stone fruit crops, within 14 days of harvest for peaches and apricots, or within 1 day of harvest for pectarines.
- Do not apply more than a total of 20 oz of Blackhawk (0.45 lb ai of spinosad) per acre per year.
- Do not apply more than 3 sprays targeted at leafrollers per season.

#### Strawberry

#### **Pests and Application Rates:**

Pests	Blackhawk (oz/acre)
armyworms, including beet armyworms leafrollers light brown apple moth thrips	2.2 – 3.3

For thrips, if additional treatments are required after 2 consecutive applications of Group 5 insecticides, rotate to another class of effective insecticides for at least 2 applications.

#### Specific Use Directions:

Application Timing: Treat when pests appear, targeting eggs at hatch or small larvae. For thrips, a 3to 4-day re-treatment schedule may be necessary if there is heavy pest pressure or if the pest population is increasing rapidly. For control of all other pests, a 5- to 7-day re-treatment schedule may be necessary if the crop is growing rapidly or if there is heavy pest pressure. Consult your Dow AgroSciences representative, extension service specialist, certified crop advisor or your state agricultural experiment station for any additional local use recommendations for your area.

Application Rate: Use Blackhawk at the dosages indicated as a foliar spray to control target pests. Use a higher rate in the rate range for larger larvae or moderate to severe pest infestations. Heavy infestations may require repeat applications but follow resistance management guidelines.

Resistance Management: Do not make more than 2 consecutive applications of Group 5 insecticides (spinetoram and spinosad). If additional treatments are required after 2 consecutive applications of Group 5 insecticides, rotate to another class of effective insecticides for at least one application. For thrips, if additional treatments are required after 2 consecutive applications of Group 5 insecticides, rotate to another class of effective insecticides for at least 2 applications. Consult your local Dow AgroSciences representative, extension specialist, certified crop advisor, or state agricultural experiment station for information on alternative effective products to use in your area.

#### Restrictions:

- · Preharvest Interval: Do not apply within 1 day of harvest.
- Do not apply more than a total of 20 oz of Blackhawk (0.45 lb ai of spinosad) per acre per crop.
- Do not make more than 5 applications per year.

#### Tobacco

#### Pests and Application Rates:

	Blackhawk (oz/acre)	
Pests		
thrips	1.7 - 3.3	
tobacco budworm		
tobacco hornworm		

#### Specific Use Directions:

**Application Timing:** Scout for **lepidopterous larvae** with enough regularity to monitor egg laying and egg hatch and treat when thresholds are reached. Applications of Blackhawk perform best when timed to coincide with peak egg hatch of each generation.

**Application Rate:** Apply as a foliar spray at the rate indicated for target pest. Use a higher rate in the rate range for heavy infestations and/or difficult spray coverage situations.

**Spray Volume:** Use a minimum of 20 gallons of water per acre to obtain full coverage of foliage, increasing volume and nozzles per row as necessary with crop maturity.

**Resistance Management:** Do not make more than 2 consecutive applications of Group 5 insecticides (spinetoram and spinosad). If additional treatments are required after 2 consecutive applications of Group 5 insecticides, rotate to another class of effective insecticides for at least one application. Consult your local Dow AgroSciences representative, extension specialist, certified crop advisor, or state agricultural experiment station for information on alternative effective products to use in your area.

#### Restrictions:

- Preharvest Interval: Do not apply within 3 days of harvest.
- Minimum Treatment Interval: Do not make applications less than 7 days apart.
- Do not apply more than a total of 20 oz of Blackhawk (0.45 lb ai spinosad) per acre per year or make more than 3 applications per 30 days or 6 applications per crop.

#### Tree Farms or Plantations

Conifers, including Christmas trees, and deciduous trees

#### Pests and Application Rates:

Pests	Blackhawk (oz/acre)
lepidopterous larvae, such as:	1.1 – 4.4
bagworm	
fall webworm	·
gypsy moth	
hemlock looper	İ
jackpine budworm	1
pine tip moth	
redhumped caterpillar	· ·
spruce budworm	Į.
tent caterpillar	
tussock moths	
light brown apple moth	i
sawfly larvae, such as:	
European pine	
pear	]
redheaded pine	<b>!</b> i

#### Specific Use Directions:

**Application Timing:** Time applications to reach larvae when small or just hatching. Repeat application as necessary to maintain control. Consult with your Dow AgroSciences representative, state agricultural experiment station, certified pest control advisor or extension specialist for information on application timing for specific pests in your area.

**Application Rates:** The rate of Blackhawk per acre will depend upon tree size and severity of infestation. Use a higher rate in the rate range for large trees or heavy infestations. Apply in sufficient volume to ensure thorough coverage.

Resistance Management: Do not make more than 2 consecutive applications of Group 5 insecticides (spinetoram and spinosad). If additional treatments are required after 2 consecutive applications of Group 5 insecticides, rotate to another class of effective insecticides for at least one application. Consult your local Dow AgroSciences representative, extension specialist, certified crop advisor, or state agricultural experiment station for information on alternative effective products to use in your area.

#### Restrictions:

• Do not apply more than a total of 20 oz of Blackhawk (0.45 lb ai of spinosad) per acre per year.

#### **Tree Fruits**

#### (Insect Suppression)

Tree fruits including acerola, atemoya, avocado, biriba, black sapote, canistel, cherimoya, custard apple, feijoa, guava, ilama, jaboticaba, longan, lychee, mamey sapote, mango, papaya, passionfruit, pulasan, rambutan, sapodilla, soursop, Spanish lime, star apple, starfruit, sugar apple, ti leaves, wax jambu (wax apple), white sapote

#### **Pests and Application Rates:**

Pests	Blackhawk (oz/acre)
katydids lepidopterous larvae avocado leafroller citrus peelminer cutworms fruit tree leafroller orange torfrix western tussock moth light brown apple moth	2.2 – 5.5

Control of thrips may be improved by addition of an adjuvant to the spray mixture. See Use of Adjuvants section under Mixing.

#### Specific Use Directions:

**Application Timing:** Treat when pests appear or in accordance with local economic thresholds. Consult your Dow AgroSciences representative, extension service specialist, certified crop advisor or your state agricultural experiment station for any additional local use recommendations for your area.

**Application Rate:** The amount of Blackhawk per acre will depend upon tree size and pest pressure. Use a lower rate in the rate range for light infestations and/or small trees and a higher rate in the rate range for heavy infestations and/or large trees.

Resistance Management: Do not make more than 2 consecutive applications of Group 5 insecticides (spinetoram and spinosad). If additional treatments are required after 2 consecutive applications of Group 5 insecticides, rotate to another class of effective insecticides for at least one application. Consult your local Dow AgroSciences representative, extension specialist, certified crop advisor, or state agricultural experiment station for information on alternative effective products to use in your area.

#### Restrictions:

- Preharvest Interval: Do not apply within 1 day of harvest.
- Do not apply more than a total of 20 oz of Blackhawk (0.45 lb ai of spinosad) per acre per crop.
- Do not apply Blackhawk more than 2 times per year.
- For resistance management purposes, do not apply to tree fruits grown in nurseries or in greenhouses.

Page 40

#### Tree Nuts and Pistachios

Tree nuts including almonds, cashew, chestnut, filbert (hazelnut), macadamia nut, pecan, walnut

#### Pests and Application Rates:

	Blackhawk	
Pests	(oz/acre)	Dilute Spray (oz/100 gal)
codling moth fall webworm filbert worm hickory shuckworm light brown apple moth navel orange worm oblique banded leafroller peach twig borer pecan nut casebearer redhumped caterpillar walnut husk fly	2.2 – 5.5	0.55 – 1.38

#### Specific Use Directions:

**Application Timing:** Apply Blackhawk as either a dormant or a foliar spray when pests appear or in accordance with local conditions. Apply as a concentrate or dilute spray using conventional, power operated spray equipment (see Orchard Spraying section under Application). Consult your Dow AgroSciences representative, extension service specialist, certified crop advisor or your state agricultural experiment station for any additional local use recommendations for your area.

**Use of Crop Oils:** Crop oils labeled for agricultural use may be added to the dormant spray solution for suppression of overwintering mites and scale insects. Consult specific oil labels and University of California recommendations for precautions and restrictions regarding the use of oils in nut and fruit trees.

**Application Rate:** The rate per acre of Blackhawk will depend upon tree size and volume of foliage present and pest pressure. Use a higher rate in the rate range for large trees or heavy infestations.

**Spray Volume:** Dilute sprays are sprayed to the point of runoff. The application rate range in the table is based upon a spray volume of 400 gallons per acre. Gallonage of dilute sprays will vary depending upon tree size, density of canopy, stage of seasonal growth, and spacing in the orchard.

Resistance Management: Do not make more than 3 consecutive applications of Group 5 insecticides (spinetoram and spinosad) within a crop season. If additional treatments are required after 3 consecutive applications of Group 5 insecticides, rotate to another class of effective insecticides for at least one application. Consult your local Dow AgroSciences representative, extension specialist, certified crop advisor, or state agricultural experiment station for information on alternative effective products to use in your area. Do not apply more than 3 sprays targeted at leafrollers per season.

#### Restrictions:

- · Preharvest Interval: Do not apply within 14 days of harvest.
- Minimum Treatment Interval: Do not make applications less than 7 days apart.
- Do not apply more than a total of 20 oz of Blackhawk (0.45 lb ai of spinosad) per acre per crop.
- Do not apply more than 3 sprays targeted at leafrollers per season.

Fire Ants – Mound Application in Turfgrass and Ornamentals, in Greenhouses, and in Other Outdoor Areas

Recommended Dilution Rate	
Blackhawk per 1 gallon (oz)	Blackhawk per 10 gallons (oz)
0.035 (1 am)	0 35 (10 gm)

Fire ants such as red imported: Apply diluted Blackhawk to individual fire ant mounds as a drench application. Use 1 to 2 gallons per mound depending upon the mound size. For mounds less than 8 inches in diameter, use 1 gallon of dilution per mound. Use a higher volume, up to 2 gallons, on mounds 8 inches or larger in diameter. Apply approximately 10% of the dilution volume around the perimeter of the mound out to about 12 inches and pour the remaining volume directly on the mound. Do not disturb mounds prior to aplication. If possible, apply following a recent rainfall. For best results, apply in cool weather, 65 to 85°F, or in early morning or late evening hours. Treat new mounds as they appear. Pressurized sprays should not be used as they may disturb the ants and cause migration, reducing control.

#### **Terms and Conditions of Use**

If terms of the following Warranty Disclaimer, Inherent Risks of Use, and Limitation of Remedies are not acceptable, return unopened package at once to the seller for a full refund of purchase price paid. Otherwise, use by the buyer or any other user constitutes acceptance of the terms under Warranty Disclaimer, Inherent Risks of Use and Limitation of Remedies.

#### **Warranty Disclaimer**

Dow AgroSciences warrants that this product conforms to the chemical description on the label and is reasonably fit for the purposes stated on the label when used in strict accordance with the directions, subject to the inherent risks set forth below. Dow AgroSciences MAKES NO OTHER EXPRESS OR IMPLIED WARRANTY OF MERCHANTABILITY OR FITNESS FOR A PARTICULAR PURPOSE OR ANY OTHER EXPRESS OR IMPLIED WARRANTY.

#### Inherent Risks of Use

It is impossible to eliminate all risks associated with use of this product. Plant injury, lack of performance, or other unintended consequences may result because of such factors as use of the product contrary to label instructions (including conditions noted on the label, such as unfavorable temperature, soil conditions, etc.), abnormal conditions (such as excessive rainfall, drought, tornadoes, hurricanes), presence of other materials, the manner of application, or other factors, all of which are beyond the control of Dow AgroSciences or the seller. All such risks shall be assumed by buyer.

#### **Limitation of Remedies**

To the extent permitted by law, the exclusive remedy for losses or damages resulting from this product (including claims based on contract, negligence, strict liability, or other legal theories), shall be limited to, at Dow AgroSciences' election, one of the following:

- 1. Refund of purchase price paid by buyer or user for product bought, or
- 2. Replacement of amount of product used

Dow AgroSciences shall not be liable for losses or damages resulting from handling or use of this product unless Dow AgroSciences is promptly notified of such loss or damage in writing. In no case shall Dow AgroSciences be liable for consequential or incidental damages or losses.

The terms of the Warranty Disclaimer, Inherent Risks of Use, and this Limitation of Remedies cannot be varied by any written or verbal statements or agreements. No employee or sales agent of Dow AgroSciences or the seller is authorized to vary or exceed the terms of the Warranty Disclaimer or this Limitation of Remedies in any manner.

T6P / Blackhawk / MSTR Amend / 06-04-08

Page 42

®™Trademark of Dow AgroSciences LLC EPA accepted \_\_/\_\_/\_