€PA	Environmenta	United States I Protectio ington, DC 204				Registr Amend Other			OPP Ide	ntifier	Number
		Applicatio	n for Pestici	de - Sec	ction						
1. Company/Product Number			,	Product Ma	nager			3. Pro	posed Cl	assific	ation
60063-3		es-Parker				~	None		Restricte		
I. Company/Product (Name) Echo® 825		PM# 22									
5. Name and Address of Appli Sipcam Agro USA, Inc. 300 Colonial Center Pa Roswell, GA 30076	ode)	(b)(i), n to:	edited Re ny product Reg. No.	is simi	ar or iden	tical i	n con				
Check if this is	s a new address		Produ	ict Name							
			Section -								
Amendment - Explain b Resubmission in respor	dated	[·]	Final print Agency le "Me Too" Other - Ex	tter date Applicat	ion.	e to 					
Explanation: Use additional Notification of additional pest of This notification is consistent w labeling or the confidential state FPA. I further understand that 'A and I may be subject to	ontrol claim - cranber ith the provisions of F ement of formula of th if this notification is n	ry PR Notice 98-10 his product. I un- ot consistent wit	and EPA regulation derstand that it is a h the terms of PR N	violation of lotice 98-10	18 U.S.C and 10 (. Sec. 1001	to will:	fully m	ake any f	false st	atement
<u> </u>			Section - I								
. Material This Product Will B	e Packaged In:									• •	
	Jnit Packaging								60		
Yes V Na	Yes V No f "Yes" Jnit Packaging wgt.	No. per container	Water Soluble P Yes No If "Yes" Package wgt	No. per containe)7	2. Type of	Mol Plas Glai Pap	iner tgl Rúc 89		•	
Yes No Pertification must submitted	Yes No f "Yes" Jnit Packaging wgt.		Yes V No If "Yes" Package wgt	No. per		2. Type of	Conta Mol Plas Glas Pap Oth	iner tgl atic ss or er (Sp	ecify)	• • •	
Yes No Certification must Submitted Location of Net Contents Inf	Yes No f "Yes" Jnit Packaging wgt.	container	Yes V No If "Yes" Package wgt	No. per			Conta Met Plas Glau Pap Oth	iner tgl atic ss or er (Sp	ecify)	, , ,	
Yes No Pertification must Submitted Location of Net Contents Inf Label	Yes No f "Yes" Jnit Packaging wgt. formation stainer	container 4. Size(s) Reta	Yes No If "Yes" Package wgt il Container Various	No. per	5. Loc	ation of Lal	Conta Met Plas Glau Pap Oth	iner tgl atic ss or er (Sp	ecify)	•	
Yes Vos No Certification must Submitted Location of Net Contents Inf Label	Yes No f "Yes" Jnit Packaging wgt. formation stainer	container 4. Size(s) Rete	Yes No If "Yes" Package wgt iil Container Various aph lued ad	No. per containe	5. Loc	ation of Lal	Conta Met Plas Glau Pap Oth	iner tgl atic ss or er (Sp	ecify)	•	
Yes No Certification must Submitted Location of Net Contents Inf Lebel 2 Con Manner in Which Label is Af	Yes No f "Yes" Juit Packaging wgt. formation htainer	container 4. Size(s) Reta 4. Lithogra Paper G Stencile	Yes No If "Yes" Package wgt il Container Various Aph Ided Section - IN	No. per containe	5. Loc	ation of Lal	Conta Mei Plas Glas Pap Oth	inter (gl stic ss or er (Sp ection	ocify)	· · · · · · · · · · · · · · · · · · ·	
Yes Ves No Certification must Submitted Location of Net Contents Inf Label Cont Manner in Which Label is Af Contact Point <i>(Complete ite</i>)	Yes No f "Yes" Juit Packaging wgt. formation htainer	container 4. Size(s) Rete 4. Size(s) Rete Paper g Stencile or identification	Yes No If "Yes" Package wgt il Container Various Aph Ided Section - IN	No. per containe	5. Loc	ation of Lal	Conta Met Plas Glas Pap Oth	tiner tgl stic ss or er (Sp ection this a	ecify) S Pplication		ea Code)
Yes No Certification must Submitted Location of Net Contents Inf Label Con Manner in Which Label is Af Contact Point (Complete ite ame	Yes No f "Yes" Juit Packaging wgt. formation htainer	container 4. Size(s) Reta Lithogra Paper g Stencile or identification	Yes No If "Yes" Peckage wgt ii Container Various aph Iued of <i>individual to be</i>	No. per containe	5. Loc	ation of Lal	Conta Met Plas Glas Pap Oth Del Dir er Telep	tiner tgl stic ss or er (Sp ection this a	ecify) s pplicstion No. (Inuk		ea Code)
Yes No Certification must Submitted Location of Net Contents Inf Label Con Manner in Which Label is Af Contact Point (Complete ite ame	Yes No f "Yes" Unit Packaging wgt. formation atainer fixed to Product ems directly below for ants I have made on cnowlinglly false or	container 4. Size(s) Reta 4. Size(s) Reta Paper g Stencile or identification Certification this form and a	Yes No If "Yes" Peckage wgt il Container Various Section - IN of individual to be fitte Technical Directo ion ill attachments the	No. per containe Dothe Contacted,	f. Loci	ation of Lat containe sary, to pr	Conta Met Plas Glai Pap Oth Del Dir Telep 770-5	tigi suic suic suic er (Sp ection this a hone 587-10	pplication No. (Inclusion) 32 3. Date A	ude Ar	tion
Yes No Certification must Submitted Location of Net Contents Inf Label Con Manner in Which Label is Af Contact Point (Complete ite ame ohn R. French, Ph.D.	Yes No f "Yes" Unit Packaging wgt. formation atainer fixed to Product ems directly below for ants I have made on cnowlinglly false or	container 4. Size(s) Reta 4. Size(s) Reta Paper 0 Stencile or identification T Certificati this form and a misleading state	Yes No If "Yes" Peckage wgt il Container Various Section - IN of individual to be fitte Technical Directo ion ill attachments the	No. per containe Dothe Contacted,	f. Loci	ation of Lat containe sary, to pr	Conta Mel Plas Glas Pap Oth Del Dir r Telep 770-5	tigi suic suic suic er (Sp ection this a hone 587-10	pplication No. (Inclusion) 32 3. Date A	ude Ar Applica	tion
Yes No Certification must Submitted Location of Net Contents Inf Lebel Con Manner in Which Label is Af Ohn R. French, Ph.D. I certify that the stateme I acknowledge that any k both under applicable law	Yes No f "Yes" Unit Packaging wgt. formation atainer fixed to Product ems directly below for ants I have made on cnowlinglly false or	container 4. Size(s) Reta 4. Size(s) Reta Paper g Stencile or identification T Certification this form and a misleading state 3.	Yes No If "Yes" Peckage wgt iil Container Various aph lued Section - IV of individual to be Title Technical Directo ion ill attachments the ment may be pure	No. per containe Dothe Contacted,	f. Loci	ation of Lat containe sary, to pr	Conta Met Plas Glai Pap Oth Del Dir Telep 770-5	tigi suic suic suic er (Sp ection this a hone 587-10	pplication No. (Inclusion) 32 3. Date A	ude Ar Applica	tion

EPA Form 8570-1 (Rev. 3-94) Previous editions are obsolete.

p 357963 2/22 5 779 236

SIPCAM AGRO USA, INC.

February 10, 2005

Sherada Hobgood U.S. Environmental Protection Agency Crystal Mall #2, Room 266A (NOTIF) 1801 Bell Street Arlington, VA 22202


Subject: Echo[®] 825 (EPA Reg. No. 60063-3) Additional pest control claim

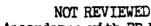
This notification per PR Notice 98-10 is to advise the U.S. Environmental Protection Agency that we are adding an pest control claim for the subject product for the use site cranberry. The label bearing this additional pest claim in yellow highlight is hereby provided. Importantly, no changes in usage parameters pertaining to rates or preharvest intervals are being proposed. It is our intention to begin immediately producing commercial labels with this added pest ..., control claim.

Sincerely,

-R. Thenh

John R. French, Ph.D. Technical Director





In Accordance with PR Notice 82-2 Based On Draft Labeling Dated PCAM AGRO USA, INC.

3/22

ECHO[®] 825

Active Ingredient: Chlorothalonil (tetrachloroisophthalonitrile)	82.5%
Other Ingredients:	17.5%
Totai:	00.0%

Keep Out of Reach of Children DANGER – PELIGRO

Si usted no entiende la etiqueta, busque a alguien para que se la explique a usted en detalle. (If you do not understand the label, find someone to explain it to you in detail.)

	FIRST AID					
IF INHALED	 Move person to fresh air. If person is not breathing, call 911 or an ambulance, then give artificial respiration, preferably mouth to mouth if possible. Call a poison control center or doctor for further treatment advice. 					
IF ON SKIN OR CLOTHING	 Take off contaminated clothing. Rinse skin immediately with plenty of water for 15-20 minutes. Call a poison control center or doctor for treatment advice. 					
IF IN EYES	 Hold eye open and rinse slowly and gently with water for 15-20 minutes. Remove contact lenses, if present, after the first 5 minutes, then continue insing eye. Call a poison control center or doctor for treatment advice. 					
IF SWALLOWED:	Call a poison control center or doctor immediately for treatment advice.					
Have the product co treatment.	ntainer or label with you when calling a poison control center or doctor, or going for					
Emergency phone numbers(800) 424-9300 CHEMTREC (transportation and spills) (800) 900-4044 Poison Control Center (human health) (800) 345-4735 ASPCA (animal health)						
NOTES TO PHYSICIAN: Probable mucosal damage may contraindicate the use of gastric lavage. Persons having a temporary allergic reaction respond to treatment with antihistamines or steroid creams and/or systemic steroids.						
EPA Reg. No. 60063	8-3 Net Contents: pounds EPA Est. No					
Manufactured for						

Manufactured for Sipcam Agro USA, Inc. 300 Colonial Center Parkway, Suite 230 Roswell, Georgia 30076

ECHO is a registered trademark of Sipcam Agro USA, Inc.

PRECAUTIONARY STATEMENTS HAZARDS TO HUMANS AND DOMESTIC ANIMALS DANGER – PELIGRO

Corrosive. Causes irreversible eye damage. DO NOT get in eyes or on clothing. Wear protective eyewear (goggles, face shield, or safety glasses). Wash thoroughly with soap and water after handling. Avoid contact with eyes, skin or clothing. Do not breathe spray mist.

Personal Protective Equipment (PPE):

Mixers, loaders, applicators and all other handlers must wear:

- Long-sleeved shirt and long pants;
- Shoes plus socks;
- Protective eye wear;
- Chemical-resistant gloves made of waterproof material, such as barrier laminate, butyl rubber, nitrile rubber, neoprene rubber, polyethylene, polyvinyl chloride, or viton; if you want more options, follow the instructions for category A on an EPA chemical-resistance category selection chart;
- A NIOSH approved respirator with an organic vapor (OV) cartridge or canister with any N, R, P, or HE prefilter.

Follow manufacturer's instructions for cleaning/maintaining PPE. If no such instructions for washables, use detergent and hot water. Keep and wash PPE separately from other laundry. Discard clothing and other absorbent materials that have been drenched or heavily contaminated with this product's concentrate. DO NOT reuse them.

Engineering Controls:

When handlers use closed systems, enclosed cabs, or aircraft in a manner that meets the requirements listed in the Worker Protection Standard (WPS) for agricultural pesticides [40 CFR 170.240(d)(4-6)], the handler PPE requirements may be reduced or modified as specified in the WPS.

USER SAFETY RECOMMENDATIONS

Users should:

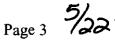
- Wash hands before eating, drinking, chewing gum, using tobacco or using the toilet.
- Remove PPE immediately after handling this product. Wash the outside of gloves before removing.
- As soon as possible, wash thoroughly and change into clean clothing.
- Remove clothing immediately if pesticide gets inside. Then wash thoroughly and put on clean clothing.

ENVIRONMENTAL HAZARDS

This product is toxic to aquatic invertebrates and wildlife. DO NOT apply directly to water, or to areas where surface water is present or to intertidal areas below the mean high-water mark. Drift and runoff from treated areas may be hazardous to aquatic organisms in neighboring areas. DO NOT contaminate water when disposing of equipment washwater or rinsate.

Chlorothalonil can contaminate surface water through spray drift. DO NOT apply when weather conditions favor drift from treated areas. Under some conditions, it may also have a high potential for runoff into surface water for several days to weeks after application. These include poorly draining or wet soils with readily visible slopes toward adjacent surface waters, frequently flooded areas, areas

• • •



overlaying extremely shallow ground water, areas with in-field canals or ditches that drain to surface water, areas not separated from adjacent surface waters with vegetated filter strips, and areas overlaying tile drainage systems that drain to surface water.

Chlorothalonil degradates are known to leach through soil into ground water under certain conditions as a result of label use. Use of this product in areas where soils are permeable, particularly where the water table is shallow, may result in ground water contamination.

DIRECTIONS FOR USE

General Precautions and Restrictions

It is a violation of Federal law to use this product in a manner inconsistent with its labeling.

DO NOT apply this product in a way that will contact workers or other persons, or pets, either directly or through drift. Only protected handlers may be in the area during applications. For any requirements specific to your State or Tribe, consult the Agency responsible for pesticide regulation.

AGRICULTURAL USE REQUIREMENTS

Use this product only in accordance with its labeling and with the Worker Protection Standard, 40 CFR part 170. This Standard contains requirements for the protection of agricultural workers on farms, forests, nurseries, and greenhouses and handlers of agricultural pesticides. It contains requirements for training, decontamination, notification, and emergency assistance. It also contains specific instructions and exceptions pertaining to the statements on this label about personal protective equipment (PPE), and restricted-entry interval. The requirements in this box only apply to uses of this product that are covered by the Worker Protection Standard.

DO NOT enter or allow worker entry into treated areas during the restricted entry interval (REİ) of 12 hours.

PPE required for early entry to treated areas that is permitted under the Worker Protection Standard and that involves contact with anything that has been treated, such as plants, soil, or water is: coveralls, waterproof gloves, shoes plus socks, and protective eyewear.

Special Eye Irritation Provisions: This product is a severe eye irritant. Although the restricted-entry interval expires after 12 hours, for the next 6½ days entry is permitted only when the following satety measures are provided:

At least one container designed specifically for flushing eyes must be available in operating condition at the WPS-required decontamination site intended for workers entering the treated area.

Workers must be informed, in a manner they can understand:

- that residues in the treated area may be highly irritating to their eyes;
- that they should take precautions, such as refraining from rubbing their eyes, to keep the residues out of their eyes;
- that if they do get residues in their eyes, they should immediately flush their eyes using the eyeflush
- container that is located at the decontamination site or using other readily available clean water; and
- how to operate the eyeflush container.

NON-AGRICULTURAL USE REQUIREMENTS

The requirements in this box apply to uses of this product that are NOT within the scope of the Worker Protection Standard for agricultural pesticides (40 CFR part 170):

Do not enter or allow others to enter into treated areas until spray deposits have dried.



This product must not be applied within 150 feet (for aerial and air-blast applications), or 25 feet (for ground applications) from marine/estuarine water bodies unless there is an untreated buffer area of that width between the area to be treated and the water body.

Avoiding spray drift at the application site is the responsibility of the applicator. The interaction of many equipment-and-weather-related factors determine the potential for spray drift. The applicator and the grower are responsible for considering all these factors when making decisions. The following drift management requirements must be followed to avoid off-target drift movement from aerial applications to agricultural field crops. These requirements do not apply to forestry applications, public health uses or to applications using dry formulations.

- 1. The distance of the outer most nozzles on the boom must not exceed 3/4 the length of the wingspan or rotor.
- 2. Nozzles must always point backward parallel with the air stream and never be pointed downwards more than 45 degrees.

Where states have more stringent regulations, they should be observed.

Aerial Drift Advisory Information

INFORMATION ON DROPLET SIZE

The most effective way to reduce drift potential is to apply large droplets. The best drift management strategy is to apply the largest droplets that provide sufficient coverage and control. Applying larger droplets reduces drift potential but will not prevent drift if applications are made improperly, or under unfavorable conditions (see Wind, Temperature).

CONTROLLING DROPLET SIZE

- Volume- Use high flow rate nozzles to apply the highest practical spray volume. Nozzles with higher rated flows produce larger droplets.
- Pressure- Do not exceed the nozzle manufacturer's recommended pressures. For many nozzle types lower pressure produces larger droplets. When higher flow rates are needed, use higher flow rate nozzles instead of increasing pressure.
- Number of nozzles- Use the minimum number of nozzles that provide uniform coverage.
- Nozzle orientation- Orienting nozzles so that the spray is released parallel to the airstream produces larger droplets than other orientations and is the recommended practice. Significant deflection from horizontal will reduce droplet size and increase drift potential.
- Nozzle type- Use a nozzle type that is designed for the intended application. With most nozzle types, narrower spray angles produce larger droplets. Consider using low-drift nozzles. Solid stream nozzles oriented straight back produce the largest droplets and the lowest drift potential.

BOOM LENGTH

For some use patterns, reducing the effective boom length to less than 3/4 of the wingspan or rotor length may further reduce drift without reducing swath width.

APPLICATION HEIGHT

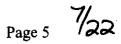
Applications should not be made at a height greater than 10 feet above the top of the largest plants unless a greater height is required for aircraft safety. Making applications at the lowest height that is safe reduces exposure of droplets to evaporation and wind.

SWATH ADJUSTMENT

When applications are made with a crosswind, the swath will be displaced downwind. Therefore, on the up and downwind edges of the field, the applicator must compensate for this displacement by adjusting the path of the aircraft upwind. Swath adjustment distance should increase with increasing drift potential (higher wind, small drops, etc.).

WIND

Drift potential is lowest between wind speeds of 2-10 mph. However, many factors, including droplet size and equipment type determine drift potential at any given speed. Application should be avoided below 2



mph due to variable wind direction and high inversion potential. NOTE: Local terrain can influence wind patterns. Every applicator should be familiar with local wind patterns and how they affect spray drift. TEMPERATURE AND HUMIDITY

When making applications in low relative humidity, set up equipment to produce larger droplets to compensate for evaporation. Droplet evaporation is most severe when conditions are both hot and dry. TEMPERATURE INVERSIONS

Applications should not occur during a temperature inversion because drift potential is high. Temperature inversions restrict vertical air mixing, which causes small suspended droplets to remain in a concentrated cloud. This cloud can move in unpredictable directions due to the light variable winds common during inversions. Temperature inversions are characterized by increasing temperatures with altitude and are common on nights with limited cloud cover and light to no wind. They begin to form as the sun sets and often continue into the morning. Their presence can be indicated by ground fog; however, if fog is not present, inversions can also be identified by the movement of smoke from a ground source or an aircraft smoke generator. Smoke that layers and moves laterally in a concentrated cloud (under low wind conditions) indicates an inversion, while smoke that moves upward and rapidly dissipates indicates good vertical air mixing.

Integrated Pest Management

ECHO is an excellent disease control agent when used according to label directions for control of a broad spectrum of plant diseases. ECHO is recommended for use in programs that are compatible with the principles of Integrated Pest Management (IPM), including the use of disease resistant crop varieties, cultural practices, pest scouting and disease forecasting systems which reduce unnecessary applications of pesticides.

Fungicide Resistance Management

ECHO is effective for strategic use in programs that attempt to minimize disease resistance to fungicides. Some other fungicides which are at risk from disease resistance exhibit a single-site mode of fungicidal action. ECHO, with a multi-site mode of action, may be used to delay or prevent the development of resistance to single-site fungicides. Consult with your federal or state Cooperative Extension Service representatives for guidance on the proper use of ECHO in programs which seek to minimize the occurrence of disease resistance to other fungicides.

Mixing, Loading and Applying

ECHO is intended to be diluted into water, then applied to crops by typical agricultural spraying techniques. Always apply ECHO in sufficient water to obtain thorough, uniform coverage of foliage and crop surfaces intended to be protected from disease. Spray volume to be used will vary with crop and amount of plant growth. Spray volume should normally range from 20 to 150 gallons per acre (200 to 1400 liters per hectare) for dilute sprays and 5 to 10 gallons per acre (50 to 100 liters per hectare) for concentrate ground sprays and aircraft applications. Both ground and aircraft methods of application are recommended unless specific directions are given for a crop.

Slowly invert container several times to assure uniform mixture. Measure the required amount of ECHO and pour into the spray tank during filling. Keep agitator running when filling spray tank and during spray operations.

Do not use on greenhouse-grown crops except as directed in the Ornamental Plants section of this label.

Tank Mixing

When tank mixing this product with other pesticides observe the more restrictive label limitations and precautions. No label dosage rates should be exceeded. This product cannot be mixed with any product containing a label prohibition against such mixing.

ECHO[®] 825



Do not combine ECHO in sprayer tank with pesticides, surfactants or fertilizers, unless your prior use has shown the combination physically compatible, effective and noninjurious under your conditions of use. Do not combine ECHO with Dipel 4L, Foil, Triton AG-98, Triton B-1956 or Latron B-1956, as phytotoxicity may result from the combination when applied to the crops on this label. DO NOT tank mix Echo with oil, or with any adjuvants which contain oil as their principal ingredient. Do not use with Copper-Count N in concentrated spray suspensions.

Dipel is a registered trademark of Abbott Laboratories; Foil is a registered trademark of Ecogen, Inc.; Latron and B-1956 are trademarks of Rohm and Haas Company; Copper-Count is a registered trademark of Mineral Research and Development Corporation.

Applications Through Sprinkler Irrigation Systems (Chemigation)

Application through sprinkler irrigation systems is recommended only for those specific crops for which the notation "chemigation OK" is listed on this label.

Apply this product only through center pivot, motorized lateral move, traveling gun, solid set and portable (wheel move, side roll, end tow, or hand move) irrigation system(s). DO NOT apply this product through any other type of irrigation system.

Crop injury, lack of effectiveness, or illegal pesticide residues in the crop can result from non-uniform distribution of treated water. If you have questions about calibration, you should contact State Extension Service specialists, equipment manufacturers or other experts.

DO NOT apply this product through irrigation systems connected to a public water system. 'Public water system' means a system for the provision to the public of piped water for human consumption if such system has at least 15 service connections or regularly serves an average of at least 25 individuals daily at least 60 days per year.

Controls for both irrigation water and pesticide injection systems must be functionally interlocked, so as to automatically terminate pesticide injection when the irrigation water pump motor stops. A person knowledgeable of the irrigation system and responsible for its operation shall be present so as to discontinue pesticide injection and make necessary adjustments, should the need arise.

The irrigation water pipeline must be fitted with a functional, automatic, quick-closing check valve to prevent the flow of treated irrigation water back toward the water source. The pipeline must also be fitted with a vacuum relief valve and low pressure drain, located between the irrigation water pump and the check valve, to prevent back-siphoning of treated irrigation water into the water source.

Always inject ECHO into irrigation water after it discharges from the irrigation pump and after it passes through the check valve. Never inject pesticides into the intake line on the suction side of the pump.

Pesticide injection equipment must be fitted with a functional, normally closed, solenoid-operated valve located on the intake side of the injection pump. Interlock this valve to the power system, so as to prevent fluid from being withdrawn from the chemical supply tank when the irrigation system is either automatically or manually turned off.

The pesticide injection pipeline must contain a functional, automatic, quick-closing check valve to prevent the flow of fluid back toward the injection pump.

Page 7 422

The irrigation line or water pump must include a functional pressure switch which will stop the water pump motor when the water pressure decreases to the point where pesticide distribution is adversely affected.

Spray mixture in the chemical supply tank must be agitated at all times, otherwise settling and uneven application may occur. DO NOT apply when wind speed favors drift beyond the area intended for treatment.

ECHO may be used through two basic types of sprinkler irrigation systems as outlined in Sections A and B below. Determine which type of system is in place, then refer to the appropriate directions provided for each type.

A. Center Pivot, Motorized Lateral Move and Traveling Gun Irrigation Equipment

For injection of pesticides, these continuously moving systems must use a metering pump, such as a positive displacement injection pump of either diaphragm or piston type, constructed of materials that are compatible with pesticides, fitted with a system interlock, and capable of injection at pressures approximately 2 to 3 times those encountered within the irrigation water line. Venturi applicator units cannot be used on these systems.

Fill chemical supply tank of injection equipment with water. Operate system for one complete revolution or run across the field, measuring time required, amount of water injected, and acreage covered. Thoroughly mix recommended amount of ECHO for acreage to be covered into same amount of water used during calibration and inject into system continuously for one revolution or run. Mixture in the chemical supply tank must be continuously agitated during the injection run. Shut off injection equipment after one revolution or run, but continue to operate irrigation system until ECHO has been cleared from last sprinkler head.

B. Solid Set and Portable (Wheel Move, Side Roll, End Tow, or Hand Move) Irrigation Equipment

With stationary systems, an effectively designed in-line venturi applicator unit is preferred which is constructed of materials that are compatible with pesticides; however, a positive-displacement pump can also be used.

Determine acreage covered by sprinkler. Fill tank of injection equipment with water and adjust flow to use contents over a thirty to forty-five minute period. Mix desired amount of ECHO for acreage to be covered with water so that the total mixture of ECHO plus water in the injection tank is equal to the quantity of water used during calibration and operate entire system at normal pressures recommended by the manufacturer of injection equipment used for amount of time established during calibration. No agitation should be required. ECHO can be injected at the beginning or end of the irrigation cycle or as a separate application. Stop injection equipment after treatment is completed and continue to operate irrigation system until ECHO has been cleared from last sprinkler head.

Application Rates

Dosage rates on this label indicate pounds of ECHO 825 per acre, unless otherwise stated. Under conditions favoring disease development, the high rate specified and shortest application interval should be used.

For each listed crop, the maximum total amount of chlorothalonil active ingredient (lbs a.i./A) which may be applied per acre of that crop (or crop group) during each growing season is given in bold print within a box beneath the crop name. For each crop use situation listed below, the listed maximum individual and seasonal application rates must not be exceeded and the listed minimum retreatment intervals must not be decreased.

FIELD AND ROW CROPS

CROP	PHI (DAYS)	DISEASES	RATE PER ACRE	APPLICATION DIRECTIONS
Asparagus 9.0 Ibs a.i./A	190 (120 in California)	Rust, Purple spot, Cercospora leaf blight	1.82 to 3.64 pounds	Begin applications after harvest of spears, when conditions favor disease development on ferns, generally when leaf wetness occurs. Repeat applications at 2 to 4 week intervals until ferns are no longer productive. Use the high rate and shortest interval when conditions favor disease.
Bean (Snap)	7	Rust	1.25 to 2.73 pounds	Begin applications during early bloom stage or when disease first threatens and repeat at 7 day intervals or as necessary to
9.0 lbs a.i./A		Botrytis blight (gray mold)	2.73 pounds	maintain control.
Beans (Dry) * 6.0 Ibs a.i./A Chemigation OK	14	Rust, Anthracnose, Downy mildew, Cercospora leaf spot (blackeye only), Ascochtyta blight	1.25 to 1.82 pounds	Begin applications during early bloom stage and repeat at 7 to 10 day intervals. For use only on beans to be harvested dry with pods removed.
Cabbage, Chinese Cabbage (tight-headed varieties only), Cauliflower, Broccoli, Chinese Broccoli, Brussels Sprouts	7	Alternaria leaf spot, Downy mildew	1.36 pounds	Begin applications after transplants are set in field, or shortly after emergence of field-seeded crop, or when conditions favor disease development. Repeat at 7 to 10 day intervals or as necessary to maintain control.
12.0 lbs a.i./A		Ring spot	1.82 pounds	
Carrot 15.0 lbs a.i./A Chemigation OK	0	Cercospora (Early) blight, Alternaria (Late) blight	1.36 to 1.82 pounds	Start applications when disease threatens and repeat at 7 to 10 day intervals or as necessary to maintain control.

* Not approved for use in California

10/22

Celery	Corcospora (Early) blight			ations shortly after crop emergence or when transplants are set in or the indicated rates, re-apply at:	
18.0 lbs a.i./A	7	Cercospora (Early) blight, Septoria (Late) blight, Basal stalk rot	0.91 to 1.36 pounds	3 to 5 day intervals	
Chemigation OK		(Rhizoctonia solani)	1.82 to 2.73 pounds	7 day intervals	
Corn (sweet), Corn grown for seed 9.0 lbs a.i./A	14	Helminthosporium leaf blights, Rust	1.36 to 1.82 pounds	Begin applications when conditions favor disease development and repeat at 7 day intervals. Do not allow livestock to graze in treated fields. Do not ensile treated corn or use as livestock forage. Do not apply to sweet corn to be processed.	
Cranberry			<u> </u>		
15.0 lbs a.i./A Chemigation OK; solid set systems only	50	Upright dieback, Fruit rots, Lophodermium leaf & twig blight	3.64 to 6.36 pounds	Apply at budbreak to early bloom and repeat at 10 to 14 day intervals. Under severe disease conditions use the high rate on a 10 day schedule. DO NOT apply to bogs when flooded or allow release of irrigation water from bogs for at least 3 days following application.	
Cucurbits: Cucumber, Cantaloupe, Muskmelon, Honeydew		Anthracnose, Downy mildew, Target spot	1.36 to 1.82 pounds	Begin applications when plants are in first true leaf stage or when conditions are favorable for disease development. Repeat applications at 7 day intervals. Under severe disease conditions, shorten spray interval. Note: Spraying mature watermelons may result in sunburn of the upper surface of the fruit. DO NOT apply ECHO to watermelons when any of the following conditions are present:	
melon, Watermelon, Squash, Pumpkin 15.75 lbs a.i./A Chemigation OK	0	Cercospora leaf spot, Gummy stem blight (black rot), Alternaria leaf blight, Scab, Powdery mildew (Sphaerotheca only)	1.82 to 2.73 pounds	 Intense heat and sunlight; Drought conditions; Poor vine canopy; Other crop and environmental conditions which may be conducive to increased natural sunburn. DO NOT combine ECHO with anything except water for application to watermelons unless your prior use has shown the combination to be non-injurious to watermelons under your conditions of use. 	



ECHO® ເ

Grasses Grown for Seed 4.5 lbs a.i./A	14	Stem rust, Leaf rust, Stripe rust, Septoria leaf spot, Glume blotch, Bipolaris and Drechslera leaf spots Selenophoma eyespot	0.91 to 1.36 pounds 0.91 to 1.82 pounds	Begin applications during stem elongation when conditions favor disease development. Re-apply at flag (top) leaf emergence and repeat applications at 14 day intervals. DO NOT allow livestock to graze in treated areas. Do not feed straw, seed or seed screenings to livestock.			
Mint 3.0 lbs a.i./A	80	Rust, Septoria leaf spot	1.25 pounds	Begin applications when emerging plants are 4 to 8 inches high. Repeat applications at 7 to 10 day intervals or as necessary to maintain control. Based on available residue data, use of this product on mint is restricted to Indiana, Michigan and Wisconsin.			
Mushroom beds	5 Do not apply after first break (harvest)	Verticillium brown spot and dry bubble	Rate per 1,000 sq. ft. of bed surface 2.5 to 5 oz.	Apply as a drench to the mushroom bed surface in at least 12.5 gallons of water per 1,000 sq. ft. of bed surface. Make two applications. Apply the high rate in the first application and the low rate in the second application. The first application should be made within two days after top-dressing the spawn-colonized mushroom compost with a casing layer. The second application should be made at pinning. Make no more than two applications per cropping cycle. Do not apply more than 0.4 lbs active ingredient chlorothalonil per 1,000 sq. ft. per cropping cycle.			
Onion (dry bulb), Garlic 15.0 lbs a.i./A	7	Botrytis leaf blight or blast, Purple blotch	0.91 to 1.82 pounds 1.25 to	ECHO is recommended for use with disease monitoring systems which adjust fungicide rates and frequency of application according to disease hazard. Apply as follows:according to disease hazard. Apply as follows:Low Disease Hazard & Prior to InfectionRate per Acre:0.91 pounds10 days7 to 10 days7 to 10 days7 days			
		Neck rot	1.82 poundsFor suppression of neck rot (Botrytis spp.) during storag a minimum of three weekly applications prior to lifting.				



İ

Page 11

Onion (green bunching), Leek, Shallot, Onion grown for seed 6.7 Ibs a.i./A	14 (green onion, leek, shallot)	Botrytis leaf blight or blast, Purple blotch, Downy mildew (suppression)	1.36 to 2.73 pounds	Begin applications prior to favorable infection periods, and repeat at 7 to 10 day intervals for as long as conditions favor disease. Use the high rate and a 7 day schedule of applications when heavy dew or rain persist. If additional disease control is needed before harvest, use another registered fungicide.
Parsnip 6.0 lbs a.i./A	10	Alternaria leaf spot, Downy mildew, Anthracnose, Botrytis blight (gray mold), Bottom rot (Rhizoctonia)	1.36 to 1.82 pounds	Make the first application at the first sign of disease or when conditions are favorable for infection. Continue applications on a 7 to 10 day schedule.
Peanut 9.0 Ibs a.i./A Chemigation OK	14	Early leafspot (Cercospora) Late leafspot (Cercosporidium), Rust, Web blotch	0.91 to 1.36 pounds 1.36 pounds	Apply in sufficient water for coverage when leaf wetness first occurs or 30 to 40 days after planting; repeat at 14 day intervals. Do not allow livestock to graze in treated areas. Do not feed hay or threshings from treated fields to livestock.
Potato 11.25 Ibs a.i./A Chemigation OK	7	Late blight, Early blight, Botrytis vine rot	0.68 pound Then 0.91 to 1.36 pounds	 Begin applications at the low rate when vines are first exposed and leaf wetness occurs. Repeat applications at 7 to 10 day intervals. Begin applying the higher label rates at 5 to 10 day intervals when any one of the following events occur: Vines close within the rows; Late blight forecasting measures 18 disease severity values (DSV); The crop reaches 300 P-days Increase water spray volume as canopy density increases. Use the highest rate and shortest interval when plants are rapidly growing and disease conditions are severe.

13/22

		Anthracnose, Diaporthe pod & stem blight, Frogeye leaf spot (Cercospora sojina),	See tables below for rates and timing of applications. Use the three application program in areas having a history of moderate to severe disease intensity.Do not feed soybean hay or threshings from treated fields to livestock.Determinate southern				
Soybean 4.5 lbs a.i./A	42	Purple seed stain, Cercospora leaf blight (Cercospora kikuchii), Septoria brown spot,	1.36 to 2.27 pounds	2-Application Program	varieties Early pod set (R3) Seed formation (R5)	northern varieties Pods 1 – 1½ inches Then 14 days later	
Chemigation OK		Rust (Phakopsora pachyrhizi)	0.91 to 1.82 pounds	3-Application Program	Early flowering (R1) Early pod set (R3) Seed formation (R5)	One week after first flowering, then at 14 day intervals	
		Stem canker (Diaporthe phaseolorum var. caulivora)	0.91 pound	Apply in 10 to 20 gallons of water per acre, as a band treatment directing spray to provide coverage of entire plant. Make the			
Tomato 15.1 Ibs a.i./A Chemigation OK; solid set or portable wheel move	0	FOLIAGE (apply every 7-10 days): Early blight, Late blight, Gray leaf spot, Gray leaf mold, Septoria leaf spot, Target spot FRUIT (apply every 7-14 days beginning at fruit set): Anthracnose, Alternaria fruit rot (black mold),	1.25 to 1.82 pounds 1.82 to 2.75	threatens. Us when disease ECHO may be pesticide prod are labeled for the copper ma		ortest interval specified ank with EPA-registered the active ingredient and ases of tomatoes. Check crific instructions,	
systems only		Botrytis gray mold, Late blight fruit rot, Rhizoctonia fruit rot	pounds				

14/22

Page 13

TREE AND ORCHARD CROPS

Apply this product in sufficient water and with proper calibration to obtain uniform coverage of tree canopy. Application with ground equipment is preferable to aerial application because ground applications generally give better coverage of the tree canopy. If application with ground equipment is not feasible, this product may be applied with aircraft using at least 20 gallons of spray per acre. When concentrate sprays are used or when treating non-bearing or immature trees, use the lower rate of this product listed for the crop being treated.

DO NOT allow livestock to graze in treated areas.

DO NOT apply Echo within one week before or after application of oil or an oil-based pesticide.

Сгор	PHI (days)	Diseases	RATE PER Acre	Spray Volume (gallons/acre)	Application Directions				
Almonds	150	Shothole, Scab, Anthracnose	3.64 pounds	20 (concentrate) to	For best control of shothole apply at leaf fall in late autumn. Apply also at budbreak to protect newly emerging leaves, and at shuck (jacket) split to prevent nut infections and to control scab and anthracnose.				
18.75 lbs a.i./A		Brown rot blossom and twig blight	•				30	300 (full dilute)	Apply at popcorn (pink bud) and at full bloom. If weather conditions favor disease development, make an additional application at petal fall.
Blueberry 9.0 lbs a.i./A	42	Mummy Berry, Anthracnose	2.73 to 3.64 pounds	20 (concentrate) to 100 (full dilute)	Begin applications at budbreak (green tip). Repeat applications until early bloom at 10 day intervals. DO NOT apply after early bloom, otherwise phytotoxicity may occur to the developing fruit.				
Filberts (Hazelnuts) 9.0 lbs a.i./A	120	Eastern filbert blight	3.64 pounds	20 (concentrate) to 400 (full dilute)	Begin applications at leaf bud break and repeat at 2 to 4 week intervals. Based on available residue data, use of this product on filberts is restricted to Oregon.				
Mango 24.0 lbs a.i./A	21	Anthracnose	1.82 to 3.18 pounds	100 (full dilute)	Begin applications at early bloom and repeat at 7 to 14 day intervals until early fruit development. Use the high rate and apply weekly when conditions favor disease.				
Papaya 6.75 lbs a.i./A	14	Alternaria fruit spot, Anthracnose, Stem end rot	1.82 to 2.73 pounds	20 (concentrate) to 150 (full dilute)	Apply with ground equipment only. Begin treatment when conditions favor development of disease and continue treatments at 14 day intervals until weather conditions no longer favor disease development.				



Ĭ,

ECHO[®] λ

Page 14

Passion Fruit (Hawaii only) 7.5 lbs a.i./A	7	Alternaria fruit and leaf spot (brown spot)	1.82 pounds	20 (concentrate) to 100 (full dilute)	Apply with ground equipment in sufficient water to obtain adequate coverage of fruit and leaves. Begin applications before fruit spots appear (April to July) and re-apply at 14 day intervals until weather conditions no longer favor disease development.
Pistachio 22.5 Ibs a.i./A	14	Shoot & panicle blight, Blossom & shoot blight, Late blight, Leaf blight	5.45 pounds	50 (concentrate) to 200 (full dilute)	Apply when trees begin to blossom, then re-apply at full bloom for optimal protection against shoot and panicle blights. If conditions are favorable for late blight or leaf spot infections, repeat applications at 4 week intervals. Use the high rate when abnormally wet or cloudy weather conditions prevail. NOTE: Use of this product in the manner described may result in specking or reddening of the fruit hull (epicarp). This effect appears to be superficial, and has not resulted in any change in nut quality.
Stone Fruits: Peach, Nectarine, Apricot,	Do not	Leaf curl			For best control apply at leaf fall in late autumn, using sufficient water and proper sprayer calibration to obtain uniform coverage. When conditions favor high disease levels use the high rate and apply once or twice more in mid to late winter before budswell. If the leaf fall application is not practical, application of ECHO for control of leaf curl may be made at any time prior to budswell the following spring.
Cherry, Plum, Prune 15.5 lbs a.i./A	apply after shuck split	Shothole, Brown rot blossom blight, Lacy (russet) scab on prune, Cherry leaf spot, Scab	2.84 to 3.76 pounds	20 (concentrate) to 300 (full dilute)	Make one application at budbreak or popcorn (pink, red or early white bud). If weather conditions favor disease, make a second application 10 days later (full bloom to petal fall). Apply at shuck split to prevent infections on young fruit. If additional disease control is needed after shuck split and before harvest, use another registered fungicide. For control of cherry leaf spot after harvest, make one application to foliage within 7 days after fruit is removed. In orchards with a history of high leaf spot incidence, make a second application 10-14 days later.

ECHO[®]、

		Autoecious needle rust (Weir's cushion rust) (spruces)	5 pounds		conditions persist. Begin applications when 10% of buds have broken and repeat twice thereafter at 7-10 day intervals.
		Botrytis seedling blight, Phoma twig blight	2.5 pounds		Begin applications in nursery beds when seedlings are 4 inches tall and when cool, moist conditions favor disease development. Make additional applications at 7 to 14 day intervals as long as disease favorable
		Rhabdocline needlecast (Douglas-fir)	1.36 to 2.5 pounds	5 to 10 (concentrate ground or aircraft) to 100 (dilute)	Apply at budbreak and repeat at 3 to 4 week intervals until needles are fully elongated and conditions no longer favor disease development. In plantations of mixed provenance, or when irregular budbreak occurs, apply weekly until all trees have broken bud, then every 3 to 4 weeks as specified above. In nursery beds, use the high rate on a 3 week schedule.
Conifers 16.5 Ibs a.i./A	N/A	Cyclaneusma and Lophodermium needlecasts (pines)	2.5 to 5 pounds		Apply in early spring prior to budbreak. Repeat applications at approximately 6 to 8 week intervals, until spore release ceases in late fall. Apply monthly during periods of frequent rainfall, and where Lophodermium infections occur during dormancy (Pacific Northwest). During drought periods, applications may be suspended, then resumed upon next occurrence of needle wetness.
		Rhizosphaera needlecast (spruces), Scirrhia brown spot (pines)	5 pounds		beds, apply the highest rate specified on a 3 week schedule.
		Sirococcus tip blight	1.82 to 3.18 pounds		applications at 3 to 4 week intervals until conditions no longer favor disease development. For use in nursery
		Scleroderris canker (pines), Swiss needlecast	1.36 to 2.5 pounds		Make the first application in spring when new shoot growth is 1/2 to 2 inches in length. Make additional
		Swiss needlecast	2.5 to 5 pounds		Single application technique: In Christmas tree plantations or forest stands make one application in the spring when new shoot growth is 1/2 to 2 inches in length.

TURFGRASSES

Use of this product on home lawns is prohibited. Sodfarm turf treated with chlorothalonil prior to harvest must be mechanically cut, rolled and harvested. Do not apply more than the following totals of chlorothalonil active ingredient from all registered product sources to the indicated types of turfgrass:

TYPE OF TURFGRASS	TOTAL CHLOROTHALONIL ACTIVE INGREDIENT PER ACRE PER YEAR
Golf Course Greens	73 lbs
Golf Course Tees	52 lbs
Golf Course Fairways	26 lbs
Sod Farms	26 lbs
Other Turf	26 lbs

Apply ECHO in 90 to 450 gallons of water per acre on golf course greens and tees, and 30 to 100 gallons of water per acre on fairways, lawns and other turfgrass. Apply with ground equipment only.

Begin applications when conditions favor disease development and repeat applications as long as these conditions persist. Under severe disease conditions use the highest rate and shortest interval corresponding with the application schedule selected from the table below. DO NOT mow or irrigate after treatment until spray deposit on turfgrass is thoroughly dry. ECHO should always be used in conjunction with good turf management practices.

DISEASES* CONTROLLED	INTERVAL OF	GOLF COURSE GREENS & TEES RATE PER 1,000 SQ.FT.	GOLF COURSE FAIRWAYS, LAWNS & OTHER TURFGRASS RATE PER ACRE
 Dollar spot Brown patch Leaf spot, Melting-out, Brown blight Gray leaf spot 	7-14 days	1.82 to 3.25 ounces (4.1 to 7.3 lbs a.i./acre)	5 to 8.9 pounds (4.1 to 7.3 lbs a.i./acre)
 5. Red thread 6. Anthracnose 7. Copper spot 8. Stem rust (bluegrass) 9. Dichondra leaf spot 	7 days or 14 days	3.25 ounces or 5 ounces (7.3 or 11.3 lbs a.i./acre)	8.9 pounds or 13.7 pounds (7.3 or 11.3 lbs a.i./acre)

*Diseases listed are caused by fungi, some of which are named as follows:

1. Dollar spot: Sclerotinia homeocarpa; Lanzia or Moellerodiscus spp.

2. Brown patch: Rhizoctonia solani, R. zeae, R. cerealis

3. Leaf spots, Melting-out, Brown blight: Drechslera spp. (including D. poae, D. siccans), Bipolaris sorokiniana, Curvularia spp.

- 4. Gray leaf spot: Pyricularia grisea, P. oryzae
- 5. Red thread: Laetisaria fuciformis
- 6. Anthracnose: Colletrotrichum graminicola
- 7. Copper spot: Gloeocercospora sorghi
- 8. Stem rust: Puccinia graminis
- 9. Dichondra leaf spot: Alternaria spp.

Sipcam Agro USA, Inc.

Gray Snow Mold caused by Typhula spp.: Apply in sufficient water to obtain adequate coverage (2 to 10 gallons per 1,000 square feet). Apply 5 ounces of ECHO 825 per 1,000 square feet of turf area (13.7 pounds per acre). Application must be made before snow cover in autumn. If snow cover is intermittent or lacking during the winter, re-apply ECHO at monthly intervals until Gray Snow Mold conditions no longer prevail. In areas where Pink Snow Mold (Microdochium or Fusarium patch) is likely to occur, apply ECHO 825 at 5 ounces in combination with products containing iprodione at 1.82 ounces active ingredient, per 1,000 square feet of turf area. Read and observe all label directions for products containing these active ingredients.

Fusarium (Microdochium) Patch: ECHO is effective against Fusarium patch only in areas where snow cover is intermittent or lacking during the winter. Apply 5 ounces of ECHO 825 per 1,000 square feet of turf area. Begin applications in late autumn and re-apply at 21 to 28 day intervals until conditions favorable for Fusarium patch no longer prevail.

Algal scum: Apply ECHO 825 at 1.82 to 3.25 ounces per 1,000 square feet on a 7 to 14 day schedule. When colonies of algae are well established, every attempt should be made to dry out the afflicted area. Once dry, spiking or verticutting should be done to enhance turfgrass recovery in conjunction with the use of ECHO. Several applications of ECHO at the high rate may be necessary for turfgrass recovery. When environmental conditions are favorable for algae growth, a preventive program with ECHO will suppress re-colonization of the turf.

ORNAMENTAL PLANTS

Apply ECHO 825 at a rate of 1.25 pounds per 100 gallons of water unless other directions are given in the tables below. Apply enough diluted spray per acre to provide thorough coverage of all plant parts that are intended to be protected from disease, generally ranging from 20 to 150 gallons per acre. Repeat applications at 7 to 14 day intervals until conditions are no longer favorable for disease. During periods when conditions favor severe disease incidence, generally cloudy or wet weather, apply ECHO at 7 day intervals. **DO NOT apply more than a total of 36.4 lbs chlorothalonii active ingredient per acre per growing season on field-grown ornamentals.**

Fruits and other structures which may be borne on treated plants MUST NOT BE EATEN.

This product may be used in greenhouses. DO NOT use mistblowers or high pressure spray equipment when making applications of this product in greenhouses.

ECHO is recommended for control of fungal diseases referred to by numbers in parentheses following each type of ornamental plant. The user should test for possible phytotoxic responses, using recommended rates on each type of ornamental plant on a small area prior to widespread use. Applications made during bloom may damage flowers and/or fruits.

Sipcam Agro USA, Inc.

ſ

ORNAMENTALS RECOMMENDED FOR TREATMENT WITH ECHO Broadleaf Shrubs and Trees

Andromeda (Pieris) (4) Holly (1) Ash (Fraxinus) (1) Lilac (5)	Broadleaf Shrubs and Trees		
Aspen (1)Magnolia (1)Azalea (1,2,4)Magnolia (1)Buckeye, Horsechestnut (1)Maple (1)Camellia (2)Mountain laurel (1)Cherry-laurel (1)Oak (red group only) (1,7)Crabapple (1,6)Oregon-grape (Mahonia) (6)Dogwood (1)Poplar (1)Eucalyptus (3)Poplar (1)Firethorn (<i>Pyracantha</i>) (1)Privet (<i>Ligustrum</i>) (1)Flowering almond (1,2)Sand cherry (1,2)Flowering peach (1,2)Spirea (1)Flowering plum (1,2)Spirea (1)Flowering quince (1,2)Viburnum (5)Hawthorn (1,6)Walnut (<i>Juglans</i>) (1)	Andromeda (<i>Pieris</i>) (4) Ash (<i>Fraxinus</i>) (1) Aspen (1) Azalea (1,2,4) Buckeye, Horsechestnut (1) Camellia (2) Cherry-laurel (1) Crabapple (1,6) Dogwood (1) Eucalyptus (3) Euonymus (1) Firethorn (<i>Pyracantha</i>) (1) Flowering almond (1,2) Flowering cherry (1,2) Flowering peach (1,2) Flowering plum (1,2) Flowering quince (1,2)	Holly (1) Lilac (5) Magnolia (1) Maple (1) Mountain laurel (1) Oak (red group only) (1,7) Oregon-grape (<i>Mahonia</i>) (6) Red-tip (<i>Photinia</i>) (1) Poplar (1) Privet (<i>Ligustrum</i>) (1) Rhododendron (1,2,4) Sand cherry (1,2) Sequoia (1) Spirea (1) Sycamore, Planetree (1) Viburnum (5)	

Flowering ^a Plants and Bulbs		
Arabian violet (2)	Lily (1)	
Begonia (1)	Marigold (1)	
Carnation (1,2)	Narcissus (1)	
Chrysanthemum (1,2)	Pansy (1)	
Crocus (1)	Petunia (1,4)	
Daffodil (1)	Phlox (1)	
Daisy (1)	Poinsettia ^b (1)	
Geranium (1,6)		
Gladiolus (1,2)	Rose ^C (1)	
Hollyhock (6)	Statice (1)	
Hydrangea (foliage only) (1,6)	Tulip (1)	
Iris (1,2)	Zinnia (1,5)	

a/ Avoid applications during bloom period on plants where flower injury is unacceptable.

b/ Discontinue applications prior to bract formation; phytotoxicity is possible on the bracts.

c/ Use 0.9 pound of ECHO 825 per 100 gallons of water.

Foliage Plants	
Aglaonema (1)	Lipstick plant (1)
Areca palm (1)	Ming aralia (1)
Artemesia (1)	Oyster plant (<i>Rhoeo</i>) (1)
Boston fern (<i>Nephrolepis</i>) (1)	Pachysandra ^d (1)
Dracaena (1)	Parlor palm (<i>Chamaedorea</i>) (1)
Dumbcane (<i>Dieffenbachia</i>) (1)	Peperomia (1)
Fatsia (<i>Aralia</i>) (1)	Philodendron (1,4)
Ficus (1)	Prayer plant (<i>Maranta</i>) (1)
Florida ruffle fern (1)	Syngonium (1)
Leatherleaf fern (1)	Zebra plant (<i>Aphelandra</i>) (1)

d/ Use 2.5 pounds of ECHO 825 per 100 gallons of water.



Diseases controlled with ECHO:

1. Leafspots & Foliar Blights:	Fabraea (Entomosporium) leafspot
Actinopelte leafspot	Fusarium (<i>Gibberella</i>) leafspot
Alternaria leafspot or leaf blight	*Gloeosporium black leafspot
Anthracnose (<i>Gnomonia</i> , <i>Glomerella</i> ,	Marssonina leafspot
<i>Colletotrichum</i> , <i>Discula</i>) blights	Monilinia blossom blight, twig blight
Black spot (<i>Diplocarpon</i>) Botrytis blights Cephalosporium leafspot Cercospora leafspot *Shothole (<i>Stigmina</i>) *Corynespora stem & leafspots Curvularia leafspot Dactylaria leafspot Didymellina leafspot *Drechslera (<i>Bipolaris</i>) leafspots, inkspot	Mycosphaerella ray blight *Myrothecium leafspot, brown rot *Phyllosticta leafspot *Ramularia leafspot Rhizoctonia web blight Scab (Venturia) Septoria leafspot Sphaeropsis leafspot *Stagonospora leaf scorch Tan leafspot (<i>Curvularia</i>) Volutella leaf blight

2. Flower Spots & Blights:	
Botrytis flower spot, flower blight	Ovulinia flower blight
Curvularia flower spot	*Rhizopus blossom blight
Monilinia blossom blight	*Sclerotinia flower blight

3. *Cylindrocladium stem canker

4. Phytophthora leaf blight, dieback

5. Powdery mildews:	
Erysiphe cichoracearum Sphaerotheca fuliginea	Microsphaera spp.
	<u></u>

6. Rusts:	
Gymnosporangium spp. Pucciniastrum hydrangeae	Puccinia spp.

7. Taphrina blister

* Not yet approved for use in California

STORAGE AND DISPOSAL

DO NOT contaminate water, food or feed by storage or disposal. Open dumping is prohibited.

Pesticide Storage: Store in a cool place. Protect from excessive heat.

Pesticide Disposal: Pesticide wastes are toxic. Improper disposal of excess pesticide, pesticide spray or rinsate is a violation of Federal law. If these wastes cannot be disposed of by use according to label instructions, contact your State Pesticide or Environmental Control Agency, or the Hazardous Waste representative at the nearest EPA Regional Office for guidance.

Container Disposal: DO NOT reuse empty container. Triple rinse (or equivalent) and offer for recycling or reconditioning, or puncture and dispose of in a sanitary landfill, or incineration, or, if allowed by state and local authorities, by burning. If burned, stay out of smoke.

Returnable Refillable Container: If ECHO 825 is packaged in a returnable refillable container, then, after use, do not rinse container. Return container intact to point of purchase. This container must only be refilled with ECHO 825. DO NOT REUSE THE CONTAINER FOR ANY OTHER PURPOSE. Before refilling, inspect thoroughly for damage such as cracks, punctures, abrasions, and damaged or worn threads on closure devices. Check for leaks after refilling and before transport.

WARRANTY AND LIMITATION OF DAMAGES

CONDITIONS OF SALE: Sipcam Agro USA, Inc. warrants that this product conforms to the chemical description on the label and is reasonably fit for the purposes stated on the label when used in accordance with the directions under normal conditions of use. This warranty does not extend to the use of this product contrary to label instructions, or under abnormal use conditions, or under conditions not reasonably foreseeable to Sipcam Agro USA, Inc.. SIPCAM AGRO USA, INC. DISCLAIMS ALL OTHER WARRANTIES, EXPRESS OR IMPLIED, INCLUDING ANY WARRANTY OF FITNESS OR MERCHANTABILITY. SIPCAM AGRO USA, INC. SHALL NOT BE LIABLE FOR CONSEQUENTIAL, SPECIAL, OR INDIRECT DAMAGES RESULTING FROM THE USE OR HANDLING OF THIS PRODUCT, AND SIPCAM AGRO USA, INC.'S SOLE LIABILITY AND BUYER'S AND USER'S EXCLUSIVE REMEDY SHALL BE LIMITED TO THE REFUND OF THE PURCHASE PRICE. BUYER AND USER ACKNOWLEDGE AND ASSUME ALL RISKS AND LIABILITY RESULTING FROM HANDLING, STORAGE AND USE OF THIS PRODUCT. SIPCAM AGRO USA, INC. DOES NOT AUTHORIZE ANY AGENT OR REPRESENTATIVE TO MAKE ANY OTHER WARRANTY, GUARANTEE OR REPRESENTATION CONCERNING THIS PRODUCT.