



UNITED STATES ENVIRONMENTAL PROTECTION AGENCY WASHINGTON, D.C. 20460

OFFICE OF PREVENTION, PESTICIDES AND TOXIC SUBSTANCES

Robert L. Hamilton Valent USA Corporation 1600 Riviera Ave., Suite 200 Walnut Creek, CA 94596-8025

JUN 13 2011

Dear Mr. Hamilton:

Subject:

Revised Label and Field Corn, Highbush Blueberries and Nut Trees Supplemental Labels

Chateau WDG Herbicide EPA Reg. no. 59639-119

Your Submission Dated March 1, 2011

The amendment referred to above, submitted in conjunction with registration under the Federal Insecticide, Fungicide, and Rodenticide Act (FIFRA) as amended, is acceptable.

The Agency notes that the following supplemental labels, included as part of the master label, are intended to be permanent supplemental labels, due to regional use-specific concerns, and are not intended to be rolled into the master labeling:

- Pre-emergent application in peanuts in NC, OK, and VA (page 52)
- Fallowbed use on transplanted melon, pepper and tomato beds in AZ, CA and HI (p. 54)
- Dry bulb onion with chemigation (p. 56)
- Potato with chemigation in AZ, CA, CO, DE, FL, HI, ID, MD, MN, MT, NE, NV, NJ, NM, NC, ND, OR, SD, TX, UT, VA, LA, DC, and WY (p. 59)
- Dry bean in AZ, CA, CO, HI, ID, NE, OR, and WA (p. 62)
- Chickpea in AZ, CA, HI, ID and OR (p. 64)
- Almond and stonefruit in Merced, San Joaquin, and Stanislaus Counties, CA (p. 67)

These supplemental labels currently have an expiration date of June 30, 2014, and may be renewed, upon registrant request, on a continuous basis. All revisions to precautionary language, restrictions, directions for use, or other language on the master label must be made to the appropriate supplemental label at the time of renewal in order for the renewal to be approved.

Please submit one (1) copy of your final printed labeling before you release the product for shipment. A stamped copy of the labeling is enclosed for your records.

If you have any questions concerning this letter, please contact me at 703-305-1243.

Kathryn V. Montague Product Manager 23

Herbicide Branch

Registration Division (7505P)

Office of Pesticide Programs



GROUP 14 HERBICIDE

Note: Bold italicized text is information for the reader and is not part of the label.

[Bracketed information is optional text].

ACCEPTED

JUN 13 2011

Under the Federal Insecticide, Fungicide, and Rodenticide Act, as amended, for the pesticide registered under

CHATEAU® WDG Herbicide

FOR CONTROL AND/OR SUPPRESSION OF CERTAIN WEEDS IN ALFALFA, ASPARAGUS, BUSHBERRIES, CELERY, COTTON, CUCURBIT VEGETABLES, DRY BEANS, FIELD CORN, FRUITING VEGETABLES (INCLUDING OKRA), GARLIC, GRAPE, HOPS, MINT, NUT TREES (INCLUDING PISTACHIO), ONION (DRY BULB), PEANUT, POME FRUIT, POTATO, SOYBEAN, STONE FRUIT, STRAWBERRY, SUGARCANE, SWEET POTATO, NON-BEARING FRUIT TREES, FALLOW LAND AND TO MAINTAIN BARE GROUND ON NON-CROP AREAS OF FARMS, ORCHARDS AND VINEYARDS.

Active Ingredient	By Wt.
Flumioxazin*	51%
Other Ingredients	<u>49%</u>

 $^*2-[7-fluoro-3,4-dihydro-3-oxo-4-(2-propynyl)-2H-1,4-benzoxazin-6-yl]-4,5,6,7-tetrahydro-1H-isoindole-1,3(2H)-dione$

Chateau® WDG Herbicide is a water dispersible granule containing 51% active ingredient.

KEEP OUT OF REACH OF CHILDREN

CAUTION

SEE NEXT PAGE FOR ADDITIONAL PRECAUTIONARY STATEMENTS.

NET WEIGHT POUNDS

PRECAUTIONARY STATEMENTS

HAZARDS TO HUMANS & DOMESTIC ANIMALS CAUTION

Harmful if inhaled or absorbed through the skin. Causes moderate eye irritation. Avoid breathing dust and spray mist. Avoid contact with skin, eyes or clothing.

	FIRST AID
If inhaled:	 Move person to fresh air. If person is not breathing, call 911 or an ambulance, then give artificial respiration, preferably by mouth-to-mouth if possible. Call a poison control center or doctor for further treatment advice.
If on skin or clothing:	 Take off contaminated clothing. Rinse skin immediately with plenty of water for 15-20 minutes. Call a poison control center or doctor for treatment advice.
If in eyes:	 Hold eye open and rinse slowly and gently with water for 15-20 minutes Remove contact lenses, if present, after the first 5 minutes, then continue rinsing eye. Call a poison control center or doctor for treatment advice.
If swallowed:	 Call a poison control center or doctor immediately for treatment advice. Have person sip a glass of water if able to swallow. Do not induce vomiting unless told to do so by the poison control center or doctor. Do not give anything by mouth to an unconscious person.

HOT LINE NUMBER

Have the product container or label with you when calling a poison control center or doctor or going for treatment. You may also contact **1-800-892-0099** for emergency medical treatment information.

PERSONAL PROTECTIVE EQUIPMENT (PPE):

Some of the materials that are chemical-resistant to this product are listed below. If you want more options, follow the instructions for category A on an EPA chemical-resistance category selection chart.

Applicators and other handlers must wear: long-sleeved shirt and long pants, chemical-resistant gloves made of any waterproof material such as polyethylene or polyvinyl chloride, shoes and socks.

For aerial application to sugarcane, mixer/loaders must also wear: coveralls, chemical resistant apron and chemical resistant boots.

Follow manufacturer's instructions for cleaning/maintaining PPE. If there are no such instructions for washables, use detergent and hot water. Keep and wash PPE separately from other laundry.

USER SAFETY RECOMMENDATIONS

Users should:

- Wash hands before eating, drinking, chewing gum, using tobacco or using the toilet.
- Remove clothing immediately if pesticide gets inside. Then wash thoroughly and put on clean clothing.

ENVIRONMENTAL HAZARDS:

This product is toxic to non-target plants and aquatic invertebrates. Do not apply directly to water, to areas where surface water is present or to intertidal areas below the mean high water mark. Drift or runoff may be hazardous to non-target plants and aquatic organisms in neighboring areas. Do not apply where runoff is likely to occur. Do not apply when weather conditions favor drift from treated areas. Do not contaminate water when disposing of equipment washwaters.

This pesticide is toxic to plants and should be used strictly in accordance with the drift and run-off precautions on this label in order to minimize off-site exposures.

Under some conditions this product may have a potential to run-off to surface water or adjacent land. Where possible, use methods which reduce soil erosion, such as no till, limited till and contour plowing; these methods also reduce pesticide run-off. Use of vegetation filter strips along rivers, creeks, streams, wetlands or on the downhill side of fields where run-off could occur will minimize water run-off and is recommended.

DIRECTIONS FOR USE

It is a violation of Federal Law to use this product in a manner inconsistent with its labeling.

READ ENTIRE LABEL. USE STRICTLY IN ACCORDANCE WITH PRECAUTIONARY STATEMENTS AND DIRECTIONS, AND WITH APPLICABLE STATE AND FEDERAL REGULATIONS.

Do not apply this product in a way that will contact workers or other persons, either directly or through drift. Only protected handlers may be in the area during application. For any requirements specific to your State or Tribe, consult the agency responsible for pesticide regulation.

AGRICULTURAL USE REQUIREMENTS

Use this product only in accordance with its labeling and with the Worker Protection Standard, 40 CFR part 170. This Standard contains requirements for the protection of agricultural workers on farms, forests, nurseries, and greenhouses, and handlers of agricultural pesticides. It contains requirements for training, decontamination, notification and emergency assistance. It also contains specific statements on this label about personal protective equipment (PPE), and restricted-entry interval. The requirements in this box only apply to uses of this product that are covered by the Worker Protection Standard.

Do not enter or allow worker entry into treated areas during the restricted entry interval (REI) of 12 hours.

PPE required for early entry to treated areas that is permitted under the Worker Protection Standard and that involves contact with anything that has been treated, such as plants, soil or water is: coveralls, chemical resistant gloves made of waterproof material, shoes plus socks.

NON-AGRICULTURAL USE REQUIREMENTS

The requirements in this box apply to uses of this product that are NOT within the scope of the Worker Protection Standards for agricultural pesticides (40 CFR Part 170). The WPS applies when this product is used to produce agricultural plants on farms, forest, nurseries or greenhouses.

Keep all unprotected persons out of operating areas, or vicinity where there may be drift. Do not enter or allow others to enter treated areas until sprays have dried.



DISCLAIMER, RISKS OF USING THIS PRODUCT, LIMITED WARRANTY AND LIMITATION OF LIABILITY

IMPORTANT: Read the entire Label including this Disclaimer, Risks of Using this Product, Limited Warranty, and Limitation of Liability before using this product. If the terms are not acceptable THEN DO NOT USE THE PRODUCT; rather, return the unopened product within 15 days of purchase for a refund of the purchase price.

RISKS OF USING THIS PRODUCT

The Buyer and User (referred to collectively herein as "Buyer") of this product should be aware that there are inherent unintended risks associated with the use of this product which are impossible to eliminate. These risks include, but are not limited to, injury to plants and crops to which this product is applied, lack of control of the target pests or weeds, resistance of the target pest or weeds to this product, injury caused by drift, and injury to rotational crops caused by carryover in the soil. Such risks of crop injury, non-performance, resistance or other unintended consequences are unavoidable and may result because of such factors as weather, soil conditions, disease, moisture conditions, irrigation practices, condition of the crop at the time of application, presence of other materials either applied in the tank mix with this product or prior to application of this product, cultural practices or the manner of use or application, (or a combination of such factors) all of which are factors beyond the control of Valent. The Buyer should be aware that these inherent unintended risks may reduce the harvested yield of the crop in all or a portion of the treated acreage, or otherwise affect the crop such that additional care, treatment and expense are required to take the crop to harvest. If the Buyer chooses not to accept these risks, THEN THIS PRODUCT SHOULD NOT BE APPLIED. By applying this product Buyer acknowledges and accepts these inherent unintended risks AND TO THE FULLEST EXTENT ALLOWED BY LAW, AGREES THAT ALL SUCH RISKS ASSOCIATED WITH THE APPLICATION AND USE ARE ASSUMED BY THE BUYER.

Valent shall not be responsible for losses or damages (including, but not limited to, loss of yield, increased expenses of farming the crop or such incidental, consequential or special damages that may be claimed) resulting from use of this product in any manner not set forth on the label. Buyer assumes all risks associated with the use of this product in any manner or under conditions not specifically directed or approved on the label.

LIMITED WARRANTY

Valent warrants only that this product conforms to the chemical description on the label and is reasonably fit for the purposes stated in the label, under average use conditions, when used strictly in accordance with the label and subject to the Risks of Using This Product as described above. To the extent consistent with applicable law AND AS SET FORTH ABOVE, VALENT MAKES NO OTHER WARRANTIES, EITHER EXPRESSED OR IMPLIED. No agent or representative of Valent or Seller is authorized to make or create any other express or implied warranty.

LIMITATION OF LIABILITY

To the fullest extent allowed by law, Valent or Seller is not liable for any incidental, consequential, indirect or special damages resulting from the use or handling of this product. The limitation includes, but is not limited to, loss of yield on all or any portion of the treated acreage, increased care, treatment or other expenses required to take the crop to harvest, increased finance charges or altered finance ratings, emotional or mental distress and/or exemplary damages. TO THE FULLEST EXTENT ALLOWED BY LAW, THE EXCLUSIVE REMEDY OF THE BUYER, AND THE EXCLUSIVE MAXIMUM LIABILITY OF VALENT OR SELLER FOR ANY AND ALL CLAIMS, LOSSES, INJURIES OR DAMAGES (INCLUDING CLAIMS BASED ON BREACH OF WARRANTY, CONTRACT, NEGLIGENCE, TORT, STRICT LIABILITY OR OTHERWISE) RESULTING FROM THE USE OR HANDLING OF THIS PRODUCT SHALL BE THE RETURN OF THE PURCHASE PRICE OF THIS PRODUCT OR, AT THE ELECTION OF VALENT OR SELLER, THE REPLACEMENT OF THE PRODUCT.

PROMPT NOTICE OF CLAIM

To the extent consistent with applicable law allowing such requirements Valent must be provided notice as soon as Buyer has reason to believe it may have a claim, but in no event later than twenty-one days from date of planting, or twenty-one days from the date of application, whichever is later; so that an immediate inspection of the affected property and growing crops can be made.

To the extent consistent with applicable law if Buyer does not notify Valent of any claims, in such period, it shall be barred from obtaining any remedy.

NO AMENDMENTS

Valent and Seller offer this product, and Buyer accepts it, subject to the foregoing **Disclaimer**, **Risks of Using This Product**, **Limited Warranty** and **Limitation of Liability**, which may not be modified by any oral or written agreement.

TANK MIXES

NOTICE: Tank mixing or use of this product with any other product which is not specifically and expressly authorized by the label shall be the exclusive risk of user, applicator and/or application advisor, to the extent allowed by applicable law.

Read and follow the entire label of each product to be used in the tank mix with this product.

RESISTANCE MANAGEMENT RECOMMENDATIONS

CHATEAU WDG is a Group 14 herbicide. Any weed population may contain or develop plants naturally resistant to CHATEAU WDG and other Group 14 herbicides. Weed species with acquired resistance to Group 14 herbicides may eventually dominate the weed population if Group 14 herbicides are used repeatedly in the same field or in successive years as the primary method of control for targeted species. This may result in partial or total loss of control of those species by CHATEAU WDG or other Group 14 herbicides.

To delay herbicide resistance consider:

- Avoiding the consecutive use of CHATEAU WDG or other target site of action Group 14 herbicides that might have a similar target site of action, on the same weed species.
- Using tank mixtures or premixes with herbicides from different target site of action Groups as long as
 the involved products are all registered for the same use, have different sites of action and are both
 effective at the tank mix or prepack rate on the weed(s) of concern.
- Basing herbicide use on a comprehensive Integrated Pest Management (IPM) program.
- Monitoring treated weed populations for loss of field efficacy.
- Contacting your local extension specialist, certified crop advisors and/or manufacturer for herbicide resistance management and/or integrated weed management recommendations for specific crops and resistant weed biotypes.

For further information or to report suspected resistance, you may contact Valent U.S.A. Corporation at the following toll-free number: 800-682-5368.

TABLE OF CONTENTS

USE INFORMATION	
Restrictions and Limitations	
Environmental Conditions and Biological Performance	•••••
Preemergence Application	
Burndown Application	
Postemergence Application	
Rainfastness	
Soil Characteristics	
Herbicide Rate	
Residual Weed Control	
Carrier Volume and Spray Pressure	
Preemergence Application	
Burndown Application	•••••
Postemergence Application	
Additives	
Burndown Application	
Jar Test to Determine Compatibility of Adjuvants and CHATEAU WDG	
Sprayer Preparation	
Mixing Instructions	
Sprayer Cleanup	
Application Equipment	
Broadcast Application	
Band Application	
Aerial Application	
Chemigation	
Application with Dry Bulk Fertilizers	••••
Rotational Restrictions	
Broadleaf Weeds Controlled by Residual Activity of CHATEAU WDG	Table 1
Weeds Suppressed by Residual Activity of CHATEAU WDG	Table 2
DIRECTIONS FOR USE IN FALL AND SPRING PREPLANT BURNDOWN AND	FALLOW SEEDBED
PROGRAMS IN FIELD CORN, PEANUT AND SOYBEAN	
Restrictions and Limitations	
Fall Burndown and Fallow Seedbed Programs	• • • • • • • • • • • • • • • • • • • •
Weeds Controlled by Fall and Spring Preplant Burndown Programs	Table 3
Spring Burndown Program	
DIRECTIONS FOR USE IN FALL AND SPRING BURNDOWN	
IN COTTON AND SUGARCANE	
Restrictions and Limitations	
Fall Burndown Programs	
Spring Burndown Programs	
DIRECTIONS FOR USE IN FALL AND SPRING BURNDOWN PROGRAMS IN R	RICE
SORGHUM, SUNFLOWERS, TOBACCO AND WHEAT (Preplant to Crop)	·····
Restrictions and Limitations	
Fail Burndown Programs	
Spring Burndown Programs	

DIRECTIONS FOR USE IN FALL BURNDOWN PROGRAMS IN FIELDS TO BE PLANTED TO BARLEY, FIELD PEA, FLAX, LENTIL, SAFFLOWER, SUNFLOWER AND SPRING WHEAT (Preplant to Crop)

DIRECTIONS FOR USE IN FALLOW LAND

DIRECTIONS FOR USE IN ESTABLISHED ALFALFA
Restrictions and Limitations
Timing to Alfalfa
Timing to Weeds
·
DIRECTIONS FOR USE IN ESTABLISHED ASPARAGUS
Restrictions and Limitations
Timing to Asparagus
Timing to Weeds
DIRECTIONS FOR USE IN CELERY
Restrictions and Limitations Timing to Celery
Timing to Weeds
Tilling to Weeds
DIRECTIONS FOR USE IN COTTON
Restrictions and Limitations
Environmental Conditions and Biological Performance
Herbicide Rate
Emerged Broadleaf Weeds Controlled by Hooded, Shielded and Layby Application of CHATEAU
WDG Tank Mixes with Glyphosate or MSMA in CottonTable 4
Carrier Volume and Spray Pressure
Additives
Application Equipment
Timing to Cotton
Timing to Weeds
Tank Mixes with CHATEAU WDG for Hooded, Shielded and/or Layby Use in Cotton
Tank wixes with Other EAO WDO for Hooded, Officided and/or Edyby Ose in Collon
DIRECTIONS FOR USE IN CUCURBIT VEGETABLES
Restrictions and Limitations
Timing to Cucurbit Vegetables
Timing to Weeds
DIRECTIONS FOR USE IN DRY BEANS
Weed Suppression
Restrictions and Limitations
Timing to Dry Beans
Timing to Weeds
Additional Residual Grass Control
Restrictions and Limitations
Timing to Dry Beans
Timing to Dry Deans
DIRECTION FOR USE IN FIELD CORN
Restrictions and Limitations
Timing to Field Corn
Burndown Use Directions – For Preplant Application in Field Corn
Increasing Speed of Glyphosate Burndown Activity
Tank Mixes
Tank MixesTank Mix Partners for Burndown and/or Residual Control of Weeds in Field Corn
Tank Mixes

DIRECTIONS FOR USE IN FRUITING VEGETABLES (INCLUDING OKRA) ROW MIDDLES Restrictions and Limitations
Timing to Fruiting Vegetables
Timing to Weeds
DIRECTIONS FOR USE IN GARLIC
Restrictions and Limitations
Timing to Garlic
Timing to Weeds
DIRECTIONS FOR USE IN HOPS
Restrictions and Limitations
Timing to Hops for Sucker Control
Timing to Hops for Preemergence Weed Control
Timing to Weeds
DIRECTIONS FOR USE IN MINT (Peppermint and Spearmint)
Restrictions and Limitations
Timing to Mint
Timing to Weeds
Tilling to vocas
Weeds Controlled by Residual Activity of CHATEAU WDG
DIRECTIONS FOR USE IN ONION (DRY BULB)
Restrictions and Limitations
Timing to Onion (dry bulb)
Timing to Weeds
DIRECTIONS FOR USE ON PEANUT
Restrictions and Limitations
Wind Management
Timing to Peanuts
Timing to Weeds
Additional Residual Grass Control: Sequential
Additional Residual Grass Control: Tank Mixed
DIRECTIONS FOR US IN POTATO
Restrictions and Limitations
Timing to Potatoes
Timing to Weeds
Weeds Suppressed by Residual Activity of CHATEAU WDG at 1.5 oz./A
DIRECTIONS FOR USE IN SOYBEAN
Restrictions and Limitations
Timing to Soybeans
Timing to Weeds
Tank Mixes
Tank Mix Partners for Control of Emerged Weeds in Reduced Tillage SoybeanTable 9
Additional Residual Broadleaf Control
Additional Residual Grass Control
ROUNDUP READY® Program
DIRECTIONS FOR USE IN STRAWBERRY
Restrictions and Limitations
Regulation and Emmadans
Weeds Controlled by Preemergence Application of CHATEAU WDG

DIRECTIONS FOR USE IN SUGARCANE	
Restrictions and Limitations	
Timing to Sugarcane	
Timing to Weeds	
Broadleaf Weeds Controlled by Post-Directed or Layby Application of CHATEAU WDG	
in Sugarcane	
Tank Mixes	
Tank Mixes with CHATEAU WDG for Post-Directed or Layby Use in Sugarcane	Table 12
Additional Preemergence Broadleaf Control	
Additional Preemergence Grass Control	••••••
DIRECTIONS FOR USE IN SWEET POTATO	
Restrictions and Limitations	
Timing to Sweet Potatoes	
Timing to Weeds	
DIRECTIONS FOR USE IN BUSHBERRIES, GRAPES, NUT TREES (INCLUDING PISTACHIO),	,
POME FRUIT, STONE FRUIT, AND NON-BEARING FRUIT TREES	
Restrictions and Limitations	
Preemergence Application	
Postemergence Application	
Carrier Volume and Spray Pressure	
Banded Application	
Use Precautions for Bushberries	
Use Precautions for Grapes	
Use Precautions for Nut Trees (Including Pistachio), Pome Fruit and Stone Fruit	
Use Precautions for Non-Bearing Fruit Trees	
Weeds Controlled by Postemergence Activity of CHATEAU WDG Tank mixes	Table 13
Additional Residual Weed Control	
DIRECTIONS FOR USE TO MAINTAIN BARE GROUND ON NON-CROP AREAS OF FARMS, ORCHARDS OR VINEYARDS	
Restrictions and Limitations	
Preemergence Application.	
Postemergence Application	
Tank Mix Combinations to Maintain Bare Ground Non-Crop Areas	
rank with Combinations to Maintain bare Ground Non-Crop Areas	i able 12
STORAGE AND DISPOSAL	

USE INFORMATION

CHATEAU WDG uses:

- CHATEAU WDG provides residual control of susceptible weeds in alfalfa, asparagus, bushberries, celery, cotton, cucurbit vegetables, dry bean, field corn, garlic, grape, hops, mint, nut trees (including pistachio), onion (dry bulb), non-bearing fruit trees, peanut, pome fruit, potato, soybean, stone fruit, strawberry, sugarcane and sweet potato.
- CHATEAU WDG provides additional burndown activity when used as part of a burndown program in alfalfa, asparagus, celery, cotton, cucurbit vegetables, dry bean, field corn, fruiting vegetables (including okra) row middles, grape, hops, nut trees (including pistachio), non-bearing fruit trees, peanut, soybean and sugarcane.
- CHATEAU WDG can be applied as part of a fall burndown program for control of susceptible winter annuals.
- CHATEAU WDG can be applied with a hooded or shielded sprayer, as well as part of a layby application, in cotton and sugarcane for postemergence weed control as well as residual control of susceptible weeds.
- CHATEAU WDG can be used on farms, orchards and vineyards for non-selective vegetation control to maintain bare ground non-crop areas that must be kept weed free.
- Read tank mix product label for rates and weeds controlled. Always read and follow label directions
 for all tank mix products before using. The most restrictive labeling of any tank mix product must be
 followed. CHATEAU WDG, when applied according to label use directions, will control the weeds
 claimed in crop specific use directions. This label makes no claims concerning control of other weed
 species.

AVOIDING SPRAY DRIFT AT THE APPLICATION SITE IS THE RESPONSIBILITY OF THE APPLICATOR.

The interaction of many equipment and weather related factors determine the potential for spray drift. The applicator is responsible for considering all of these factors when making decisions. Where states have more stringent regulations, they should be observed.

RESTRICTIONS AND LIMITATIONS

- Do not apply this product when weather conditions favor spray drift from treated areas.
- · Do not apply during low-level inversion conditions, including fog.
- Except for alfalfa, field corn and almond hulls, do not graze treated fields or feed treated forage or hay to livestock.
- When applying by air, observe drift management restrictions and precautions listed under "AERIAL APPLICATION".
- Do not apply to frozen or snow covered soil.
- · Mechanical incorporation into the soil will reduce residual weed control.
- Post directed and layby applications of CHATEAU WDG should be applied only to healthy growing crops.
- Do not apply to farm alleys or roads where traffic may result in treated dust settling onto crops or other desirable vegetation.
- Do not apply within 300 yards of non-dormant pears.
- Do not apply to powdery soils or soils that are susceptible to wind displacement unless irrigation can be applied immediately after application.

Spray equipment used to apply CHATEAU WDG should not be used to apply other materials to any crop foliage, unless the proper cleanout procedure is followed. See "SPRAYER CLEANUP" for more information.

ENVIRONMENTAL CONDITIONS AND BIOLOGICAL PERFORMANCE

Preemergence Application (Conventional Tillage)

Important: Crop injury may occur from applications made to poorly drained soils and/or applications made under cool, wet conditions. Risk of crop injury can be minimized by using on well drained soils, planting at least 1.5 inches deep, using high quality seed and completely covering seeds with soil prior to preemergence applications. Treated soil that is splashed onto newly emerged crops may result in temporary crop injury.

Moisture is necessary to activate CHATEAU WDG in soil for residual weed control. Dry weather following applications of CHATEAU WDG may reduce effectiveness. However, when adequate moisture is received after dry conditions, CHATEAU WDG will control susceptible germinating weeds. CHATEAU WDG may not control weeds that germinate after application but before an activating rainfall/irrigation or weeds that germinate through cracks resulting from dry soil.

When adequate moisture is not received after a CHATEAU WDG application, weed control may be improved by irrigation with at least 1/4 inch of water. If emerged weeds are controlled by cultivation, residual weed control will be reduced.

Burndown Application

For best results, CHATEAU WDG should be applied as part of a burndown program to actively growing weeds. Applying CHATEAU WDG under conditions that do not promote active weed growth will reduce herbicide effectiveness. Do not apply CHATEAU WDG when weeds are under stress due to drought, excessive water, extremes in temperature, disease or low humidity. Weeds under stress tend to become less susceptible to herbicidal action. CHATEAU WDG is most effective when applied under warm sunny conditions.

Reduced residual weed control may occur when burndown applications are made to fields where heavy crop and/or weed residue exist.

Postemergence Application

CHATEAU WDG should only be applied to healthy crops labeled for postemergence use. Do not apply CHATEAU WDG to crops that have been weakened by disease, drought, flooding, excessive fertilization, soil salts, previously applied pesticides, nematodes, insects or winter injury.

Rainfastness

CHATEAU WDG is rainfast one hour after application. Applications should not be made if rain is expected within one hour of application or postemergence efficacy may be reduced.

Soil Characteristics

Application of CHATEAU WDG to soils with high organic matter and/or high clay content may require higher dosages than soils with low organic matter and/or low clay content. Application to cloddy seedbeds can result in reduced weed control.

HERBICIDE RATE

Residual Weed Control (Including Preemergence Applications or Applications as Part of a Fall or Spring Burndown and Fallow Seedbed Program)

Based upon soil characteristics (organic matter content and texture), the most difficult to control weed species being targeted, and the crop being grown, select the proper CHATEAU WDG dosage from the rate range tables contained in this label.

CARRIER VOLUME AND SPRAY PRESSURE (Ground Equipment only. See Information for Aerial Equipment under "AERIAL APPLICATION".)

Preemergence Application (Conventional Tillage)

To ensure uniform coverage, use 10 to 30 gals. of spray solution per acre for conventional tillage applications. Nozzle selection should meet manufacturer's gallonage and pressure recommendations for preemergence herbicide application.

Burndown Application (Prior to Crop Emergence)

To ensure thorough coverage in burndown applications, use 15 to 60 gals. spray solution per acre. Use 20 to 60 gals. per acre if dense vegetation or heavy crop residue is present. Nozzle selection should meet manufacturer's gallonage and pressure recommendations for postemergence herbicide application. Do not use flood jet nozzles.

Postemergence Application (Emerged Crop) Check use directions for specific crops in which CHATEAU WDG can be applied postemergence. To ensure thorough coverage in burndown applications, use a minimum of 15 gallons spray solution per acre. Use a minimum of 20 gallons per acre if dense vegetation or heavy crop residue is present. Nozzle selection should meet manufacturer's gallonage and pressure recommendations for postemergence herbicide application.

ADDITIVES

Burndown Application (Prior to Crop Emergence)

Postemergence control of weeds from CHATEAU WDG tank mixes will require the addition of an agronomically approved adjuvant to the spray mixture. When an adjuvant is to be used with CHATEAU WDG, Valent recommends the use of a Chemical Producers and Distributors Association certified adjuvant. Either a crop oil concentrate or methylated seed oil which contains at least 15% emulsifiers and 80% oil or a non-ionic surfactant at 0.25% v/v, may be used when applying CHATEAU WDG as part of a burndown program. Some tank mix partners, such as Roundup Power Max®, are formulated with sufficient adjuvants and do not require the addition of a crop oil concentrate, methylated seed oil or non-ionic surfactant when tank mixed with CHATEAU WDG. The addition of a crop oil concentrate or methylated seed oil may increase the burndown activity on certain weeds such as cutleaf eveningprimrose and Carolina geranium. Mixing compatibility qualities should be verified by a jar test.

A spray grade nitrogen source (either ammonium sulfate at 2 to 2.5 lbs./A or a 28 to 32% nitrogen solution at 1 to 2 qts./A) may be added to the spray mixture along with either a crop oil concentrate, methylated seed oil or non-ionic surfactant to enhance weed control. The addition of a nitrogen source does not replace the need for a crop oil concentrate, a methylated seed oil or a non-ionic surfactant.

JAR TEST TO DETERMINE COMPATIBILITY OF ADJUVANTS AND CHATEAU WDG

When using CHATEAU WDG and an adjuvant, such as in stale seed bed, layby, hooded/shielded or reduced tillage situations, a jar test should be performed before mixing commercial quantities of CHATEAU WDG, when using CHATEAU WDG for the first time, when using new adjuvants or when a new water source is being used.

- 1. Add 1 pt. of the water to a quart jar. The water should be from the same source and temperature as which will be used in the spray tank mixing operation.
- 2. Add 1 g of CHATEAU WDG to the quart jar for every 3 oz. of CHATEAU WDG per acre being applied (4 g if 12 oz./A is the desired CHATEAU WDG rate), gently mix until product goes into suspension.
- 3. Add 60 ml (4 Tbsps. or 2 fl. oz.) of the crop oil or methylated seed oil to the quart jar or 1 ml of non-ionic surfactant if it is being used in place of oil, gently mix.
- 4. If nitrogen is being used, add 16 ml (1 Tbsp. or 0.5 oz.) of the 28 to 32% nitrogen source to the quart jar. If ammonium sulfate is being used, add 19 g AMS to the quart jar in place of the 28 to 32% nitrogen.
- 5. Place cap on jar, invert 10 times, let stand for 15 minutes, evaluate.
- 6. An ideal tank mix combination will be uniform and free of suspended particles. If any of the following conditions are observed the choice of adjuvant should be questioned:
 - a) Layer of oil or globules on the mixture's surface.
 - b) Flocculation: fine particles in suspension or as a layer on the bottom of the jar.
 - c) Clabbering: Thickening texture (coagulated) like gelatin.

SPRAYER PREPARATION

Before applying CHATEAU WDG, start with clean, well maintained application equipment. The spray tank, as well as all hoses and booms, must be cleaned to ensure no residue from the previous spraying operation remains in the sprayer. Some pesticides, including but not limited to, the sulfonylurea and phenoxy herbicides, (i.e., Classic® and 2,4-D respectively) are active at very small amounts and can cause crop injury when applied to susceptible crops. The spray equipment must be cleaned according to the manufacturer's directions for the last product used before the equipment is used to apply CHATEAU WDG. If two or more products were tank mixed prior to CHATEAU WDG application, the most restrictive cleanup procedure should be followed.

(4 89

MIXING INSTRUCTIONS

- 1. Fill clean spray tank 1/2 to 2/3 of desired level with clean water.
- 2. If a drift retardant is to be used, add 10 lbs of spray grade ammonium sulfate per 100 gals, of spray solution,
- 3. To ensure a uniform spray mixture, pre-slurry the required amount of CHATEAU WDG with water prior to addition to the spray tank. Use a minimum of 1 gal. of water per 10 oz. of CHATEAU WDG.
- 4. While agitating, slowly add the pre-slurried CHATEAU WDG to the spray tank. Agitation should create a rippling or rolling action on the water surface.
- 5. If tank mixing CHATEAU WDG with other labeled herbicides, add water soluble bags first, followed by dry formulations, flowables, emulsifiable concentrates and then solutions. Prepare no more spray mixture than is required for the immediate spray operation.
- 6. Add any required adjuvants.
- 7. Fill spray tank to desired level with water. Agitation should continue until all spray solution has been applied.
- 8. Mix only the amount of spray solution that can be applied the day of mixing. CHATEAU WDG should be applied within 6 hours of mixing.

SPRAYER CLEANUP

Spray equipment, including mixing vessels and nurse tanks, must be cleaned each day following CHATEAU WDG application. After CHATEAU WDG is applied, the following steps must be used to clean the spray equipment:

- 1. Completely drain the spray tank, rinse the sprayer thoroughly, including the inside and outside of the tank and all in-line screens.
- 2. Fill the spray tank with clean water and flush all hoses, booms, screens and nozzles.
- 3. Top off tank, add 1 gal. of 3% household ammonia (or equivalent) for every 100 gals of water, circulate through sprayer for 5 minutes, and then flush all hoses, booms, screens and nozzles for a minimum of 15 minutes. If diaphragms are being used on the spray boom, loosen diaphragms before flushing the spray system, allowing cleaning solution to spray through the open diaphragm. If spray lines have any end caps, they must be loosened before flushing the system, allowing cleaning solution to spray through the loosened caps. To enhance removal of CHATEAU WDG from the spray system, add a tank cleaner such as "Valent Tank Cleaner" from Valent U.S.A. Corporation, in place of ammonia and allow the cleaning solution to remain in the pressurized spray system (spray tank, hoses and boom) overnight before flushing the system for a minimum of 15 minutes.
- 4. Drain tank completely.
- 5. Add enough clean water to the spray tank to allow all hoses, booms, screens and nozzles to be flushed for 2 minutes.
- 6. Remove all nozzles and screens and rinse them in clean water.

Spray equipment, including all tanks, hoses, booms, screens and nozzles, should be thoroughly cleaned before it is used to apply postemergence pesticides. Equipment with CHATEAU WDG residue remaining in the system may result in crop injury to the subsequently treated crop.

APPLICATION EQUIPMENT

Application equipment should be clean and in good repair. Nozzles should be uniformly spaced on boom and frequently checked for accuracy.

BROADCAST APPLICATION

Apply CHATEAU WDG, and CHATEAU WDG tank mixes, with ground equipment using standard commercial sprayers equipped with flat fan or flood nozzles (preemergence applications only) designed to deliver the desired spray pressure and spray volume.

BAND APPLICATION

When banding, use proportionately less water and CHATEAU WDG per acre. The rate of CHATEAU WDG required per acre, when applied as a banded application, can be calculated with the following formula:

Amount Needed per Acre for	_	Band Width in Inches		Data nor Proedocat Asro
Banded Application		Row Width in Inches	^	Rate per Broadcast Acre

AERIAL APPLICATION

Spray drift away from the site of application may cause damage to non-target vegetation. To minimize drift, apply the largest droplet size consistent with uniform coverage and satisfactory weed control. To obtain satisfactory application and avoid drift, the following directions must be observed:

- Do not apply during low-level inversion conditions (including fog), when winds are gusty or under other conditions that favor drift. Do not spray when wind velocity is less than 2 mph or more than 10 mph.
- Do not apply this product by air within 40 ft. of non-target plants including non-target crops.
- Do not apply this product by air within 100 ft. of emerged cotton crops.
- Do not apply this product by air within 40 ft. of streams, wetlands, marshes, ponds, lakes and reservoirs.
- Carrier Volume and Spray Pressure: When used as part of a burndown weed control program, apply CHATEAU WDG in 7 to 10 gals. of water per acre. Application at less than 7 gals. per acre may provide inadequate control. When used for preemergence weed control, apply CHATEAU WDG in 5 to 10 gals. of water per acre. The higher gallonage applications generally afford more consistent weed control. Do not exceed the nozzle manufacturer's recommended pressures. For many nozzle types, lower pressure produces larger droplets. When higher flow rates are needed, use higher flow rate nozzles instead of increasing pressure.
- Nozzle Selection and Orientation: Formation of very small drops may be minimized by appropriate nozzle selection, by orienting nozzles away from the air stream as much as possible and by avoiding excessive spray pressure. Use nozzles that produce flat or hollow cone spray patterns. Use non-drip type nozzles, such as diaphragm type nozzles, to avoid unwanted discharge of spray solution. The nozzles must be directed toward the rear of the aircraft, at an angle between 0 and 15° downward. Do not place nozzles on the outer 25% of the wings or rotors.
- Adjuvants and Drift Control Additives: Refer to tank mix partner's label for adjuvant recommendation. Drift
 control additives may be used. When a drift control additive is used, read and carefully observe the cautionary
 statements and all other information appearing on the additive label.

CHEMIGATION

Follow all label recommendations for crops regarding rates, timing of application, special instructions and precautions.

For onion [(dry bulb)] [and] [potatoes] follow supplemental labeling provided by Valent U.S.A. Corporation.

Apply this product only through center pivot systems. End guns must be turned off due to uneven application. Do not apply this product through any other type of irrigation system.

Crop injury, lack of efficacy or illegal pesticide residues in the crop can result from non-uniform distribution of treated water.

The system must be properly calibrated (with water only) to ensure that the amount of CHATEAU WDG applied corresponds to the recommended rate.

Apply CHATEAU WDG in 1/2 to 3/4 inches of water during the first sprinkler set. Allow time for all lines to flush the herbicide through all nozzles before turning off irrigation water. To ensure the lines are flushed and free of remaining herbicide, a dye indicator may be injected into the lines to mark the end of the application period. Once chemigation has begun, the run must be completed to ensure no product is left in the system.

If you have any questions about calibration, you should contact your State Extension Service Specialist, equipment manufacturers or other experts.

Special Precautions for Chemigation

- 1. Do not connect an irrigation system (including greenhouse systems) used for pesticide application to a public water system unless the pesticide label-prescribed safety devices for public water systems are in place.
- 2. A person knowledgeable of the chemigation system and responsible for its operation or under the supervision of the responsible person, shall shut the system down and make necessary adjustments should the need arise.
- 3. The system must be free of leaks and clogged nozzles.
- 4. The pesticide must be supplied continuously for the duration of the aqueous application. An uneven application may cause injury to the crop or poor weed control.
- 5. Agitation must be maintained in the nurse tank.

- The sprinkler chemigation system must contain a functional check valve, vacuum relief valve and low pressure
 drain appropriately located on the irrigation pipeline to prevent water source contamination from backflow.
- 7. The pesticide injection pipeline must contain a functional, automatic, quick closing check valve to prevent the flow of fluid back toward the injection pump.
- 8. The pesticide injection pipeline must contain a functional, normally closed, solenoid operated valve located on the intake side of the injection pump and connected to the system interlock to prevent fluid from being withdrawn from the supply tank when the irrigation system is either automatically or manually shut down.
- 9. The system must contain functional interlocking controls to automatically shut off the pesticide injection pump when the water pump motor stops, or in the case where there is no water pump, when the water pressure decreases to the point where pesticide distribution is adversely affected.
- 10. The irrigation line or water pump must include a functional pressure switch which will stop the water pump motor when the water pressure decreases to the point where pesticide distribution is adversely affected.
- 11. Systems must use a metering pump, such as a positive displacement injection pump (e.g., diaphragm pump), effectively designed and constructed of materials that are compatible with the pesticides and capable of being fitted with a system interlock.
- 12. Do not apply when wind speed favors drift beyond the area intended for treatment.

Chemigation Systems Connected to Public Water Systems

- Public water system means a system for the provision to the public of piped water for human consumption, if such a system has at least 15 service connections or regularly serves an average of at least 25 individuals daily at least 60 days out of the year.
- 2. Chemigation systems connected to the public water system must contain a functional, reduced pressure zone, backflow preventer (RPZ) or the functional equivalent in the water supply line upstream from the point of pesticide introduction. As an option to the RPZ, the water from the public water system should be discharged into a reservoir tank prior to pesticide introduction. There shall be a complete physical break (air gap) between the outlet end of the fill pipe and the top overflow rim of the reservoir tank of at least twice the inside diameter of the fill pipe.
- 3. All chemigation systems connected to the public water system must also follow restrictions listed in the preceding section titled "Special Precautions for Chemigation".

APPLICATION WITH DRY BULK FERTILIZERS

Dry bulk fertilizer may be impregnated or coated with CHATEAU WDG. Application of dry bulk fertilizer with CHATEAU WDG provides weed control equal to, or slightly below, the same rate of CHATEAU WDG applied in liquid carriers, due to better coverage with application via spray equipment. Follow label recommendations for CHATEAU WDG regarding rates, special instructions, cautions and special precautions. Apply 400 to 700 lbs. of the fertilizer/herbicide mixture per acre to obtain adequate soil coverage. Apply the mixture to the soil with properly calibrated equipment immediately after blending. Uniform application of the herbicide/fertilizer mixture is essential to prevent possible crop injury and to obtain uniform weed control.

Ammonium nitrate and/or limestone should not be used as the sole source of fertilizer, as the CHATEAU WDG may not adhere to these materials.

Compliance with all Federal and State regulations relating to blending pesticide mixtures with dry bulk fertilizer, registrations, labeling and application are the responsibility of the individual and/or company offering the fertilizer and CHATEAU WDG mixture for sale.

CHATEAU WDG must be premixed with water to form a slurry prior to impregnation on dry bulk fertilizer. For best results, use a minimum of 1 pt. of water for each 2 oz. of CHATEAU WDG. A minimum of 6 pts. of the CHATEAU WDG slurry should be used to impregnate 2000 lbs. of the fertilizer for uniform coverage of the fertilizer. Closed drum, belt, ribbon or other commonly used dry bulk blenders may be used.

The amount of CHATEAU WDG required can be calculated with the following formula:



Thoroughly clean dry fertilizer blending equipment after CHATEAU WDG has been placed in the system to avoid injury to sensitive crops that may be treated with fertilizers blended after the equipment has been used for CHATEAU WDG. Rinse the sides of the blender and the herbicide tank with water. Then impregnate the rinsate onto a load of dry fertilizer intended for an approved crop. Use a maximum rate of 1 gal. of rinsate per ton of fertilizer. Follow with 1 to 2 loads of unimpregnated fertilizer in the blender before switching herbicides.

ROTATIONAL RESTRICTIONS

The following rotational crops may be planted after applying CHATEAU WDG at the listed rate. Planting earlier than the recommended rotational interval may result in crop injury.

Do not plant any crop, except corn (field), cotton, peanut, soybean, sugarcane and sweet potato earlier than 30 days after applying CHATEAU WDG.

CHATEAU WDG RATES	CROPS	ROTATION INTERVALS
·1 oz./A	Cotton (no-till or strip-till only)	14 days¹
1.5 to 2 oz./A	Cotton (no-till or strip-till only)	21 days 1.
2 oz./A or less	Peanut, Soybean, Sugarcane and Sweet Potato	immediately
	Field Corn (minimum and no-till)	7 days
	Cotton and Field Corn (conventional tillage), Rice, Sorghum, Sunflower, Tobacco and Wheat	30 days¹
	Barley, Dry and Snap Beans, Flax, Peas, Rye Safflower and Sweet Corn	3 months
	Alfalfa, Canola, Clover, Oats, Potato, Sugar Beet and all other crops not listed ²	4 months if soil is tilled prior to planting 8 months if no tillage is preformed
·	Lentils	6 months
up to 3 oz./A	Peanut, Soybean, Sugarcane and Sweet Potato	immediately
	Field Corn (minimum and no-till)	14 days
	Field Corn (conventional tillage) and Sorghum	30 days
	Cotton, Rice, Sunflower, Tobacco and Wheat	2 months ¹
	Barley, Dry and Snap Beans, Flax, Pea, Rye, Safflower and Sweet Corn	4 months
	Alfalfa, Clover, Oats, Potato, Sugar Beet	5 months if soil is tilled prior to planting 10 months if no tillage is performed
	Canola and all other crops not listed ²	6 months if soil is tilled prior to planting 12 months if no tillage is performed
	Lentils	7 months
Up to 4 oz./A	Sugarcane	Immediately
	Alfalfa, Canola, Potato, Sugar Beet and all other crops not listed ²	6 months if soil is tilled prior to planting 12 months if no tillage is performed
	Cotton, Field Corn, Peanut, Rice, Sorghum, Soybean, Sunflower, Tobacco and Wheat	4 months
	Transplanted on raised beds only: melon, pepper and tomato ³	2 months (if the top 4 inches of the beds have been removed)
6 to 12 oz./A	Cotton, Field Corn, Peanut, Rice, Sorghum, Soybean, Sunflower, Tobacco and Wheat	9 months
	Alfalfa, Canola, Sugar Beet and all other crops not listed ²	12 months if soil is tilled prior to planting
	Trees can be transplanted 2 months after an application of CHATEAU WDG ⁴	18 months if no tillage is performed

At least one inch of rainfall/irrigation must occur between application and planting or crop injury may occur.

Successful soil bioassay must be performed prior to planting these crops.

Arizona, California and Hawaii only: For fallowbed application on transplanted melon, pepper and tomato beds follow supplemental labeling provided by Valent U.S.A. Corporation.

Transplanted apple, apricot, avocado, bushbernies (including blueberry), cherry, fig, grape, grapefruit, lemon, nectarine, nut trees (including pistachio), olive, orange, peach, pear, plum (including dried plum) and tangerine and can be planted 2 months after a CHATEAU WDG application of 2 to 12 oz./A.

Table 1. Broadleaf Weeds Controlled by Residual Activity of CHATEAU WDG

BROADLEAF WEED SPECIES

SECTION A

SECTION A			·	
COMMON NAME	SCIENTIFIC NAME	ORGANIC MATTER	SOIL TYPE	CHATEAU WDG RATE
Carpetweed	Mollugo verticillata	Up to 5%	All Soil	2 oz./A
Chickweeds			Types	
Common .	Stellaria media			
Mouseear	Cerastium vulgatum			
Dandelion	Taraxacum officinale			
Eclipta	Eclipta prostrata			
Eveningprimrose, Cutleaf	Oenothera laciniata			
Field Pennycress	Thlaspi arvense		ĺ	
Florida Pusley	Richardia scabra]	
Henbit	Lamium amplexicaule			
Lambsquarters, Common	Chenopodium album			
Little Mallow	Malva parviflora			
Marestail/Horseweed	Conyza canadensis			
Mayweed/False Chamomile	Matricaria maritima			
Nightshades				
Black	Solanum nigrum	•		
Eastern Black	Solanum ptycanthum			
Hairy	Solanum sarrachoides			
Pigweeds				
Redroot	Amaranthus retroflexus			
Smooth	Amaranthus hybridus			
Spiny Amaranth	Amaranthus spinosus			
Tumble	Amaranthus albus	· ·		
Prickly Lettuce	Lactuca serriola			
Prickly Sida (Teaweed)	Sida spinosa			
Puncturevine	Tribulus terrestris			
Purslane, Common	Portulaca oleracea			
Radish, Wild	Raphanus raphanistrum			
Redmaids	Calandrinia ciliata var. menziesii			
Shepherd's-purse	Capsella bursa-pastoris			
Smallflower Morningglory	Jacquemontia tamnifolia			
Sowthistle, Prickly	Sonchus asper			
Spotted Spurge	Euphorbia maculata			
Venice Mallow	Hibiscus trionum	1		

continued

Table 1. Broadleaf Weeds Controlled by Residual Activity of CHATEAU WDG (continued)

SECTION B				
All weeds listed in Se	ction A plus:			
COMMON NAME	SCIENTIFIC NAME	ORGANIC MATTER	SOIL TYPE	CHATEAU WDG RATE ²
Coffee Senna	Cassia occidentalis	Up to 3%	All Soil Types	2 oz./A Cotton and Dr
Common Ragweed ¹	Ambrosia artemisiifolia			Bean
False Chamomile	Tripleurospermum maritima			2.5 oz./A Field Corn
Florida Beggarweed	Desmodium tortuosum			and Soybean
Golden Crownbeard	Verbesina encelioides			3 oz./A Peanut and all
Hairy Indigo	Indigofera hirsuta			other labeled crops
Hemp Sesbania	Sesbania exaltata	3 to 5%	Coarse and	2 oz./A Cotton and Dr
Jimsonweed	Datura stramonium		Medium	Bean
Kochia	Kochia scoparia] .	Soils:	2.5 oz./A Field Corn
London Rocket	Sisymbrium irio		(sandy loam,	and Soybean
Morningglories ³			loamy sand,	3 oz./A Peanut and all
Entireleaf	Ipomoea hederacea var.		loamy, silt-	other labeled crops
	integriuscula		loam, silt,	
lvyleaf	Ipomoea hederacea		sandy clay,	
Red/Scarlet	Ipomoea coccinea		sandy clay	
Tall	Ipomoea purpurea		loam)	
Mustard, Wild	Brassica kaber		1	
Palmer Amaranth	Amaranthus palmeri			
Spurred Anoda	Anoda cristata	_	Fine Soils:	2 oz./A Cotton and Dr
Tropic Croton	Croton glandulosus		(silty clay,	Bean
Waterhemps ¹			silty clay	3 oz./A Field Corn,
Common	Amaranthus rudis		loam, clay,	Peanut, Soybean and
Tall	Amaranthus tuberculatus		clay loam)	all other labeled crops
Wild Poinsettia	Euphorbia heterophylla			
Yellow Rocket	Barbarea vulgaris			ļ

A postemergence herbicide, such as COBRA®, PHOENIX™ or glyphosate (ROUNDUP READY® soybeans only) may be needed following a preemergence application of CHATEAU WDG to adequately control common ragweed or waterhemp in soybean fields with

heavy pressure.

2Due to differences in crop canopy timing between peanuts and soybeans, 3 oz./A of CHATEAU WDG should be used in peanuts, regardless of soil type and organic matter content, except in the states of North Carolina, Oklahoma and Virginia where a maximum of 2 oz/A can be applied in peanuts, unless supplemental labeling, provided by Valent U.S.A. Corporation is followed. CHATEAU WDG will provide residual control of these weeds at 2 oz./A when applied under a cotton canopy.

3Morningglory species are not adequately controlled on fine soils or soils with greater than 3% organic matter.

Table 2. Weeds Suppressed by Residual Activity of CHATEAU WDG

BROADLEAF WEED SPECIES		ORGANIC	OUNCES PER ACRE
COMMON NAME	SCIENTIFIC NAME	MATTER	
Bristly Starbur	Acanthospermum hispidum	Up to 5%	2 to 3
Copperleaf, Hophornbeam	Acalypha ostryifolia	·	
Ragweed, Giant	Ambrosia trifida		
Russian Thistle	Salsola iberica		
Smartweeds			
Ladysthumb	Polygonum persicaria		
Pennsylvania	Polygonum pensylvanicum		
Smellmelon	Cucumis melo		
Velvetleaf	Abutilon theophrasti		
Wild Buckwheat	Polygonum convolvulus		
Wormwood, Biennial	Artemisia biennis		İ
GRASS WEED SPECIES			
Barnyardgrass	Echinochloa crus-galli		ĺ
Bluegrass, Annual	Poa annua		
Crabgrass, Large	Digitaria sanguinalis		
Foxtail, Giant	Setaria faberi		
Goosegrass	Eleusine indica		
Lovegrass, California	Eragrostis diffusa		
Panicums			
Fall	Panicum dichotomiflorum		
Texas	Panicum texanum		
Ryegrass, Italian	Lolium multiflorum		
Signalgrass, Broadleaf	Brachiaria platyphylla		
Cheat	Bromus secalinus	Up to 5%	1.5 to 3
Downy Brome	Bromus tectorum		

DIRECTIONS FOR USE IN FALL AND SPRING PREPLANT BURNDOWN AND FALLOW SEEDBED PROGRAMS IN FIELD CORN, PEANUT AND SOYBEAN (Preemergence to Crop)

[For Use in the States of Arizona, California and Hawaii Only]

RESTRICTIONS AND LIMITATIONS

- Do not apply to frozen or snow covered soil.
- Do not perform any tillage operation after application or residual weed control will be reduced.

FALL BURNDOWN AND FALLOW SEEDBED PROGRAMS

CHATEAU WDG, at 2 to 4 oz./A can be used in the fall to provide residual weed control in fields that will be planted the following spring with field corn, peanut or soybean. Weeds controlled by residual activity are listed in Table 1 (sections A and B), Broadleaf Weeds Controlled by Residual Activity of CHATEAU WDG; Table 3, Weeds Controlled by Fall and Spring Preplant Burndown Programs; and Table 7, Weeds Controlled by Residual Activity of CHATEAU WDG. If weeds have emerged at the time of application, use CHATEAU WDG in combination with a labeled burndown herbicide. Application must be made no earlier than October 15 in Region 2 or November 15 in Region 1 or when soil temperature falls below 50°F at a 2 inch depth to maintain residual weed control into the spring (April 1 in Region 1 and May 1 in Region 2) or up until planting, whichever comes first. CHATEAU WDG can be used in a fall burndown or fallow seedbed program outside of Regions 1 and 2, however the length of residual control may be variable

Abnormally warm or wet winters will reduce the length of weed control observed in the spring.

Fall Application Regions:

Region 1: Alabama, Arkansas, Georgia, Kentucky, Mississippi, Oklahoma, Tennessee and Virginia

Region 2: Delaware, Kansas, Illinois, Indiana, Iowa, Maryland, Michigan, Minnesota, Missouri, Nebraska, North Dakota, Ohio, Pennsylvania, South Dakota, West Virginia and Wisconsin

Weeds controlled by postemergence or residual activity are listed in Table 3. Preplant burndown treatment tank mixes and rates are:

Herbicide	Rate
Program 1 ¹	
CHATEAU WDG	2 to 3 oz./A
Plus	
Glyphosate	0.5 to 1.0 lb. ai/A (equivalent to 1 to 2 pt./A of ROUNDUP Original®)
Plus	
2,4-D LVE (2,4-D for use on	0.5 to 1.0 lb. ai/A (equivalent to 1 to 2 pt./A of 2,4-D 4 LVE)
preplant soybeans only)	
Plus	
NIS + AMS	0.5% v/v + 17 lbs./100 gals. of water

or

Program 2 ¹	
CHATEAU WDG	2 to 3 oz./A
Plus	
Glyphosate	0.5 to 1.0 lb. ai/A (equivalent to 1 to 2 pt./A of ROUNDUP Original)
Plus	
COC ²	1pt./A
or	or
NIS + AMS	0.5% v/v + 17 lbs./100 gals. of water

or

Program 3 ¹	
CHATEAU WDG	2 to 3 oz./A
Plus	
2,4-D LVE (2,4-D for use on preplant soybeans only)	0.5 to 1.0 lb. ai/A (equivalent to 1 to 2 pt./A of 2,4-D 4 LVE)
Plus	
COC	1 pt./A

Dicamba (BANVEL®), at 0.188 lb. ai/A (6 fl. oz./A of BANVEL 4) can be added to Programs 1, 2 & 3 to assist in the control emerged broadleaves. Refer to dicamba label for rotational restrictions.

2Crop oil concentrate has been found to increase glyphosate burndown of emerged cutleaf eveningprimrose and Carolina geranium.

Table 3. Weeds Controlled by Fall and Spring Preplant Burndown Programs

WEEDS CONTROLLED ¹		POSTEMERGENCE			
COMMON NAME	COLENTIFIC NAME	Program 1	Program 2	Program 3	RESIDUAL
COMMON NAME	SCIENTIFIC NAME	Weeds	3 inches	or less	
Chamomile, False	Matricaria maritime	Yes	Yes	No	Yes
Cheatgrass	Bromus tectorum	Yes	Yes	No	Yes
Chickweed, Common	Stellaria media	Yes	Yes	No	Yes
Chickweed, Mouseear	Cerastium vulgatum	Yes	Yes	No	Yes
Cockle, White	Silene latifolie	No	Yes	Yes	Yes
Dandelion	Taraxacum officinale	Yes	No	Yes ²	Yes
Deadnettle, Purple	Lamium purpureum	Yes	Yes	Yes	Yes
Groundsel, Cressleaf	Senecio glabellus	Yes	Yes	-	Yes
Henbit	Lamium amplexicaule	Yes	Yes	Yes	Yes
Kochia	Kochia scoparia	Yes	Yes	Yes	Yes
Marestail/Horseweed	Conyza canadensis	Yes	Yes ³	Yes	Yes
Mallow, Common	Malvia neglecta	Yes	Yes	No	Yes
Prickley Lettuce	Lactuca serriola	Yes	Yes	Yes	Yes
Wormwood, Biennial	Artemisia biennis	Yes	Yes	Yes	Yes
		Weeds 12 inches or le		ess	
Canola, Volunteer	Brassica napus	Yes	Yes	Yes	Yes
Carolina Geranium	Geranium carolinianum	Yes	Yes	Yes	-
Eveningprimrose, Cutleaf4	Oenothera laciniata	Yes	Yes	Yes	Yes
Flixweed	Descurainia sophia	Yes	Yes	Yes	Yes
Mustard, Tansy	Descurainia pinnata	Yes	Yes	Yes	Yes
Mustard, Wild	Brassica kaber	Yes	Yes	Yes	Yes
Shepherd's-purse	Capsella bursa-pastoris	Yes	Yes	Yes	Yes

¹Refer to glyphosate and/or 2,4-D labels for additional weeds controlled and rotational restrictions.

Programs 2 or 3 should be used to control cutleaf eveningprimrose that are 12 inches or less and in the rosette stage.

SPRING BURNDOWN PROGRAMS

CHATEAU WDG can be used in combination with labeled preplant burndown herbicides to assist in the postemergence burndown of emerged weeds and provide residual weed control prior to crop emergence. Weeds controlled by residual activity are listed in Table 1.

No-till planters that incorporate the soil during planting may result in decreased weed control in the row. Apply CHATEAU WDG after planting peanuts and soybeans when these types of planters are used (within 3 days after planting soybeans, within 2 days after planting peanuts and before the crop emerges). *Chateau* WDG cannot be applied after planting field corn.

CHATEAU WDG can be used at 1 to 3 oz./A with labeled preplant burndown herbicides to enhance the speed of burndown and increase weed spectrum.

CHATEAU WDG can be used at 1 to 3 oz./A [1 to 2 oz/A] in field corn, peanut and soybean burndown programs. See "DIRECTIONS FOR US IN FIELD CORN", "DIRECTIONS FOR USE IN PEANUT", "DIRECTIONS FOR USE IN SOYBEAN" for more information.

²1 lb. ai/A of 2,4-D LVE (equivalent to 2 pt./A of 2,4-D 4 LVE) should be used for control of emerged dandelion.

³Program 2 will not control emerged glyphosate resistant marestail/horseweed.

⁴Program 1 should be used to control cutleaf eveningprimrose that are nearing 12 inches in height or are past the rosette stage.

DIRECTIONS FOR USE IN FALL AND SPRING BURNDOWN PROGRAMS IN COTTON AND SUGARCANE

[For Use in the States of Arizona, California and Hawaii Only]

RESTRICTIONS AND LIMITATIONS

- Do not apply to frozen or snow covered soil.
- Do not perform any tillage operation after application or residual weed control will be reduced.
- CHATEAU WDG can be used at 1 to 2 oz./A with labeled burndown herbicides to enhance the speed of burndown and increase weed spectrum.
- A minimum of 30 days must pass, and 1 inch of rainfall/irrigation must occur, between CHATEAU WDG
 application and planting of conventionally tilled cotton.
- A minimum of 14 days must pass, and 1 inch of rainfall/irrigation must occur, between CHATEAU WDG
 application and planting of no-till or strip-till cotton when a CHATEAU WDG rate of 1 oz./A is used and 21 days
 when a CHATEAU WDG rate of 1.5 to 2 oz./A is used. The field must contain the stubble from the previous
 crop.
- CHATEAU WDG can be applied as part of a burndown application to sugarcane until cane emergence.
- Observe all rotational intervals as listed in the "ROTATIONAL RESTRICTIONS" table.
- Refer to most restrictive label for minimum interval between application and planting.

FALL BURNDOWN PROGRAMS

CHATEAU WDG, at 2 to 4 oz./A, can be used in the fall to provide residual weed control in fields that will be planted the following spring with cotton or sugarcane. Weeds controlled by residual activity are listed in Table 1 and Table 7. If weeds have emerged at the time of application, use CHATEAU WDG in combination with a labeled burndown herbicide. Application must be made no earlier than October 15 in Region 2 or November 15 in Region 1 or when soil temperature falls below 50°F at a 2 inch depth to maintain residual weed control into the spring (April 1 in Region 1 and May 1 in Region 2) or up until planting, whichever comes first.

Abnormally warm or wet winters will reduce the length of weed control observed in the spring.

SPRING BURNDOWN PROGRAMS

CHATEAU WDG, at 1 to 2 oz./A, can be used in combination with labeled preplant burndown herbicides to assist in the postemergence burndown of control emerged weeds and provide residual weed control prior to crop emergence in fields that will be planted with cotton or sugarcane. Weeds controlled by residual activity are listed in Table 1.

No-till planters that incorporate the soil during planting may result in decreased weed control in the row.

DIRECTIONS FOR USE IN FALL AND SPRING BURNDOWN PROGRAMS IN RICE, SORGHUM, SUNFLOWERS, TOBACCO, AND WHEAT (Preplant to Crop)

[For Use in the States of Arizona, California and Hawaii Only]

RESTRICTIONS AND LIMITATIONS

- Do not apply to frozen or snow covered soil.
- Do not perform any tillage operation after application or residual weed control will be reduced.
- CHATEAU WDG can be used at 1 to 2 oz./A with labeled burndown herbicides to enhance the speed of burndown and increase weed spectrum. A minimum of 30 days must pass, and 1 inch of rainfall/irrigation must occur, between CHATEAU WDG application and planting of rice, sorghum, sugarcane, sunflowers, tobacco or wheat. Refer to most restrictive label for minimum interval between application and planting.

FALL BURNDOWN PROGRAMS

CHATEAU WDG can be used in combination with labeled burndown programs to control emerged weeds and provide residual weed control in fields that will be planted the following spring. Application must be made no earlier than October 15 in Region 2 or November 15 in region 1 or when soil temperature falls below 50°F. at a two inch depth to maintain residual weed control into the spring.

Abnormally warm winters may reduce the length of weed control observed in the spring.



SPRING BURNDOWN PROGRAMS

CHATEAU WDG can be used in combination with labeled burndown programs to control emerged weeds and provide residual weed control prior to crop emergence. Weeds controlled by residual activity are listed in Table 1 Section A. Crops that will be planted following application must be in compliance with the rotational interval listed in the "Rotational Restriction" table above.

No-till planters that incorporate the soil during planting may result in decreased weed control in the row.

DIRECTIONS FOR USE IN FALL BURNDOWN PROGRAMS IN FIELDS TO BE PLANTED TO BARLEY, FIELD PEA, FLAX, LENTIL, SAFFLOWER, SUNFLOWER AND SPRING WHEAT (Preplant to Crop)

[For Use in the States of Arizona, California and Hawaii Only]

RESTRICTIONS AND LIMITATIONS

- Do not apply to frozen or snow covered soil.
- Do not perform any tillage operation after application or residual weed control will be reduced.
- Chateau WDG Herbicide can be mixed with 2,4-D and/or glyphosate formulations labeled for burndown
 programs (preplant to crop) in accordance with the most restrictive label limitations and precautions. Labeled
 application rates can not be exceeded. Do not mix Chateau WDG Herbicide with any product containing a
 label prohibition against such mixing.

FALL BURNDOWN PROGRAMS

CHATEAU WDG can be used at 2 to 4 oz/A with labeled burndown herbicides to enhance the speed of burndown, increase weed spectrum and provide residual weed control of the weeds listed in Table 3 until the following spring. Rotational intervals must be followed for crop to be planted in the spring following the fall CHATEAU WDG application. Refer to most restrictive label for minimum interval between application and planting.

DIRECTIONS FOR USE IN FALLOW LAND

[For Use in the States of Arizona, California and Hawaii Only]

CHATEAU WDG may be used as a preemergence fallow treatment. Weeds controlled by residual activity are listed in Table 1.

CHATEAU WDG, at 2 to 4 oz./A, can be used in the fall to provide residual weed control in fallow fields. If weeds have emerged at the time of application, use CHATEAU WDG in combination with a labeled fallow herbicide. Application must be made no earlier than October 15 in Region 2 or November 15 in Region 1 or when soil temperature falls below 50°F at a 2 inch depth to maintain residual weed control into the spring (April 1 in Region 1 and May 1 in Region 2). Abnormally warm or wet winters will reduce the length of weed control observed in the spring.

CHATEAU WDG, at 1 to 4 oz./A, can be used in spring in combination with labeled burndown herbicides to control emerged weeds and provide residual weed control. Weeds controlled by residual activity are listed in Table 1.

DIRECTIONS FOR USE IN ESTABLISHED ALFALFA

RESTRICTIONS AND LIMITATIONS

- Do not apply more than 4 oz of CHATEAU WDG per acre during a single application.
- Do not apply more than 8 oz of CHATEAU WDG per acre during a single growing season.
- Do not make a sequential CHATEAU WDG application within 60 days of the first CHATEAU WDG application.
- Do not apply to alfalfa with greater than 6 inches of growth. Application will result in burning of treated leaves and stems. Users should understand and accept this risk before using CHATEAU WDG on alfalfa.
- Do not apply within 25 days of harvest or grazing.
- Do not use on alfalfa grown for seed unless approved by a State authority to support a Special Local Need (SLN) under FIFRA section 24(c).

- Only apply with an adjuvant or tank mix with products formulated as an emulsifiable concentrate "EC" when targeting control of emerged weeds (crop burn and/or stunting should be expected and accepted if Chateau WDG Herbicide is used with an adjuvant, a tank mix partner formulated as an emulsifiable concentrate (EC) or a tank mix partner formulated with an adjuvant.)
- Application with paraquat can be used to burndown winter annuals prior to winter dormant period.
- Do not use on intended mixed alfalfa-grass stands.

TIMING TO ALFALFA

CHATEAU WDG may be applied to established alfalfa with a maximum amount of growth of 6 inches or less for the preemergence control of the weeds listed in table 7, Weeds Controlled by Residual Activity of CHATEAU WDG. Established alfalfa is defined as alfalfa planted in the fall or spring which has gone through a first cutting/mowing. Application to alfalfa greater than 6 inches of growth may result in unacceptable crop injury.

For control of winter annual weeds: the best timing for preemergence control is in the fall immediately after the last cutting or sheeping-off has occurred.

For control of summer annual weeds: the best timing for preemergence control is in the spring prior to alfalfa growth and before 6 inches of growth.

TIMING TO WEEDS

Preemergence - Preemergence To Weeds

Apply CHATEAU WDG before alfalfa growth exceeds 6 inches in height for the preemergence control of weeds listed in Table 7, Weeds Controlled by Residual Activity of CHATEAU WDG. Applications should be made as soon as possible after cutting and removing alfalfa to minimize injury to alfalfa growth.

Postemergence Dodder Suppression

Apply Chaleau WDG Herbicide at 4 oz per acre with an adjuvant for postemergence suppression of dodder. Tank mixes with Pursuit® Herbicide or Raptor® Herbicide will increase control.

DIRECTIONS FOR USE IN ESTABLISHED ASPARAGUS

RESTRICTIONS AND LIMITATIONS

- Do not apply more than 6 oz. of CHATEAU WDG per acre during a single application.
- Do not apply more than 6 oz. of CHATEAU WDG per acre during a single growing season.
- Apply only to dormant asparagus no less than 14 days before spears emerge. Application to non-dormant asparagus may result in unacceptable crop injury.

Tank mixes with labeled rates of paraquat are recommended to control emerged weeds.

TIMING TO ASPARAGUS - Dormant

CHATEAU WDG may be applied to dormant asparagus for preemergence control of the weeds listed in Table 10, Weeds Controlled by Preemergence Application of CHATEAU WDG. Application to non-dormant asparagus will result in unacceptable crop injury. Applications should be made no less than two weeks prior to spear emergence and must be sprinkler or rainfall incorporated with 0.5 to 0.75 inches of water or some scoring may result.

TIMING TO ASPARAGUS - Post Harvest

Apply Chateau WDG Herbicide after the final harvest of the season, but prior to fern emergence, for preemergence control of the weeds listed in Table 10, Weeds Controlled by Preemergence Application of Chateau WDG Herbicide. Application after fern emergence will result in unacceptable crop injury. Apply no less than two weeks prior to fern emergence and must be sprinkler or rainfall incorporated with 0.5 to 0.75 inches of water. Add a burndown tank mix partner for the control of emerged weeds labeled for asparagus in accordance with the most restrictive labeled limitations and precautions.

TIMING TO WEEDS

Burndown - Dormant Asparagus, Postemergence to Weeds

CHATEAU WDG may be used for residual weed control, as well as to assist in postemergence burndown of many annual and perennial weeds where asparagus is domant. For control of emerged weeds, tank mix CHATEAU WDG with paraquat. Refer to paraquat label for recommended rate and application parameters. To ensure thorough coverage, use a minimum of 15 gals. of spray solution per acre. CHATEAU WDG tank mixes applied to assist in the control of emerged weeds must be applied with a non-ionic surfactant at 0.25% v/v. A spray grade nitrogen source (either ammonium sulfate at 2 to 2.5 lbs./A or 28 to 32% nitrogen solution at 1 to 2 qts./A) may be added to increase herbicidal activity.

Burndown - After Last Harvest of Season, Postemergence to Weeds

Use CHATEAU WDG Herbicide for residual weed control and to assist in postemergence burndown for many annual and perennial weeds where asparagus harvest has been completed for the year. For control of emerged weeds, use a labeled tank mix partner with activity on the emerged weeds.

Preemergence – Dormant Asparagus or After Last Harvest of Season Preemergence to Weeds
Apply CHATEAU WDG to dormant asparagus for the preemergence control of weeds listed in Table 10, Weeds
Controlled by Preemergence Application of CHATEAU WDG.

DIRECTIONS FOR USE IN CELERY

[For Use in the States of [California], Michigan and Wisconsin Only]

RESTRICTIONS AND LIMITATIONS

- Do not apply more than 3 oz of Chateau WDG Herbicide per acre during a pre-transplant application.
- [In the state of California, use as pre-transplant application only.]
- Do not apply more than 3 oz of Chateau WDG Herbicide per acre during a post-transplant application.
- Do not apply more than 3 oz of Chateau WDG Herbicide per acre during a single growing season.
- Do not use with an adjuvant.
- Post transplant applications must be made between 3 to 7 days following transplanting.
- Do not apply as part of a tank mix.

TIMING TO CELERY

Apply Chateau WDG Herbicide at 3 oz/A prior to transplanting, or between 3 and 7 days following transplanting, for preemergence control of the weeds listed in Table 1, Broadleaf Weeds Controlled by Residual Activity of Chateau WDG Herbicide.

TIMING TO WEEDS

Use Chateau WDG Herbicide prior to weed emergence for residual control.

Read tank mix product label for rates and weeds controlled. Always read and follow label directions for all tank mix products before using. The most restrictive labeling of any tank mix product must be followed. Chateau WDG Herbicide, when applied according to label use directions, will control the weeds listed in Table 1, Broadleaf Weeds Controlled by Residual Activity of Chateau WDG Herbicide. This label makes no claims concerning control of other weed species.

DIRECTIONS FOR USE IN COTTON

[For Use in the States of Arizona, California and Hawaii Only]

RESTRICTIONS AND LIMITATIONS

- Do not apply more than 2 oz. of CHATEAU WDG per acre during a single application.
- Do not apply more than 4 oz. of CHATEAU WDG per acre during a single growing season.
- Do not make a sequential CHATEAU WDG application within 30 days of the first CHATEAU WDG application.
- Do not apply within 60 days of harvest.

ENVIRONMENTAL CONDITIONS AND BIOLOGICAL PERFORMANCE

Hooded, Shielded and Layby Application

For best results, CHATEAU WDG should be applied to actively growing weeds within the growth stages indicated in this label. Applying CHATEAU WDG under conditions that do not promote active weed growth will reduce herbicide effectiveness. Do not apply CHATEAU WDG when the crop or weeds are under stress due to drought, excessive water, extremes in temperature, disease or low humidity. Weeds under stress tend to become less susceptible to herbicidal action. CHATEAU WDG is most effective when applied under sunny conditions at temperatures above 65°F

CHATEAU WDG is rainfast one hour after application. Applications should not be made if rain is expected within one hour of application or postemergence efficacy may be reduced. Rainfall within one hour of application will not adversely affect residual activity.

HERBICIDE RATE

Hooded, Shielded and Layby Application

For postemergence weed control, CHATEAU WDG should be applied through a hooded or shielded sprayer or at layby, at 2 oz./A, in combinations with MSMA or at 1 to 2 oz./A in combination with glyphosate, to assist in the control of weeds listed in Table 4. Residual weed control can also be obtained through hooded, shielded and layby application of CHATEAU WDG. Weeds that are controlled through residual activity of CHATEAU WDG are listed in Table 1. Weeds that are suppressed by residual activity of CHATEAU WDG are listed in Table 2.

Table 4. Emerged Broadleaf Weeds Controlled by, Hooded, Shielded and Layby Application of CHATEAU

WDG Tank Mixes With Glyphosate or MSMA in Cotton

BROADLEAF WEED SPEC	WEED HEIGHT (inches			
COMMON NAME	SCIENTIFIC NAME	2 oz./A		
Bindweed, Field ¹	Convolvulus arvensis	4		
Carpetweed	Mollugo verticillata	4		
Chickweed, Common	Stellaria media	4 .		
Cocklebur, Common	Xanthium strumarium	4		
Florida Beggarweed	Desmodium tortuosum	2		
Hemp Sesbania	Sesbania exaltata	6		
Jimsonweed	Datura stramonium	4		
Lambsquarters, Common	Chenopodium album	4		
Morningglories				
Entireleaf	Ipomoea hederacea var. integriuscula	4		
lvyleaf	Ipomoea hederacea	4		
Pitted	Ipomoea lacunose	4		
Red	Ipomoea coccinea	4		
Tall	Ipomoea purpurea	2		
Mustard, Wild	Brassica kaber	6		
Nightshades				
Black	Solanum nigrum	4		
Eastern Black	Solanum ptycanthum	4		
Hairy	Solanum sarrachoides	4		
Pigweeds				
Palmer Amaranth	Amaranthus palmeri	4		
Redroot	Amaranthus retroflexus	4		
Smooth	Amaranthus hybridus	4		
Plaintain, Broadleaf	Plantago major	6		
Prickly Sida (Teaweed)	Sida spinosa	4		
Purslane, Common	Portulaca oleracea	2		
Ragweeds				
Common	Ambrosia artemisiifolia	2		
Giant	Ambrosia trifida	4		
Rice Flatsedge	Cyperus iria	2		
Sicklepod	Senna obtusifolia	4		
Smartweeds	- Comma oxidonona			
Ladysthumb	Polygonum persicaria	4		
Pale	Polygonum lapathifolium	4		
Pennsylvania	Polygonum pensylvanicum	. 4		
Spotted Spurge	Euphorbia maculate	4		
Velvetleaf	Abutilon theophrasti	4		
Venice Mallow	Hibiscus trionum	2		
Waterhemps	T Hibioodo triorium			
Common	Amaranthus rudis	2		
Tall	Amaranthus tuberculatus	2		
ıalı	Amaraninus tuverculatus			

CHATEAU WDG tank mixes will control the above ground portion of field bindweed. Repeated applications will be needed to control regrowth.

CARRIER VOLUME AND SPRAY PRESSURE

89

Hooded, Shielded and Layby Application

To ensure thorough coverage in hooded, shielded and layby applications, use 15 to 30 gals. spray solution per treated acre. Use 20 to 30 gals. per treated acre under heavy weed pressure. Nozzle selection should meet manufacturer's gallonage and pressure recommendations for application method being used. Do not use "Flood Jet" nozzles, as they tend to increase the chance of crop injury.

ADDITIVES

Hooded, Shielded and Layby Application

Weed control from hooded, shielded or layby application of CHATEAU WDG in cotton requires the addition of an agronomically approved non-ionic surfactant to the spray mixture. Non-ionic surfactant must contain at least 80% active ingredient. Mixing compatibility qualities should be verified by a jar test. The use of crop oil concentrates, methylated seed oils, organo-silicant surfactants or products containing these ingredients, may result in severe crop injury and should not be used.

APPLICATION EQUIPMENT

Apply CHATEAU WDG tank mixes, with ground equipment using standard commercial sprayers equipped with nozzles designed to deliver the desired spray pressure and spray volume. All nozzles must be under the hood or behind the shield to ensure no spray solution comes in contact with the cotton. Application equipment should be clean and in good repair. Nozzles should meet manufacturer's recommendations for spray pattern and placement on spray boom and should be checked frequently for accuracy.

TIMING TO COTTON

Hooded and Shielded Application

CHATEAU WDG tank mixes may be applied with a hooded or shielded sprayer after cotton has reached a minimum of 6 inches in height. Care must be taken to ensure the spray solution or drift does not come in contact with the cotton or severe crop injury can occur.

Layby Application

Layby application of CHATEAU WDG tank mixes may be made once cotton has reached a minimum of 16 inches in height. Cotton that is smaller than 16 inches in height may be injured by CHATEAU WDG applications. CHATEAU WDG application must be directed to the lower 2 inches of the cotton stem to avoid crop injury.

TIMING TO WEEDS

CHATEAU WDG tank mix applications must be made to weeds within the height range given in Table 4.

TANK MIXES

CHATEAU WDG must be tank mixed with one of the herbicides listed in Table 5 for postemergence control of the weeds listed in Table 4.

Table 5. Tank Mixes with CHATEAU WDG for Hooded, Shielded and/or Layby Use in Cotton

TANK MIX PARTNER	TARGET WEEDS	HOODED AND SHIELDED	LAYBY
glyphosate	Perennial Grasses and Broadleaves	X	X ¹
MSMA	Annual Grasses Yellow Nutsedge	х	X

For use only in cotton with the ROUNDUP READY gene.

DIRECTIONS FOR USE IN CUCURBIT VEGETABLES (ROW MIDDLES)

Cucurbit Vegetables (Crop Group 9) including: chayote (fruit); Chinese Waxgourd (Chinese preserving melon); citron melon; cucumber; gherkin; gourd, edible (includes hyotan, cucuzza, hechima, Chinese okra); *Momordica* spp. (includes balsam apple, balsam pear, bittermelon, Chinese cucumber); muskmelon (includes cantaloupe); pumpkin; squash, summer; squash, winter (includes butternut squash, calabaza, hubbard squash, acorn squash, spaghetti squash); watermelon

RESTRICTIONS AND LIMITATIONS

- Do not apply more than 4 oz of Chateau WDG Herbicide per acre during a single application.
- Do not apply more than 8 oz of Chateau WDG Herbicide per acre during a single growing season.
- Do not use with an adjuvant.
- Plants should be grown on raised plastic mulched beds that are higher than the treated row middle.
- [Arizona, California and Hawaii only: For fallowbed application on transplanted melon beds follow supplemental labeling provided by Valent U.S.A. Corporation.]
- Spray must be directed to the row middle, away from the crop bed and with minimal contact with plastic, including the sides of the bed. If top of mulch beds (where plants are to be transplanted) is contacted, severe injury can occur due to foliage contact with treated plastic. In this scenario, a rainfall event of 1/2 inch (natural or irrigation) must occur prior to transplanting to reduce *Chateau* WDG Herbicide residues.
- Drift of treated soil particles onto plants may cause contact injury.
- Irrigate treated field after application and prior to transplanting with minimum of 1/4 inch of water if rainfall does not occur between application and transplanting.
- All applications must be made with hooded or shielded equipment.

TIMING TO CUCURBIT VEGETABLES

Apply Chateau WDG Herbicide at 4 oz per acre as a hooded or shielded application to row middles up to 14 days prior to transplanting or seeding for preemergence control of the weeds listed in Table 7, Weeds Controlled by Residual Activity of Chateau WDG Herbicide, as well as to assist in the postemergence control of emerged weeds. A second application of Chateau WDG Herbicide at 4 oz per acre may be applied up to 21 days after transplanting or emergence if needed. Do not apply during or after bloom.

TIMING TO WEEDS

Chateau WDG Herbicide may be used for residual weed control, as well as to assist in postemergence burndown of many annual and perennial weeds in row middles. A registered preemergence grass herbicide may be added for control of additional grassy weeds. For assisting in the control of emerged weeds, tank mix Chateau WDG Herbicide with paraquat, Aim™ or other registered burndown herbicide. Do not tank mix with glyphosate after transplanting. Refer to tank mix partner's label for recommended rate and application parameters.

Read tank mix product label for rate and weeds controlled. Always read and follow label directions for all tank mix products before using. The most restrictive labeling of any tank mix product must be followed. Chateau WDG Herbicide, when applied according to label use directions, will control the weeds listed in Table 7, Weeds Controlled by Residual Activity of Chateau WDG Herbicide. This label makes no claims concerning control of other weed species.

DIRECTIONS FOR USE IN DRY BEANS

30

Dried cultivars of bean (*Lupinus*); bean (*Phaseolus*) (includes field bean, kidney bean, lima bean (dry), navy bean, pinto bean, tepary bean); bean (*Vigna*) (includes adzuki bean, blackeyed pea, catjang, cowpea, crowder pea, moth bean, mung bean, rice bean, southern pea, urd bean); broad bean (dry); chickpea; guar; lablab bean and lentil

<u>WEED SUPPRESSION</u> [Weed Suppression section not to be shown on production label] RESTRICTIONS AND LIMITATIONS

- Do not apply more than 2 oz of Chateau WDG Herbicide per acre during a single application.
- Do not apply more than 2 oz of *Chateau* WDG Herbicide per acre during a single growing season. [Arizona, California, Colorado, Hawaii, Idaho, Nebraska, Oregon and Washington only: For weed suppression in dry beans follow supplemental labeling provided by Valent U.S.A. Corporation.] [Arizona, California, Hawaii, Idaho, Oregon and Washington only: For weed suppression in garbanzo beans follow supplemental labeling provided by Valent U.S.A. Corporation.]

Many weather related factors, including high wind, splashing or heavy rains or cool conditions at or near crop emergence, may result in dry bean injury in fields treated with CHATEAU WDG. On occasion this has resulted in a delay in maturity. User should assume these risks before using CHATEAU WDG.

TIMING TO DRY BEAN

CHATEAU WDG may be applied to dry beans within 2 days after planting for the preemergence suppression of the weeds listed in Table 1, Broadleaf Weeds Controlled by Residual Activity of Chateau WDG Herbicide or Table 8, Weeds Suppressed by Residual Activity of CHATEAU WDG. CHATEAU WDG should be tank mixed with other labeled herbicides for broad spectrum weed control.

TIMING TO WEEDS

CHATEAU WDG may be applied to dry beans prior to planting or preemergence (after planting). Preemergence application of CHATEAU WDG must be made within 2 days after planting and prior to dry bean emergence. To avoid severe crop injury, do not apply to dry beans after beans begin to crack or have emerged.

Preplant incorporation (PPI) applications may result in reduced weed control.

ADDITIONAL RESIDUAL GRASS CONTROL

CHATEAU WDG can be tank mixed with pendimethalin for additional grass control.

HARVEST AID

RESTRICTIONS AND LIMITATIONS

- Do not apply more than 3 oz. of CHATEAU WDG per acre during a single application.
- Do not apply more than 3 oz. of CHATEAU WDG per acre during a single growing season.
- Do not harvest within 5 days of application.

Desiccation from CHATEAU WDG requires the addition of an agronomically approved adjuvant to the spray mixture. A methylated seed oil which contains at least 15% emulsifiers and 80% oil at 2% v/v should be used. A spray grade nitrogen source (either ammonium sulfate at 2 to 2.5 lbs/A or a 28 to 32% nitrogen solution at 1 to 2 qts/A) may be added to the spray mixture along with either a crop oil concentrate or methylated seed oil to enhance desiccation. The addition of a nitrogen source does not replace the need for a crop oil concentrate or a methylated seed oil. Tank mixing CHATEAU WDG with glyphosate or paraquat will increase control of emerged weeds and aid in harvest. Add a burndown tank mix partner for the control of emerged weeds labeled for dry bean in accordance with the most restrictive labeled limitations and precautions.

TIMING TO DRY BEANS

Apply when crop is mature and at least 80% of the pods are yellowing and mostly ripe with no more than 40% (bush type beans) or 30% (vine type beans) of the leaves still green in color. Dry beans can be harvested 5 days after application. To ensure thorough coverage use 15 to 30 gallons spray solution per acre. Nozzle selection should meet manufacturer's gallonage and pressure recommendations for postemergence application.

3/39

DIRECTIONS FOR USE IN FIELD CORN

[For Use in the States of Arizona, California and Hawaii Only]

RESTRICTIONS AND LIMITATIONS

- Use only on no-till or minimum tillage fields where last years crop residue has not been incorporated into the soil.
- Corn must be planted between 14 and 30 days after application unless the application is made as part of a Fall burndown program.
- Corn can be planted 7 days after an application of 2 oz/A if a minimum of 25% of the soil surface is covered
 with the residue of the preceding crop and a minimum of 1/4 inch of rainfall has occurred between
 application and planting.
- Do not apply more than [2 oz] 3 oz of Chateau WDG per acre during a single growing season.
- Do not irrigate between emergence and 2-leaf corn.
- Do not use on popcorn, sweet corn or corn grown for seed.

TIMING TO FIELD CORN

- Apply Chateau WDG Herbicide at 2 to 3 oz/A, between 7 and 30 days prior to planting field cornfor the
 preemergence control of the weeds listed in Table 1, Broadleaf Weeds Controlled by Residual Activity of
 Chateau WDG Herbicide.
- Apply Chateau WDG Herbicide at 2 oz/A between 7 and 30 days prior to planting field corn if a minimum of 25% of the soil surface is covered with the residue of the preceding crop and a minimum of 1/4 inch of rainfall has occurred between application and planting.
- Apply Chateau WDG Herbicide at 3 oz/A between 14 and 30 days prior to planting field corn.

Burndown Use Directions - For Preplant Applications in Field Corn

Chateau WDG, applied as part of a burndown program, may be used for residual weed control, as well as to assist in postemergence burndown of many weeds where field corn will be planted directly into the residue of the previous year. See Directions for Use in Fall and Spring Preplant Burndown and Fallow Seedbed Programs in Field Corn, Peanut and Soybean for rates and timing of applications. For control of emerged weeds, Chateau WDG must be applied with an appropriate burndown tank mix partner listed in Table 6. To ensure thorough coverage, use a minimum of 15 gallons of spray solution per acre. Refer to tank mix partner's label for recommended application pressure and recommended adjuvant systems.

INCREASING SPEED OF GLYPHOSATE BURNDOWN ACTIVITY

Chateau WDG, at 1 oz/A, may be tank mixed with glyphosate (Roundup[®]) to increase the speed of burndown activity compared to glyphosate applied alone. Residual weed control will not be provided at rates lower than 2 oz/A; however, suppression of the weeds in Table 2 may occur at CHATEAU WDG rates as low as 1 oz/A. Applications of CHATEAU WDG at 1 oz/A must be made a minimum of 14 days prior to planting field corn.

TANK MIXES

Chateau WDG may be tank mixed with the herbicides listed in Table 6 for pre-plant burndown applications. Refer to tank mix partner's label for adjuvant recommendations.

Table 6. Tank Mix Partners for Burndown and/or Residual Control of Weeds in Field Corn

TANK MIX PARTNERS ¹			
2,4-D LVE	metribuzin		
atrazine	paraquat		
Basis [®]	Python®		
dicamba	Resolve®		
Express [®]	simazine		
glyphosate	Weedmaster®		
Hornet [®]			

¹Refer to tank mix product labels for specific recommendations.

TANK MIX RESTRICTIONS

Tank mixes with flufenacet (Axiom or Domain), metolachlor or s-metolachlor (Dual Magnum or Dual II Magnum), dimethenamid or dimethenamid-p (Frontier or Outlook), alachlor (Lasso), or acetochlor (Surpass or Harness) may result in injury to field corn when application is followed by prolonged periods of cool wet weather and should not be used with *Chateau* WDG, unless supplemental labeling, provided by Valent U.S.A. Corporation, is followed.

DIRECTIONS FOR USE IN FRUITING VEGETABLES (INCLUDING OKRA) ROW MIDDLES

Eggplant, Groundcherry (*Physalis* spp.), Okra, Pepino, Peppers (including Bell Pepper, Chili Pepper, Cooking Pepper, Pimento, Sweet Pepper), Tomatillo and Tomato

RESTRICTIONS AND LIMITATIONS

- Do not apply more than 4 oz. of CHATEAU WDG per acre during a single application.
- Do not apply more than 8 oz. of CHATEAU WDG per acre during a single growing season.
- Plants should be grown on raised or plastic mulch beds that are higher than the treated row middle.
- [Arizona, California and Hawaii only: For fallowbed application on transplanted peppers and tomato beds follow supplemental labeling provided by Valent U.S.A. Corporation.]
- Spray must be directed to the row middle, away from the crop bed and with minimal contact with plastic, including the sides of the bed. If top of mulch beds (where plants are to be transplanted) is contacted, severe injury can occur due to foliage contact with treated plastic. In this scenario, a rainfall event of 1/2 inch (natural or irrigation) must occur prior to transplanting to reduce CHATEAU WDG residues.
 - Drift of treated soil particles onto plants may cause contact injury.
- Irrigate treated field after application and prior to transplanting with a minimum of 1/4 inch of water if rainfall does not occur between application and transplanting.
- All applications must be made with directed or shielded equipment.

TIMING TO FRUITING VEGETABLES

Apply CHATEAU WDG at 4 oz per acre as a hooded or shielded application to row middles up to 14 days prior to transplanting or seeding for preemergence control of the weeds listed in Table 7, Weeds Controlled by Residual Activity of CHATEAU WDG, as well as to assist in the postemergence control of emerged weeds. A second application of CHATEAU WDG at 4 oz per acre may be applied up to 21 days after transplanting or emergence if needed. Do not apply during or after bloom.

TIMING TO WEEDS

CHATEAU WDG may be used for residual weed control, as well as to assist in postemergence burndown of many annual and perennial weeds in row middles. A registered preemergence grass herbicide may be added for control of additional grassy weeds. For assisting in the control of emerged weeds, tank mix CHATEAU WDG with paraquat, Aim™ or other registered burndown herbicide. Do not tank mix with glyphosate after transplanting or crop emergence. Refer to tank mix partner's label for recommended rate and application parameters.

DIRECTIONS FOR USE IN GARLIC

RESTRICTIONS AND LIMITATIONS

- Do not apply more than 6 oz. of CHATEAU WDG per acre during a single application.
- Do not apply more than 6 oz. of CHATEAU WDG per acre during a single growing season.

TIMING TO GARLIC

CHATEAU WDG may be applied, at 6 oz./A, to garlic prior to garlic emergence. Application should be made within 3 days after planting garlic.

TIMING TO WEEDS

Preemergence – Preemergence To Weeds

Apply CHATEAU WDG to weed free garlic for preemergence control of the weeds listed in Table 10, Weeds Controlled by Preemergence Application of CHATEAU WDG.

DIRECTIONS FOR USE IN HOPS

[Not For Use in California or New York]

RESTRICTIONS AND LIMITATIONS

- Do not apply more than 6 oz of Chateau WDG Herbicide per acre during a single application.
- Do not apply more than 6 oz of Chateau WDG Herbicide per acre during a single growing season.
- Do not allow spray to contact green stem (Unless used for sucker control), foliage, flowers or cones or unacceptable injury may occur.
- Do not apply within 30 days of harvest.
- Do not use with an adjuvant.

Chateau WDG Herbicide can be used in hops for preemergence weed control as well as sucker control.

TIMING TO HOPS FOR SUCKER CONTROL

Apply Chateau WDG Herbicide at 6 oz/A as a directed application after hops have reached a minimum of 6 feet in height for sucker control. Application should be directed to the lower 2 feet of the hops.

TIMING TO HOPS FOR PREEMERGENCE WEED CONTROL

Apply Chateau WDG Herbicide at 6 oz/A as a 1 to 1.5 foot band to each side of the hop row, to dormant hops January thru March to ensure time for rain incorporation and activation. If weeds are emerged at the time of application, tank mix Chateau WDG Herbicide with a labeled burndown herbicide such as paraquat or glyphosate to assist with control of emerged weeds. Do not mow or rake over treated areas, as dust created by mowing may drift onto sensitive crops or vegetation resulting in injury.

TIMING TO WEEDS

Chateau WDG Herbicide applications must be made prior to weed emergence for control of weeds listed in Table 10, Weeds Controlled by Preemergence Application of Chateau WDG Herbicide.

Read tank mix product label for rates and weeds controlled. Always read and follow label directions for all tank mix products before using. The most restrictive labeling of any tank mix product must be followed. Chateau WDG Herbicide, when applied according to label use directions, will control the weeds listed in Table 10, Weeds Controlled by Preemergence Application of Chateau WDG Herbicide. This label makes no claims concerning control of other weed species.

DIRECTIONS FOR USE IN MINT (Peppermint and Spearmint)

RESTRICTIONS AND LIMITATIONS

- Do not apply more than 4 oz. of CHATEAU WDG per acre during a single application.
- Do not apply more than 8 oz. of CHATEAU WDG per acre during a single growing season.
- Do not make a sequential CHATEAU WDG application within 60 days of the first CHATEAU WDG application.
- Apply only to dormant mint. Application to non-dormant mint may result in unacceptable crop injury.
- Do not apply within 80 days of harvest.
- Do not apply to row or baby mint, use only on established meadow mint.
- Do not apply to mint that has been weakened by diseases, insects (example mint root borer), nematodes, drought, soil salts, high soil pH, previous pesticides, winter injury or double cutting, as severe injury may occur. Apply only to healthy vigorous mint with undamaged rhizomes.
- Do not apply before November 25 or after March 1.
- Do not apply a Fall application if roots and rhizomes are weak, thin or damaged.
- Do not apply to stands established longer than 3 years.
- Do not apply CHATEAU WDG on mint in Southern Union County (south of Ladd Canyon) or Baker County in Oregon.

Many weather related factors, including high wind, splashing or heavy rains or cool conditions at or near mint emergence, may result in mint injury in fields treated with CHATEAU WDG. User should assume these risks before using CHATEAU WDG.

Tank mixes with labeled rates of paraquat are recommended to control emerged weeds and increase crop safety.

TIMING TO MINT

As a spray, CHATEAU WDG may be applied only to established, dormant mint for preemergence control of the weeds listed in Table 7 as well as to assist in the postemergence control of emerged weeds. Application to non-dormant mint or to baby (row) mint (time from planting of mint roots through the first cutting), may result in unacceptable crop injury. As a bulk fertilizer application, CHATEAU WDG may be applied at least 80 days prior to harvest. Leaves must be dry at the time of applications or severe injury may occur.

TIMING TO WEEDS

Burndown - Dormant Mint, Postemergence To Weeds

CHATEAU WDG may be used for residual weed control, as well as to assist in postemergence burndown of many annual and perennial weeds where established mint is dormant. For control of emerged weeds, tank mix CHATEAU WDG with paraquat. Refer to paraquat label for recommended rate and application parameters. To ensure thorough coverage, use a minimum of 15 gals. of spray solution per acre. CHATEAU WDG tank mixes applied to assist in the control of emerged weeds must be applied with a non-ionic surfactant at 0.25% v/v. A spray grade nitrogen source (either ammonium sulfate at 2 to 2.5 lbs./A or 28 to 32% nitrogen solution at 1 to 2 qts./A) may be added to increase herbicidal activity.

Preemergence - Dormant Mint, Preemergence To Weeds

Apply CHATEAU WDG to dormant mint for the preemergence control of weeds listed in Table 7. Fall applications of CHATEAU WDG, followed by a sequential application in the Spring, have resulted in better Summer annual weed control than a single Fall or single Spring application.

Fall application is most effective for Fall germinating weeds such as groundsel. Fields plowed or harrowed after a CHATEAU WDG application will result in less effective preemergence activity. In furrow irrigated fields, corrugating that is done after a CHATEAU WDG application will expose untreated soil and break the herbicide barrier resulting in poor weed control.

Table 7. Weeds Controlled by Residual Activity of CHATEAU WDG

COMMON NAME	SCIENTIFIC NAME	ORGANIC MATTER	SOIL TYPE	CHATEAU WDG RATE
Bristly Starbur	Acanthospermum hispidum	Up to 5%	All Soil	4 oz./A
Carpetweed	Mollugo verticillata		Types	
Chickweeds			1	
Common	Stellaria media			·
Mouseear	Cerastium vulgatum	-		
Coffee Senna	Cassia occidentalis			
Copperleaf, Hophornbeam	Acalypha ostryifolia			
Dandelion	Taraxacum officinale			
Dodder (suppression only) ¹	Cuscuta spp.	- '		
Eclipta	Eclipta prostrate			
Eveningprimrose, Cutleaf	Oenothera laciniata			
False Chamomile	Tripleurospermum maritima			
Fiddleneck, Coast	Amsinckia menziesii		1	
Field Pennycress	Thlaspi arvense			
Fleabane, Hairy	Conyza bonariensis	-		
Flixweed	Descurainia spophia		<u> </u>	
Florida Beggarweed	Desmodium tortuosum			
Florida Pusley	Richardia scabra		}	
Golden Crownbeard	Verbesina encelioides			
Groundsel, Common	Senecio vulgaris		İ	
Hairy Indigo	Indigofera hirsuta	→ .		
Hemp Sesbania	Sesbania exaltata			
Henbit	Lamium amplexicaule			
Jimsonweed	Datura stramonium			
Kochia	Kochia scoparia	⊣		
Lambsquarters, Common	Chenopodium album	 		
Little Mallow	Malva parviflora			
London Rocket	Sisymbrium irio	\rightarrow		
Marestail/Horseweed	Conyza canadensis			
	Matricaria maritima			
Mayweed/False Chamomile	Matricana mantina			
Morningglories	la anno de la companya de la company	-	į	
Entireleaf	Ipomoea hederacea var.			
Lado of	integriuscula			
lvyleaf	Ipomoea hederacea	⊣		
Red/Scarlet	Ipomoea coccinea	-		
Smallflower	Jacquemontia tamnifolia	_		
Tall	Ipomoea purpurea			
Mustard				
Tansy	Descurainia pinnata			
Tumble	Sisymbrium altissimum	4		4
Wild	Brassica kaber			li .
Nettle, Burning	Urtica urens			
Nightshades				
Black	Solanum nigrum			
Eastern Black	Solanum ptycanthum			
Hairy	Solanum sarrachoides		}	

continued

¹Chateau WDG Herbicide at 4 oz/A will provide postemergence dodder suppression when applied in combination with Pursuit Herbicide or Raptor Herbicide at labeled rates. The use of Pursuit Herbicide and Raptor Herbicide require the use of a NIS, which will result in burn and stunting of alfalfa. Growers should expect and accept this prior to using this tank mix.

Table 7. Weeds Controlled by Residual Activity of CHATEAU WDG (continued)

COMMON NAME	SCIENTIFIC NAME	ORGANIC MATTER	SOIL TYPE	CHATEAU WDG RATE
Pigweeds		Up to 5%	All Soil	
Palmer Amaranth	Amaranthus palmeri		Types	
Redroot	Amaranthus retroflexus			
Smooth	Amaranthus hybridus			
Spiny Amaranth	Amaranthus spinosus			
Tumble	Amaranthus albus	_		
Prickly Lettuce (China Lettuce)	Lactuca serriola			
Prickly Sida (Teaweed)	Sida spinosa			,
Sowthistle, Prickly	Sonchus asper			
Puncturevine	Tribulus terrestris			
Purslane				
Common	Portulaca oleracea			}
Horse	Trianthema portulacastrum	-		
Radish, Wild	Raphanus raphanistrum	- 		
Ragweed, Common	Ambrosia artemisiifolia	 		
Redmaids	Calandrinia ciliata var. menziesii	- 		
Russian Thistle	Salsola iberica			
Shepherd's-purse	Capsella bursa-pastoris			
Smartweeds	Оарзсна вигва-разіонз			1
Ladysthumb	Polygonum persicaria			*
Pennsylvania	Polygonum pensylvanicum	- 		
Smellmelon	Cucumis melo			
				1
Spotted Spurge	Euphorbia maculate Anoda cristata			
Spurred Anoda		- 		
Tropic Croton	Croton glandulosus			
Velvetleaf	Abutilon theophrasti	i l		1
Venice Mallow	Hibiscus trionum			
Waterhemps	A			'
Common	Amaranthus rudis		•]
Tall	Amaranthus tuberculatus			
White Cockle	Silene latifolia]
Wild Poinsettia	Euphorbia heterophylla			
Wormwood, Biennial	Artemisia biennis	}		}
Yellow Rocket	Barbarea vulgaris			
GRASS WEED SPECIES				
Barnyardgrass	Echinochloa crus-galli			
Bluegrass, Annual	Poa annua			
Crabgrass, Large	Digitaria sanguinalis			
Foxtail, Giant	Setaria faberi			
Goosegrass	Eleusine indica			
Lovegrass, California	Eragrostis diffusa			
Panicums				
Fall	Panicum dichotomiflorum			Ì
Texas	Panicum texanum	_		
Ryegrass, Italian	Lolium multiflorum			
Signalgrass, Broadleaf	Brachiaria platyphylla	 		

DIRECTIONS FOR USE IN ONION (DRY BULB)

[For Use in the States of Michigan, New York and North Dakota]

[For chemigation application on onion (dry bulb) follow supplemental labeling provided by Valent U.S.A. Corporation.]

RESTRICTIONS AND LIMITATIONS

- Do not apply more than 2 oz. of CHATEAU WDG per acre during a single application.
- Do not apply more than 3 oz. of CHATEAU WDG per acre during a single growing season.
- Do not make sequential application within 14 days of the first application, unless otherwise directed by supplemental labeling issued by Valent U.S.A. Corporation.
- Do not apply more than 1 oz. of CHATEAU WDG per season on soils that contain greater than 90% sand plus gravel.
- Do not apply as part of a tank mix, other than with Prowl[®] H2O, or unacceptable injury may result. Other formulations of pendimethalin should not be tank mixed with CHATEAU WDG.
- Do not apply with any type of adjuvant.
- Do not apply within 45 days of harvest.

Use of CHATEAU WDG may result in necrotic spotting of onion leaves that come in contact with the spray. User should assume this potential crop response before using CHATEAU WDG.

[Microrate Application]

Sequential applications of CHATEAU WDG may be applied to onions (dry bulb), between the 2-leaf and 6-leaf stage, at rates of 0.5 to 1 oz./A, on a 7 day interval.]

TIMING TO ONIONS (dry bulb)

Apply CHATEAU WDG to transplanted onions (dry bulb) between the 2-leaf and 6-leaf stage and on direct seed onions (dry bulb) between the 3-leaf and 6-leaf stage.

TIMING TO WEEDS

Preemergence - Emerged Onions (dry bulb), Preemergence To Weeds

Apply CHATEAU WDG to weed free onions (dry bulb) for preemergence control of the weeds listed in Table 1, Section A.

DIRECTIONS FOR USE ON PEANUT

RESTRICTIONS AND LIMITATIONS

- Do not apply more than 3 oz. of CHATEAU WDG per acre during a single growing season.
- Do not apply more than 2 oz./A in the states of North Carolina, Oklahoma or Virginia where climatic conditions
 may result in unacceptable injury to peanuts, unless supplemental labeling, provided by Valent U.S.A.
 Corporation, is followed.
- Do not irrigate when peanuts are cracking.

Many weather related factors, including high wind, splashing or heavy rains or cool conditions at or near peanut emergence, may result in peanut injury in fields treated with CHATEAU WDG. On occasion this has resulted in a delay in maturity or even a slight decrease in yield.

WIND MANAGEMENT

In areas where shallow cultivation is used between rows to reduce wind-borne sand damage to peanuts, weed control from CHATEAU WDG may be reduced.

TIMING TO PEANUTS

CHATEAU WDG may be applied to peanuts prior to planting or preemergence (after planting). Preemergence applications of CHATEAU WDG must be made within 2 days after planting and prior to peanut emergence. Application after the peanuts have begun to crack, or are emerged, will result in severe crop injury. Application should not be made when peanuts have begun to crack. Select CHATEAU WDG rate from Table 1 according to anticipated weed spectrum.

TIMING TO WEEDS

Burndown - Preemergence to Peanuts, Postemergence to Weeds

CHATEAU WDG, applied as part of a burndown program, may be used for residual weed control, as well as to assist in postemergence burndown of many annual and perennial weeds where peanuts will be planted directly into a stale seedbed, cover crop or in previous crop residues. Apply CHATEAU WDG before planting, during planting or after planting, but before the crop emerges. For control of emerged weeds, tank mix CHATEAU WDG with glyphosate. Refer to glyphosate label for recommended rate and application pressure. To ensure thorough coverage, use a minimum of 15 gals. of spray solution per acre. CHATEAU WDG tank mixes applied to assist in the control of emerged weeds must be applied with an adjuvant, such as a non-ionic surfactant at 0.25% v/v or a crop oil concentrate or a methylated seed oil at 1 to 2 pt./A. A spray grade nitrogen source (either ammonium sulfate at 2 to 2.5 lbs./A or 28 to 32% nitrogen solution at 1 to 2 qts./A) may be added to increase herbicidal activity.

Preemergence (conventional tillage) applications of CHATEAU WDG must be applied prior to weed emergence.

ADDITIONAL RESIDUAL GRASS CONTROL: SEQUENTIAL

CHATEAU WDG may be applied sequentially following a preplant incorporated application of trifluralin (states of New Mexico, Oklahoma and Texas only), SONALAN®, DUAL® (metolachlor), pendimethalin or FRONTIER®.

ADDITIONAL RESIDUAL GRASS CONTROL: TANK MIXED

CHATEAU WDG can be tank mixed with alachlor, metolachlor or FRONTIER for additional grass and broadleaf weed control. CHATEAU WDG can also be tank mixed with pendimethalin or SONALAN in states where they are labeled, provided overhead irrigation guidelines on the pendimethalin and/or SONALAN labels are followed.

DIRECTIONS FOR USE IN POTATO

[Arizona, California, Colorado, Delaware, Florida, Hawaii, Idaho, Maryland, Minnesota, Montana, Nebraska, Nevada, New Jersey, New Mexico, North Carolina, North Dakota, Oregon, South Dakota, Texas, Utah, Virginia, Washington, Washington DC and Wyoming only.]

[For chemigation application on potato follow supplemental labeling provided by Valent U.S.A. Corporation.]

RESTRICTIONS AND LIMITATIONS

- Do not apply more than 1.5 oz of CHATEAU WDG per acre during a single application.
- Do not apply more than 1.5 oz of CHATEAU WDG per acre during a single growing season.
- Do not apply to Rill (Furrow) irrigated potatoes.

Many weather related factors, including high wind, splashing or heavy rains or cool conditions at or near potato emergence, may result in potato injury in fields treated with CHATEAU WDG. On occasion this has resulted in a delay in maturity. User should assume these risks before using CHATEAU WDG.

TIMING TO POTATOES

CHATEAU WDG may be applied to potatoes after hilling for the preemergence suppression of the weeds listed in Table 8. CHATEAU WDG should be tank mixed with other labeled herbicides for broad spectrum weed control. A minimum of 2 inches of settled soil must cover the vegetative portion of the potato plant at the time of CHATEAU WDG application. Application to potatoes with less than 2 inches of soil covering the vegetative portion of the potato may result in crop injury. In areas with historically higher amounts of rainfall during the time of preemergence herbicide applications, such as the Red River Valley, Minnesota and North Dakota, the requirement for 2 inches of settled soil is critical to avoid crop injury. Mechanical incorporation of CHATEAU WDG will result in decreased weed control and should be avoided. In areas with sprinkler irrigation, CHATEAU WDG should be incorporated with 0.5 to 0.75 inches of irrigation, after application and before <a href="mailto:any-table-unita



TIMING TO WEEDS

Preemergence - Soil Covered Potatoes, Preemergence To Weeds

Apply CHATEAU WDG to soil covered potatoes for the preemergence suppression of the weeds listed in Table 8. Harrowing, cultivation or corrugating after CHATEAU WDG application will reduce weed control.

Table 8. Weeds Suppressed by Residual Activity of CHATEAU WDG at 1.5 oz./A

COMMON NAME	SCIENTIFIC NAME	ORGANIC MATTER	CHATEAU WDG RATE
Lambsquarters, Common	Chenopodium album	Up to 5%	1.5 oz./A
Mustard, Wild	Brassica kaber		
Nightshades			
Black	Solanum nigrum	٦	
Eastern Black	Solanum ptycanthum		
Hairy	Solanum sarrachoides		
Pigweeds			
Palmer Amaranth	Amaranthus palmeri		
Redroot	Amaranthus retroflexus		
Smooth	Amaranthus hybridus		
Spiny Amaranth	Amaranthus spinosus		
Tumble	Amaranthus albus		
Radish, Wild	Raphanus raphanistrum		

DIRECTIONS FOR USE ON SOYBEAN

RESTRICTIONS AND LIMITATIONS

- Do not apply more than 3 oz. of CHATEAU WDG per acre during a single growing season.
- Do not tank mix Chateau WDG Herbicide with acetochlor (Warrant®), alachlor (Micro-Tech®), flufenacet (Axiom®, Domain®), metolachlor (Dual Magnum®, Dual® II Magnum, Boundary®) or dimethenamid (Frontier® or Outlook®) within 14 days of planting soybeans, unless soybeans are planted under no-till or minimum tillage conditions on wheat stubble or no-till field corn stubble.
- · Do not irrigate when soybeans are cracking.

TIMING TO SOYBEANS

CHATEAU WDG may be applied to soybeans prior to planting or preemergence (after planting). Preemergence application of CHATEAU WDG must be made within 3 days after planting and prior to soybean emergence. Application after the soybeans have begun to crack, or are emerged, will result in severe crop injury. Application should not be made when soybeans have begun to crack. Select CHATEAU WDG rate from Table 1 according to anticipated weed spectrum.

TIMING TO WEEDS

Burndown - Preemergence to Soybeans, Postemergence to Weeds

CHATEAU WDG, applied as part of a burndown program, may be used for residual weed control, as well as to assist in postemergence burndown of many annual and perennial weeds where soybeans will be planted directly into a stale seedbed, cover crop or in previous crop residues. For control of emerged weeds, choose the most appropriate tank mix partner from Table 9. Apply CHATEAU WDG with ground equipment before planting, during planting or within 3 days after planting, **but before the crop emerges**. To ensure thorough coverage, use a minimum of 15 gals. of spray solution per acre. Refer to tank mix partner's label for recommended application pressure. All CHATEAU WDG tank mixes applied to assist in the control of emerged weeds must be applied with crop oil concentrate or methylated seed oil at 1 to 2 pt./A or a non-ionic surfactant at 0.25% v/v.

INCREASING SPEED OF GLYPHOSATE BURNDOWN ACTIVITY

CHATEAU WDG, at rates as low as 1 oz./A, may be tank mixed with glyphosate (ROUNDUP®) to increase the speed of burndown activity compared to glyphosate applied alone. Residual weed control will not be provided at rates lower than 2 oz./A; however, suppression of the weeds in Table 2, may occur at CHATEAU WDG rates as low as 1 oz./A.

TANK MIXES

CHATEAU WDG may be tank mixed with the herbicides listed in Table 9 for increased burndown activity, additional residual broadleaf and/or additional grass control. Refer to tank mix partner's label for adjuvant recommendations.

Table 9. Tank Mix Partners for Control of Emerged Weeds in Reduced Tillage Soybeans

TANK MIX PARTNER	TARGET WEEDS ¹
2,4-D LVE	Marestail Giant Ragweed Dandelion
paraquat	Annual Grasses Henbit
glyphosate	General Burndown
Select Max®	Annual Grasses
SCEPTER® 70 DG	Cocklebur Common Sunflower
Weedmaster®	Marestail Giant Ragweed Dandelion

Refer to tank mix product labels for specific recommendations for control of emerged weeds present.

ADDITIONAL RESIDUAL BROADLEAF CONTROL

CHATEAU WDG can be tank mixed with metribuzin, FIRSTRATE®, LOROX®, PURSUIT PLUS®, PYTHON®, SQUADRON®, SCEPTER or STEEL® for additional broadleaf control.

ADDITIONAL RESIDUAL GRASS CONTROL

CHATEAU WDG can be tank mixed with pendimethalin or COMMAND® for additional grass control. Tank mixes with flufenacet (AXIOM or DOMAIN), metolachlor (DUAL products or BOUNDARY), dimethenamid (FRONTIER or OUTLOOK) or alachlor (MICRO-TECH or IntRRo®), may result in severe injury to soybeans when application is followed by prolonged periods of cool wet weather and should not be used with CHATEAU WDG, unless supplemental labeling, provided by Valent U.S.A. Corporation, is followed.

ROUNDUP READY PROGRAM

CHATEAU WDG may be applied as part of a burndown program or preemergence in conventional tillage programs, at 2 to 3 oz./A to reduce early season weed competition from waterhemp, velvetleaf, nightshade and morningglories as well as other weeds listed in Tables 2 and 3 in ROUNDUP READY programs. A sequential post emergence application of glyphosate will be required to control weeds not controlled by CHATEAU WDG.

DIRECTIONS FOR USE IN STRAWBERRY

RESTRICTIONS AND LIMITATIONS:

- Do not apply more than 3 oz. of CHATEAU WDG per acre per application.
- Do not apply more than 3 oz. of CHATEAU WDG per acre during a single growing season.
- CHATEAU WDG, at 3 oz. per acre, can be applied to the soil a minimum of 30 days prior to transplanting strawberries provided the strawberries will be transplanted through a plastic mulch.
- CHATEAU WDG at 3 oz. per acre can be applied to dormant (established or newly planted) strawberries for the
 preemergence control of the weeds listed in Table 1, Broadleaf Weeds Controlled by Residual Activity of
 CHATEAU WDG.
- CHATEAU WDG, at 3 oz. per acre, can be applied in strawberry row middles with a shielded or hooded sprayer for the preemergence control of the weeds listed in Table 1, Broadleaf Weeds Controlled by Residual Activity of CHATEAU WDG.

Application Method	Minimum Time From Application to Harvest (PHI)	Use Rate Per Acre Per Application (oz)	Use Rate Per Acre Per Year (oz)	Special Use Instructions
Pre-transplant	Not applicable	3	3	Apply a minimum of 30 days prior to transplanting and prior to plastic mulch being laid. Apply as part of a tank mix to control emerged weeds.
Preemergence to dormant strawberries	Not applicable	3	3	Crop oil concentrate, at 1% v/v, or non-ionic surfactant, at 0.25% v/v, may be added to help control emerged broadleaf weeds.
Hooded or shielded sprayer application to row middles	Do not apply after fruit set	3	3	Apply only to row middles - do not apply over strawberries. Apply prior to weed emergence. Crop spotting may occur if an adjuvant is added. Application after fruit set may result in spotting of fruit and should be avoided. Do not allow spray drift to come in contact with fruit or foliage

Table 10. Weeds Controlled by Preemergence Application of CHATEAU WDG

COMMON NAME	SCIENTIFIC NAME	ORGANIC MATTER	SOIL TYPE	CHATEAU WDG RATE
Bristly Starbur	Acanthospermum hispidum	Up to 10% ¹	All Soil	Asparagus,
Carpetweed	Mollugo verticillata		Types ²	Garlic, Hops
Chickweeds				6 oz/A
Common	Stellaria media			
Mouseear	Cerastium vulgatum	7		Sugarcane
Coffee Senna	Cassia occidentalis			6 to 8 oz./A
Dandelion	Taraxacum officinale	- ·	Į	
Eclipta	Eclipta prostrata	7		Bushberries,
Eveningprimrose, Cutleaf	Oenothera laciniata			Grapes, Nut
False Chamomile	Tripleurospermum maritima	7		Trees
Filaree	<u> </u>		Ì	(including
Redstem	Erodium cicutarium			Pistachio),
Whitestem	Erodium moschatum			Pome Fruit,
Fiddleneck, Coast	Amsinckia menziesii	Ħ		Stone Fruit,
Fleabane, Hairy	Conyza bonariensis	7		and Non-
Field Pennycress	Thlaspi arvense	7		Bearing Fruit
Florida Beggarweed	Desmodium tortuosum	-		Trees
Florida Pusley	Richardia scabra			6 to 12 oz/A ²
Golden Crownbeard	Verbesina encelioides	-		To Maintain
Hairy Indigo	Indigofera hirsuta	-		Bare Ground
Hemp Sesbania	Sesbania exaltata	-		on Non-Crop
Henbit	Lamium amplexicaule	- 		Areas of
Jimsonweed	Datura stramonium	-		Farms,
Kochia	Kochia scoparia	-		Orchards &
Lambsquarters, Common	Chenopodium album	∃ '		Vineyards
Mallow	T C. O. O. D. D. C.	-	,	6 to 12 oz/A.
Common (Cheeseweed)	Malva neglecta	┥		
Little	Malva parviflora			
Horseweed/Marestail	Conyza canadensis			
Mayweed/False Chamomile	Matricaria maritima	1		
Morningglories		-		
Entireleaf	Ipomoea hederacea var.	-		
	integriuscula			
lvyleaf	Ipomoea hederacea	4		
Red/Scarlet	Ipomoea coccinea	7		
Smallflower	Jacquemontia tamnifolia	1		
Tall	Ipomoea purpurea	-		
Mustards	T. Politoca palparoa			
London Rocket	Sisymbrium irio	-		
Tansey	Desurainia pinnata	-		,
Tumble	Sisymbrium altissimum	4		
Wild	Brassica kaber	-		
Nettle, Burning	Urtica urens	-		
Nightshades	Ortiva arens	-		
	Solanum nigrum			
Black Eastern Black	Solanum nigrum	\dashv		
Eastern Black	Solanum ptycanthum	\dashv		
Hairy	Solanum sarrachoides	1,,		

¹Chateau WDG can be used on soils with greater than 10% organic matter; however, length of residual control may be shorter than on

soils with lower organic matter content.

A maximum CHATEAU WDG rate of 6 oz./A per application should be used on any soil that has a sand plus gravel content over 80% if bushes, trees or vines are under 3 years of age.

Table 10. Weeds Controlled by Preemergence Application of CHATEAU WDG (continued)

COMMON NAME	SCIENTIFIC NAME	ORGANIC MATTER	SOIL TYPE	CHATEAU WDG RATE
Pigweeds		Up to 10% ¹	All Soil	Asparagus,
Palmer Amaranth	Amaranthus palmeri	<u> </u>	Types ²	Garlic, Hops
Redroot	Amaranthus retroflexus		• •	6 oz/A
Smooth	Amaranthus hybridus			
Spiny Amaranth	Amaranthus spinosus			
Tumble	Amaranthus albus			Sugarcane
Prickly Lettuce (China Lettuce)	Lactuca serriola			6 to 8 oz./A
Prickly Sida (Teaweed)	Sida spinosa			
Puncturevine	Tribulus terrestris	· .	ı	
Purslane				Bushberries
Common	Portulaca oleracea			Grapes, Nut
Horse	Trianthema portulacastrum	<u>" </u>		Trees
Radish, Wild	Raphanus raphanistrum			(including
Ragweed, Common	Ambrosia artemisiifolia			Pistachio),
Redmaids	Calandrinia ciliata var menziesii.			Pome Fruit, Stone Fruit.
Redweed	Melochia corchorifolia	· -		and Non-
Shepherd's-purse	Capsella bursa-pastoris		•	Bearing Frui
Smellmelon	Cucumis melo			Trees 6 to 12 oz/A ² To Maintain Bare Ground on Non-Crop
Sowthistle, Annual ³	Sonchus oleraceus			
Spotted Spurge	Euphorbia maculata			
Spurred Anoda	Anoda cristata			
Thistle, Russian	Salsola iberica			
Tropic Croton	Croton glandulosus			
Venice Mallow	Hibiscus trionum			Areas of
Waterhemps				Farms,
Common	Amaranthus rudis			Orchards &
Tall	Amaranthus tuberculatus			Vineyards 6 to 12 oz/A.
Wild Poinsettia	Euphorbia heterophylla			6 to 12 02/A.
White Cockle	Silene latifolia			
Wormwood, Biennial	Artemisia biennis		•	
Yellow Rocket	Barbarea vulgaris		*	
GRASS WEED SPECIES		-		
Barnyardgrass	Echinochloa crus-galli	.]		1
Bluegrass, Annual	Poa annua			
Crabgrass				
Large	Digitaria sanquinalis			
Smooth	Digitaria ischaemum			
Foxtails				
Bristly	Setaria verticillata			
Giant	Setaria faberi	·		
Green	Setaria viridis			
Yellow	Setaria glauca	.		
Goosegrass	Eleusine indica			[
Guineagrass	Panicum maximum			
Johnsongrass, Seedling	Sorghum halepense	- 1		
Lovegrass, California	Eragrostis diffusa			1
Panicum		¬		
Fall	Panicum dichotomiflorum			
Texas	Panicum texaum			
Ryegrass, Italian	Lolium multiflorum			
Signalgrass, Broadleaf	Brachiaria platyphylla			

Chateau WDG can be used on soils with greater than 10%; however, length of residual control may be shorter than on soils with lower

organic matter content.

A maximum CHATEAU WDG rate of 6 oz./A per application should be used on any soil that has a sand plus gravel content over 80% if bushes, trees or vines are under 3 years of age.
³Except CA

DIRECTIONS FOR USE ON SUGARCANE

RESTRICTIONS AND LIMITATIONS

- Do not apply more than 8 oz. of CHATEAU WDG per acre per application.
- Do not apply more than 12 oz. of CHATEAU WDG per acre during a single growing season.
- · Do not apply within 90 days of harvest.

TIMING TO SUGARCANE

CHATEAU WDG may be applied from 2 weeks prior to planting to before the sugarcane emerges, post directed or at layby. Select the proper CHATEAU WDG rate from Table 10 according to anticipated weed spectrum and soil organic matter content for preemergence applications. Select CHATEAU WDG rate from Table 11 according to emerged weed spectrum and weed heights for post-directed and layby applications.

TIMING TO WEEDS

Burndown - Preemergence to Sugarcane, Postemergence to Weeds

CHATEAU WDG may be used for preemergence control, and to assist in postemergence burndown, of many annual broadleaf weeds in sugarcane. For control of emerged weeds, choose the most appropriate tank mix partner from Table 12. Apply CHATEAU WDG before the crop emerges. To ensure thorough coverage, use a minimum of 15 gals. of spray solution per acre. All CHATEAU WDG tank mixes applied to assist in the control of emerged weeds must be applied with crop oil concentrate or methylated seed oil at 1 qt./A or a non-ionic surfactant at 0.25% v/v. Some tank mix products, such as ROUNDUP Original Max (glyphosate), may be formulated with a suitable adjuvant and do not require additional adjuvant.

Preemergence - Preemergence to Sugarcane, Preemergence to Weeds

CHATEAU WDG may be used for preemergence control of many annual broadleaf and grassy weeds in sugarcane. Select rate based on anticipated weed spectrum and soil organic matter content from Table 10. Apply CHATEAU WDG before the crop emerges.

Post-Directed - Postemergence to Sugarcane, Postemergence to Weeds

Post-directed applications should only be made to upright sugarcane varieties after the sugarcane has exceeded 24 inches in height and has begun to joint. Post-directed applications should not be made to "PINEAPPLE" varieties. Post-directed applications to "PINEAPPLE" varieties or to upright varieties that have not exceeded 24 inches in height and have not begun to joint, may result in unacceptable crop injury. To ensure thorough coverage, use a minimum of 15 gals. of spray solution per acre. Post-directed applications of CHATEAU WDG must include a crop oil concentrate or methylated seed oil at 1 qt./A or a non-ionic surfactant at 0.25% v/v. Select the proper CHATEAU WDG rate based on weed spectrum and weed height from Table 10.

Layby – Postemergence to Sugarcane, Postemergence to Weeds

Layby applications can be made to upright and "PINEAPPLE" varieties after the sugarcane has exceeded 30 inches in height and the spray solution will not contact foliage above 6 inches from the base of the sugarcane. To ensure thorough coverage, use a minimum of 15 gals. of spray solution per acre. Layby applications of CHATEAU WDG must be applied with crop oil concentrate or methylated seed oil at 1 qt./A or a non-ionic surfactant at 0.25% v/v. Select the proper CHATEAU WDG rate based on weed spectrum and weed height from Table 11.

Table 11. Broadleaf Weeds Controlled by Post-Directed or Layby Application of CHATEAU WDG in Sugarcane

BROADLEAF WEED SPECIES		WEED HEIGI	WEED HEIGHT (inches)	
COMMON NAME	SCIENTIFIC NAME	3 oz./A	4 oz./A	
Bindweed, Field ¹	Convolvulus arvensis	4	8	
Carpetweed	Mollugo verticillata	4	4	
Cocklebur, Common	Xanthium strumarium	4	4	
Florida Beggarweed	Desmodium tortuosum	2	2	
Hemp Sesbania	Sesbania exaltata	6	8	
Jimsonweed	Datura stramonium	4	4	
Lambsquarters, Common	Chenopodium album	. 4	4	
Morningglories				
Entireleaf	Ipomoea hederacea var. integriuscula	-	4	
lvyleaf	Ipomoea hederacea	4	4	
Pitted	Ipomoea lacunosa	4	6	
Red	Ipomoea coccinea	-	4	
Tall	Ipomoea purpurea	2	4	
Mustard, Wild	Brassica kaber	6	6	
Pigweeds		 		
Palmer Amaranth	Amaranthus palmeri	4	6	
Redroot	Amaranthus retroflexus	4	6	
Smooth	Amaranthus hybridus	4	6	
Plaintain, Broadleaf	Plantago major	6	6	
Prickly Sida	Sida spinosa	4	6	
Purslanes		 		
Common	Portulaca oleracea	2	4	
Rock	Calandrinia spp.	-	2	
Ragweeds		 	 	
Common	Ambrosia artemisiifolia	2	2	
Giant	Ambrosia trifida	4	4	
Rice Flatsedge	Cyperus iria	2	4	
Sicklepod	Senna obtusifolia	4	4	
Smartweeds				
Ladysthumb	Polygonum persicaria	4	4	
Pale	Polygonum lapathifolium	4	4	
Pennsylvania	Polygonum pensylvanicum	4	4	
Spotted Spurge	Euphorbia maculata	4	4	
Velvetleaf	Abutilon theophrasti	4	6	
Venice Mallow	Hibiscus trionum	2	2	
Waterhemps		 	_	
Common	Amaranthus rudis	2	2	
Tall	Amaranthus tuberculatus	2	2	

Tall Amaranthus tuberculatus 2 2

CHATEAU WDG, tank mixes will only control the above ground portion of field bindweed. Repeated applications will be needed to control regrowth.

TANK MIXES

CHATEAU WDG may be tank mixed with the herbicides listed in Table 12 for additional weed control in burndown, preemergence, post-directed and layby applications. Refer to tank mix partner's label for adjuvant recommendations.

Table 12. Tank Mixes with CHATEAU WDG for Post-Directed or Layby Use in Sugarcane

TANK MIX PARTNER ¹	TARGET WEEDS	BURNDOWN	POST- DIRECTED ²	LAYBY
2,4-D amine	Annual and Perennial Broadleaf Weeds	Х		
atrazine	Pigweeds Cocklebur	X	Х	Х
Asulox ^{®3}	Annual Grasses		Х	X
Evik ^{®4}	Annual Grasses		Х	Х
glyphosate ⁵	Annual and Perennial Weeds	Х		X
metribuzin ⁶	Broadleaf Panicum Goosegrass		Х	Х
Sempra [®]	Purple Nutsedge Yellow Nutsedge	Х	Х	X
Weedmaster [®]	Annual and Perennial Broadleaf Weeds	X		

Refer to tank mix product labels for specific recommendations for control of emerged weeds present not listed in Table 11.

⁶ Refer to metribuzin label for restrictions based on soil type.

ADDITIONAL PREEMERGENCE BROADLEAF CONTROL

CHATEAU WDG can be tank mixed with atrazine or diuron for additional preemergence broadleaf control.

ADDITIONAL PREEMERGENCE GRASS CONTROL

CHATEAU WDG can be tank mixed with PROWL® (or other pendimethalin products) for additional preemergence grass control provided sugarcane has not emerged.

DIRECTIONS FOR USE ON SWEET POTATO

[For Use in the States of Arizona, California and Hawaii Only]

RESTRICTIONS AND LIMITATIONS

- Do not apply more than 3 oz. of CHATEAU WDG per acre during a single growing season.
- Do not apply postemergence to sweet potatoes.
- Do not use greenhouse grown transplants.
- Do not use transplants harvested more than 2 days prior to transplanting.
- Do not use on any sweet potato variety other than "BEAUREGARD", unless user has tested CHATEAU WDG on other variety and has found crop tolerance to be acceptable.
- Do not apply as a part of any tank mix, except with labeled rates of COMMAND, if tank mix is applied prior to transplanting.

TIMING TO SWEET POTATOES

CHATEAU WDG must be applied prior to transplanting sweet potatoes.

TIMING TO WEEDS

Preemergence To Weeds

Apply CHATEAU WDG to soil prior to transplanting sweet potato slips for the preemergence control of the weeds listed in Table 1.

² Post-directed applications should only be made to upright sugarcane varieties after the sugarcane has exceeded 24 inches in height. Post-directed applications should not be made to "PINEAPPLE" varieties. Post-directed applications to "PINEAPPLE" varieties or to upright varieties that have not exceeded 24 inches in height may result in unacceptable crop injury.

³Apply to sugarcane at least 24 inches tall.

⁴Apply before weeds are greater than 6 inches tall.

⁵ Glyphosate applications must be made with a hooded sprayer. Sugarcane must be at least 3 ft. tall. Contact with the sugarcane foliage by either the spray mixture or the treated weed foliage will result in sugarcane injury.

DIRECTIONS FOR USE ON BUSHBERRIES, GRAPE, NUT TREES (INCLUDING PISTACHIO), POME FRUIT, STONE FRUIT AND NON-BEARING FRUIT TREES

RESTRICTIONS AND LIMITATIONS

- Do not apply more than 12 oz. of CHATEAU WDG per acre during a single application.
- Do not apply more than 24 oz. of CHATEAU WDG per acre during a 12 month period, except Bushberries;
 for Bushberries do not apply more than 12 oz of CHATEAU WDG per acre during a 12 month period.
- Do not make a sequential application within 30 days of the first application, except nut trees, do not make a sequential application within 60 days of the first application.
- A maximum CHATEAU WDG rate of 6 oz./A per application should be used on any soil that has a sand plus
 gravel content over 80% if bushes, trees or vines are less than 3 years of age. (Two applications of
 6 oz/A in a 12 month period can still be made as long as there have been 60 days between applications).
- Do not apply to farm alleys or roads where traffic may result in treated dust settling onto crops or other desirable vegetation.
- Do not apply within 300 yards of non-dormant pears.
- Raise mower height during all mowing to reduce dust. Dust created by mowing can drift onto desirable vegetation resulting in injury.
- Do not mow treated areas between bud break and final harvest. Dust created by mowing may drift onto desirable vegetation resulting in injury.
- Follow the most restrictive label limitations and precautions of the tank mix product(s) being used.
- Avoid direct or indirect spray contact to foliage and green bark (non-barked trunk and non-barked vines with the exception of undesirable suckers).

For bushberries, grape, nut trees (including pistachio) and non-bearing fruit trees, CHATEAU WDG should be applied as a uniform broadcast application to the orchard or vineyard floor or as a uniform band directed at the base of the bush, trunk, or vine. For pome fruit and stone fruit, CHATEAU WDG can only be applied as a uniform band directed at the base of the trunk prior to "pink bud" in apples and "bud break" in stone fruit and pear. The preferred application timing for CHATEAU WDG is in the fall to maximize the potential for rainfall to activate and set the herbicide. Do not apply over the top of crop or allow spray to come in contact with crop as a result of application or drift.

Preemergence Application

Apply 6 to 12 oz. (0.188 to 0.38 lb. ai/A) of CHATEAU WDG per broadcast acre as a preemergence application. Preemergence (to weed emergence) applications of CHATEAU WDG should be made to a weed-free soil surface. Preemergence applications of CHATEAU WDG must be completed prior to weed emergence. Moisture is necessary to activate CHATEAU WDG on soil for residual weed control. Dry weather following application of CHATEAU WDG may reduce effectiveness. However, when adequate moisture is received after dry conditions, CHATEAU WDG will control susceptible germinating weeds.

Postemergence Application

Apply 6 to 12 oz (0.188 to 0.38 lb ai/A) of CHATEAU WDG Herbicide per broadcast acre plus an adjuvant (0.25% v/v non-ionic surfactant or 1 qt/A crop oil concentrate). The addition of an adjuvant enhances CHATEAU WDG Herbicide activity on emerged weeds. Thorough spray coverage is necessary to maximize the postemergence activity of CHATEAU WDG Herbicide.

Refer to Table 10 for weeds controlled by the residual activity of CHATEAU WDG should be tank mixed with a labeled burndown herbicide for control of the emerged weeds listed in Table 13. Refer to tank mix partner's label for additional weed species and increased weed heights claimed. Refer to tank mix partner's label for additional restrictions, including minimum carrier volume and crops in which tank mix partner may be used. Burndown tank mix partners include glyphosate, paraquat, 2,4-D and RELY®. Tank mixes with glyphosate or 2,4-D containing products are not recommended during the period after bloom through final harvest to ensure crop safety from drift.

Residual weed control will be reduced if vegetation prevents the CHATEAU WDG from reaching the soil surface. If vegetation is heavy, it is recommended to use a burndown herbicide with CHATEAU WDG and make a sequential CHATEAU WDG application prior to the emergence of new weeds.

Carrier Volume and Spray Pressure

To ensure thorough coverage in burndown applications, use a minimum of 15 gallons of spray solution per acre. Use higher gallonage if dense vegetation or heavy crop residue is present.

Nozzle selection should meet manufacturer's gallonage and pressure recommendations.

Banded Application

Rates listed in Table 13 refer to a broadcast application covering the entire acre. When making a banded application, the rate must be reduced according to the following formula:

Amount Needed per Acre for	 Band Width in inches		Rate per Broadcast
Banded Application	 Row Width in inches	^	Acre

USE PRECAUTIONS FOR BUSHBERRIES

Bushberries: Aronia Berry, Black Currant, Blueberry (Highbush, Rabbit-eye and Lowbush), Buffalo Currant, Chilean Guava, Cranberry (Highbush), Elderberry, European Barberry, Gooseberry, Honeysuckle (edible), Huckleberry, Jostaberry, Juneberry, Lingonberry, Native Currant, Red Currant, Salal and Sea Buckthorn

- Do not use in the states of Oregon or Washington except in the following counties:
 Oregon: Benton, Clackamas, Clatsop, Columbia, Coos, Curry, Douglas, Jackson, Josephine, Lane, Lincoln, Linn, Marion, Multnomah, Polk, Tillamook, Umatilla, Yamhill and Washington
 Washington: Benton, Clallam, Clark, Cowlitz, Franklin, Grant, Grays Harbor, King, Jefferson, Kitsap, Lewis, Pacific, Pierce, Skagit, Snohomish, Thurston, Wahkiakum, Walla Walla and Whatcom
- Do not apply to bushberries established less than 2 years unless they are protected from spray contact by non-porous wrap, grow tubes or waxed containers..
- · Do not apply within 7 days of harvest

USE PRECAUTIONS FOR GRAPES

- · Do not apply within 60 days of harvest.
- Do not apply to grapes established less than 2 years unless they are trellised at least 3 ft. from the soil surface or are protected from spray contact by non-porous wrap, grow tubes or waxed containers.
- Do not apply to grapes that are not trellised or staked unless they are free standing.
- Avoid direct or indirect spray contact to foliage and green bark (non-barked vines, with the exception of undesirable suckers).
- New plantings of "own-rooted varieties", such as Concord, should be planted so that all roots are a minimum 8
 inches below the soil surface to be treated. In some situations, this may require hilling soil around newly planted
 vines so that the settled depth of the hill will be 4 to 5 inches above the vineyard floor.

Juice, Raisin and Wine Grapes

Do not apply during the period after bud break through final harvest, unless using shielded application equipment
and applicator can ensure spray drift will not come in contact with crop fruit or foliage. Shielded applications
during this time period should not be made with glyphosate or products containing glyphosate.

Table Grapes

- CHATEAU WDG may be applied during the period following final harvest up to bud break.
- Do not apply after bud break.

USE PRECAUTIONS FOR NUT TREES (INCLUDING PISTACHIO). POME FRUIT AND STONE FRUIT

Nut Trees: Almond, Beechnut Betelnut, Black Walnut, Brazil Nut, Butternut, Cashew, Chestnut, Chinquapin, Coconut, English Walnut, Filbert (Hazelnut), Ginkgo, Heartnut, Hickory Nut, Macadamia Nut, Oak, Pecan, Pili Nut, Pine Nut, Pistachio and Tropical Almond

Pome Fruit: Apple, Crabapple, Loquat, Mayhaw, Pear, Pear (oriental) and Quince

Stone Fruit: Apricot, Cherries (Sweet and Tart), Nectarine, Peach, Plum (Chickasaw, Damson, Japanese), Plumcot and Prune.

- California only: For almonds and stone fruit in the counties of Merced, San Joaquin and Stanislaus, follow supplemental labeling provided by Valent U.S.A. Corporation.
- For pome fruit and stone fruit, Chateau WDG Herbicide can only be applied as a uniform band directed at the base of the trunk prior to silver tip in apples and bud break in stone fruit.
- Do not apply to pears in the states of Oregon or Washington.
- For pome fruit and stone fruit do not apply to row middles (area between berms)
- For nut trees (including pistachio), apply after bud break through final harvest using shielded application equipment if the applicator can ensure the spray drift will not come into contact with non-target vegetation, crop fruit and/or foliage. Shielded application equipment is not required if the following application parameters are followed:
 - Application pressure (at boom) < 30 PSI.
 - Application speed < 5 MPH.
 - Applicator can ensure the spray drift will not come into contact with non-target vegetation, crop fruit and/or foliage.
- Do not apply within 60 days prior to harvest.
- Do not apply to trees established less than one year, unless protected from spray contact by non-porous wraps, grow tubes, paint or waxed containers.
- Do not use in the states of Oregon or Washington except in the following counties unless the additional restrictions listed below are followed:

Oregon: Benton, Clackamas, Clatsop, Columbia, Coos, Curry, Douglas, Jackson, Josephine, Lane, Lincoln, Linn, Marion, Morrow, Multnomah, Polk, Tillamook, Umatilla, Yamhill and Washington **Washington:** Clallam, Cowlitz, Grays Harbor, King, Jefferson, Kitsap, Lewis, Pacific, Pierce, Skagit, Snohomish, Thurston, Wahkiakum and Whatcom

- For apples east of the Cascade Mountains in Washington (counties not listed above), follow the restrictions above plus:
 - Apply between final harvest and January 1.
 - Apply only to apple blocks with an established (2 years or older) permanent cover crop that covers a minimum of 60% of the surface area in the block.
 - o Application must be incorporated with a minimum of one half inch of water within 48 hours after application.
 - o Do not apply to powdery soils or soils susceptible to wind displacement.
 - o Apply only to orchard berms.
 - Do not mow the treated berm areas of the orchard



Non-Bearing Avocado, Fig, Grapefruit, Lemon, Olive, Orange, Pomegranate and Tangerine

- Do not apply more than 12 oz of CHATEAU WDG per acre during a single application.
- Do not apply more than 24 oz of CHATEAU WDG per acre during a 12 month period.
- Do not harvest fruit from treated trees within one year of application.
- Do not apply to trees established less than one year, unless protected from spray contact by non-porous wraps, grow tubes or waxed containers.
- Do not apply during the period after flowering through leaf drop, unless using shielded application equipment and the applicator can ensure spray drift will not come in contact with the crop foliage.

Table 13. Weeds Controlled by Postemergence Activity of CHATEAU WDG Tank mixes

COMMON NAME	SCIENTIFIC NAME	WEED HEIGHT/LENGTH (inches)	CHATEAU WDG RATE
Bindweed, Field ¹	Convolvulus arvensis	8	6 to 12 oz./A
Carpetweed	Mollugo verticillata	4	
Chickweeds			
Common	Stellaria media	4	
Mouseear	Cerastium vulgatum	4	
Cocklebur, Common	Xanthium strumarium	4	
Eveningprimrose, Cutleaf ²	Oenothera laciniata	12	
Filaree			
Broadleaf	Erodium botrys	4	
Redstem	Erodium cicutarium	4	
Florida Beggarweed	Desmodium tortuosum	2	
Hemp Sesbania	Sesbania exaltata	8	
Jimsonweed	Datura stramonium	4	
Lambsquarters, Common	Chenopodium album	4	
Morningglories			
Entireleaf	Ipomoea hederacea var. integriuscula	4	
lvyleaf	Ipomoea hederacea	4	
Pitted	Ipomoea lacunosa	6	
Red/Scarlet	Ipomoea coccinea	4	
Tall	Ipomoea purpurea		
Mustard, Wild	Brassica kaber	6	
Pigweeds			
Palmer Amaranth	Amaranthus palmeri	6	
Redroot	Amaranthus retroflexus	6	
Smooth	Amaranthus hybridus	6	•
Plaintain, Broadleaf	Plantago major	6	
Prickly Sida (Teaweed)	Sida spinosa	6	
Purslanes			
Common	Portulaca oleracea	4	
Rock	Calandrinia spp.	2	
Ragweeds		 	
Common	Ambrosia artemisiifolia	2	•
Giant	Ambrosia trifida	4	
Rice Flatsedge	Cyperus iria	4	
Sicklepod	Senna obtusifolia	4	

¹ CHATEAU WDG will only provide control of the above ground portion of bindweed. Repeated applications will be needed to control regrowth.
² For acceptable control, cutleaf eveningprimrose should be 12 inches or less and in the rosette stage. Crop oil concentrate, at 1 pt./A, or non-ionic surfactant at 0.25% v/v, should be added to glyphosate tank mixes for cutleaf eveningprimrose control, including glyphosate formulations that contain a built-in adjuvant system.

Table 13. Weeds Controlled by Postemergence Activity of CHATEAU WDG Tank mixes (continued)

BROADLEAF WEED SPECIES					
COMMON NAME	SCIENTIFIC NAME	WEED HEIGHT/LENGTH (inches)	CHATEAU WDG RATE		
Smartweeds			6 to 12 oz./A		
Ladysthumb	Polygonum persicaria	4			
Pale	Polygonum lapathifolium	4			
Pennsylvania	Polygonum pensylvanicum	4			
Spotted Spurge	Euphorbia maculata	4	•		
Velvetleaf	Abutilon theophrasti	4			
Venice Mallow	Hibiscus trionum	4			
Waterhemps			•		
Common	Amaranthus rudis	2			
Tall	Amaranthus tuberculatus	2			

ADDITIONAL RESIDUAL WEED CONTROL

CHATEAU WDG maybe tank mixed with oryzalin (SURFLAN®), simazine or diuron for additional residual weed control. Always read and follow label use directions for all products being used.

DIRECTIONS FOR USE TO MAINTAIN BARE GROUND ON NON-CROP AREAS OF FARMS, ORCHARDS AND VINEYARDS

RESTRICTIONS AND LIMITATIONS

- Do not apply to farm alleys or roads where traffic may result in treated dust settling onto crops or other desirable vegetation.
- Do not apply to ditch banks.

CHATEAU WDG, when used as directed, can be used on farms, orchards and vineyards for non-selective vegetation control to maintain bare ground on non-crop areas that must be kept weed free. Follow all applicable directions as outlined above under "USE INFORMATION".

CHATEAU WDG offers residual and postemergence control of susceptible broadleaf and grass weeds as well as an additional mode of action to assist in the control of ALS (acetolactate synthase) resistant weeds. CHATEAU WDG can be tank mixed with the herbicides listed in Table 14 for increased residual or postemergence control. The length of residual control is dependent on the rate applied as well as on rainfall and temperature conditions. Length of residual control will decrease as temperature and precipitation increase. CHATEAU WDG rates of 6 to 12 oz./A are required to provide residual control of the weeds listed in Table 10.

PREEMERGENCE APPLICATION

Apply 6 to 12 oz. (0.188 to 0.38 lb. ai./A) of CHATEAU WDG per broadcast acre as a preemergence application. Preemergence (to weed emergence) applications of CHATEAU WDG should be made to a weed-free soil surface. Preemergence applications of CHATEAU WDG must be completed prior to weed emergence. Moisture is necessary to activate CHATEAU WDG on soil for residual weed control. Dry weather following application of CHATEAU WDG may reduce effectiveness. However, when adequate moisture is received after dry conditions, CHATEAU WDG will control susceptible germinating weeds.

POSTEMERGENCE APPLICATION

Apply 6 to 12 oz. (0.188 to 0.38 lb. ai./A) of CHATEAU WDG per broadcast acre plus an adjuvant (0.25% v/v non-ionic surfactant or 1 qt./A crop oil concentrate). The addition of an adjuvant enhances CHATEAU WDG activity on emerged weeds. Thorough spray coverage is necessary to maximize the postemergence activity of CHATEAU WDG. Emerged weeds are controlled postemergence with CHATEAU WDG, however, translocation of CHATEAU WDG within a weed is limited, and control is affected by spray coverage and by the addition of an adjuvant. The most effective postemergence weed control with CHATEAU WDG occurs when applied in combination with a surfactant to weeds less than 2 inches in height. A tank mix partner should be used in combination with CHATEAU WDG for the postemergence control of weeds larger than 2 inches. Recommended tank mix partners are listed in Table 14.



IMPORTANT: Completely read and follow the label of any potential tank mix partner with CHATEAU WDG. When using tank mixtures, use conditions must be in accordance with the most restrictive of the label limitations and precautions on either herbicide label.

Table 14. Tank Mix Combinations to Maintain Bare Ground on Non-Crop Areas

glyphosate	2,4-D	Rely	paraquat

STORAGE AND DISPOSAL

Do not contaminate water, food or feed by storage, disposal or cleaning of equipment.

PESTICIDE STORAGE

Keep pesticide in original container.

Store in a cool, dry, secure place.

Do not put formulation or dilute spray solution into food or drink containers.

Do not contaminate food or foodstuffs.

Do not store or transport near feed or food.

Not for use or storage in or around the home.

For help with any spill, leak, fire or exposure involving this material, call day or night (800) 892-0099.

PESTICIDE DISPOSAL

Wastes resulting from the use of this product may be disposed of on site or at an approved waste disposal facility.

CONTAINER HANDLING

Nonrefillable container. Do not reuse or refill this container. Offer for recycling, if available. Clean container promptly after emptying. Triple rinse as follows: Empty the remaining contents into application equipment or a mix tank and drain for 10 seconds after the flow begins to drip. Fill the container 1/4 full with water and recap. Shake for 10 seconds. Pour rinsate into application equipment or a mix tank or store rinsate for later use or disposal. Drain for 10 seconds after the flow begins to drip. Repeat this procedure two more times.

Copyright© 2011 by Valent U.S.A. Corporation

Chateau, Cobra, Phoenix and Select Max are trademark and registered trademarks of Valent U.S.A. Corporation Valent Tank Cleaner is a product of Valent U.S.A. Corporation

Basis, Classic, Express, Lorox and Resolve are trademarks and registered trademarks of E.I. du Pont de Nemours and Company

Aim and Command are a trademark and registered trademark of FMC Corporation

Asulox is a registered trademark of UPI-USA Corp Protection

Axiom, Domain and Rely are registered trademarks of Bayer

Banvel, Pursuit, Raptor, Scepter, Squadron, Steel and Weedmaster are registered trademarks of BASF

Boundary, Dual Magnum, Dual II Magnum and Evik are registered trademarks of Syngenta

FirstRate, Hornet, Python, Sonalan and Surpass are registered trademarks of Dow AgroSciences LLC

Frontier, Outlook and Prowl are registered trademarks of BASF Ag

Harness, IntRRo, Lasso, Micro Tech, Roundup, Roundup Ready, Roundup Original, Roundup Power Max and Sempra are registered trademarks of Monsanto Co.

Surflan is a registered trademark of United Phosphorus, Inc.

Manufactured for: **Valent U.S.A. Corporation** P.O. Box 8025 Walnut Creek, CA 94596-8025 www.valent.com Made in U.S.A.

EPA Reg. No. 59639-119 EPA Est. 059639.00119.20110603.CHAWDG.r.AMENDswap 20110301/20110526





CHATEAU® WDG Herbicide

EPA Reg. No. 59639-119

PREEMERGENCE APPLICATION IN PEANUTS (NORTH CAROLINA, OKLAHOMA AND VIRGINIA ONLY)

This supplemental label expires on June 30, 2014 and must not be used or distributed after this date.

PRECAUTIONARY STATEMENTS HAZARDS TO HUMANS & DOMESTIC ANIMALS CAUTION

ENVIRONMENTAL HAZARDS:

This product is toxic to non-target plants and aquatic invertebrates. Do not apply directly to water, to areas where surface water is present or to intertidal areas below the mean high water mark. Drift or runoff may be hazardous to non-target plants and aquatic organisms in neighboring areas. Do not apply where runoff is likely to occur. Do not apply when weather conditions favor drift from treated areas. Do not contaminate water when disposing of equipment washwaters.

This pesticide is toxic to plants and should be used strictly in accordance with the drift and run-off precautions on this label in order to minimize off-site exposures.

Under some conditions this product may have a potential to run-off to surface water or adjacent land. Where possible, use methods which reduce soil erosion, such as no till, limited till and contour plowing; these methods also reduce pesticide run-off. Use of vegetation filter strips along rivers, creeks, streams, wetlands or on the downhill side of fields where run-off could occur will minimize water run-off and is recommended.

DIRECTIONS FOR USE

It is a violation of Federal Law to use this product in a manner inconsistent with its labeling.

READ ENTIRE LABEL. USE STRICTLY IN ACCORDANCE WITH PRECAUTIONARY STATEMENTS AND DIRECTIONS, AND WITH APPLICABLE STATE AND FEDERAL REGULATIONS.

PREEMERGENCE APPLICATION IN PEANUTS IN THE STATES OF NORTH CAROLINA, OKLAHOMA, AND VIRGINIA

CHATEAU WDG, at 3 oz. per acre, can be applied within 2 days of planting to control common ragweed, tropic croton and entireleaf, ivyleaf and tall/scarlet morningglories.

Cool temperatures near emergence (2 consecutive nighttime lows in the 50's F) in combination with heavy rainfall may result in severe crop injury. CHATEAU WDG, at 3 oz./A, should only be used in these states when other alternatives are not available for adequate control of the weeds listed above and the user acknowledges the risks associated with this use rate under the adverse environmental conditions listed above.

THIS LABELING MUST BE IN THE POSSESSION OF THE USER AT THE TIME OF APPLICATION. PLEASE REFER TO CONTAINER LABEL FOR ADDITIONAL PRECAUTIONARY STATEMENTS. FOLLOW ALL APPLICATION DIRECTIONS, RESTRICTIONS, AND PRECAUTIONS ON THE EPA REGISTERED LABEL.

ACCEPTED
JUN 13 2011

Under the Federal Insecticide, Fungicide, and Rodenticide Act, as amended, for the posticide registered under FPA Reg. No 59629-119

PLEASE CONTACT VALENT U.S.A. CORPORATION AT 1-800-6-VALENT (682-5368) TO DETERMINE IF THIS USE IS REGISTERED IN YOUR STATE.

Copyright © 2004 by Valent U.S.A. Corporation Manufactured for: Valent U.S.A. Corporation P. O. Box 8025 Walnut Creek, CA 94596-8025 www.valent.com Made in U.S.A.

Supplemental Label



CHATEAU® WDG HERBICIDE

EPA Reg. No. 59639-119 (For Use in Arizona. California and Hawaii Only)

CHATEAU® WDG HERBICIDE FALLOWBED USE ON TRANSPLANTED MELON, PEPPER AND TOMATO BEDS.

This supplemental label expires on June 30, 2014 and must not be used or distributed after this date.

DIRECTIONS FOR USE

It is a violation of Federal law to use this product in a manner inconsistent with its labeling.

THIS LABELING MUST BE IN THE POSSESSION OF THE USER AT THE TIME OF APPLICATION. READ THE LABEL AFFIXED TO THE CONTAINER FOR CHATEAU WDG HERBICIDE BEFORE APPLYING. USE OF CHATEAU WDG ACCORDING TO THIS LABELING IS SUBJECT TO THE USE PRECAUTIONS AND LIMITATIONS IMPOSED BY THE LABEL AFFIXED TO THE CONTAINER FOR CHATEAU WDG HERBICIDE.

RESTRICTIONS AND LIMITATIONS

- Do not apply more than 4 oz of Chateau WDG Herbicide per acre during a single application.
- Do not apply more than 4 oz of *Chateau* WDG Herbicide per acre during a single growing season.

Many weather related factors, including high wind or heavy rains or cool conditions at or near crop transplanting, may result in crop injury in fields treated with *Chateau* WDG Herbicide. On occasion this has resulted in a delay in maturity. User should assume these risks before using *Chateau* WDG Herbicide.

TIMING TO CROP

CHATEAU WDG HERBICIDE FALLOWBED USE PRIOR TO TRANSPLANTING

CHATEAU WDG HERBICIDE RATES	ADJUVANT	GPA	TRANSPLANTING INTERVAL
4 oz/A	Required by burndown tank mix partner	Ground – 20 to 40	2 Months

Application Method: Apply with a burndown herbicide labeled for the control of emerged weeds. *Chateau* WDG Herbicide, when used alone, will not provide satisfactory control of emerged weeds.

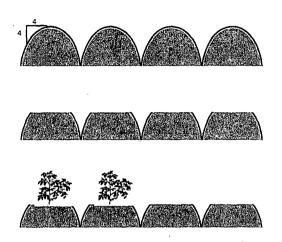
ACCEPTED

JUN 13 2011

Under the Federal Insecticide, Fungicide, and Rodenticide Act, as amended, for the pesticide registered under

USE RESTRICTIONS FOR CHATEAU WDG HERBICIDE FOR PREEMERGENCE FALLOWBED WEED CONTROL PRIOR TO TRANSPLANTING

- 1. Always read and follow all label directions when using any pesticide alone or in tank mix combinations.
- 2. The top 4 inches of the bed, from a horizonal and vertical perspective, where the crop will be transplanted, must be removed prior to transplanting.
- 3. Use only healthy transplants. Do use direct seeded crops.



Beds are formed and *Chateau* WDG Herbicide is applied with a burndown herbicide.

A minimum of 2 months after Chateau WDG Herbicide application, the tops of the beds are removed and the soil from the tops of the beds is placed in the area between the beds.

Crops are transplanted into beds.

- 4. This use pattern makes no claim for in-season weed control after the beds have been disturbed.
- 5. Do not apply when weather conditions favor spray drift.

PLEASE CONTACT VALENT U.S.A. CORPORATION AT 800-6-VALENT (682-5368) TO DETERMINE IF THIS USE IS REGISTERED IN YOUR STATE.

Copyright © 2010 by Valent U.S.A. Corporation

Chateau is a registered trademark of Valent U.S.A. Corporation

Manufactured for: Valent U.S.A. Corporation P.O. Box 8025 Walnut Creek, CA 94596-8025 www.valent.com

Made in U.S.A.

Supplemental Label



CHATEAU® WDG HERBICIDE

EPA Reg. No. 59639-119

CHATEAU® WDG HERBICIDE USE IN ONION (DRY BULB) WITH CHEMIGATION

This supplemental label expires on June 30, 2014 and must not be used or distributed after this date.

DIRECTIONS FOR USE

It is a violation of Federal law to use this product in a manner inconsistent with its labeling.

THIS LABELING MUST BE IN THE POSSESSION OF THE USER AT THE TIME OF APPLICATION. READ THE LABEL AFFIXED TO THE CONTAINER FOR CHATEAU WDG HERBICIDE BEFORE APPLYING. USE OF CHATEAU WDG HERBICIDE ACCORDING TO THIS LABELING IS SUBJECT TO THE USE PRECAUTIONS AND LIMITATIONS IMPOSED BY THE LABEL AFFIXED TO THE CONTAINER FOR CHATEAU WDG HERBICIDE.

RESTRICTIONS AND LIMITATIONS

- Do not apply more than 2 oz of Chateau WDG Herbicide per acre during a single application.
- Do not apply more than 3 oz of Chateau WDG Herbicide per acre during a single growing season.
- Do not make sequential application within 14 days of the first application.
- Do not apply more than 1 oz of Chateau WDG Herbicide per season on soils that contain greater than 90% sand plus gravel.
- Do not apply as part of a tank mix, other than with Prowl[®] H₂O Herbicide, or unacceptable injury may result.
 Other formulations of pendimethalin should not be tank mixed with Chateau WDG Herbicide for use in onions.
- Do not apply with any type of adjuvant.
- Do not apply within 45 days of harvest.

Use of *Chateau* WDG Herbicide may result in necrotic spotting of onion leaves that come in contact with the spray. User should assume this potential crop response before using *Chateau* WDG Herbicide.

Microrate Application

Sequential applications of *Chateau* WDG Herbicide may be applied to onions (dry bulb), between the 2-leaf and 6-leaf stage, at rates of 0.5 to 1 oz/A, on a 7 day interval.

TIMING TO ONIONS (dry bulb)

Apply Chateau WDG Herbicide to transplanted onions (dry bulb) between the 2-leaf and 6-leaf stage and on direct seed onions (dry bulb) between the 3-leaf and 6-leaf stage.

TIMING TO WEEDS

Preemergence - Emerged Onions (dry bulb), Preemergence To Weeds

Apply Chateau WDG Herbicide to weed free onions (dry bulb) for preemergence control of the weeds listed in Table A, Broadleaf Weeds Controlled by Residual Activity of Chateau WDG Herbicide

Read tank mix product label for rates and weeds controlled. Always read and follow label directions for all tank mix products before using. The most restrictive labeling of any tank mix product must be followed. Chateau WDG Herbicide, when applied according to label use directions, will control the weeds listed in Table A. This label makes no claims concerning control of other weed; species and the control of other weed; species are the contro

JUN 13 2011

Under the Federal Insecticide, Fungicide, and Rodenticide Act, as amounted, for the pesticide registered under EFA Reg. No 591039-116

CHEMIGATION

Chateau WDG Herbicide may be applied through sprinkler irrigation systems in onions (dry bulb). Follow all label recommendations for these crops regarding rates, timing of application, special instructions and precautions.

Apply this product only through center pivot systems. End guns must be turned off due to uneven application. Do not apply this product through any other type of irrigation system.

Crop injury, lack of efficacy or illegal pesticide residues in the crop can result from non-uniform distribution of treated water.

The system must be properly calibrated (with water only) to ensure that the amount of *Chateau* WDG Herbicide applied corresponds to the recommended rate.

Apply Chateau WDG Herbicide in 1/2 to 3/4 inches of water during the first sprinkler set. Allow time for all lines to flush the herbicide through all nozzles before turning off irrigation water. To ensure the lines are flushed and free of remaining herbicide, a dye indicator may be injected into the lines to mark the end of the application period. Once chemigation has begun, the run must be completed to ensure no product is left in the system.

If you have any questions about calibration, you should contact your State Extension Service Specialist, equipment manufacturers or other experts.

Special Precautions for Chemigation

- Do not connect an irrigation system (including greenhouse systems) used for pesticide application to a
 public water system unless the pesticide label-prescribed safety devices for public water systems are in
 place.
- A person knowledgeable of the chemigation system and responsible for its operation or under the supervision of the responsible person, shall shut the system down and make necessary adjustments should the need arise.
- 3. The system must be free of leaks and clogged nozzles.
- 4. The pesticide must be supplied continuously for the duration of the aqueous application. An uneven application may cause injury to the crop or poor weed control.
- 5. Agitation must be maintained in the nurse tank.
- 6. The sprinkler chemigation system must contain a functional check valve, vacuum relief valve and low pressure drain appropriately located on the irrigation pipeline to prevent water source contamination from backflow.
- The pesticide injection pipeline must contain a functional, automatic, quick closing check valve to prevent the flow of fluid back toward the injection pump.
- 8. The pesticide injection pipeline must contain a functional, normally closed, solenoid operated valve located on the intake side of the injection pump and connected to the system interlock to prevent fluid from being withdrawn from the supply tank when the irrigation system is either automatically or manually shut down.
- 9. The system must contain functional interlocking controls to automatically shut off the pesticide injection pump when the water pump motor stops, or in the case where there is no water pump, when the water pressure decreases to the point where pesticide distribution is adversely affected:
- 10. The irrigation line or water pump must include a functional pressure switch which will stop the water pump motor when the water pressure decreases to the point where pesticide distribution is adversely affected.
- 11. Systems must use a metering pump, such as a positive displacement injection pump (e.g., diaphragm pump), effectively designed and constructed of materials that are compatible with the pesticides and capable of being fitted with a system interlock.
- 12. Do not apply when wind speed favors drift beyond the area intended for treatment.

Chemigation Systems Connected to Public Water Systems

- 1. Public water system means a system for the provision to the public of piped water for human consumption, if such a system has at least 15 service connections or regularly serves an average of at least 25 individuals daily at least 60 days out of the year.
- 2. Chemigation systems connected to the public water system must contain a functional, reduced pressure zone, backflow preventer (RPZ) or the functional equivalent in the water supply line upstream from the point of pesticide introduction. As an option to the RPZ, the water from the public water system should be discharged into a reservoir tank prior to pesticide introduction. There shall be a complete physical break (air gap) between the outlet end of the fill pipe and the top overflow rim of the reservoir tank of at least twice the inside diameter of the fill pipe.
- 3. All chemigation systems connected to the public water system must also follow restrictions listed in the preceding section titled "Special Precautions for Chemigation".

2/20

Table A. Broadleaf Weeds Controlled by Residual Activity of CHATEAU WDG HERBICIDE

BROADLEAF WEED SPEC	IES			
Common Name	Scientific Name	Organic Matter	Soil Type	Chateau WDG Herbicide Rate
Carpetweed	Mollugo verticillata	Up to 5%	All Soil	2 oz/A
Chickweeds			Types	
Common	Stellaria media	1		
Mouseear	Cerastium vulgatum			
Dandelion	Taraxacum officinale	1		
Eclipta	Eclipta prostrata	1	Ì	
Eveningprimrose, Cutleaf	Oenothera laciniata	1		
Florida Pusley	Richardia scabra	1		
Henbit	Lamium amplexicaule	1		
Lambsquarters, Common	Chenopodium album]		
Little Mallow	Malva parviflora	1		
Marestail/Horseweed	Conyza canadensis			
Nightshades		1		
Black	Solanum nigrum	<u> </u>		
Eastern Black	Solanum ptycanthum	i		
Hairy	Solanum sarrachoides			
Pigweeds		1		
Redroot	Amaranthus retroflexus	1		
Smooth	Amaranthus hybridus	1		ı
Spiny Amaranth	Amaranthus spinosus	1		1
Tumble	Amaranthus albus			
Prickly Sida (Teaweed)	Sida spinosa	1		
Puncturevine	Tribulus terrestris	1		
Purslane, Common	Portulaca oleracea	1		
Radish, Wild	Raphanus raphanistrum	1		
Redmaids	Calandrinia ciliata var. menziessii			
Shepherd's-Purse	Capsella bursa-pastoris			
Smallflower Morningglory	Jacquemontia tamnifolia]		
Spotted Spurge	Euphorbia maculata	1		
Venice Mallow	Hibiscus trionum			

PLEASE CONTACT VALENT U.S.A. CORPORATION AT 800-6-VALENT (682-5368) TO DETERMINE IF THIS USE IS REGISTERED IN YOUR STATE.

Copyright © 2010 by Valent U.S.A. Corporation

Chateau is a registered trademark of Valent U.S.A. Corporation Prowl $\rm H_2O$ is a registered trademark of BASF

Manufactured for: Valent U.S.A. Corporation P.O. Box 8025 Walnut Creek, CA 94596-8025 www.valent.com

Made in U.S.A.

AC

Sugglemental Label



JUN 13 2011

CHATEAU® WDG HERBICIDE

Under the Federal Insecticide, Fungioide, and Rodenticide Act, as amended, for the pesticide EPA Reg. No. 59639-119

Res. No. 54 Addition, Maryland, Minnesota, Montana, Nebraska, Nevada, New Jersey, New Mexico, North Carolina, North Dakota, Oregon, South Dakota, Texas, Utah, Virginia, Washington, Washington DC and Wyoming)

This supplemental label expires on June 30, 2014 and must not be used or distributed after this date.

CHATEAU® WDG HERBICIDE USE IN POTATO WITH CHEMIGATION

DIRECTIONS FOR USE

It is a violation of Federal law to use this product in a manner inconsistent with its labeling.

THIS LABELING MUST BE IN THE POSSESSION OF THE USER AT THE TIME OF APPLICATION. READ THE LABEL AFFIXED TO THE CONTAINER FOR *CHATEAU* WDG HERBICIDE BEFORE APPLYING. USE OF *CHATEAU* WDG HERBICIDE ACCORDING TO THIS LABELING IS SUBJECT TO THE USE PRECAUTIONS AND LIMITATIONS IMPOSED BY THE LABEL AFFIXED TO THE CONTAINER FOR *CHATEAU* WDG HERBICIDE.

RESTRICTIONS AND LIMITATIONS

- Do not apply more than 1.5 oz of Chateau WDG Herbicide per acre during a single application.
- Do not apply more than 1.5 oz of Chateau WDG Herbicide per acre during a single growing season.
- Do not apply to Rill (furrow) irrigated potatoes.

Many weather related factors, including high wind, splashing or heavy rains or cool conditions at or near potato emergence, may result in potato injury in fields treated with *Chateau* WDG Herbicide. On occasion this has resulted in a delay in maturity. User should assume these risks before using *Chateau* WDG Herbicide.

TIMING TO POTATOES

Chateau WDG Herbicide may be applied to potatoes after hilling for the preemergence suppression of the weeds listed in Table A, Weeds Suppressed by Residual Activity of Chateau WDG Herbicide at 1.5 oz/A. Tank mix Chateau WDG Herbicide with other labeled herbicides for broad spectrum weed control. A minimum of 2 inches of settled soil must cover the vegetative portion of the potato plant at the time of Chateau WDG Herbicide application. Application to potatoes with less than 2 inches of soil covering the vegetative portion of the potato may result in crop injury. In areas with historically higher amounts of rainfall during the time of preemergence herbicide applications, such as the Red River Valley, Minnesota and North Dakota, the requirement for 2 inches of settled soil is critical to avoid crop injury. Mechanical incorporation of Chateau WDG Herbicide will result in decreased weed control and should be avoided. In areas with sprinkler irrigation, Chateau WDG Herbicide should be incorporated with 0.25 to 0.75 inches of irrigation, after application and before any sprouts are within 2 inches of the settled soil surface if a rainfall event has not yet occurred.

TIMING TO WEEDS

Preemergence - Soil Covered Potatoes, Preemergence to Weeds

Apply Chateau WDG Herbicide to soil covered potatoes for the preemergence suppression of the weeds listed in Table A. Harrowing, cultivation or corrigating after Chateau WDG Herbicide application will reduce weed control.

Read tank mix product label for rates and weeds controlled. Always read and follow label directions for all tank mix products before using. The most restrictive labeling of any tank mix product must be followed.

CHEMIGATION

Chateau WDG Herbicide may be applied through sprinkler irrigation systems in potatoes. Follow all label recommendations for this crop regarding rates, timing of application, special instructions and precautions.

Apply this product only through center pivot systems. End guns must be turned off due to uneven application. Do not apply this product through any other type of irrigation system.

Crop injury, lack of efficacy or illegal pesticide residues in the crop can result from non-uniform distribution of treated water.

The system must be properly calibrated (with water only) to ensure that the amount of *Chateau* WDG Herbicide applied corresponds to the recommended rate.

Apply Chateau WDG Herbicide in 1/2 to 3/4 inches of water during the first sprinkler set. Allow time for all lines to flush the herbicide through all nozzles before turning off irrigation water. To ensure the lines are flushed and free of remaining herbicide, a dye indicator may be injected into the lines to mark the end of the application period. Once chemigation has begun, the run must be completed to ensure no product is left in the system.

If you have any questions about calibration, you should contact your State Extension Service Specialist, equipment manufacturers or other experts.

Special Precautions for Chemigation

- Do not connect an irrigation system (including greenhouse systems) used for pesticide application to a public water system unless the pesticide label-prescribed safety devices for public water systems are in place.
- 2. A person knowledgeable of the chemigation system and responsible for its operation or under the supervision of the responsible person, shall shut the system down and make necessary adjustments should the need arise.
- 3. The system must be free of leaks and clogged nozzles.
- 4. The pesticide must be supplied continuously for the duration of the aqueous application. An uneven application may cause injury to the crop or poor weed control.
- 5. Agitation must be maintained in the nurse tank.
- The sprinkler chemigation system must contain a functional check valve, vacuum relief valve and low pressure
 drain appropriately located on the irrigation pipeline to prevent water source contamination from backflow.
- 7. The pesticide injection pipeline must contain a functional, automatic, quick closing check valve to prevent the flow of fluid back toward the injection pump.
- 8. The pesticide injection pipeline must contain a functional, normally closed, solenoid operated valve located on the intake side of the injection pump and connected to the system interlock to prevent fluid from being withdrawn from the supply tank when the irrigation system is either automatically or manually shut down.
- 9. The system must contain functional interlocking controls to automatically shut off the pesticide injection pump when the water pump motor stops, or in the case where there is no water pump, when the water pressure decreases to the point where pesticide distribution is adversely affected.
- 10. The irrigation line or water pump must include a functional pressure switch which will stop the water pump motor when the water pressure decreases to the point where pesticide distribution is adversely affected.
- 11. Systems must use a metering pump, such as a positive displacement injection pump (e.g., diaphragm pump), effectively designed and constructed of materials that are compatible with the pesticides and capable of being fitted with a system interlock.
- 12. Do not apply when wind speed favors drift beyond the area intended for treatment.

Chemigation Systems Connected to Public Water Systems

- 1. Public water system means a system for the provision to the public of piped water for human consumption, if such a system has at least 15 service connections or regularly serves an average of at least 25 individuals daily at least 60 days out of the year.
- 2. Chemigation systems connected to the public water system must contain a functional, reduced pressure zone, backflow preventer (RPZ) or the functional equivalent in the water supply line upstream from the point of pesticide introduction. As an option to the RPZ, the water from the public water system should be discharged into a reservoir tank prior to pesticide introduction. There shall be a complete physical break (air gap) between the outlet end of the fill pipe and the top overflow rim of the reservoir tank of at least twice the inside diameter of the fill pipe.
- All chemigation systems connected to the public water system must also follow restrictions listed in the preceding section titled "Special Precautions for Chemigation".

Table A. Weeds Suppressed by Residual Activity of Chateau WDG Herbicide at 1.5 oz/A

Table 1 in the case of the cas							
COMMON NAME	SCIENTIFIC NAME	ORGANIC MATTER	CHATEAU WDG HERBICIDE RATE				
Lambsquarters, Common	Chenopodium album	Up to 5%	1.5 oz/A				
Mustard, Wild	Brassica kaber						
Nightshades							
Black	Solanum nigrum						
Eastern Black	Solanum ptycanthum						
Hairy	Solanum sarrachoides						
Palmer Amaranth	Amaranthus palmeri						
Pigweeds							
Redroot	Amaranthus retroflexus						
Smooth	Amaranthus hybridus						
Spiny Amaranth	Amaranthus spinosus						
Tumble	Amaranthus albus						
Radish, Wild	Raphanus raphanistrum						

PLEASE CONTACT VALENT U.S.A. CORPORATION AT 800-6-VALENT (682-5368) TO DETERMINE IF THIS USE IS REGISTERED IN YOUR STATE.

Copyright © 2010 by Valent U.S.A. Corporation

Chateau is a registered trademark of Valent U.S.A. Corporation

Manufactured for: Valent U.S.A. Corporation P.O. Box 8025 Walnut Creek, CA 94596-8025 www.valent.com

Made in U.S.A.

Supplemental Label



ACCEPTED

JUN 13 2011

Under the Federal Insecticide,

Fungicide, and Rodenticide Act, es amended, for the pesticide

CHATEAU® WDG HERBICIDE

EPA Reg. No. 59639-119

For Use Only in Arizona, California, Colorado, Hawaii. Idaho, Nebraska, Oregon and Washington)

registered under 1939 119

ERA Res. No 51639 119

ERA Res. No 51639 119

This supplemental label expires on June 30, 2014 and must not be used or distributed after this date.

CHATEAU® WDG HERBICIDE USE IN DRY BEAN FOR WEED SUPPRESSION

Dried cultivars of bean (Lupinus); bean (Phaseolus) (includes field bean, kidney bean, lima bean (dry), navy bean, pinto bean, tepary bean); bean (Vigna) (includes adzuki bean, blackeyed pea, catjang, cowpea, crowder pea, moth bean, mung bean, rice bean, southern pea, urd bean); broad bean (dry); chickpea; guar; lablab bean and lentil

DIRECTIONS FOR USE

It is a violation of Federal law to use this product in a manner inconsistent with its labeling.

THIS LABELING MUST BE IN THE POSSESSION OF THE USER AT THE TIME OF APPLICATION. READ THE LABEL AFFIXED TO THE CONTAINER FOR CHATEAU WDG HERBICIDE BEFORE APPLYING. USE OF CHATEAU WDG HERBICIDE ACCORDING TO THIS LABELING IS SUBJECT TO THE USE PRECAUTIONS AND LIMITATIONS IMPOSED BY THE LABEL AFFIXED TO THE CONTAINER FOR CHATEAU WDG HERBICIDE.

RESTRICTIONS AND LIMITATIONS

- Do not apply more than 1.5 oz of Chateau WDG Herbicide per acre during a single application.
- Do not apply more than 1.5 oz of Chateau WDG Herbicide per acre during a single growing season.

Many weather related factors, including high wind, splashing or heavy rains or cool conditions at or near crop emergence, may result in dry bean injury in fields treated with Chateau WDG Herbicide. On occasion this has resulted in a delay in maturity. User should assume these risks before using Chateau WDG Herbicide.

TIMING TO DRY BEAN

Chateau WDG Herbicide may be applied to dry beans within 2 days after planting for the preemergence suppression of the weeds listed in Table A. Weeds Suppressed by Residual Activity of Chateau WDG Herbicide at 1.5 oz/A. Tank mix Chateau WDG Herbicide with other labeled herbicides for broad spectrum weed control.

TIMING TO WEEDS

Chateau WDG Herbicide may be applied to dry beans prior to planting or preemergence (after planting). Preemergence application of Chateau WDG Herbicide must be made within 2 days after planting and prior to dry bean emergence. To avoid severe crop injury, do not apply to dry beans after beans begin to crack or have emerged.

Preplant incorporation (PPI) applications may result in reduced weed control.

ADDITIONAL RESIDUAL GRASS CONTROL

Chateau WDG Herbicide can be tank mixed with pendimethalin for additional grass control.

Table A. Weeds Suppressed by Residual Activity of Chateau WDG Herbicide at 1.5 oz/A

COMMON NAME	SCIENTIFIC NAME	ORGANIC MATTER	CHATEAU WDG HERBICIDE RATE
Lambsquarters, Common	Chenopodium album	Up to 5%	1.5 oz/A
Mustard, Wild	Brassica kaber		
Nightshades			
Black	Solanum nigrum		
Eastern Black	Solanum ptycanthum		
Hairy	Solanum sarrachoides		,
Palmer Amaranth	Amaranthus palmeri		
Pigweeds			
Redroot	Amaranthus retroflexus		
Smooth	Amaranthus hybridus		
Spiny Amaranth	Amaranthus spinosus	1	
Tumble	Amaranthus albus		
Prickly Lettuce (China Lettuce)	Lactuca serriola		
Radish, Wild	Raphanus raphanistrum	<u> </u>	

PLEASE CONTACT VALENT U.S.A. CORPORATION AT 800-6-VALENT (682-5368) TO DETERMINE IF THIS USE IS REGISTERED IN YOUR STATE.

Copyright © 2010 by Valent U.S.A. Corporation

Chateau is a registered trademark of Valent U.S.A. Corporation

Manufactured for: Valent U.S.A. Corporation P.O. Box 8025 Walnut Creek, CA 94596-8025 www.valent.com

Made in U.S.A.



Under the Federal Insecticide, Pungiolde, and Rodenticide Act, as amended, for the pesticide

CHATEAU® WDG HERBICIDE

EPA Reg. No. 59639-119

registered under 19 | EPA Reg. No. 53553-113

FPA Reg. No. (For Use Only in Arizona, California, Hawaii, Idaho, Oregon and Washington)

This supplemental label expires on June 30, 2014 and must not be used or distributed after this date.

CHATEAU® WDG HERBICIDE USE ON CHICKPEA (GARBANZO BEAN)

DIRECTIONS FOR USE

It is a violation of Federal law to use this product in a manner inconsistent with its labeling.

THIS LABELING MUST BE IN THE POSSESSION OF THE USER AT THE TIME OF APPLICATION. READ THE LABEL AFFIXED TO THE CONTAINER FOR CHATEAU WDG HERBICIDE BEFORE APPLYING. USE OF CHATEAU WDG HERBICIDE ACCORDING TO THIS LABELING IS SUBJECT TO THE USE PRECAUTIONS AND LIMITATIONS IMPOSED BY THE LABEL AFFIXED TO THE CONTAINER FOR CHATEAU WDG HERBICIDE.

RESTRICTIONS AND LIMITATIONS

- Do not apply more than 2.0 oz of Chateau WDG Herbicide per acre during a single application.
- Do not apply more than 2.0 oz of Chateau WDG Herbicide per acre during a single growing season.

Many weather related factors, including high wind, splashing or heavy rains or cool conditions at or near crop emergence, may result in garbanzo bean injury in fields treated with Chateau WDG Herbicide. On occasion this has resulted in a delay in maturity. User should assume these risks before using Chateau WDG Herbicide.

TIMING TO CHICKPEA (GARBANZO BEAN)

Chateau WDG Herbicide may be applied to garbanzo beans within 2 days after planting for the preemergence suppression of the weeds listed in Table A, Broadleaf Weeds Controlled by Residual Activity of Chateau WDG Herbicide. Tank mix Chateau WDG Herbicide with other labeled herbicides for broad spectrum weed control.

TIMING TO WEEDS

Chateau WDG Herbicide may be applied to garbanzo beans prior to planting or preemergence (after planting). Preemergence application of Chateau WDG Herbicide must be made within 2 days after planting and prior to garbanzo bean emergence. Application after the garbanzo beans have begun to crack, or are emerged, will result in severe crop injury. Application should not be made when garbanzo beans have begun to crack.

Preplant incorporation (PPI) applications may result in reduced weed control.

ADDITIONAL RESIDUAL GRASS CONTROL

Chateau WDG Herbicide can be tank mixed with pendimethalin for additional grass control.

Table A. Broadleaf Weeds Controlled by Residual Activity of Chateau WDG Herbicide

SECTION A						
Carpetweed	Mollugo verticillata	Up to 5%	All Soil	2 oz/A		
Chickweeds	_		Types			
Common	Stellaria media					
Mouseear	Cerastium vulgatum	7				
Dandelion	Taraxacum officinale	7		,		
Eclipta	Eclipta prostrata	7				
Eveningprimrose, Cutleaf	Oenothera laciniata					
Field Pennycress	Thlaspi arvense		,			
Florida Pusley	Richardia scabra	1	f			
Henbit	Lamium amplexicaule					
Lambsquarters, Common	Chenopodium album	7				
Little Mallow	Malva parviflora	7				
Marestail/Horseweed	Conyza canadensis	7				
Mayweed/False	Matricaria maritima	7	·			
Chamomile						
Nightshades		7				
Black	Solanum nigrum	7		1:		
Eastern Black	Solanum ptycanthum	7				
Hairy	Solanum sarrachoides	7				
Pigweeds		7				
Redroot	Amaranthus retroflexus	1 .				
Smooth	Amaranthus hybridus	1				
Spiny Amaranth	Amaranthus spinosus	7	}			
Tumble	Amaranthus albus					
Prickly Lettuce	Lactuca serriola	7				
Prickly Sida (Teaweed)	Sida spinosa					
Puncturevine	Tribulus terrestris	1				
Purslane, Common	Portulaca oleracea	1				
Radish, Wild	Raphanus raphanistrum	7	}			
Redmaids	Calandrinia ciliata var. menziesii	1				
Shepherd's-purse	Capsella bursa-pastoris	1				
Smallflower Morningglory	Jacquemontia tamnifolia	1				
Sowthistle, Prickly	Sonchus asper	1				
Spotted Spurge	Euphorbia maculata	1				
Venice Mallow	Hibiscus trionum	┥.				

continued

Table A. Broadleaf Weeds Controlled by Residual Activity of Chateau WDG Herbicide (continued)

SECTION B				
All weeds listed in Secti	on A plus:			
COMMON NAME	SCIENTIFIC NAME	ORGANIC MATTER	SOIL TYPE	CHATEAU WDG Herbicide RATE
Coffee Senna	Cassia occidentalis	Up to 3%	All Soil Types	2 oz/A
Common Ragweed	Ambrosia artemisiifolia]		
False Chamomile	Tripleurospermum maritima]		,
Florida Beggarweed	Desmodium tortuosum]		
Golden Crownbeard	Verbesina encelioides			
Hairy Indigo	Indigofera hirsuta			
Hemp Sesbania	Sesbania exaltata	3 to 5%	Coarse and	2 oz/A
Jimsonweed	Datura stramonium		Medium Soils:	
Kochia	Kochia scoparia		(sandy loam,	
London Rocket	Sisymbrium irio		loamy sand,	
Morningglories			loamy, silt-	
Entireleaf	Ipomoea hederacea var.	•	loam, silt,	
	integriuscula	j	sandy clay,	
lvyleaf	Ipomoea hederacea		sandy clay	
Red/Scarlet	Ipomoea coccinea		loam)	
Tall	Ipomoea purpurea		loam,	
Mustard, Wild	Brassica kaber			,
Palmer Amaranth	Amaranthus palmeri			
Spurred Anoda	Anoda cristata		Fine Soils:	2 oz/A
Tropic Croton	Croton glandulosus		(silty clay, silty	
Waterhemps			clay	
Common	Amaranthus rudis)	loam, clay, clay	
Tall	Amaranthus tuberculatus		loam)	
Wild Poinsettia	Euphorbia heterophylla		, ,	
Yellow Rocket	Barbarea vulgaris	<u> </u>	1	

PLEASE CONTACT VALENT U.S.A. CORPORATION AT 800-6-VALENT (682-5368) TO DETERMINE IF THIS USE IS REGISTERED IN YOUR STATE.

Copyright © 2010 by Valent U.S.A. Corporation

Chateau is a registered trademark of Valent U.S.A. Corporation

Manufactured for: Valent U.S.A. Corporation P.O. Box 8025 Walnut Creek, CA 94596-8025 www.valent.com

Made in U.S.A.

Stroptemental Label



Under the Federal Insecticide, Fungicide, and Rodenticide Act, as amended, for the pesticide registered under 9639-119 EPA Reg. No. DATEAU®

CHATEAU® WDG HERBICIDE

EPA Reg. No. 59639-119

CHÀTEAU® WDG HERBICIDE FOR USE PRECAUTIONS ON ALMOND AND STONE FRUIT IN A DEFINED AREAS OF MERCED, SAN JOAQUIN AND STANISLAUS COUNTIES OF CALIFORNIA

This supplemental label expires on June 30, 2014 and must not be used or distributed after this date.

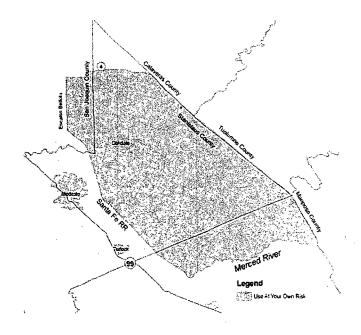
DIRECTIONS FOR USE

It is a violation of Federal law to use this product in a manner inconsistent with its labeling.

THIS LABELING MUST BE IN THE POSSESSION OF THE USER AT THE TIME OF APPLICATION. READ THE LABEL AFFIXED TO THE CONTAINER FOR CHATEAU WDG HERBICIDE BEFORE APPLYING. USE OF CHATEAU WDG HERBICIDE ACCORDING TO THIS LABELING IS SUBJECT TO THE USE PRECAUTIONS AND LIMITATIONS IMPOSED BY THE LABEL AFFIXED TO THE CONTAINER FOR CHATEAU WDG HERBICIDE

The use of *Chateau* WDG Herbicide in soils common in parts of Merced, San Joaquin and Stanislaus counties in California is known to have resulted in injury to almonds under drought stress conditions. These soils are characterized by having been cut or filled, high sand content, low clay content and shallow profiles. Growers in the Defined Area must be aware and assume the risk of using *Chateau* WDG Herbicide on almond or stone fruit crops. The Defined Area can be seen on the Map or by the description that follows:

- Intersection of Highway 4 and Escalon-Bellota Road at Farmington in San Joaquin County;
- Directly South on Escalon-Bellota to the Santa Fe Avenue and railroad tracks at Escalon
- Southeast on Santa Fe Avenue down to the Merced River;
- East following the Merced River to the Merced/Mariposa County line;
- Northwest following the Merced County line through the intersection of Merced and Stanislaus County line following the Stanislaus/Tuolumne County and Calaveras County line to Highway 4;
- West on Highway 4 back to the Farmington intersection of Escalon – Bellota Road.



PLEASE CONTACT VALENT U.S.A. CORPORATION AT 800-6-VALENT (682-5368) TO DETERMINE IF THIS USE IS REGISTERED IN YOUR STATE.

Copyright © 2010 by Valent U.S.A. Corporation

Chateau is a registered trademark of Valent U.S.A. Corporation

Manufactured for: Valent U.S.A. Corporation P.O. Box 8025 Walnut Creek, CA 94596-8025 www.valent.com

Made in U.S.A.

Supplemental Label



JUN 13 201

CHATEAU® WDG HERBICIDE

EPA Reg. No. 59639-119

Under the Federal Insecticide, Prinspictus, and Rodenkicide Act, is sunsaided, for the pesticide resistanced under LID DES TO 591039-119

CHATEAU® WDG HERBICIDE USE IN NUT TREES

Almond, Beechnut, Betelnut, Black Walnut, Brazil Nut, Butternut, Cashew, Chestnut, Chinquapin, Coconut, English Walnut, Filbert (Hazelnut), Ginkgo, Heartnut, Hickory Nut, Macadamia Nut, Oak, Pecan, Pili Nut, Pine Nut, Pistachio and Tropical Almond

This supplemental label expires June 1, 2014 and must not be used or distributed after this date.

THIS LABELING MUST BE IN THE POSSESSION OF THE USER AT THE TIME OF APPLICATION. READ THE LABEL AFFIXED TO THE CONTAINER FOR CHATEAU WDG HERBICIDE BEFORE APPLYING. USE OF CHATEAU WDG HERBICIDE ACCORDING TO THIS LABELING IS SUBJECT TO THE USE PRECAUTIONS AND LIMITATIONS IMPOSED BY THE LABEL AFFIXED TO THE CONTAINER FOR CHATEAU WDG HERBICIDE

DIRECTIONS FOR USE

It is a violation of Federal law to use this product in a manner inconsistent with its labeling.

RESTRICTIONS AND LIMITATIONS

- Do not apply more than 12 oz of Chateau WDG Herbicide per acre during a single application.
- Do not apply more than 24 oz of Chateau WDG Herbicide per acre during a 12 month period.
- Do not make a sequential application within 60 days of the first application.
- A maximum Chateau WDG Herbicide rate of 6 oz/A per application should be used on any soil
 that has a sand plus gravel content over 80% if trees are less than 3 years of age.
 (Two applications of 6 oz/A in a 12 month period can still be made as long as there have been 60
 days between applications).
- Do not apply to farm alleys or roads where traffic may result in treated dust settling onto crops or other desirable vegetation.
- Do not apply within 300 yards of non-dormant pears.
- Raise mower height during all mowing to reduce dust. Dust created by mowing can drift onto desirable vegetation resulting in injury.
- Do not mow treated areas between bud break and final harvest. Dust created by mowing may drift onto desirable vegetation resulting in injury.
- Follow the most restrictive label limitations and precautions of the tank mix product(s) being used.
- Avoid direct or indirect spray contact to foliage and green bark (non-barked trunk with the exception of undesirable suckers).

Chateau WDG Herbicide should be applied as a uniform broadcast application to the orchard floor or as a uniform band directed at the base of the trunk. The preferred application timing for *Chateau* WDG Herbicide is in the fall to maximize the potential for rainfall to activate and set the herbicide. Do not apply over the top of crop or allow spray to come in contact with crop as a result of application or drift.

7/

USE PRECAUTIONS FOR NUT TREES (INCLUDING PISTACHIO)

- Apply after bud break through final harvest using shielded application equipment if the applicator
 can ensure the spray drift will not come into contact with non-target vegetation, crop fruit and/or
 foliage. Shielded application equipment is not required if the following application parameters are
 followed:
 - Application pressure (at boom) < 30 PSI.
 - Application speed < 5 MPH.
 - Applicator can ensure the spray drift will not come into contact with non-target vegetation, crop fruit and/or foliage.
- Do not apply within 60 days prior to harvest.
- Do not apply to trees established less than one year, unless protected from spray contact by nonporous wraps, grow tubes or waxed containers.

Preemergence Application

Apply 6 to 12 oz (0.188 to 0.38 lb ai/A) of *Chateau* WDG Herbicide per broadcast acre as a preemergence application. Preemergence (to weed emergence) applications of *Chateau* WDG Herbicide should be made to a weed-free soil surface. Preemergence applications of *Chateau* WDG Herbicide must be completed prior to weed emergence. Moisture is necessary to activate *Chateau* WDG Herbicide on soil for residual weed control. Dry weather following application of *Chateau* WDG Herbicide may reduce effectiveness. However, when adequate moisture is received after dry conditions, *Chateau* WDG Herbicide will control susceptible germinating weeds.

Postemergence Application

Apply 6 to 12 oz (0.188 to 0.38 lb ai/A) of CHATEAU WDG Herbicide per broadcast acre plus an adjuvant (0.25% v/v non-ionic surfactant or 1 qt/A crop oil concentrate). The addition of an adjuvant enhances CHATEAU WDG Herbicide activity on emerged weeds. Thorough spray coverage is necessary to maximize the postemergence activity of CHATEAU WDG Herbicide.

Refer to Table 1 for weeds controlled by the residual activity of *Chateau* WDG Herbicide. *Chateau* WDG Herbicide should be tank mixed with a labeled burndown herbicide for control of the emerged weeds listed in Table 2. Refer to tank mix partner's label for additional weed species and increased weed heights claimed. Refer to tank mix partner's label for additional restrictions, including minimum carrier volume and crops in which tank mix partners may be used. Burndown tank mix partners include glyphosate, paraquat, 2,4-D and RELY[®]. Tank mixes with glyphosate or 2,4-D containing products are not recommended during the period after bloom through final harvest to ensure crop safety from drift.

Residual weed control will be reduced if vegetation prevents the *Chateau* WDG Herbicide from reaching the soil surface. If vegetation is heavy, it is recommended to use a burndown herbicide with *Chateau* WDG Herbicide and make a sequential *Chateau* WDG Herbicide application prior to the emergence of new weeds.

Carrier Volume and Spray Pressure

To ensure thorough coverage in burndown applications, use a minimum of 15 gallons of spray solution per acre. Use higher gallonage if dense vegetation or heavy crop residue is present.

Nozzle selection should meet manufacturer's gallonage and pressure recommendations.

Banded Application

Rates listed in Table 2, Weeds Controlled by Postemergence Activity of *Chateau* WDG Herbicide Tank Mixes, refer to a broadcast application covering the entire acre. When making a banded application, the rate must be reduced according to the following formula:

Amount Needed per Acre for	_	Band Width in inches		Rate per Broadcast Acre
Banded Application		Row Width in inches	— X	Nate per broadcast Acre

Table 1. Weeds Controlled by Preemergence Application of Chateau WDG Herbicide

BROADLEAF WEED SPECIES					
COMMON NAME	SCIENTIFIC NAME	ORGANIC MATTER	SOIL TYPE	CHATEAU WDG HERBICIDE RATE	
Bristly Starbur	Acanthospermum hispidum	Up to 10% ¹	All Soil Types ²	6 to 12 oz/A ²	
Carpetweed	Mollugo verticillata	7	71		
Chickweeds					
Common	Stellaria media	7			
Mouseear	Cerastium vulgatum				
Coffee Senna	Cassia occidentalis	7			
Dandelion	Taraxacum officinale	7			
Eclipta	Eclipta prostrata	7			
Eveningprimrose, Cutleaf	Oenothera laciniata				
False Chamomile	Tripleurospermum maritima				
Filaree			-		
Redstem	Erodium cicutarium	7 1			
Whitestem	Erodium moschatum	1			
Fiddleneck, Coast	Amsinckia menziesii				
Fleabane, Hairy	Conyza bonariensis	1			
Field Pennycress	Thlaspi arvense	1			
Florida Beggarweed	Desmodium tortuosum				
Florida Pusley	Richardia scabra	7			
Golden Crownbeard	Verbesina encelioides				
Hairy Indigo	Indigofera hirsute	7			
Hemp Sesbania	Sesbania exaltata	1			
Henbit	Lamium amplexicaule	i i			
Jimsonweed	Datura stramonium	1			
Kochia	Kochia scoparia	1			
Lambsquarters, Common	Chenopodium album				
Mallow		1 .			
Common (Cheeseweed)	Malva neglecta	1			
Little	Malva parviflora	1			
Horseweed/Marestail	Conyza Canadensis	†			
Mayweed/FalseChamomile	Matricaria maritima	1			

continued

¹Chateau WDG Herbicide can be used on soils with greater than 10% organic matter; however, length of residual control

may be shorter than on soils with lower organic matter content.

2A maximum *Chateau* WDG Herbicide rate of 6 oz/A per application should be used on any soil that has a sand plus gravel content over 80% if trees are under 3 years of age.

Table 1. Weeds Controlled by Preemergence Application of Chateau WDG Herbicide (continued)

BROADLEAF WEED SP				
COMMON NAME	SCIENTIFIC NAME	ORGANIC MATTER	SOIL TYPE	CHATEAU WDG HERBICIDE RATE
Morningglories		Up to 10% ¹	All Soil	6 to 12 oz/A ²
Entireleaf	Ipomoea hederacea var.		Types ²	
	integriuscula			
lvyleaf	Ipomoea hederacea			
Red/Scarlet	Ipomoea coccinea			
Smallflower	Jacquemontia tamnifolia			
Tall	Ipomoea purpurea			
Mustards				
London Rocket	Sisymbrium irio			
Tansey	Desurainia pinnata	:		
Tumble	Sisymbrium altissimum			
Wild	Brassica kaber			
Nettle, Burning	Urtica urens			
Nightshades				
Black	Solanum nigrum			
Eastern Black	Solanum ptycanthum			
Hairy	Solanum sarrachoides			
Pigweeds				
Palmer Amaranth	Amaranthus palmeri			
Redroot	Amaranthus retroflexus			
Smooth	Amaranthus hybridus			
Spiny Amaranth	Amaranthus spinosus			
Tumble	Amaranthus albus			
Prickly Lettuce (China Lettuce)	Lactuca serriola			
Prickly Sida (Teaweed)	Sida spinosa			
Puncturevine	Tribulus terrestris			
Purslane				
Common	Portulaca oleracea			
Horse	Trianthema portulacastrum			
Radish, Wild	Raphanus raphanistrum			
Ragweed, Common	Ambrosia artemisiifolia			
Redmaids	Calandrinia ciliata var			
reamaids	menziessi.			
Redweed	Melochia corchorifolia			
Shepherd's-purse	Capsella bursa-pastoris			
Smellmelon	Cucumis melo			•
Sowthistle, Annual	Sonchus oleraceus			
Spotted Spurge	Euphorbia maculata			
Spurred Anoda	Anoda cristata			•
Thistle, Russian	Salsola iberica			
Tropic Croton	Croton glandulosus			
Venice Mallow	Hibiscus trionum			

¹Chateau WDG Herbicide can be used on soils with greater than 10% organic matter; however, length of residual control may be shorter than on soils with lower organic matter content.

²A maximum *Chateau* WDG Herbicide rate of 6 oz/A per application should be used on any soil that has a sand plus gravel content over 80% if bushes are under 3 years of age.

Table 1. Weeds Controlled by Preemergence Application of Chateau WDG Herbicide (continued)

COMMON NAME	SCIENTIFIC NAME	ORGANIC MATTER	SOIL TYPE	CHATEAU WDG HERBICIDE RATE
Waterhemps		Up to	All Soil	6 to 12 oz/A ²
Common	Amaranthus rudis	10% ¹	Types ²	
Tall	Amaranthus tuberculatus			
Wild Poinsettia	Euphorbia heterophylla			
White Cockle	Silene latifolia			
Wormwood, Biennial	Artemisia biennis			
Yellow Rocket	Barbarea vulgaris			
GRASS WEED SPECIE	S			
Barnyardgrass	Echinochloa crus-galli			
Bluegrass, Annual	Poa annua			
Crabgrass				
Large	Digitaria sanquinalis]		
Smooth	Digitaria ischaemum			
Foxtails				
Bristly	Setaria verticillata			
Giant	Setaria faberi			
Green	Setaria viridis			
Yellow	Setaria glauca			1
Goosegrass	Eleusine indica			·
Guineagrass	Panicum maximum		1	
Johnsongrass, Seedling	Sorghum halepense			
Lovegrass, California	Eragrostis diffusa			
Panicum				
Fall	Panicum dichotomiflorum	7		
Texas	Panicum texaum	7		
Ryegrass, Italian	Lolium multiflorum			
Signalgrass, Broadleaf	Brachiaria platyphylla	7		

Chateau WDG Herbicide can be used on soils with greater than 10% organic matter; however, length of residual control

may be shorter than on soils with lower organic matter content.

A maximum *Chateau* WDG Herbicide rate of 6 oz/A per application should be used on any soil that has a sand plus gravel content over 80% if bushes are under 3 years of age.

Table 2. Weeds Controlled by Postemergence Activity of CHATEAU WDG HerbicideTank mixes

BROADLEAF WEED SPECIES WEED CHATEAU WDG **HEIGHT/LENGTH HERBICIDE COMMON NAME** SCIENTIFIC NAME (inches) RATE Bindweed, Field¹ 6 to 12 oz /A Convolvulus arvensis 8 4 Carpetweed Mollugo verticillata Chickweeds Stellaria media Common 4 Mouseear Cerastium vulgatum 4 Cocklebur, Common Xanthium strumarium 4 Eveningprimrose, Oenothera laciniata 12 Cutleaf² Filaree Broadleaf Erodium botrys 4 Redstem Erodium cicutarium 4 2 Florida Beggarweed Desmodium tortuosum 8 Hemp Sesbania Sesbania exaltata Jimsonweed Datura stramonium 4 4 Lambsquarters, Common Chenopodium album Morningglories Ipomoea hederacea var. 4 Entireleaf integriuscula Ipomoea hederacea 4 **Ivyleaf** Pitted 6 Ipomoea lacunosa Red/Scarlet Ipomoea coccinea 4 Tall Ipomoea purpurea Mustard, Wild 6 Brassica kaber Pigweeds Palmer Amaranth Amaranthus palmeri 6 Redroot Amaranthus retroflexus 6 Amaranthus hybridus 6 Smooth Plaintain, Broadleaf Plantago major 6 6 Prickly Sida (Teaweed) Sida spinosa **Purslanes** Common Portulaca oleracea 4 2 Rock Calandrinia spp. Ragweeds Ambrosia artemisiifolia 2 Common Ambrosia trifida 4 Giant

continued

4

Cyperus iria

Senna obtusifolia

Rice Flatsedge

Sicklepod

¹ CHATEAU WDG will only provide control of the above ground portion of bindweed. Repeated applications will be needed to control regrowth.

² For acceptable control, cutleaf eveningprimrose should be 12 inches or less and in the rosette stage. Crop oil concentrate, at 1 pt./A, or non-ionic surfactant at 0.25% v/v, should be added to glyphosate tank mixes for cutleaf eveningprimrose control, including glyphosate formulations that contain a built-in adjuvant system.

Table 2. Weeds Controlled by Postemergence Activity of Chateau WDG Herbicide Tank Mixes

BROADLEAF WEED SPECIES					
COMMON NAME	SCIENTIFIC NAME	WEED HEIGHT/LENGTH (inches)	CHATEAU WDG HERBICIDE RATE		
Smartweeds			6 to12 oz/A		
Ladysthumb	Polygonum persicaria	4]		
Pale	Polygonum lapathifolium	4			
Pennsylvania	Polygonum pensylvanicum	4			
Spotted Spurge	Euphorbia maculata	4			
Velvetleaf	Abutilon theophrasti	4			
Venice Mallow	Hibiscus trionum	4			
Waterhemps					
Common	Amaranthus rudis	2			
Tall	Amaranthus tuberculatus	2			

ADDITIONAL RESIDUAL WEED CONTROL

CHATEAU WDG Herbicide maybe tank mixed with oryzalin (Surflan®), simazine or diuron for additional residual weed control. Always read and follow label use directions for all products being used.

PLEASE CONTACT VALENT U.S.A. CORPORATION AT 800-6-VALENT (682-5368) TO DETERMINE IF THIS USE IS REGISTERED IN YOUR STATE.

Copyright © 2011 by Valent U.S.A. Corporation

Chateau is a registered trademark of Valent U.S.A. Corporation Rely is a registered trademark of Bayer CropScience Surflan is a registered trademark of United Phosphorus, Inc.


Manufactured for:

Valent U.S.A. Corporation P. O. Box 8025 Walnut Creek, CA 94596-8025 www.valent.com

Made in U.S.A.

059639-0011.20110301.Chateau WDG.nuttree

Supplemental Label



Foregickie, and Rodenticide Act, as anumded, for the pesticide

registered tender

CHATEAU® WDG HERBICIDE

EPA Reg. No. 59639-119

CHATEAU® WDG HERBICIDE USE IN FIELD CORN

This supplemental label expires June 1, 2014 and must not be used or distributed after this date.

THIS LABELING MUST BE IN THE POSSESSION OF THE USER AT THE TIME OF APPLICATION. READ THE LABEL AFFIXED TO THE CONTAINER FOR CHATEAU WDG HERBICIDE BEFORE APPLYING. USE OF CHATEAU WDG HERBICIDE ACCORDING TO THIS LABELING IS SUBJECT TO THE USE PRECAUTIONS AND LIMITATIONS IMPOSED BY THE LABEL AFFIXED TO THE CONTAINER FOR CHATEAU WDG HERBICIDE.

DIRECTIONS FOR USE

It is a violation of Federal law to use this product in a manner inconsistent with its labeling.

RESTRICTIONS AND LIMITATIONS

- Use only on no-till or minimum tillage fields where last year's crop residue has not been incorporated into the soil.
- Corn must be planted between 14 and 30 days after application unless the application is made as part of a Fall burndown program.
- Corn can be planted 7 days after an application of 2 oz/A if a minimum of 25% of the soil surface is covered with the residue of the preceding crop and a minimum of 1/4 inch of rainfall has occurred between application and planting.
- Do not apply more than 3 oz of Chateau WDG Herbicide per acre during a single growing season.
- Do not irrigate when corn is emerging to 2-leaf.
- Do not use on popcorn, sweet corn or corn grown for seed.

TIMING TO FIELD CORN

- Apply Chateau WDG Herbicide, at 2 to 3 oz/A, between 7 and 30 days prior to planting field corn, for the preemergence control of the weeds listed in Table 1, Broadleaf Weeds Controlled by Residual Activity of Chateau WDG Herbicide.
- Apply Chateau WDG Herbicide at 2 oz/A between 7 and 30 days prior to planting field corn if a minimum of 25% of the soil surface is covered with the residue of the preceding crop and a minimum of 1/4 inch of rainfall has occurred between application and planting.
- Apply Chateau WDG Herbicide at 3 oz/A between 14 and 30 days prior to planting field corn.

Burndown Use Directions – For Preplant Applications in Field Corn

Chateau WDG Herbicide, applied as part of a burndown program, may be used for residual weed control, as well as to assist in postemergence burndown of many weeds where field corn will be planted directly into the residue of the previous year. See Directions for Use in Fall and Spring Preplant Burndown and Fallow Seedbed Programs in Field Corn for rates and timing of applications. For control of emerged weeds, Chateau WDG Herbicide must be applied with an appropriate burndown tank mix partner listed in Table 2. To ensure thorough coverage, use a minimum of 15 gallons of spray solution per acre. Refer to tank mix partner's label for recommended application pressure and recommended adjuvant systems.

INCREASING SPEED OF GLYPHOSATE BURNDOWN ACTIVITY

Chateau WDG, Herbicide at 1 oz/A, may be tank mixed with glyphosate (Roundup[®]) to increase the speed of burndown activity compared to glyphosate applied alone. Residual weed control will not be provided at rates lower than 2 oz/A; however, suppression of the weeds in Table 3 may occur at CHATEAU WDG Herbicide rates as low as 1 oz/A. Applications of CHATEAU WDG Herbicide at 1 oz/A must be made a minimum of 14 days prior to planting field corn.

TANK MIXES

Chateau WDG Herbicide may be tank mixed with the herbicides listed in Table 2 for pre-plant burndown applications. Refer to tank mix partner's label for adjuvant recommendations.

TANK MIX RESTRICTIONS

Tank mixes with flufenacet (Axiom® or Domain®), metolachlor or s-metolachlor (Dual Magnum® or Dual II Magnum®), dimethenamid or dimethenamid-p (Frontier® or Outlook®), alachlor (Lasso®), or acetochlor (Surpass® or Harness®) may result in injury to field corn when application is followed by prolonged periods of cool wet weather and should not be used with *Chateau* WDG Herbicide unless supplemental labeling, provided by Valent U.S.A. Corporation, is followed.

Table 1. Broadleaf Weeds Controlled by Residual Activity of Chateau WDG Herbicide

SECTION A					
COMMON NAME	SCIENTIFIC NAME	ORGANIC MATTER	SOIL TYPE	CHATEAU WDG HERBICIDE RATE	
Carpetweed	Mollugo verticillata	Up to 5%	All Soil	2 oz/A	
Chickweeds			Types		
Common	Stellaria media				
Mouseear	Cerastium vulgatum]			
Dandelion	Taraxacum officinale	1			
Eclipta	Eclipta prostrata]			
Eveningprimrose, Cutleaf	Oenothera laciniata	· .			
Field Pennycress	Thlaspi arvense	1			
Florida Pusley	Richardia scabra				
Henbit	Lamium amplexicaule				
Lambsquarters, Common	Chenopodium album				
Little Mallow	Malva parviflora	1			
Marestail/Horseweed	Conyza canadensis	7			
Mayweed/False Chamomile	Matricaria maritima	1			
Nightshades		1			
Black	Solanum nigrum				
Eastern Black	Solanum ptycanthum] .			
Hairy	Solanum sarrachoides]			
Pigweeds	ut	7			
Redroot	Amaranthus retroflexus	7			
Smooth	Amaranthus hybridus				
Spiny Amaranth	Amaranthus spinosus	1			
Tumble	Amaranthus albus]			
Prickly Lettuce	Lactuca serriola]	•		
Prickly Sida (Teaweed)	Sida spinosa	1			
Puncturevine	Tribulus terrestris]			
Purslane, Common	Portulaca oleracea	1.			
Radish, Wild	Raphanus raphanistrum				
Redmaids	Calandrinia ciliata var menziessii				
Shepherd's-purse	Capsella bursa-pastoris				
Smallflower	Jacquemontia tamnifolia				
Morningglory					
Sowthistle, Prickly	Sonchus asper				
Spotted Spurge	Euphorbia maculata	1			
Venice Mallow	Hibiscus trionum	1			

Table 1. Broadleaf Weeds Controlled by Residual Activity of Chateau WDG Herbicide

(continued) SECTION B All weeds listed in Section A plus: **CHATEAU ORGANIC** WDG **COMMON NAME SCIENTIFIC NAME** SOIL TYPE MATTER HERBICIDE RATE Cassia occidentalis Up to 3% All Soil Types 2.5 oz/A Coffee Senna Common Ragweed Ambrosia artemisiifolia Tripleurospermum False Chamomile maritima Florida Beggarweed Desmodium tortuosum Verbesina encelioides Golden Crownbeard Hairy Indigo Indigofera hirsuta 3 to 5% Coarse and 2.5 oz/A Hemp Sesbania Sesbania exaltata Medium Soils: Datura stramonium Jimsonweed (sandy loam, Kochia Kochia scoparia loamy sand, loamy, silt-London Rocket Sisymbrium irio loam, silt, Morningglories¹ sandy clay, sandy clay Entireleaf Ipomoea hederacea loam) var. integriuscula Ipomoea hederacea **lvyleaf** Red/Scarlet Ipomoea coccinea Tall Ipomoea purpurea Mustard, Wild Brassica kaber Palmer Amaranth Amaranthus palmeri Fine Soils: 3 oz/A Anoda cristata Spurred Anoda (silty clay, Tropic Croton Croton glandulosus silty clay loam, Waterhemps clay, clay loam) Amaranthus rudis Common Amaranthus Tall tuberculatus Wild Poinsettia Euphorbia heterophylla Yellow Rocket Barbarea vulgaris

Morningglory species are not adequately controlled on fine soils or soils with greater than 3% organic matter.

Table 2. Tank Mix Partners for Burndown and/or Residual Control of Weeds in Field Corn

TANK MIX PARTNERS ¹				
2,4-D LVE	metribuzin			
atrazine	paraquat			
Basis [®]	Python®			
dicamba	Resolve®			
Express [®]	simazine			
glyphosate	Weedmaster®			
Hornet [®]				

¹Refer to tank mix product labels for specific recommendations.

Table 3. Weeds Suppressed by Residual Activity of CHATEAU WDG

BROADLEAF WEED SPECIES	3	ORGANIC	OUNCES PER ACRE
COMMON NAME	SCIENTIFIC NAME	MATTER	
Bristly Starbur	Acanthospermum hispidum	Up to 5%	2 to 3
Copperleaf, Hophornbeam	Acalypha ostryifolia		
Ragweed, Giant	Ambrosia trifida	٠	
Russian Thistle	Salsola iberica		
Smartweeds			
Ladysthumb	Polygonum persicaria		
Pennsylvania	Polygonum pensylvanicum		
Smellmelon	Cucumis melo		
Velvetleaf	Abutilon theophrasti		
Wild Buckwheat	Polygonum convolvulus		
Wormwood, Biennial	Artemisia biennis		
GRASS WEED SPECIES			
Barnyardgrass	Echinochloa crus-galli		
Bluegrass, Annual	Poa annua		
Crabgrass, Large	Digitaria sanguinalis		
Foxtail, Giant	Setaria faberi		
Goosegrass	Eleusine indica		
Lovegrass, California	Eragrostis diffusa		
Panicums			
Fall	Panicum dichotomiflorum		
Texas	Panicum texanum		
Ryegrass, Italian	Lolium multiflorum		
Signalgrass, Broadleaf	Brachiaria platyphylla	<u> </u>	
Cheat	Bromus secalinus	Up to 5%	1.5 to 3
Downy Brome	Bromus tectorum		

PLEASE CONTACT VALENT U.S.A. CORPORATION AT 800-6-VALENT (682-5368) TO DETERMINE IF THIS USE IS REGISTERED IN YOUR STATE.

Copyright © 2011 by Valent U.S.A. Corporation

Chateau is a registered trademark of Valent U.S.A. Corporation
Basis, Express and Resolve are trademarks and registered trademarks of E.I. du Pont de Nemours
and Company
Axiom and Domain are registered trademarks of Bayer
Weedmaster is registered trademarks of BASF
Dual Magnum and Dual II Magnum are registered trademarks of Syngenta
Hornet, Python and Surpass are registered trademarks of Dow AgroSciences LLC
Frontier and Outlook are registered trademarks of BASF Ag
Harness, Lasso and RoundUp are registered trademarks of Monsanto Co.

Manufactured for: **Valent U.S.A. Corporation** P.O. Box 8025 Walnut Creek, CA 94596-8025 www.valent.com

Made in U.S.A.

059639-00119.20110301.CHAWDG.FldCorn

Supplemental Label





CHATEAU® WDG HERBICIDE

EPA Reg. No. 59639-119

Under the Federal Insecticide, Pungicide, and Rodenticide Act, as amended, for the pesticide registered under

JUN 13 2011

CHATEAU® WDG HERBICIDE USE IN HIGHBUSH BLUEBERRY

This supplemental label expires June 1, 2014 and must not be used or distributed after this date.

THIS LABELING MUST BE IN THE POSSESSION OF THE USER AT THE TIME OF APPLICATION. READ THE LABEL AFFIXED TO THE CONTAINER FOR CHATEAU WDG HERBICIDE BEFORE APPLYING. USE OF CHATEAU WDG HERBICIDE ACCORDING TO THIS LABELING IS SUBJECT TO THE USE PRECAUTIONS AND LIMITATIONS IMPOSED BY THE LABEL AFFIXED TO THE CONTAINER FOR CHATEAU WDG HERBICIDE

DIRECTIONS FOR USE

It is a violation of Federal law to use this product in a manner inconsistent with its labeling.

RESTRICTIONS AND LIMITATIONS

- Do not apply more than 12 oz of Chateau WDG Herbicide per acre during a single application.
- Do not apply more than 12 oz of Chateau WDG Herbicide per acre during a 12 month period.
- Do not make a sequential application within 30 days of the first application.
- A maximum Chateau WDG Herbicide rate of 6 oz/A per application should be used on any soil
 that has a sand plus gravel content over 80% if bushes are less than 3 years of age. (Two
 applications of 6 oz/A in a 12 month period can still be made as long as there have been 60 days
 between applications).
- Do not apply to farm alleys or roads where traffic may result in treated dust settling onto crops or other desirable vegetation.
- Do not apply within 300 yards of non-dormant pears.
- Raise mower height during all mowing to reduce dust. Dust created by mowing can drift onto desirable vegetation resulting in injury.
- Do not mow treated areas between bud break and final harvest. Dust created by mowing may drift onto desirable vegetation resulting in injury.
- Follow the most restrictive label limitations and precautions of the tank mix product(s) being used.
- Avoid direct or indirect spray contact to foliage and green bark (non-barked trunk with the exception of undesirable suckers).

Chateau WDG Herbicide should be applied as a uniform broadcast application to the orchard floor or as a uniform band directed at the base of the bush. The preferred application timing for Chateau WDG Herbicide is in the fall to maximize the potential for rainfall to activate and set the herbicide. Do not apply over the top of crop or allow spray to come in contact with crop as a result of application or drift.

USE PRECAUTIONS

- Do not use in the states of Oregon or Washington except in the following counties:
 Oregon: Benton, Clackamas, Clatsop, Columbia, Coos, Curry, Douglas, Jackson, Josephine, Lane, Lincoln, Linn, Marion, Multnomah, Polk, Tillamook, Umatilla, Yamhill and Washington.
 Washington: Benton, Clallam, Cowlitz, Franklin, Grant, Grays Harbor, King, Jefferson, Kitsap, Lewis, Pacific, Pierce, Skagit, Snohomish, Thurston, Wahkiakum, Walla Walla and Whatcom.
- Do not apply to bushberries established less than 2 years unless they are protected from spray contact by non-porous wrap, grow tubes or waxed containers.
- Do not apply within 7 days of harvest.

Preemergence Application

Apply 6 to 12 oz (0.188 to 0.38 lb ai/A) of *Chateau* WDG Herbicide per broadcast acre as a preemergence application. Preemergence (to weed emergence) applications of *Chateau* WDG Herbicide should be made to a weed-free soil surface. Preemergence applications of *Chateau* WDG Herbicide must be completed prior to weed emergence. Moisture is necessary to activate *Chateau* WDG Herbicide on soil for residual weed control. Dry weather following application of *Chateau* WDG Herbicide may reduce effectiveness. However, when adequate moisture is received after dry conditions, *Chateau* WDG Herbicide will control susceptible germinating weeds.

Postemergence Application

Apply 6 to 12 oz (0.188 to 0.38 lb ai/A) of CHATEAU WDG Herbicide per broadcast acre plus an adjuvant (0.25% v/v non-ionic surfactant or 1 qt/A crop oil concentrate). The addition of an adjuvant enhances CHATEAU WDG Herbicide activity on emerged weeds. Thorough spray coverage is necessary to maximize the postemergence activity of CHATEAU WDG Herbicide

Refer to Table 1 for weeds controlled by the residual activity of *Chateau* WDG Herbicide. *Chateau* WDG Herbicide should be tank mixed with a labeled burndown herbicide for control of the emerged weeds listed in Table 2. Refer to tank mix partner's label for additional weed species and increased weed heights claimed. Refer to tank mix partner's label for additional restrictions, including minimum carrier volume and crops in which tank mix partner may be used. Burndown tank mix partners include glyphosate, paraquat, 2,4-D and RELY[®]. Tank mixes with glyphosate or 2,4-D containing products are not recommended during the period after bloom through final harvest to ensure crop safety from drift.

Residual weed control will be reduced if vegetation prevents the *Chateau* WDG Herbicide from reaching the soil surface. If vegetation is heavy, it is recommended to use a burndown herbicide with *Chateau* WDG Herbicide and make a sequential *Chateau* WDG Herbicide application prior to the emergence of new weeds.

Carrier Volume and Spray Pressure

To ensure thorough coverage in burndown applications, use a minimum of 15 gallons of spray solution per acre. Use higher gallonage if dense vegetation or heavy crop residue is present.

Nozzle selection should meet manufacturer's gallonage and pressure recommendations.

Banded Application

Rates listed in Table 2, Weeds Controlled by Postemergence Activity of *Chateau* WDG Herbicide Tank Mixes, refer to a broadcast application covering the entire acre. When making a banded application, the rate must be reduced according to the following formula:

Amount Needed per Acre _	Band Width in inches	X Rate per Broadcast Acre
for Banded Application	Row Width in inches	A Rate per Broadcast Acre

Table 1. Weeds Controlled by Preemergence Application of Chateau WDG Herbicide

COMMON NAME	SCIENTIFIC NAME	ORGANIC MATTER	SOIL TYPE	CHATEAU WDG HERBICIDE RATE
Bristly Starbur	Acanthospermum hispidum	Up to 10% ¹	All Soil Types ²	6 to 12 oz/A ²
Carpetweed	Mollugo verticillata	-	, ·	·
Chickweeds				
Common	Stellaria media	7		
Mouseear	Cerastium vulgatum			
Coffee Senna	Cassia occidentalis			
Dandelion	Taraxacum officinale	7		
Eclipta	Eclipta prostrata			ű.
Eveningprimrose, Cutleaf	Oenothera laciniata			
False Chamomile	Tripleurospermum maritima			
Filaree				
Redstem	Erodium cicutarium	7		
Whitestem	Erodium moschatum			
Fiddleneck, Coast	Amsinckia menziesii]		
Fleabane, Hairy	Conyza bonariensis			
Field Pennycress	Thlaspi arvense			
Florida Beggarweed	Desmodium tortuosum			
Florida Pusley	Richardia scabra			
Golden Crownbeard	Verbesina encelioides		į	
Hairy Indigo	Indigofera hirsute			
Hemp Sesbania	Sesbania exaltata			
Henbit	Lamium amplexicaule			
Jimsonweed	Datura stramonium			
Kochia	Kochia scoparia			
Lambsquarters, Common	Chenopodium album			
Mallow	1	7		
Common (Cheeseweed)	Malva neglecta	7		
Little	Malva parviflora	7		
Horseweed/Marestail	Conyza Canadensis	7		
Mayweed/FalseChamomile	Matricaria maritima	╡		

¹Chateau WDG Herbicide can be used on soils with greater than 10% organic matter; however, length of residual control

may be shorter than on soils with lower organic matter content.

A maximum *Chateau* WDG Herbicide rate of 6 oz/A per application should be used on any soil that has a sand plus gravel content over 80% if bushes are under 3 years of age.

Table 1. Weeds Controlled by Preemergence Application of Chateau WDG Herbicide (continued)

COMMON NAME	SCIENTIFIC NAME	ORGANIC MATTER	SOIL TYPE	CHATEAU WDG HERBICIDE RATE
Morningglories		Up to 10% ¹	All Soil	6 to 12 oz/A ²
Entireleaf	Ipomoea hederacea var.		Types ²	
	integriuscula			
lvyleaf	Ipomoea hederacea			
Red/Scarlet	Ipomoea coccinea			
Smallflower	Jacquemontia tamnifolia		ļ	
Tall	Ipomoea purpurea			
Mustards		1		
London Rocket	Sisymbrium irio			•
Tansey	Desurainia pinnata			
Tumble	Sisymbrium altissimum	1		
Wild	Brassica kaber			•
Nettle, Burning	Urtica urens	-		
Nightshades	Ortion di orte			
Black	Solanum nigrum	-		
Eastern Black	Solanum ptycanthum			
Hairy	Solanum sarrachoides			
Pigweeds	Solariani sarracriolaes			
Palmer Amaranth	Amaranthus palmeri			
Redroot	Amaranthus retroflexus		İ	
Smooth	Amaranthus hybridus			
Spiny Amaranth	Amaranthus spinosus	·		
Tumble	Amaranthus albus			
Prickly Lettuce	Lactuca serriola			
(China Lettuce)	Lactuca Serriola			
Prickly Sida (Teaweed)	Sida spinosa			
Puncturevine	Tribulus terrestris			
Purslane	Triburae torrectrie			
Common	Portulaca oleracea			
Horse	Trianthema portulacastrum			
Radish, Wild	Raphanus raphanistrum			
Ragweed, Common	Ambrosia artemisiifolia			
Redmaids	Calandrinia ciliata var			
Reditialus	menziessi.			
Redweed	Melochia corchorifolia			
Shepherd's-purse	Capsella bursa-pastoris			
Smellmelon	Cucumis melo	-		
Sowthistle, Annual	Sonchus oleraceus			
Spotted Spurge	Euphorbia maculata			
Spurred Anoda	Anoda cristata			
	Salsola iberica			
Thistle, Russian				
Tropic Croton	Croton glandulosus Hibiscus trionum			

¹Chateau WDG Herbicide can be used on soils with greater than 10% organic matter; however, length of residual control

may be shorter than on soils with lower organic matter content.

A maximum *Chateau* WDG Herbicide rate of 6 oz/A per application should be used on any soil that has a sand plus gravel content over 80% if bushes are under 3 years of age.

Table 1. Weeds Controlled by Preemergence Application of Chateau WDG Herbicide (continued)

BROADLEAF WEED SPECIES				
COMMON NAME	SCIENTIFIC NAME	ORGANIC MATTER	SOIL TYPE	CHATEAU WDG HERBICIDE RATE
Waterhemps		Up to	All Soil	6 to 12 oz/A ²
Common	Amaranthus rudis	10%1	Types ²	
Tall	Amaranthus tuberculatus			
Wild Poinsettia	Euphorbia heterophylla			
White Cockle	Silene latifolia			
Wormwood, Biennial	Artemisia biennis			
Yellow Rocket	Barbarea vulgaris			
GRASS WEED SPECIES				
Barnyardgrass	Echinochloa crus-galli			
Bluegrass, Annual	Poa annua	7		
Crabgrass		7		
Large	Digitaria sanquinalis			
Smooth	Digitaria ischaemum			
Foxtails				
Bristly	Setaria verticillata			
Giant	Setaria faberi			
Green	Setaria viridis			
Yellow	Setaria glauca			
Goosegrass	Eleusine indica			
Guineagrass	Panicum maximum			•
Johnsongrass, Seedling	Sorghum halepense			
Lovegrass, California	Eragrostis diffusa			
Panicum				
Fall	Panicum dichotomiflorum			
Texas	Panicum texaum			,
Ryegrass, Italian	Lolium multiflorum			
Signalgrass, Broadleaf	Brachiaria platyphylla			

¹Chateau WDG Herbicide can be used on soils with greater than 10% organic matter; however, length of residual control may be shorter than on soils with lower organic matter content.

²A maximum Chateau WDG Herbicide rate of 6 oz/A per application should be used on any soil that has a sand plus

gravel content over 80% if bushes are under 3 years of age.

Table 2. Weeds Controlled by Postemergence Activity of CHATEAU WDG HerbicideTank mixes

BROADLEAF WEED SPE	CIES		
COMMON NAME	SCIENTIFIC NAME	WEED HEIGHT/LENGTH (inches)	CHATEAU WDG HERBICIDE RATE
Bindweed, Field ¹	Convolvulus arvensis	8	6 to 12 oz/A
Carpetweed	Mollugo verticillata	4	
Chickweeds			
Common	Stellaria media	4	
Mouseear	Cerastium vulgatum	4	
Cocklebur, Common	Xanthium strumarium	4	
Eveningprimrose, Cutleaf ²	Oenothera laciniata	12	
Filaree			
Broadleaf	Erodium botrys	4	
Redstem	Erodium cicutarium	4	
Florida Beggarweed	Desmodium tortuosum	2	
Hemp Sesbania	Sesbania exaltata	8	
Jimsonweed	Datura stramonium	4	
Lambsquarters, Common	Chenopodium album	4	
Morningglories			
Entireleaf	Ipomoea hederacea var. integriuscula	4	
lvyleaf	Ipomoea hederacea	4	
Pitted	Ipomoea lacunosa	6	!
Red/Scarlet	Ipomoea coccinea	4	•
Tall	Ipomoea purpurea		
Mustard, Wild	Brassica kaber	6	
Pigweeds			
Palmer Amaranth	Amaranthus palmeri	6	
Redroot	Amaranthus retroflexus	6	
Smooth	Amaranthus hybridus	6	
Plaintain, Broadleaf	Plantago major	6	
Prickly Sida (Teaweed)	Sida spinosa	6	
Purslanes			
Common	Portulaca oleracea	4	
Rock	Calandrinia spp.	2	
Ragweeds			
Common	Ambrosia artemisiifolia	2	
Giant	Ambrosia trifida	4	
Rice Flatsedge	Cyperus iria	4	
Sicklepod	Senna obtusifolia	4	

¹ CHATEAU WDG will only provide control of the above ground portion of bindweed. Repeated applications will be needed to control regrowth.

² For acceptable control, cutleaf eveningprimrose should be 12 inches or less and in the rosette stage. Crop oil concentrate, at 1 pt./A, or non-ionic surfactant at 0.25% v/v, should be added to glyphosate tank mixes for cutleaf eveningprimrose control, including glyphosate formulations that contain a built-in adjuvant system.

Table 2. Weeds Controlled by Postemergence Activity of Chateau WDG Herbicide Tank Mixes (continued)

BROADLEAF WEED SPECIES				
COMMON NAME	SCIENTIFIC NAME	WEED HEIGHT/LENGTH (inches)	CHATEAU WDG HERBICIDE RATE	
Smartweeds			6 to 12 oz/A	
Ladysthumb	Polygonum persicaria	4		
Pale	Polygonum lapathifolium	4		
Pennsylvania	Polygonum pensylvanicum	4		
Spotted Spurge	Euphorbia maculata	4		
Velvetleaf	Abutilon theophrasti	4		
Venice Mallow	Hibiscus trionum	4		
Waterhemps				
Common	Amaranthus rudis	2		
Tall	Amaranthus tuberculatus	2		

ADDITIONAL RESIDUAL WEED CONTROL

CHATEAU WDG maybe tank mixed with oryzalin (Surflan®), simazine or diuron for additional residual weed control. Always read and follow label use directions for all products being used.

PLEASE CONTACT VALENT U.S.A. CORPORATION AT 800-6-VALENT (682-5368) TO DETERMINE IF THIS USE IS REGISTERED IN YOUR STATE.

Copyright © 2011 by Valent U.S.A. Corporation

Chateau is a registered trademark of Valent U.S.A. Corporation Rely is a registered trademark of Bayer CropScience Surflan is a registered trademark of United Phosphorus, Inc.

Manufactured for:

Valent U.S.A. Corporation P. O. Box 8025 Walnut Creek, CA 94596-8025 www.valent.com

Made in U.S.A.

059639-00119.20110301.Chateau WDG.blueberry