

## UNITED STATES ENVIRONMENTAL PROTECTION AGENCY WASHINGTON, D.C. 20460

OFFICE OF PREVENTION, PESTICIDES AND TOXIC SUBSTANCES

MAR 19 2010

Mr. Roland L. Cargill Product Registration Specialist Fair Products, Inc. P.O. Box 386 Cary, NC 27512

RE: Notification of Net Contents Change 5 Gallon and 275 Gallon

EPA Registration Number: 51873-5 Date of Submission: February 12, 2010

Dear Mr. Cargill:

The Agency is in receipt of your Application for Pesticide Notification under Pesticide Registration Notice (PRN) 98-10 dated February 12, 2010, for the above mentioned product. The Registration Division (RD) has conducted a review of this request for its applicability under PRN 98-10 and finds that the actions requested fall within the scope of PRN 98-10. The label submitted with the application has been stamped "Notification" and will be placed in our records.

If you have any questions, please me directly at 703-305-6249 or Joyce Edwards of my staff at 703-308-5479.

Sincerely,

Linda Arrington

Notifications & Minor Formulations Team Leader Registration Division (7505P)

Office of Pesticide Programs

<b>\$EPA</b>	United States Environmental Protecti Washington, DC 20	•	Registra Amend  ✓ Other	
	Applicati	on for Pesticide - S	ection I	
1. Company/Product Number Fair Products, Inc / 518		2. EPA Product I Tony Kish	<b>Vanager</b>	3. Proposed Classification  None Restricted
Company/Product (Name)     Fair Products Inc. / Fair Tac		PM# 22		
5. Name and Address of App Fair Products, Inc. PO Box 386 Cary, NC 27512	licant (Include ZIP Code) is a new address	(b)(i), my produ	. 19713-18	ance with FIFRA Section 3(c)(3) tical in composition and labeling
	<del></del>	Section - II		
Notification - Explain  Explanation: Use addition	onse to Agency letter dated	Agency "Me To Other -	inted labels in repsons letter dated o" Application. Explain below.	MAR 1 9 2010
		Section - III		
1. Material This Product Will	Be Packaged In:	***************************************		<del></del>
Child-Resistant Packaging Yes No * Certification must be submitted	Unit Packaging  Yes  No  If "Yes"  Unit Packaging wgt.  No. per container	Water Soluble Packaging  Yes  ✓ No  If "Yes" No. p	J J	f Container  Metal Plastic Glass Paper Other (Specify)
3. Location of Net Contents    [✓ Label		tail Container gal jugs, 275 gal bulk	5. Location of La	bel Directions
6. Manner in Which Label is Plastic sleeve or glu	Affixed to Product Lithough Paper labels	greph C r glued ciled	Other	
		Section - IV		
Contact Point (Complete     Name     Roland L. Cargill	items directly below for identificati	on of individual to be contact  Title  Product Registration Spe		Telephone No. (Include Area Code) 919 467-1599

4. Typed Name

both under applicable law.

2. Signature

Roland L. Roland

I acknowledge that any knowlinglly false or misleading statement may be punishable by fine or imprisonment of

I certify that the statements I have made on this form and all attachments thereto are true, accurate and complete.

Product Registration Specialist

5. Date

2/11/10

Received c (Stamped)



# fair products; inc.

February 12, 2010 33

Tony Kish Product Manager, Team 2 Fungicide Branch; Registration Division Document/Processing Desk (AMEND) Office of Resticide Programs (7504P). U.S.Environmental Protection Agency Room S-4900 One Potomac Yard 2777 South Crystal Drive Arlington, VA: 22202-4501

Subject: Notification: Net/Contents/change:5/gallon/and/275/gallon/ EPA/Reg. No. 5:1873-5 Fair-Tac

Dear Tony:

Attached is the completed Notification (EPA-form 8570-19) for the subject Net Contents well as a copy of the updated labels

If you have any questions, please do not he sitate to contact me at (919) 467-1599 for b email carla@fairproductsinc.com

Sincerely

Product Registration Specialist

KX Cayll

Enclosed

FAIR-TAC/Front panel

## NOTIFICATION MAR 1 9 2010

## \*\*PROPOSED CHANGES IN RED\*\*

#### FAIR-TAC®

#### CONTACT TOBACCO SUCKER CONTROL AGENT

### **DANGER-(PELIGRO**

#### KEEP OUT OF REACH OF CHILDREN

PRECAUCION AL USUARIO: Si usted no entiende la etiqueta, busque a alguien para que se la explique a usted en detalle. (If you do not understand the label, find someone to explain it to you in detail)

#### **ACTIVE INGREDIENT:**


#### READ ENTIRE LABEL CAREFULLY BEFORE USING THIS PRODUCT

SEE SIDE PANEL FOR ADDITIONAL PRECAUTIONARY STATEMENTS
If not used in accordance with directions, plant injury or other undesirable results may occur.

Sold by
Fair Products, Inc., USA
Agri-Specialties Division
Post Office Box 386
Cary, North Carolina 27511
Telephone: (919) 467-8352

MADE IN U.S.A. EPA REG. NO. 51873-5 EPA EST. NO. 45671-NC-01 NET CONTENTS: 275 GALLONS 1040.9 LITERS

04081994V-2009P





FAIR-TAC/Left side panel, p.1

#### PRECAUTIONARY STATEMENTS

Hazards to humans and domestic animals

#### Danger

Corrosive. Causes irreversible eye damage. Do not get in eyes, on skin or on clothing. Wear protective eyewear, (goggles or face shield). Harmful if absorbed through skin or inhaled. Avoid contact with skin, eyes, or clothing. Avoid inhalation of mist. Wash thoroughly with soap and water after handling. Remove contaminated clothing and wash clothing before reuse.


#### **ENVIRONMENTAL HAZARDS**

Do not apply directly to water, to areas where surface water is present or to intertidal, areas below the mean high water mark. Do not apply this product through any type of irrigation system. Do not contaminate water when disposing of equipment wash waters.

	FIRST AID		
	FATTY ALCOHOLS (N-DECANOL)		
If In Eyes	<ul> <li>Hold eye open and rinse slowly and gently with water for 15-20 minutes.</li> <li>Remove contact lenses, if present, after the first 5 minutes, then continue rinsing eye</li> </ul>		
	<ul> <li>Remove contact lenses, if present, after the first 5 minutes, then continue rinsing eye</li> <li>Call a poison control center or doctor for treatment advice.</li> </ul>		
If On Skin or	Take off contaminated clothing.		
Clothing	Rinse skin immediately with plenty of water for 15-20 minutes.		
	Call a poison control center or doctor for treatment advice.		
If Swallowed	Call a poison control center or doctor for treatment advice.		
	Have person sip a glass of water if able to swallow.		
	Do not induce vomiting unless told to do so by the poison control center or doctor.		
	Do not give anything by mouth to an unconscious person		
If Inhaled	Move person to fresh air.		
	• If person is not breathing, call 911 or an ambulance, then give artificial respiration,		
	preferably by mouth-to-mouth, if possible.		
	Call a poison control center or doctor for treatment advice.		
	Hot Line Number		
	FATTY ALCOHOLS (N-DECANOL)		

Have the container or label with you when calling a poison control center or doctor or going for treatment. For emergency information on product call (919) 467-8352, Monday through Friday 9 am to 5 PM EST. After 5 PM call your poison control center or call the National Poison Control Hotline at 1-800-222-1222 for additional information.

NOTE TO PHYSICIAN: Probable mucosal damage may contraindicate the use of gastric lavage



FAIR-TAC/Left side panel, p. 2

#### **USE PRECAUTIONS**

#### PERSONAL PROTECTIVE EQUIPMENT

Some materials that are chemical-resistant to this product are listed below. If you want more options, follow the instructions for **CATEGORY C** on an EPA chemical resistance category selection chart.

#### APPLICATORS AND OTHER HANDLERS MUST WEAR:

- Long-sleeved shirt and long pants
- Chemical resistant gloves made of any waterproof material
- Shoes plus socks
- Protective eyewear.

Discard clothing and other absorbent materials that have been drenched or heavily contaminated with this product's concentrate. Do not reuse them. Follow manufacturer's instructions for cleaning and maintaining PPE. If no such instructions for washables, use detergent and hot water. Keep and wash PPE separately from other laundry.


#### **USER SAFETY RECOMMENDATIONS**

#### Users should:

- Wash hands before eating, drinking, chewing gum, using tobacco or using toilet.
- Remove clothing immediately if pesticide gets inside. Then wash thoroughly and put on clean clothing.
- Users should remove PPE immediately after handling this product. Wash outside of gloves before removing. As soon as possible, wash thoroughly and change into clean clothing.

#### **DIRECTIONS FOR USE**

It is a violation of federal law to use this product in a manner inconsistent with its labeling. Do not apply this product in a way that will contact workers or persons, either directly or indirectly through drift. Only protected handlers may be in the area during application. For any requirements specific to your State or Tribe, consult the agency responsible for pesticide regulation.



#### FAIR-TAC/Right side panel

#### AGRICULTURAL USE REQUIREMENTS

Use this product only in accordance with its labeling and the Worker Protection Standard, 40 CFR part 170. This standard contains requirements for the protection of agricultural workers on farms, forests, nurseries, and greenhouses, and handlers of agricultural pesticides. It contains requirements for training, decontamination, notification and emergency assistance. It also contains specific instructions and exceptions pertaining to the statements on this label about personal protective equipment (PPE), and restricted-entry interval. The requirements in this box only apply to uses of this product that are covered by the Worker Protection Standard.

## Do not enter or allow worker entry into treated areas during the Restricted Entry Interval (REI) of 24 hours.

PPE required for early entry into treated areas that is permitted under the Worker Protection Standard and that involves contact with anything that has been treated, such as plants, soil, or water, is:

- Coveralls over long sleeved shirt and long pants
- Chemical resistant gloves made of any waterproof material
- Shoes plus socks
- Protective eyewear.

#### STORAGE AND DISPOSAL

Do not contaminate water, food or feed by storage and disposal.

- 1. **PESTICIDE STORAGE** Do not stack over 2 pallets high. Store original containers in cool dry place away from food, water and feed.
- 2. PESTICIDE DISPOSAL Pesticide wastes are acutely hazardous. Improper disposal of excess pesticide, spray mixture, or rinsate is a violation of Federal Law. If these wastes cannot be disposed of by use according to label instructions, contact your State Pesticide or Environmental Control Agency, or the Hazardous Waste Representative at the nearest EPA Regional Office for guidance.
- 3. CONTAINER DISPOSAL Non-refillable containers. Do not use or refill this container. Offer for recycling if available. For container sizes of 5 gallons or less, triple rinse as follows: Empty the remaining contents into application equipment or a mix tank and draining for 10 seconds after the flow begins to drip. Fill the container ¼ full with water and recap. Shake for 10 seconds. Pour rinsate into application equipment or a mix tank or store rinsate for later use or disposal. Drain for 10 seconds after the flow begins to drip. Repeat this procedure two more times. For container sizes greater than 5 gallons, triple rinse as follows: empty the remaining contents into application equipment or a mix tank. Fill the container ¼ full with water. Replace and tighten closures. Tip container on its side and roll it back and forth, ensuring at least one complete revolution, for 30 seconds. Stand the container on its end and tip it back and forth several times. Turn the container over onto its other end and tip it back and forth several times. Empty the rinsate into application equipment or a mix tank or store rinsate for later use or disposal. Repeat the procedure two more times.
- 4. GENERAL Consult federal, state or local disposal authorities for approved alternative procedures in your area



FAIR-TAC/Rear panel, p.1

FAIR-TAC is an effective contact sucker control agent which goes to work promptly (usually within a period of one hour) to kill tobacco suckers. FAIR-TAC is mixed with water to form a milky emulsion, which is then applied as a coarse spray directly on to the suckers. In a period of about one-hour the contacted suckers turn brown to black and costly and tedious hand suckering is eliminated.

For maximum sucker control FAIR-TAC applications are followed within 7-10 days by systematic maleic hydrazide (MH) type sucker control agents such as FST-7, FAIR 80 SP, FAIR 30 or FAIR PLUS applied in accordance with directions.

#### **DIRECTIONS**


Top the tobacco plants when they are in the late button or early flower stage and remove by hand any suckers which are over one inch. Plants that are leaning must be straightened so that the spray flows down the stalk evenly and contacts each sucker. The plants should be sprayed with FAIR-TAC within one day after topping and not later than two days.

FAIR-TAC can be applied at any time during the day up to early evening before the leaves begin to close but it is best to wait until the dew is dried if the spray is applied in the early morning. Spraying during the bright noonday sun at atmospheric temperatures above 90 F should be avoided since injury to the top tender leaves may result. In this case, it is recommended that spraying be delayed until the afternoon when the plants have recovered from wilt. Do not apply FAIR-TAC when the wind velocity is high enough to turn over the top leaves since injury may result from the application to the tender underside of the tobacco leaf. Do not apply during a rain or when the leaves are still wet. When properly sprayed on tobacco plants, FAIR-TAC will be effective if it has at least one hour to act before being washed off by rain. Do not apply during periods of high heat or if plants are under excessive stress.

Usually one application of FAIR-TAC will give good control of both primary and secondary suckers and produce excellent leaf quality. However, a dual treatment of FAIR-TAC is recommended 7 to 10 days apart to allow time for uneven crops to become uniform. For season long sucker control, these treatments should be followed by a maleic hydrazide (MH) product (such as FST-7, FAIR 80 SP FAIR 30 or FAIR PLUS) treatment applied within 7-10 days of the last FAIR-TAC treatment in accordance with instructions.

#### **BURLEY and FLUE CURED TOBACCO:**

Add 50 gallons of water to 1.5 to 2 gallons of FAIR-TAC. For smaller quantities, add one gallon of water to 5 to 6 ounces of FAIR-TAC. Always add water to the FAIR-TAC, not the reverse. Apply with diluted emulsion at the rate of 50 gallons per acre of tobacco. Take care to observe that the emulsion is running down the tobacco stalk and wetting the suckers properly.



FAIR-TAC/Rear panel, p.2

#### **DARK TOBACCO**

Add one gallon of water to 7 to 8 ounces of FAIR-TAC. Always add water to the FAIR-TAC, not the reverse. Take care to observe that the emulsion is running down the tobacco stalk and wetting the suckers properly.

When applying FAIR-TAC with power equipment, use a coarse spray (TG-3 full cone tips or larger) three nozzles per row. Ideally, one TG-5 nozzle should be directed downward, over the center of the row and two TG-3 nozzles should be 11 inches on either side directed at or slightly above the top of the stalk. FAIR-TAC should be applied from a height of about 12-16" above the top of the taller stalks of tobacco. Keep the boom pressure at 20-25 lbs. and do not exceed 25 lbs. pressure. Operate the vehicle at a speed of 2 to 3 miles per hour and apply 50 gallons of diluted emulsion per acre of tobacco.

When using a hand-held or knapsack type sprayer, be sure to use a coarse spray and direct the spray downward at the top of the stalk about 6 inches above the top leaves. Apply enough diluted emulsion to get run down to the bottom of each plant. Not much tank pressure is needed. Do not exceed 20 lbs. of pressure.

#### **NOTES**

- 1. Mix well prior to use and, if allowed to stand during use, mix again before applying since the diluted emulsion may separate on standing.
- 2. Do not use on Burley tobacco during periods of high heat and humidity or under conditions which favor the spread of tobacco diseases.
- 3. Usage according to the directions outlined has resulted in adequate sucker control with very little or no leaf injury. Application not in accordance with the directions may lead to injury of leaves or improper sucker control.
- 4. Make sure spray equipment is clean before using.

WARRANTY STATEMENT: Seller's guarantee shall be limited to the terms of the label, and subject thereto the buyer assumes any risk to persons or property arising out of use or handling and accepts the product on these conditions.

