45639 209

NOTIFICATION

FICA	TION		343	N E	1061
		_	7 7 7 7 6		IV.

Please read instructions on r	everse before completing form.		Form Approved.	OMB No. 2070-0060	. Approval expires 05-31-98
\$EPA	United States Environmental Protectio			Registration Amendment	OPP Identifier Number 25557
	Washington, DC 204	60	X	Other	
	Applicatio	n for Pestici	de - Section		1. 一型原门
1. Company/Product Number 45639-208		A residence of the second	Product Manager	3. P	roposed Classification
4. Company/Product (Name) PROSTAR 70WP		PM#	21		None Restricted
5. Name and Address of App AgrEvo USA Compa 2711 Centerville Wilmington, DE	ny Road	(b)(i), r to: EPA		illar or identical in ci	FIFRA Section 3(c)(3)
		Section -	II ·		
Amendment - Explain Resubmission in respo	onse to Agency letter dated		Final printed labe Agency letter da "Me Too" Applio Other - Explain b	ed ation.	AUG 5 1 1999
provisions of PR No been made to the la stand that it is a	visions per PR Notice 9 otice 98-10 and EPA regaled abeling or the confider violation of 18 U.S.C. derstand that if this n	ulations at itial statem Sec. 1001 iotification	40 CFR 152 ment of form to willfull is not con	46, and no ot la of this pr make any fal	her changes have oduct. I under- se statement to
		Section -			图 为一个 计算量
1. Material This Product Will	Be Packaged In:		1 10 1	المراجع	A PRINCIPAL REPORT OF
Child-Resistant Packaging Yes No	Unit Packaging Yes No	Water Soluble F	Packaging	2. Type of Containe Metal Plastic Glass	
Certification must be submitted	If "Yes" No. per Unit Packaging wgt. container	If "Yes" Package wgt	No. per container	Paper Other (Specify)
3. Location of Net Contents I	nformation 4. Size(s) Ret	ail Container	5. La	cation of Label Directi	ons A A Company
Label C	onteiner	建建物 城市		On Labeling accor	mpenying product
6. Manner in Which Label is	Affixed to Product Lithogr Paper Stencil	raph glued ed	Other		
The state of the s	Section 1985	Section - I	V ATOMES	The state of the s	
1. Contact Point (Complete	items directly below for identification	n of individual to b	e contacted, if nec	essary, to process thi	s application.)
Name Jacob J. Vukic	h	Tide Manager, Reg	gulatory Aff		ne No. (include Area Code) 892-3048
	Certifica ments I have made on this form and y knowingly false or misleading stat aw.	all attachments th			6. Date Application Received
2. Signature	when		gulatory Aff	airs	
Jacob J. Jukic		5. Date August	24, 1999		

August 24, 1999

Mary Waller – Fungicide Branch Document Processing Desk Office of Pesticide Programs US Environmental Protection Agency 1921 Jefferson Davis Highway Crystal Mall 2, Room 266A Arlington, VA 22202

Dear Ms. Waller:

Subject:

PROSTAR 70WP (EPA Reg. No. 45639-208)

NOTIFICATION of Label Revisions

AgrEvo USA Company is hereby notifying the Agency of revisions to labeling for PROSTAR 70WP (EPA Reg. No. 45639-208). Specifically, the following changes have been made to the label:

- The phrase "outdoor container and field grown nursery stock" has been changed to read "outdoor container and field – grown ornamental nursery stock". The word "ornamental" has been added to provide clarification for the user where ever this phrase appears on the label
- Verbiage has been added to provide the user with further information on the use of the water soluble packets. Specifically,

"This outer protective container contains PROSTAR 70WP in eight water-soluble packets. The packets in this pouch will dissolve in water, allowing contents to wet. After opening the pouch, immediately drop the required number of unopened packets into the partially filled sprayer or mix tank, and reseal pouch if unused packets remain. Do not handle the soluble packets or expose them to moisture, since this may cause rupturing."

To facilitate this notification, enclosed are the following:

- A completed "Application for Pesticide", EPA Form 8570-1, OPP Identifier Number 255557
- One (1) copy of revised PROSTAR 70WP labeling with the changes highlighteds for quick reference

Mary Waller Page 2 August 24, 1999

• Five (5) copies of revised PROSTAR 70WP labeling for Agency files

If you have any questions regarding this notification, or any aspect of the registrations of PROSTAR products, please call me at 302-892-3048, or send a fax to 302-892-3099. Best regards.

Sincerely, -

Jacob J. Vukich


Manager, Regulatory Affairs

JJV/sle 24-11999.doc OPP Identifier Number: 255557

Section II - Explanation (cont'd):

PR Notice 98-10 and 40CFR 152.46, this product may be in violation of FIFRA and I may be subject to enforcement action and penalties under sections 12 and 14 of FIFRA.

NOTIFICATION AUG 3 1 1999





NOTIFICATION


AUG 3 1 1999

ProStar[®] 70WP

FUNGICIDE

IN WATER SOLUBLE PACKAGING*

or BULK PACK



- For Use On Turf
- A Systemic Fungicide in Water-Soluble Packets for Management of Foliar, Soilborne, Cutting and Bulb Diseases Caused by Basidiomycete Fungi in Greenhouses, Saran and Shade Houses, Outdoor Container and Field-Grown Ornamental Nursery Stock.
- This outer protective container contains ProStar 70WP in eight water-soluble packets. The packets in this pouch will dissolve in water, allowing contents to wet. After opening the pouch, immediately drop the required number of unopened packets into the partially filled sprayer or mix tank, and reseal pouch if unused packets remain. Do not handle the soluble packets or expose them to moisture, since this may cause rupturing.*

ACTIVE INGREDIENT:

Flutolanil: N-[3-(1-methylethoxy)phenyl]-

2-(trifluoromethyl) benzamide

INERT INGREDIENTS:

70.0% 30.0%

TOTAL 100.0%

Manufactured under license from Nihon Nohyaku Co. Ltd., Tokyo, Japan.

EPA Reg. No. 45639-208

EPA Est. No. (including but not limited to

67545-AZ-01]

KEEP OUT OF REACH OF CHILDREN CAUTION

FIRST AID

IF ON SKIN: Wash with plenty of soap and water. Get medical attention.

IF IN EYES: Flush eyes with plenty of water Call a physician if irritation persists.

NET CONTENTS: [including 1 Lb. or 35 LL] .

^{*}When packaged in one-pound or one-ounce water-soluble bags.

IN CASE OF MEDICAL, ENVIRONMENTAL, OR TRANS-PORTATION EMERGENCIES OR INQUIRIES, CALL 1-800-471-0660 (24 HOURS/DAY).

FOR PRODUCT INFORMATION, CALL TOLL-FREE: 1-800-331-2867

PRECAUTIONARY STATEMENTS HAZARDS TO HUMANS AND DOMESTIC ANIMALS CAUTION

Causes moderate eye irritation. Harmful if absorbed through the skin. AVOID contact with eyes, skin or clothing.

PERSONAL PROTECTIVE EQUIPMENT (PPE) Applicators and other handlers must wear:

- · Long-sleeved shirt and long pants
- Waterproof gloves
- · Shoes plus socks

USER SAFETY RECOMMENDATIONS

Do not eat, drink, smoke, or chew gum or tobacco while handling this product and until hands and face are thoroughly washed with soap and water. Do not use the toilet before thoroughly washing hands.

If this product penetrated through your clothing or personal protective equipment, stop handling this product immediately, remove the clothing and equipment, wash your body thoroughly, and put on clean clothing and equipment before resuming the handling activity.

After handling this product, remove personal protective equipment immediately. Wash the outside of gloves before taking them off. Shower or wash thoroughly and change into clean clothing as soon as possible.

Discard clothing and personal protective equipment that cannot be reused, including clothing and other absorbent materials that have been drenched or thoroughly contaminated with this product's concentrate. Otherwise, wash clothing and personal protective equipment (including both the inside and outside of gloves) before each day of reuse according to manufacturer's directions or, if no such directions, in detergent and hot water. Keep and wash them separately from other laundry.

ENGINEERING CONTROLS STATEMENT

When handlers use closed systems, enclosed cabs, or aircraft in a manner that meets the requirements listed in the Worker Protection Standard (WPS) for agricultural pesticides [40CFR Part 170.240(d)(4–6)], the handler requirements may be reduced or modified as specified in the WPS.

ENVIRONMENTAL HAZARDS

This product is toxic to aquatic invertebrates. For terrestrial uses, do not apply to water, areas where surface water is present or to intertidal areas below the mean high water mark. Do not contaminate water when disposing of equipment washwaters.

This labeling MUST be in possession of the user at the time of pesticide application.

STORAGE AND DISPOSAL

STORAGE: Store in a cool, dry place.

PESTICIDE DISPOSAL: Do not contaminate water, food or feed by storage or disposal. Wastes resulting from the use of this product may be disposed of on site or at an approved waste disposal facility.

CONTAINER DISPOSAL

When Packed in Water-Soluble Containers:

Completely empty box into application equipment, then dispose of box in a sanitary landfill or by incineration; or, if allowed by State and local authorities, by burning. If burned, stay out of smoke.

DO NOT REUSE THIS CONTAINER, DESTROY WHEN EMPTY.

When Packed in 35 lb. Drums:

TRIPLE RINSE (or equivalent), then offer for recycling or reconditioning; or puncture and dispose of in a sanitary landfill, or by incineration; or, if allowed by State and local authorities, by burning. If burned, stay out of smoke.

DO NOT REUSE THIS CONTAINER.

DIRECTIONS FOR USE

It is a violation of Federal law to use this product in a manner inconsistent with its labeling.

AGRICULTURAL USE REQUIREMENTS

Use this product only in accordance with its labeling and with the Worker Protection Standard, 40 CFR Part 170. This Standard contains requirements for the protection of agricultural workers on farms, forests, nurseries, and greenhouses, and handlers of agricultural pesticides. It contains requirements for training, decontamination, notification, and emergency assistance. It also contains specific instructions and exceptions pertaining to the statements on this label about personal protective equipment (PPE) and restricted-entry interval.

Do not apply this product in a way that will contact workers or other persons, either directly or through drift. Only protected handlers may be in the area during application. For any requirements specific to your State or Tribe, consult the agency in your State responsible for pesticide regulation.

The requirements in this box only apply to uses of this product that are covered by the Worker Protection Standard.

Do not enter or allow worker entry into treated areas during the restricted entry interval (REI) of 12 hours.



PPE required for early entry to treated areas that is permitted under the Worker Protection Standard and that involves contact with anything that has been treated, such as plants, soil, or water, is:

- Coveralls
- Gloves
- · Shoes plus socks

NONAGRICULTURAL USE REQUIREMENTS

The requirements in this box apply to uses of this product that are not within the scope of the Worker Protection Standard for agricultural pesticides (40 CFR Part 170). The WPS applies when this product is used to produce agricultural plants on farms, forests, nurseries, or greenhouses.

GENERAL INFORMATION FOR USE ON TURF

PROSTAR® 70WP is a systemic fungicide recommended for control of diseases of turf caused by Basidiomycetes fungi. This product should be used particularly for control of *Rhizoctonia* Brown Patch, and has excellent safety on Kentucky bluegrass, creeping bentgrass, perennial ryegrass, red fescue, tall fescue, bermudagrass, St. Augustinegrass, and zoysiagrass.

When used on turf, do not apply this product through any type of irrigation system.

APPLICATION AND DOSAGE

Apply the recommended amount of PROSTAR 70WP fungicide in 2 to 5 gallons of water per 1,000 square feet as a broadcast application, unless otherwise specified. (See Fairy Ring directions.) Add appropriate amount of water to the spray tank.

When Packed in Water-Soluble Bags: Drop the water soluble bag into the tank, and allow the bag to dissolve for 5 minutes prior to agitation. The bag may float, but do not disturb it. Agitation may be started once the bag begins to disintegrate in the spray tank solution.

If PROSTAR 70WP is to be tank mixed with an appropriately labeled fungicide or other product to control another pest, add PROSTAR 70WP first.

When Packed in Water-Soluble Bags: After the PROSTAR 70WP bag is completely dissolved, add the mixture partner.

Prior to spraying with a tank mixture not specified on this label, it is advisable to determine if the products are physically compatible.

For best results, spray the treated area uniformly, using equipment such as flat fan nozzles. Use 50-mesh or larger screens. Avoid mowing for 24 hours after application and do not irrigate until spray has dried on grass, unless otherwise noted. When nonlabeled diseases are also present, PROSTAR 70WP may be tank mixed with appropriate labeled fungicides if the products are physically compatible.

	DOSAGE T	ABLE*	
Disease	Rate of ProStar 70WP per 1000 sq. ft.	Coverage (ft²) per 1 lb. of ProStar 70WP	Timing (days)
Brown Patch (Preventative) (Curative)	1.5–2.2 oz 3.0 oz.	11,000–7,500 5,500	14–21 14
Fairy Ring (Preventative) (Curative)	2.2 oz. 4.5 oz.	7,500 3,500	21–28 30
Red Thread/ Pink Patch Yellow Patch/ Southern Blight	1.5 oz.	11,000	21-28
Gray Snow Mold	3.0 oz. 3.75 oz. 4.5 oz.	5,500 4,500 3,500	Prior to permanent snow cover
Large Brown Patc	h 2.2 oz.	7,500	30

^{*}See specific directions for each disease below.

BROWN PATCH (Rhizoctonia solani):

Preventative: Apply 1.5 to 2.2 oz. of PROSTAR 70WP fungicide per 1,000 square feet in 2 to 5 gallons of water prior to initial signs of disease development. Repeat after a 14 to 21 day interval if conditions favor disease development.


Curative: For turf with active brown patch, apply 3.0 oz. of PROSTAR 70WP fungicide per 1000 square feet in 2 to 5 gallons of water. Make a second application 14 to 21 days later, if conditions favor disease development.

Tank Mixes:

- PROSTAR 70WP fungicide does not control dollar spot.
 If Sclerotinia dollar spot and brown patch occur simultaneously, tank mix PROSTAR 70WP at 1.5 oz. per 1000 square feet in 2 to 5 gallons of water with other registered fungicides, such as PCNB, Bayleton®, Banner®, Eagle®, or Sentinel®, to control both diseases. Repeat application 21 to 28 days later if needed.
- PROSTAR 70WP fungicide does not control gray leaf spot, Curvularia leaf spot, or algae. In areas where these problems occur simultaneously with brown patch, tank mix appropriate fungicides at recommended rates with PROSTAR 70WP.
- Follow the label directions for the most restrictive of label limitations and precautions. This product cannot be mixed with any product containing a label prohibition against such mixing.

When Packed in Water-Soluble Bags:

PRECAUTION: Do not use water-soluble PVA packets in a tank mix with products that contain boron, or that release free chlorine. The resultant reaction of PVA and boron or free chlorine is a plastic which is not soluble in water or solvents such as oils, kerosene, gasoline, or alcohol.



FAIRY RING

(including Marasmius spp., Lepiota spp., Agaricus spp.): Preventative: PROSTAR 70WP fungicide, applied in 10 to 50 gallons of water at 2.2 oz. per 1000 square feet, may suppress the development of fairy ring caused by various basidiomycete pathogens. A second application may be made at a 21- to 28-day interval using the same dosage rate.

Curative: PROSTAR 70WP fungicide, applied in 10 to 50 gallons of water at 4.5 oz. per 1000 square feet, may suppress the development of fairy ring caused by various basidiomycete pathogens. Application should be made to the affected area at the first sign of ring development (greening, death of turf, mushrooms). Symptom suppression may be temporary and symptoms may reoccur. In these cases, a second application at 4.5 oz. per 1000 square feet is suggested, not less than 30 days after the first application. Aerification prior to subsurface applications has been beneficial in some cases. Use of a nonionic surfactant in combination with PROSTAR 70WP is recommended. Treated areas should be irrigated prior to and after application with sufficient water to maintain growth of turf. Disease control is improved if turf is maintained at optimum fertility levels after symptom development. Turf that has been damaged extensively by fairy ring development may have to be reseeded. Do not treat more than 10,000 square feet per acre of turf area.

RED THREAD (Laetisaria fuciformis), PINK PATCH (Limonomyces roseipellis), YELLOW PATCH (Rhizoctonia cerealis), and SOUTHERN BLIGHT (Sclerotium rolfsii):

Apply 1.5 oz. PROSTAR 70WP fungicide per 1,000 square feet in 2 to 5 gallons of water prior to or after initial signs of disease development and repeat after 21 to 28 days if needed.

GRAY SNOW MOLD (Typhula spp.):

Apply 3.0 to 4.5 oz. of PROSTAR 70WP fungicide per 1,000 square feet of green or tee area in 2 to 5 gallons of water in the fall prior to permanent snow cover. Use of a wetting agent has proven beneficial. If Pink Snow Mold (Fusarium nivale) is also suspected, PROSTAR 70WP may be tank mixed with products labeled for control of that disease, such as PCNB, Bayleton, or Banner. Prior to application, both products should be mixed in small volumes to ascertain physical compatibility. Do not treat more than 10,000 square feet per acre of turf area.

LARGE BROWN PATCH (Rhizoctonia solani) of ZOYSIAGRASS (formerly Zoysia Patch):

Apply PROSTAR 70WP fungicide in the fall or spring for control of large brown patch on zoysiagrass. Disease control is more effective if made prior to or after initial symptom development. Apply 2.2 oz. of PROSTAR 70WP per 1000 square feet in 2 to 5 gallons of water and repeat 30 days later if symptoms persist. A nonionic surfactant is recommended for best results. Fall applications may suppress disease development in the following spring.

USE PRECAUTIONS

For use rates over 2.2 oz. per 1,000 square ft., do not apply PROSTAR 70WP fungicide within 100 ft. of any estuary or marine habitat or within 100 feet of any ditches, drainage tiles, or other waterways that drain directly into (within ½ mile of) estuaries or marine habitats.

Apply no more than a combined total of 4.5 oz. PROSTAR 70WP per 1000 square feet as a broadcast application during a single growing season.

FOR USE IN GREENHOUSES, SARAN AND SHADE HOUSES, OUTDOOR CONTAINER, AND FIELD-GROWN ORNAMENTAL NURSERY STOCK

GENERAL INFORMATION

PROSTAR 70WP is a systemic fungicide, packaged in water soluble bags, that, when mixed with the appropriate volume of water, will provide systemic, preventative, and curative activity in the management of foliar, soilborne, and propagative diseases caused by rusts, species of *Rhizoctonia*, and *Sclerotium rolfsii*.

Although PROSTAR 70WP can be curative, application is suggested on a preventative basis at all sites of use where applicable when conditions are optimum for disease development or past history indicates disease development is imminent. When used as a curative treatment, apply PROSTAR 70WP at the highest recommended concentration or rate allowed according to label directions.

Add the appropriate number of PROSTAR 70WP water soluble packets to a partially filled spray or drench tank. The bags may float, but do not disturb them. Allow the bags to dissolve for 5 minutes prior to agitation and filling the tank to final volume. Maintain continuous agitation throughout application and apply with properly calibrated spray equipment using 50-mesh or larger screens.

If PROSTAR 70 WP fungicide is tank mixed with other labeled plant protection products, add PROSTAR 70WP first. After the PROSTAR 70WP bags are completely dissolved, add the mixture partners.

Failure to follow the direction for use and precautions on this label may result in poor disease control or plant injury.

For foliar applications, apply the spray mixture to runoff.

Make no more than 4 applications of PROSTAR 70WP per year to ornamental plantings.

CHEMIGATION INFORMATION

Apply this product only through pressurized drench (flood), sprinkler, or drip (trickle) irrigation systems. Do not apply this product through any other type of irrigation systems.

Crop injury, lack of effectiveness, or illegal pesticide residues in the crop can result from nonuniform distribution of treated water.

If you have questions about calibration, you should contact State Extension Service specialists, equipment manufacturers, or other experts.

Do not connect any irrigation system (including greenhouse systems) used for pesticide application to a public water system unless the pesticide label-prescribed safety devices for public water systems are in place.

A person knowledgeable of the chemigation system and responsible for its operation or under the supervision of the responsible person, shall shut the system down and make necessary adjustments should the need arise.

Pesticide supply tanks are recommended for the application of this product. See label instructions for dilution use rates and timing of application. Agitate continuously during application.

OVERHEAD, MICROJET, OR DRIP IRRIGATION

PROSTAR 70WP alone or in tank mixture with other pesticides which are registered for overhead, microjet, or drip application may be applied in irrigation water at rates recommended on this label. Follow the label directions for the most restrictive of label limitations and precautions. This product cannot be mixed with any product containing a label prohibition against such mixing.

Apply this product only through an overhead, microjet, or drip irrigation system. Do not apply this product through any other type of irrigation system. Plant injury or lack of effectiveness can result from nonuniform distribution of treated water. If you have questions about calibration, you should contact State Extension specialists, equipment manufacturers, or other experts. Do not connect an irrigation system (including greenhouse systems) used for pesticide application to a public water system unless the pesticide label-prescribed safety device for public water systems are in place. A person knowledgeable of the chemigation system and responsible for its operation, or under the supervision of the responsible person, shall shut the system down and make necessary adjustments should the need arise. Public water system means a system for the provision to the public of piped water for human consumption if such system has a least 15 service connections or regularly serves an average of at least 25 individuals daily or at least 60 days out of the year.

OPERATION INSTRUCTIONS

- The system must contain a functional check valve, vacuum relief valve, and low pressure drain appropriately located on the irrigation pipeline to prevent water source contamination from back flow. Chemigation systems connected to public water systems must contain a functional, reduced-pressure zone, back-flow preventer (RPZ) or the functional equivalent in the water supply line upstream from the point of pesticide introduction. As an option to the RPZ, the water from the public water system should be discharged into a reservoir tank prior to pesticide introduction. There shall be a complete physical break (air gap) between the outlet end of the fill pipe and the top or overflow rim of the reservoir tank of at least twice the inside diameter of the fill pipe.
- The pesticide injection pipeline must contain a functional, automatic, quick-closing check valve to prevent the flow of fluid back toward the injection pump.
- The pesticide injection pipeline must also contain a functional, normally closed, solenoid-operated valve located on the intake side of the injection pump and connected to the system interlock to prevent fluid from being withdrawn from the supply tank when the irrigation system is either automatically or manually shut down.
- The system must contain functional interlocking controls to automatically shut off the pesticide injection pump when the water pump motor stops.

- The irrigation line or water pump must include a functional pressure switch which will stop the water pump motor when the water pressure decreases to the point where pesticide distribution is adversely affected.
- Systems must use a metering pump, such as a positive displacement injection pump (e.g., diaphragm pump) effectively designed and constructed of materials that are compatible with pesticides and capable of being fitted with a system interlock.
- Do not apply when wind speed favors drift beyond the area intended for treatment.
- Prepare a mixture with a minimum of 1 gallon of water per 1 ounce water soluble packet of PROSTAR 70WP, and inject this mixture into the system. Injecting a larger volume of a more dilute mixture per hour will usually provide more accurate calibration of metering equipment. Maintain sufficient agitation to keep the fungicide in suspension.
- Meter into irrigation water during the beginning of the irrigation cycle.
- With overhead or microjet systems, apply enough water to thoroughly wet the potting media.

Precaution for irrigation applications: Where distribution patterns do not overlap sufficiently, unacceptable control may result. Where distribution patterns overlap excessively, injury to desirable plants may result.

USE PRECAUTIONS

NOTICE: Do not use water-soluble PVA packets in a tank mix with products that contain boron, or that release free chlorine. The resultant reaction of PVA and boron or free chlorine is a plastic which is not soluble in water or solvents such as oils, kerosene, gasoline, or alcohol.

NOTICE TO USER: PROSTAR 70WP fungicide has shown acceptable plant tolerance to the specific genera and species listed on this label. Due to the large number of species and varieties of ornamentals and nursery plants, it is impossible to test every one for tolerance to PROSTAR 70WP. Neither the Manufacturer nor the Seller has determined whether or not PROSTAR 70WP can be used safely on ornamental plants not specified on this label. For plants not specified on the label, trial applications should be at the highest labeled concentrations to at least 25 plants. Apply 3 times at 14-day intervals (foliar) and twice at a 28-day interval (drench). Observe for phytotoxicity prior to each application and 2 weeks after final application.

PLANT TYPE	Such as, but not limited to
Herbaceous Bedding	Geranium, Petunia, Snapdragon
Flowering	Chrysanthemum, Hollyhock, Iris, Lily, Poinsettia
Tropical Foliage	English Ivy, Pothos, Fern
Woody Ornamentals	Azalea, Holly, Pittosporum, Rose
Evergreen Trees	Douglas fir, Cedar
Flowering Trees	Crabapple, Hawthorne
Non-Bearing Fruit Trees	Pear, Apple

FOLIAR SPRAY APPLICATION

MIXING AND APPLICATION INSTRUCTIONS:

Add the appropriate amount of PROSTAR 70WP fungicide to a partially filled tank and follow previous instructions.

ADJUVANT ADDITION:

Use of a compatible surfactant may improve coverage and uptake. Often, the addition of surfactants (wetting agents) will aid in the performance of plant protection products under certain conditions. Generally, surfactants (wetting agents) are not required with PROSTAR 70WP fungicide where adequate spray coverage is achieved. Should inadequate spreading of the PROSTAR 70WP spray occur, the addition of a surfactant (wetting agent) may be considered. If addition is warranted, trial applications must be followed, using the instructions in the section above, Notice to User, as phytotoxicity can result from such additions.

Disease Controlled	Ounces of PROSTAR 70WP Per 100 gallons	Spray Intervals In Days
Rusts	3 to 6	14 to 21
Foliar Rhizoctonia	3 to 12	14 to 21

SOIL DRENCH APPLICATIONS

MIXING AND APPLICATION INSTRUCTIONS:

Add the appropriate amount of PROSTAR 70WP fungicide to a partially filled tank and follow previous instructions. Maintain continuous agitation throughout application.

DISEASE(S) CONTROLLED AND APPLICATION CONCENTRATION/RATES:

PROSTAR 70WP fungicide will prevent and provide curative activity against species of Rhizoctonia and Sclerotium rolfsii. If needed, retreat with PROSTAR 70WP 21 to 28 days after the initial application. Apply PROSTAR 70WP at 3 to 6 oz per 100 gallons. Applications to ground and raised beds should be delivered at 1 pint per square foot (4 inch depth or less) and 2 pints per square foot for depths greater than 4 inches.

To containers, use the following recommended volumes per container size listed:

Container Size (Type)	Application Volume Per Square Foot Or Container Size
seedling trays	1 pt/sq. ft.
<4 inch	1 pt/sq. ft.
4 inch	2 fl. oz.
5 inch	21/2 fl oz.
6 inch	61/2 fl. oz.
7 inch	81/2 fl. oz.
8 inch	11 fl. oz.
9 inch	14 fl. oz.
10 inch	17½ fl. oz.

Note: Above 10 inches in nursery container production, a drench volume of 21/2 to 3 pints per square foot of surface area may be required.

CUTTING & BULB DIP

MIXING APPLICATION INSTRUCTIONS:

Add the appropriate amount PROSTAR 70WP fungicide to a partially filled tank and follow previous instructions. During dipping period, keep PROSTAR 70 WP suspension under constant agitation.

CUTTING AND BULB DISEASE(S) CONTROLLED AND APPLICATION CONCENTRATIONS:

PROSTAR 70 WP fungicide will prevent and provide curative activity against species and Rhizoctonia and Sclerotium rolfsii. Use at 3 to 6 oz per 100 gal.

Immerse cuttings for 5 minutes, remove and allow to drain and preferably dry prior to planting. Wear clothing outlined in PPE requirements for applicators and other handlers.

With bulbs, corms, and rhizomes, dip cleaned units for 5 minutes and allow to dry prior to planting, as well as following previously stated PPE requirements.

TRADEMARK INFORMATION

ProStar is a registered trademark of AgrEvo USA Company. Bayleton is a registered trademark of Bayer Corporation Banner and Sentinel are registered trademarks of Novartis Eagle is a registered trademark of Rohm & Haas Company





IMPORTANT: READ BEFORE USE

By using this product, user or buyer accepts the following conditions, warranty, disclaimer of warranties and limitations of liability.

CONDITIONS: The directions for use of this product are believed to be adequate and should be followed carefully. However, because of extreme weather and soil conditions, manner of use and other factors beyond AgrEvo USA Company's control, it is impossible for AgrEvo USA Company to eliminate all risks associated with the use of this product. As a result, crop injury or ineffectiveness is always possible. All such risks shall be assumed by the user or buyer.

DISCLAIMER OF WARRANTIES: THERE ARE NO WARRANTIES, EXPRESS OR IMPLIED, OF MERCHANTABILITY OR OF FITNESS FOR A PARTICULAR PURPOSE OR OTHERWISE, WHICH EXTEND BEYOND THE STATEMENTS MADE ON THIS LABEL. No agent of AgrEvo USA Company is authorized to make any warranties beyond those contained herein or to modify the warranties contained herein. AgrEvo USA Company disclaims any liability whatsoever for incidental or consequential damages, including, but not limited to, liability arising out of breach of contract, express or implied warranty (including warranties of merchantability and fitness for a particular purpose), tort, negligence, strict liability or otherwise.

LIMITATIONS OF LIABILITY: THE EXCLUSIVE REMEDY OF THE USER OR BUYER FOR ANY AND ALL LOSS-ES, INJURIES OR DAMAGES RESULTING FROM THE USE OR HANDLING OF THIS PRODUCT, WHETHER IN CONTRACT, WARRANTY, TORT, NEGLIGENCE, STRICT LIABILITY OR OTHERWISE, SHALL NOT EXCEED THE PURCHASE PRICE PAID, OR AT AGREVO USA COMPANY'S ELECTION, THE REPLACEMENT OF PRODUCT.

© AgrEvo USA Company, 1997



AgrEvo USA Company Little Falls Centre One 2711 Centerville Road Wilmington, DE 19808 Phone: (302) 892-3000

www.agrevo-green.com



