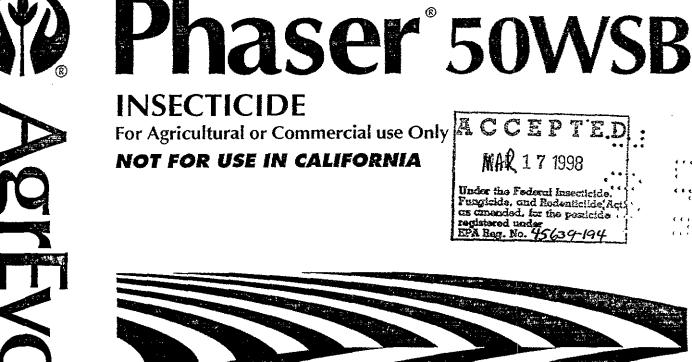
PM 13 45639-194 311/98

1/20







Specimen Labe

ACTIVE INGREDIENT:

Endosulfan (hexachlorohexahydromethano-2,4,3-benzodioxathiepin-3-oxide) 50.0% **INERT INGREDIENTS:**** 50.0% TOTAL 100.0%

EPA Reg. No. 45639-194

KEEP OUT OF REACH OF CHILDREN

DANGER — PELIGRO POISON

Si usted no entiende la etiqueta, busque a alguien para que se la explique a usted en detalle. (If you do not understand the label, find someone to explain it to you in detail.)

STATEMENT OF PRACTICAL TREATMENT

MAR 1 7 1998

Under the Federal Insecticide Fungicide, and Rodenticilde Aqt cs cmended, for the pesticide

egistered under IPA Beg. No. 4

IF SWALLOWED: Call a physician or Poison Control Center immediately. Vomiting should be induced only under medical supervision. Drink one or two glasses of water and induce vomiting by touching the back of the throat with finger, or by giving 1 ounce of syrup of ipecac, if available. If person is unconscious or convulsing, do not give anything by mouth and do not induce vomit-

IF INHALED: Remove victim to fresh air. Apply artificial respiration if indicated. Get medical attention.

IF ON SKIN: Remove contaminated clothing and wash with soap and water. Get medical attention.

IF IN EYES: Flush eyes with plenty of water. Call a physician if irritation persists.

NOTE TO PHYSICIAN: Endosulfan is a central nervous system stimulant absorbable by mouth, inhalation or through contact with skin. It may cause convulsions. There is no specific antidote. Diazepam I.V. is the drug of choice. Barbituric acid derivatives such as phenobarbital may be used additionally. A neuromuscular blocking agent may be used if convulsions persist. This type of drug may be used only if complete control of respiration can be maintained. Epinephrine derivatives are absolutely contraindicated.

IN CASE OF MEDICAL EMERGENCIES OR HEALTH AND SAFETY INQUIRIES, OR IN CASE OF FIRE, LEAKING, OR DAMAGED CONTAINERS, INFORMA-TION MAY BE OBTAINED BY CALLING 800-228-5635, EXT. 202.

PRECAUTIONARY STATEMENTS

HAZARDS TO HUMANS (AND DOMESTIC ANIMALS) DANGER

Fatal if swallowed or inhaled. Harmful if absorbed through skin. Causes moderate eye irritation. Do not breath dust or spray mist. Avoid contact with skin, eyes, or clothing. Do not contaminate food or feed. Keep out of reach of domestic animals.

PERSONAL PROTECTIVE EQUIPMENT (PPE) Applicators and Other Handlers Must Wear:

- Coveralls over short-sleeved shirt and short pants.
- Waterproof gloves
- Chemical-resistant footwear plus socks
- Protective eyewear
- Chemical-resistant headgear for overhead exposure
- A respirator with either an organic vapor-removing cartidge with a prefilter approved for pesticides (MSHA/ NIOSH approval number prefix TC-14G), or a canister approved for pesticides (MSHA/NIOSH approval number prefix TC-14G).
- Add a chemical-resistant apron when cleaning equipment, mixing or loading

ENGINEERING CONTROL STATEMENT

When handlers use closed systems, enclosed cabs, or aircraft in a manner that meets the requirements listed in the Worker Protection Standard (WPS) for agricultural pesticides [(40 CFR 170.240(d) (4–6)], the handler PPE requirements may be reduced or modified as specified in the WPS.

USER SAFETY RECOMMENDATIONS

Users should:

- Wash hands before eating, drinking, chewing gum, using tobacco or using the toilet.
- Remove clothing immediately if pesticide gets inside. Then wash thoroughly and put on clean clothing.
- Remove PPE immediately after handling this product. Wash the outside of gloves before removing. As soon as possible, wash thoroughly and change into clean clothing.

ENVIRONMENTAL HAZARDS

This product is toxic to fish, birds and other wildlife. Birds feeding on treated areas may be killed. Do not apply directly to water, or to areas where surface water is present, or to intertidal areas below the mean high water mark. Due to the risk of runoff and drift, do not apply within a distance of 300 feet of lakes, ponds, streams, and estuaries. Shrimp and crab may be killed at application rates recommended on this label. Do not apply where fish, shrimp, crab, and other aquatic life are important resources. Do not contaminate water by cleaning of equipment or disposal of equipment washwaters. This product must not be used in areas where impact on threatened endangered species is likely. Contact, your State Fish and Game Agency before applying this product. Apply this product only as specified on this label. This pesticide is toxic to bees exposed to direct application. Applications should be timed to coincide with periods of minimum bee activity, usually between late evening and diagonal early morning.

STORAGE AND DISPOSAL

PESTICIDE STORAGE: Do not store in or around the home or store near heat, open flame, or hot surfaces.

Keep out of reach of children and animals. Store in original containers only. Store in cool, dry place and avoid excess heat. Carefully open containers. After partial use, fold and roll back bags, clamp, and close tightly. Do not put concentrate or dilute material into food or drink containers. Do not contaminate other pesticides, fertilizers, water, food, or feed by storage or disposal.

In case of spill: Avoid contact, isolate the area, and keep out animals and unprotected persons.

To confine spill: If liquid, dike surrounding area or absorb with sand, cat litter, or commercial clay. If dry material, cover to prevent dispersal. Place damaged package in a holding container. Identify contents.

PESTICIDE DISPOSAL: Pesticide wastes are acutely hazardous. Improper disposal of excess pesticides, spray mixture, or rinsate is a violation of Federal law. If these wastes cannot be disposed of by use according to label instructions, contact your State Pesticide or Environmental Control Agency, or the hazardous waste representative at the nearest EPA Regional Office for guidance.

CONTAINER DISPOSAL: When all water soluble bags have been used, the empty outer bag should be disposed of in a sanitary landfill or by incineration, or if allowed by state and local authorities, by burning. If burned, stay out of smoke.

DIRECTIONS FOR USE

t s a violation of Federal law to use this product in a manner inconsistent with its labeling.

Do not apply this product in a way that will contact workers or other persons, either directly or through drift. Only protected handlers may be in the area during application.

For any requirements specific to your State or Tribe, consult the agency responsible for pesticide regulation.

Do not apply this product through any type of irrigation system.

AGRICULTURAL USE REQUIREMENTS

Use this product only in accordance with its labeling and with the Worker Protection Standard, 40 CFR part 170. This Standard contains requirements for the protection of agricultural workers on farms, forests, nurseries, and greenhouses, and handlers of agricultural pesticides. It contains requirements for training, decontamination, notification, and emergency assistance. It also contains specific instructions and exceptions pertaining to the statements on this label about personal protective equipment (PPE), and restricted-entry intervals. The requirements in this box only apply to uses of this product that are covered by the Worker Protection Standard.

Do not enter or allow worker entry into treated areas during the restricted entry interval (REI) of 24 hours.

PPE required for early entry to treated areas that is permitted under the Worker Protection Standard and that involves contact with anything that has been treated, such as plants, soil, or water, is: coveralls over shortsleeved shirt and short pants; waterproof gloves; chemical-resistant footwear plus socks; protective eyewear; chemical-resistant headgear for overhead exposure.

DIRECTIONS FOR USE OF WATER SOLUBLE BAGS

PHASER® 50WSB Insecticide is a wettable powder formulation individually packaged in 1-pound units in a translucent bag contained in an outer package.

DO NOT OPEN WATER SOLUBLE BAGS.

(

DO NOT ALLOW THE INNER BAG TO BECOME WET BEFORE ADDING TO SPRAY OR NURSE TANK.

DO NOT HANDLE THE INNER BAG WITH WET HANDS OR WET GLOVES.

RESEAL OUTER BAG TO PROTECT REMAINING INNER BAG(S).

Fill the spray tank with one-half of the total amount of water to be used. Open the outer wrapper of each produc container to be used. Immediately dump the required number of bags into the spray tank.

Determine the total amount of PHASER 50WSB Insecticid to be added to the spray tank, based on the rates in the cro recommendations. For each pound of wettable powder to be added to the spray tank, use one 1-pound bag. For example, if it is determined that 10 pounds of PHASER 50WSB Insecticide should be added to the spray tank, add ten 1-pound bags. Where rates are expressed as fractions pounds, prepare the tank load to the *lower* of the nearest whole pound.

Operate the agitator while mixing. Cooler water temperatures increase the time needed to completely dissolve the bags. Mix thoroughly to fully disperse and suspend the we table powder. Maintain agitation during storage in nurse of supply tank, and during application.

PHASER 50WSB Insecticide is compatible with most com monly used pesticides and liquid fertilizers. However, the water-soluble bags must be completely dissolved before adding any other products. Do not use PHASER 50WSB Insecticide in a tank mix with products containing boron, chromium, or other micronutrients.

THIS PRODUCT IS NOT INTENDED FOR USE IN CALIFORNIA. FOR CALIFORNIA, USE PHASER 50WSB INSECTICIDE FOR USE IN CALIFORNIA.

GENERAL INSTRUCTIONS

Not for use or storage in or around the home.

Apply the listed amount per acre when insects first appea and repeat as required, unless otherwise noted, to mainta effective control. Use in sufficient water for thorough coverage of listed crops, unless otherwise noted. Coverage oupper and lower leaf surfaces is essential for good contro For ground application, apply recommended amount of pesticide in a minimum of 10 gallons of water per acre or vegetable or row crops, unless otherwise noted. Observe use limitations. If insect control is required beyond the fo lowing use patterns, supplement the control program with other suitable pesticides.

When applying this material by aircraft, mix the recommended amount with sufficient water to provide a minimum of 1 gallon of finished spray per acre on vegetable and fit crops, unless otherwise noted, and a minimum of 20 gallons of finished spray per acre on fruit and nut trees and o vines. When applying 4 pounds or more of 50% PHASER 50WSB Insecticide, mix in a minimum of 10 gallons of wat

Do not plant root crops other than carrots, potatoes, swe potatoes, and sugar beets as follow-up crops.

OBSERVE DAYS INTERVAL BETWEEN LAST APPLICATION AND HARVEST INDICATED BY NUMBER IN () FOLLOWING THE CROP NAME.

APPLES (21)

Insects Controlled	Rate of Application	Method of Application
Aphids (including apple aphid, rosy apple aphid, wooliy apple aphid) Apple rust mite Green fruitworm Tarnished plant bug Tentiform leafminer White apple leafhopper (first generation)	1 lb. per 100 gals. or a maximum of 5 lbs. per acre	Applications made at pink and/or petal fall provide best control of tarnished plant bug and green fruitworm. For best control of first generation white apple leafhopper, apply when nymphs first appear on leaves. If necessary, prior to petal fall, use 1½ lb/100 gals. to control apple aphid and rosy apple aphid.
Do not make more than 2 Do not make more than 3	animals or allow livest applications during the applications per year.	ock to graze in treated orchards. ne fruiting period.

APRICOTS (21) NECTARINES (21), PEACHES (21)

insects Controlled	Rate of Application	Method of Application
Peachtree borer Lesser peachtree borer	1½ lbs. per 100 gallons or 4 to 5 lbs. per acre Pacific Northwest: 1 to 1½ lbs. per 100 gals. Southeastern States: 3-5 lbs. per 100 gals.	Best control is obtained with a single application post-harvest. Spray all bark areas from ground level to lower scaffold limbs.
Do not make more than 2	2 applications per year.	ock to graze in treated orchards. dient (6 lbs. 50WSB) per acre per year.

APRICOTS (30), NECTARINES (30), PEACHES (30)

Insects Controlled	Rate of Application	Method of Application
Aphids (including black cherry aphid, black peach aphid green peach aphid, rusty plum aphid) Catfacing insects (Stink bug type) Green fruitworm Peach silver mite Peach twig borer	1 lb. per 100 gals. or 4 or 5 lbs. per acre	Make applications when insects appear or feeding is noticed.
Do not make more than 2	2 applications per year.	ock to graze in treated orchards. dient (6 lbs. 50WSB) per acre per year.

(

BARLEY, OATS, RYE, WHEAT

Insects Controlled	Rate of Application	Method of Application
Army cutworm	1 lb. per acre	Apply when small larvae are readily found in the field. For aerial applications, use a minimum of 2 gallons of water per acre.
Cereal leaf beetle (Illinois, Indiana, Michigan, and Ohio only)	½ to 1 lb. per acre	Apply when small larvae are readily found in the field. For aerial applications, use a minimum of 1 to 2 gals. of water per acre.
Do not apply after heads b Do not feed treated forage Do not make more than 2 a	to livestock. applications per yea	r.

March March States (1996)

5120

Do not exceed a maximum of 1 lb. active ingredient (2 lbs. 50WSB) per acre per year.

BEANS, Succulent and Dry (except Lima Beans) (3), and SOUTHERN FIELD PEAS (Succulent type, including Black-eyed Peas, Crowder Peas and Southern Peas) (3)

Insects Controlled	Rate of Application	Method of Application
Black bean aphid Bean leaf skeletonizer Cowpea curculio Cucumber beetle Flea beetle Green stink bug Leafhopper Mexican bean beetle	1 to 2 lbs. per acre	Make applications when insects appear or feeding is noticed. For control of Cowpea Curculio, make 3 applications at 5-day intervals starting when the pods are ½ inch long.
Aphids Western bean cutworm Whitefly	2 lbs. per acre	
Do not use on lima beans Do not make more than 3	that are to be remov applications per year	ck to graze in treated fields. ed from the field for processing. ar. redient (6 lbs. 50WSB) per acre per year.

BLUEBERRIES

ĺ

Insects Controlled	Rate of Application	Method of Application
Blueberry bud mite	3.0 lbs. per acre in 300 gals. of water	Apply immediatly after harvest and repeat 6 to 8 weeks later.
Do not apply after buds Do not make more than Do not exceed a maxim	a 2 applications per year.	edient (6 lbs. 50WSB) per acre per year.

BROCCOLI (7), BRUSSELS SPROUTS (14), CABBAGE (7), CAULIFLOWER (14)

Insects Controlled	Rate of Application	Method of Application
Cabbage aphid Cabbage looper Cross-striped cabbageworm Diamondback moth (larvae) Flea beetle Harlequin bug Imported cabbageworm Leafhopper Stink bug	1½ to 2 lbs. per acre	Make applications when insects appear or feeding is noticed.
Armyworm Cutworm Whitefly	2 lbs. per acre	
Do not make more than 4		f.

Do not exceed a maximum of 3 lbs. active ingredient (6 lbs. 50WSB) per acre per year.

CARROTS (7)

Insects Controlled	Rate of Application	Method of Application
Green peach aphid	1 to 2 lbs. per acre	Make application when insects appear or feeding is noticed.
Armyworm Fleabeetle Whitefly	2 lbs. per acre	
Do not use tops for foo Do not make more thar Do not exceed a maxin	1 1 application per year.	lient (2 lbs. 50WSB) per acre per year.

CELERY (4)

(

Insects Controlled	Rate of Application	Method of Application
Green peach aphid Cabbage looper	1 to 2 lbs. per acre	Make application when insects appear or feeding is noticed.
Fleabeetle Whitefly	2 lbs. per acre	
Do not make more than Do not exceed a maxim		dient (2 lbs. 50WSB) per acre per year.

CELERY (7)

Insects Controlled	Rate of Application	Method of Application
Green peach aphid	1 lb. per acre	Make applications when insects appear or feeding is noticed.
Do not make more than 2 applications per year. Do not exceed a maximum of 1 lb. active ingredient (2 lbs. 50WSB) per acre per year.		

CHERRIES (21)

•

8

ł

Insects Controlled	Rate of Application	Method of Application
Peachtree borer Lesser peachtree borer	1 ¹ / ₂ lbs. per 100 gallons or 4 to 5 lbs. per acre Pacific Northwest: 1 to 1 ¹ / ₂ lbs. per 100 gals.	Best control is obtained with a single application post-harvest during the first week in September. Spray all bark areas from ground level to lower scaffold limbs.
Black cherry aphid Green fruitworm Plum rust (nursery mite)	1 lb. per 100 gals. or 4 to 5 lbs. per acre	Make applications when insects appear or feeding is noticed.
Pacific Northwest only: Eyespotted bud moth Fruittree leafroller	1 lb. per 100 gals. or 4 to 5 lbs. per acre	For bud moth control, apply at "popcorn" stage. For leafroller control, apply during pre-pink stage of growth.
Michigan only: Mineola moth	2 lbs. per 100 gals.	Apply in the delayed dormant period.
Do not feed cull fruits to Do not make more than 2		tock to graze in treated orchards.

Do not exceed a maximum of 3 lbs. active ingredient (6 lbs. 50WSB) per acre per year.

CHERRY, PEACH, PLUM NURSERY STOCK DIP

Insects Controlled	Rate of Application	Method of Application
Peachtree borer	4 lbs. per 40 gals.	Mix thoroughly. Immerse trees so that the roots and crowns are covered well above the grafting bud scar.
Plant immediately or dr Full Personel Protective	y before ret <mark>urning stock</mark> Equipment (PPE) require	to storage. ements for applicators also apply to th <mark>is dipping</mark> operation.

CITRUS (Non-Bearing Trees and Nursery Stock)

Insects Controlled	Rate of Application	Method of Application
Citrus aphid	1 lb. per 100 gals. or a maximum of 5 lbs. per acre	Make applications when insects appear or feeding is noticed.
Do not make more than	2 applications per year.	ear fruit within 12 months. edient (6 lbs. 50WSB) per acre per year.

COLLARDS (21)

Insects Controlled	Rate of Application	Method of Application
Aphids Cabbage looper Diamond moth (larvae) Flea beetle Harlequin bug Imported cabbageworm Leafhopper	1½ to 2 lbs. per acre	Make application when insects appear or feeding is noticed.
Whitefly	2 lbs. per acre	

COTTON

1

Insects Controlled	Rate of Application	Method of Application
Boll weevil	1 to 3 lbs. per acre	Make applications when insects appear or feeding is noticed. Applications may be made using ground or aerial application equipment. The higher rate should be used under heavy pest pressure.
Bollworm Cabbage looper Cotton leafperforator Lygus bug Stink bug	2 to 3 lbs. per acre	•
Thrips	3 lbs. per acre	
Do not apply after bolls o Do not graze dairy or me Do not exceed a maximu	at animals in treated fi	ields. edient (6 lbs. 50WSB) per acre per year.

CUCUMBERS (2), MELONS (2), SUMMER AND WINTER SQUASH (2)

đ

Insects Controlled	Rate of Application	Method of Application
Aphids Cucumber beetle Melonworm Pickleworm Rindworm (on watermelons) Squash beetle Squash bug Squash vine borer Striped flea beetle	1 to 2 lbs. per acre	Make applications when insects appear or feeding is noticed. For squash vine borer control, apply weekly to flower buds, stems, and vines beginning when moths first appear.
Cabbage looper Omniverous leafroller Whitefly	2 lbs. per acre	
Do not make more than 6 Do not exceed a maximur	applications per yea n of 3 lbs. active ing	ir. redient (6 lbs. 50WSB) per acre per year.

EGGPLANT (1)

Insects Controlled	Rate of Application	Method of Application
Blister beetle Colorado potato beetle Flea beetle Green peach aphid Green stink bug	1-2 lbs. per acre	Make applications when insects appear or feeding is noticed.
Whitefly	2 lbs. per acre	
Do not make more than 2 Do not exceed a maximum	application per year. n of 1 lb. active ingre	dient (2 lbs. 50WSB) per acre per year.

FILBERTS (1)

Insects Controlled	Rate of Application	Method of Application
Filbert aphid Filbert leafroller	1 lb. per 100 gals. or 3 to 4 lbs. per acre	Make applications when insects appear or feeding is noticed.
Do not exceed 2 applie	on orchard crops or grass cations per year. num of 3 lbs. active ingre	es in treated areas. dient (6 lbs. 50WSB) per acre per year.

GRAPES (7)

Insects Controlled	Rate of Application	Method of Application
Grape leafhopper Grape phylloxera (leaf form) Rose chafer	1 lb. per 100 gals. or 2 to 3 lbs. per acre	Make applications when insects appear or feeding is noticed.
(Cascāde) varieties of gi Do not make more than	rapes as severe plant injunt 3 applications per year.	

KALE (21)

Insects Controlled	Rate of Application	Method of Application
Cabbage flea beetle Harlequin bug Imported cabbageworm	1½ lbs. per acre	Make application when insects appear or feeding is noticed.
Do not make more than 1 Do not exceed a maximu		dient (1½ lbs. 50WSB) per acre per year.

LETTUCE (14)

C

Insects Controlled	Rate of Application	Method of Application
Cabbage looper Diamondback moth (larvae) Green peach aphid Imported cabbageworm	1½ to 2 lbs. per acre	Make applications when insects appear or feeding is noticed.
Armyworm Whitefly	2 lbs. per acre	

On Head Lettuce: Do not make more than 3 applications after thinning. Remove wrapper leaves at harvest. On Leaf Lettuce: Do not make more than 2 applications per year. Do not feed crop refuse to livestock. Do not exceed a maximum of 3 lbs. active ingredient (6 lbs. 50WSB) per acre per year.

9/20

MUSTARD GREENS (21)

4

(

Ć

Insects Controlled	Rate of Application	Method of Application
Aphids Cabbage looper Diamondback Moth (Larvae) Fall armyworm Flea beetle Harlequin bug Imported cabbageworm Leafhopper	1½ to 2 lbs. per acre	Make application when insects appear or feeding is noticed.
Whitefly	2 lbs. per acre	
Do not make more than 1 Do not exceed a maximur	application per year. n of 1 lb. active ingre	dient (2 lbs. 50WSB) per acre per year.

the postage

PEARS (7)

Insects Controlled	Rate of Application	Method of Application
Green fruitworm Tarnished plant bug	1 lb. per 100 gals. or 4 to 5 lbs. per acre	Make applications at white bud or petal fall when insects appear or feeding is noticed.
Pear psylla	5 lbs. per acre	Apply in a minimum of 10 gals, of water for aerial applications, in 40 gals, of water for semi-concentrate, or in 300 gals, of water for dilute applications. Apply when adults are first observed or nymphs are small and repeat to maintain control.
Pear rust mite Consperse stink bug (foliar treatment)	1 lb. per 100 gals. or 4 to 5 lbs. per acre	Make applications when insects appear or feeding is noticed. Stink bugs must be wet by spray to obtain control.
Consperse stink bug (soil treatment)	1 lb. per 100 gals. 200 to 400 gals. per acre	Apply to orchard floor and around trees prior to bloom.
Pear leaf blister mite	½ to 1 lb.	Apply to trees as a post-harvest or dormant treatment. per 100 gals.
Do not make more than Do not exceed a maxim	2 applications per year. um of 3 lbs. active ingre	ock to graze in treated orchards. edient (6 lbs. 50WSB) per acre per year. sfactory control and should only be employed if impossible to apply by

PECANS

Insects Controlled	Rate of Application	Method of Application
Black pecan aphid Pecan nut casebearer Spittlebug	1½ lbs. per 100 gals.	Make applications when insects appear or feeding is noticed. For casebearer, apply when eggs of first generation appear on the tips of the young nuts. Another application may be required after the second generation of eggs is deposited. For spittlebug, apply when first leaves are half grown and repeat as required.
Pecan leaf phylloxera	1 to 1½ lbs. per 100 gals.	Apply when nymphs appear and before they are enclosed in plant tissue. For high populations, use the higher rate.

Do not make more than 2 applications per year. Do not exceed a maximum of 3 lbs. active ingredient (6 lbs. 50WSB) per acre per year.

PEPPERS(1)

Insects Controlled	Rate of Application	Method of Application
Flea beetle Green peach aphid Hornworm Pepper maggot	1 lb. per acre	Make applications when insects appear or feeding is noticed.
Do not make more than Do not exceed a maxim		r. cdient (2 lbs, 50WSB) per acre per year.

PEPPERS (4)

(

Insects Controlled	Rate of Application	Method of Application
Armyworm Flea beetle Green peach aphid Hornworm Leafhopper Pepper maggot	1 to 2 lbs. per acre	Make applications when insects appear or feeding is noticed.
Whitefly	2 lbs. per acre	•
Do not make more than Do not exceed a maxin	a 2 applications per year. num of 2 lbs. active ingre	dient (4 lbs. 50WSB) per acre per year.

PLUMS (7) PRUNES (7)

Insects Controlled	Rate of Application	Method of Application
Fruittree leafroller (Pacific Northwest Only)	1 lb. 100 gals. or 4 to 5 lbs. per acre	Apply during pre-pink stage of growth when insects appear or feeding is noticed.
Aphids (including hop aphid, leafcurl aphid, thistle aphid) Plum rust (nursery) mite	1 lb. per 100 gals. or 4 to 5 lbs. per acre	For control of aphids, apply when eggs hatch during pre-bloom or petal fall. Summer applications should be made before leaves curl.
Peach twig borer	1½ lbs. per 100 gals. or 4 to 5 lbs. per acre	Make applications when insects appear or feeding is noticed.
Lesser peachtree borer Peachtree borer	1½ lbs. per 100 gallons or 4 to 5 lbs. per acre	Best control is obtained with a single application, post harvest. Spray all bark areas from ground level to lower scaffold limbs.
	Pacific Northwest: 1 to 1½ lbs. per 100 gals. or 4 to 5 lbs. per acre	•

Do not exceed a maximum of 3 lbs. active ingredient (6 lbs. 50WSB) per acre per year.

11/20

POTATOES (1)

Ļ.

Insects Controlled	Rate of Application	Method of Application
Aphids Armyworms Colorado potato beetle Green stink bug Leaffootted bug Plant bug Potato flea beetle Potato leafhopper Potato tuberworm Threelined potato beetle	1 to 2 lbs. per acre	Make applications when insects appear or feeding is noticed.
European corn borer Potato psyllid	1½ to 2 lbs. per acre	
False chinch bug Whitefly	2 lbs. per acre	
Do not make more than 6 Do not exceed a maximum		: edient (6 lbs. 50WSB) per acre per sear.

المحمد المحمد

PUMPKINS (2)

insects Controlled	Rate of Application	Method of Application
Aphids Cucumber beetle Squash vine borer	2 lbs. per acre	Make applications when insects appear or feeding is noticed. For vine borer, apply to flower buds, stems, and vines beginning when moths first appear.
Do not make more than		radiont (6 lbc 50W/SR) por sore per ser

Do not exceed a maximum of 3 lbs. active ingredient (6 lbs. 50WSB) per acre per sear.

SPINACH (21)

(

Insects Controlled	Rate of Application	Method of Application
Armyworm Crown Mite Flea beetle Green peach aphid Leafhopper	1½ lbs. to 2 lbs. per acre	Make application when insects appear or feeding is noticed.
Whitefly	2 lbs. per acre	
Do not make more than Do not exceed a maxim	1 application per year.	dient (2 lbs. 50WSB) per acre per year.

STRAWBERRIES (4)

ţ

Insects Controlled	Rate of Application	Method of Application
Meadow spittlebug Strawberry aphid Tarnished plant bug Whitefly	2 lbs. per acre	Make applications when insects appear or feeding is noticed. Do not reapply within 15 days or more than twice during a 35-day period when fruit is present.
Cyclamen mite	4 lbs. per acre in 400 gallons of water	Make applications when insects appear or feeding is noticed. Thoroughly wet the foliage, stem and crown of the plant. For multiple applications, do not apply at intervals less than 35 days during the fruiting season.
Do not make more than 3 Do not exceed a maximu	applications per year m of 3 lbs. active ingr	edient (6 lbs. 50WSB) per acre per year.

STRAWBERRIES - Northwest Use Only

Insects Controlled	Rate of Application	Method of Application
Garden symphylan (aids in reducing damage)	2 lbs. per 100 gallons	Mix thoroughly. Dip entire plant. When immersing bundles of plants, make certain any trapped air is forced out to assure thorough wetting of entire plant.
Drain and allow plants Full Personal Protective		m out in the field. ements for applicators also apply to this dipping operation.

SWEET CORN (Fresh Vegetable Use Only) (1)

Method of Application
Make applications when insects appear or feeding is noticed.
e Apply when silks first appear and continue until they begin to dry. Allow 5 days between applications.
:r

Do not make more than 3 applications per year. Do not exceed a maximum of 3 lbs. active ingredient (6 lbs. 50WSB) per acre per year.

SWEET POTATOES (1)

Insects Controlled	Rate of Application	Method of Application
Sweet potato flea beetle Sweet potato weevil	1 lb. per acre	Make applications when insects appear or feeding is noticed. For flea beetle control, begin applications shortly after transplanting or as soon as flea beetles appear.
		For sweet potato weevil control, apply in sufficient water for com- plete coverage. Applications may be made to transplants in the nursery and/or in the field. Repeat applications may be necessary. For sweet potato weevil control in a cleanup program, apply at a rate of 4 lbs. per acre to the soil under the sweet potato nursery beds and to the area immediately surrounding the nursery beds. Do not place the seed tubers directly on the ground treated with PHASER 50WSB.
Whitefly	2 lbs. per acre	Make applications when insects appear or feeding is noticed.
Do not make more than 3	applications per year	livestock to graze in treated fields. edient (6 lbs. 50WSB) per acre per year.

.

.]

TOBACCO (5)

Insects Controlled	Rate of Application	Method of Application
Aphids (including green peach aphid, tobacco aphid) Budworm Cabbage looper Flea beetle Hornworm	Seed Bed: 1 lb. p≞r 100 gals.	Make applications when insects appear or feeding is noticed. Apply approximately 6 gals. of finished spray per 100 square yards.
Green june bug (larvae)	Plant Bed: 1/2 lb. per 100 gals.	Make applications when insects appear or feeding is noticed. Drench at a rate of 1 gal. per sq. yd.
Aphids (including green peach aphid, tobacco aphid) Budworm Cabbage looper Flea beetle Green june bug (larvae) Hornworm	Field: 1 to 2 lbs. per acre	Make applications when insect activity or feeding is noticed.
Stink bug	Field: 2 to 3 lbs. per acre 100 gals.	
Do not make more than 6	2 to 3 lbs. per acre 100 gals. applications per year.	dient (6 lbs. 50WSB) per acre per year.

TOMATOES (Field and Greenhouse) (2)

Insects Controlled	Rate of Application	Method of Application
Aphids Blister beetles Colorado potato beetle Flea beetle Tomato hornworm	1 to 2 lbs. per acre	Make applications when insects appear or feeding is noticed.
Cabbage looper Stink bug	1½ to 2 lbs. per acre	
Tomato fruitworm Tomato russet mite Whitefly Yellowstriped armyworm	2 lbs per acre	
Whitefly	1 lb. per 100 to 200 gals. of water per acre	Higher spray volumes may be necessary for thorough coverage when high whitefly populations exist.

Do not exceed a maximum of 3 lbs. active ingredient (6 lbs. 50WSB) per acre per year.

WALNUTS

Insects Controlled	Rate of Application	Method of Application	, • :
Walnut aphid	3 to 4 ibs. per acre (Apply in a minimum of 100 gallons of water per acre.)	Make applications when insects appear or feeding is noticed.	
Do not make more tha	on orchard crops or grass n 2 applications per year.		

COMMERCIALLY GROWN ORNAMENTALS ORNAMENTAL PLANTS

LEATHERLEAF FERN (Leather Holly Fern) Insects Controlled Rate of Application Method of Application Leatherleaf fern borer 1 lb. per 100 gallons Begin treatment when first larval feeding is observed in the midvein area at the base of the leaflets. Repeat at intervals of 2 to 3 weeks as necessary. Do not exceed a maximum of 3 lbs. active ingredient (6 lbs. 50WSB) per acre per year.

ORNAMENTALS (Greenhouse and Out-of-Doors)

Insects Controlled	Rate of Application	Method of Application
Aphids Cyclamen mite Rose chafer Whitefly	1 lb. per 100 gallons	Make applications when insects appear or feeding is noticed.
Do not apply to "Bonnaf Do not use on Birch Tree	on Deluxe", "Fred Sho s.	ned if applied before plants flower. esmith", and "White Knight" chrysanthemums as injury may result. redient (6 lbs. 50WSB) per acre per year.

ORNAMENTAL TREES AND SHRUBS

DOGWOOD, LILAC

1

(

Insects Controlled	Rate of Application	Method of Application	
Dogwood borer Lilac borer	1 to 2 lbs. per 100 gallons	Apply in early June and repeat in 10-14 days. Drench all bark areas down to the ground level.	
Do not exceed a maxim	um of 3 lbs. active ingr	edient (6 lbs. 50WSB) per acre per year.	

DOUGLAS FIR (Grown for Ornamentals, Nursery Stock or Christmas Trees) Pacific Northwest Only

Insects Controlled	Rate of Application	Method of Application
Aphids Cooley spruce gall Adelgid Douglas fir Needle midge	1 lb. per 100 gallons	Make applications when insects appear or feeding is noticed. For control of Gall Adelgid, apply when white cottony tufts appear. For control of Needle Midge, apply in late April or early May just before buds open.
Do not exceed a maxim	um of 3 lbs. active ing	redient (6 lbs. 50WSB) per acre per year.

PINES (Austrian, Jack, Red, Scotch, White)

Insects Controlled	Rate of Application	Method of Application
Zimmerman pine moth	1½lbs. per 100 gallons	Apply in mid-April and again, if necessary, in late fall. Thoroughly wet bark and main stem, especially where branches join main stem.
Do not exceed a maximum	n of 3 lbs. active ing	redient (6 lbs. 50WSB) per acre per year.

SHADE TREES (except Birch), SHRUBS


Insects Controlled	Rate of Application	Method of Application
Aphids	1 lb. per 100 gallons	Make applications when insects appear or feeding is noticed.
Do not exceed a maximi	um of 3 lbs. active ing	redient (6 lbs. 50WSB) per acre per year.


SPRUCE (New England Area Only)


Insects Controlled	Rate of Application	Method of Application
Spruce gall aphid	1 lb. per 100 gallons	Apply in late April or early May when aphids are present but before galls are formed.
Do not exceed a maxim	um of 3 lbs. active ing	edient (6 lbs. 50WSB) per acre per year.

TAXUS

Insects Controlled	Rate of Application	Method of Application
Taxus bud mite	1 lb. per 100 gallons	Make 3 to 5 applications beginning in mid-May. Thoroughly spray foliage, twigs and bark.
Black vine weevil	2 lbs. per acre 100 gallons	Spray thoroughly and drench the soil under the plants. Apply when the weevils first appear and repeat in 14 days.
Do not exceed a maxin	num of 3 lbs. active ingr	edient (6 lbs. 50WSB) per acre per year.







By using this product, user or buyer accepts the following conditions, warranty, disclaimer of warranties and limitations of liability.

CONDITIONS: The directions for use of this product are believed to be adequate and should be followed carefully. However, because of extreme weather and soil conditions, manner of use and other factors beyond AgrEvo USA Company's control, it is impossible for AgrEvo USA Company to eliminate all risks associated with the use of this product. As a result, crop injury or ineffectiveness is always possible. All such risks shall be assumed by the user or buyer.

DISCLATMER OF WARRANTIES: THERE ARE NO WARRANTIES, EXPRESS OR IMPLIED, OF MERCHANTABILI-TY OR OF FITNESS FOR A PARTICULAR PURPOSE OR OTHERWISE, WHICH EXTEND BEYOND THE STATE-MENTS MADE ON THIS LABEL. No agent of AgrEvo USA Company is authorized to make any warranties beyond those contained herein or to modify the warranties contained herein. AgrEvo USA Company disclaims any liability whatsoever for incidental or consequential damages, including, but not limited to, liability arising out of breach of contract, express or implied warranty (including warranties of merchantability and fitness for a particular purpose), tort, negligence, strict liability or otherwise.

LIMITATIONS OF LIABILITY: THE EXCLUSIVE REMEDY OF THE USER OR BUYER FOR ANY AND ALL LOSS-ES, INJURIES OR DAMAGES RESULTING FROM THE USE OR HANDLING OF THIS PRODUCT, WHETHER IN CONTRACT, WARRANTY, TORT, NEGLIGENCE, STRICT LIABILITY OR OTHERWISE, SHALL NOT EXCEED THE PURCHASE PRICE PAID, OR AT AGREVO USA COMPANY'S ELECTION, THE REPLACEMENT OF PRODUCT.

© AgrEvo USA Company, 1996



AgrEvo USA Company Little Falls Centre One 2711 Centerville Road Wilmington, DE 19808 Phone: (302) 892-3000 www.us.agrevo.com

Regional Offices

NORTHERN

Bob Rose **Regional Manager** AgrEvo USA Company 14665 Galaxie Avenue, West Suite #300 Apple Valley, MN 55124-8575 Phone: (612) 997-4500 FAX: (612) 997-4511

SOUTHERN

Howard Corbett Regional Manager AgrEvo USA Company 311 Poplar View Lane West Collierville, TN 38017 Phone: (901) 853-4188 FAX: (901) 853-4436

MIDWESTERN

Marc Olson Regional Manager AgrEvo USA Company 14665 Galaxie Avenue, West Suite #300 Apple Valley, MN 55124-8575 Phone: (612) 997-4500 FAX: (612) 997-4507

WESTERN

Mark Munger Regional Manager AgrEvo USA Company 5150 North Sixth Street Suite 118 Fresno, CA 93710 Phone: (209) 224-6580 FAX: (209) 224-1758

Sher Protection Stand Product labeling includes wording required by Worker Protection Standard

Printed on Recycled Paper

Replaces PH-WSB-SL-10M-(971007)-Rev. 10/97 **Revisions include:**

 Miscellaneous clarifications in tables **DISCARD PREVIOUS LABELS!**

PH-WSB-SL-10M-(971117)-Rev. 2/98