12750-211	8/18/2010		ļ	1063
SWINOUTLED STRAGE	U.S. ENVIRONMENTAL PROTECTION AGENCY Office of Pesticide Programs Registration Division (7505P) Ariel Rios Building	EPA Registration. Number:	Date of Issuance: AUG 1 8 2010	
FEIAL PROTECT	1200 Pennsylvania Ave., NW Washington, D.C. 20460	42750-211		
N	OTICE OF PESTICIDE: <u>x</u> Registration	Term of Issuance: Conditional		
	Reregistration (under FIFRA, as amended)	Name of Pesticide Propiconazole 4		
	of Registrant (include ZIP Code):			
Albaugh Inc. 1525 NE 36th ST Ankeny, Iowa 50				
	differing in substance from that accepted in connection Division prior to use of the label in commerce. In a number.			
Federal Insecticide, Fungi recommendation of this pr may at any time suspend o connection with the registr	n furnished by the registrant, the above named pestici cide and Rodenticide Act. Registration is in no way to roduct by the Agency. In order to protect health and t or cancel the registration of a pesticide in accordance ration of a product under this Act is not to be construe has been covered by others.	b be construed as an endors he environment, the Admin with the Act. The acceptan	ement or istrator, on his motion, ce of any name in	
This product is co provided that you	onditionally registered in accordance	e with FIFRA sec.	3 (c) (7) (A)	
the Agency requir	I data required for the registration/ res all registrants of similar product uses required for reregistration of yo	s to submit data; a	nd submit	
2. Make the follo	owing label changes:			
a. Change the EP	A Registration Number to 42750-2	11		
(Continued)		r <u> </u>		
Signature of Approv	ving Official:	Date:		
600	\sim	AUG 18	2010	
Erik Kraft, Produ Fungicide Branch Registration Divi	1 / -			
EPA Form 8570-6				

i.

Continued from first page

EPA Registration. Number 42750-211

b. Page 2 – User Safety Requirements

Add a header "User Safety Requirements" immediately above the paragraph that starts "Discard clothing and other absorbent...."

Change "If no such instructions for washables, use detergent and hot water." to "If no such instructions for washables exist, use detergent and hot water."

c. Page 2 – User Safety Recommendations

Add the following bullet to the User Safety Recommendations box: "Remove PPE immediately after handling this product. Wash the outside of gloves before removing. As soon as possible, wash thoroughly and change into clean clothing."

d. Page 3 and page 24– "General" in headings

Change the headings "General Information" and "General Use Precautions" to "Product Information" and "Product Use Precautions."

e. Page 3 – Product Information, was General Information

Change "Propiconazole 41.8% EC is a broad spectrum fungicide recommended for the control of many diseases." to "Propiconazole 41.8% EC is a broad spectrum fungicide labeled for the control of many diseases."

f. Page 4 – Resistance Management

Change the beginning of the second sentence from "The mode of action is as a demethylation inhibitor..." to Propiconazole 41.8% acts as a demethylation inhibitor..."

g. Page 7 – Chemigation Directions

Remove the text "Solid Set, Hand Move and Moving Wheel Irrigation Equipment " from the bullet and make it a heading with the same formatting as "Center Pivot Irrigation Equipment" on page 6.

h. Pages 9 through 23, Crop-Specific Directions

Throughout this table, in the box with the heading "Application:", replace "For best results, sufficient water should be used to provide thorough coverage." with "For best results, use sufficient water to provide thorough coverage."

i. Page 9 – Crop-Specific Directions - Berries

In the cultivars list in the "crop" column, change "Maironberry" to "Marionberry."

j. Page 12 – Crop-Specific Directions – Cereal grains

In the Remarks box across from "Foot Rot" change the sentence "Apply Propiconazole 41.8% EC plus half rates of other EPA registered fungicide such as Tiopsin M." to "Apply Propiconazole 41.8% EC plus half rates of other EPA registered fungicide such as Topsin M."

k. Page 16 - Crop-Specific Directions - Parsley, fresh and dried leaves

In the box with the heading "Application:" change the sentence "Propiconazole 41.8% EC may be applied by either ground in a minimum of 20 gal/A" to "Propiconazole 41.8% EC may be applied by ground, air or chemigation."

I. Page 16 – Crop-Specific Directions – Peanuts

In the Remarks box across from "Southern Stem Rot" change the text "Make 2 applications: the first At pegging . . . " to "Make 2 applications: the first at pegging . . . "

m. Page 23 – Crop-Specific Directions – Pineapple

In the first paragraph of the "Remarks" column change the second sentence from "Fruit should be dipped or sprayed for thorough coverage and allowed to drain." to from "For thorough coverage, dip or spray fruit and allow to drain."

In the following paragraph change "Cannery wastes may be fed" to "Cannery wastes may be fed to livestock."

n. Page 24 – Turf and Ornamental Uses – General Information

In the second line of text, change the scientific name for anthracnose to "Colletotrichum graminicola."

o. Page 31 – Storage and Disposal

- Place the entire Storage and Disposal section inside a text box.
- Add container rinse language to the Container Disposal section as follows:
- Change "Plastic containers: Triple rinse (or equivalent) . . . " to Plastic containers: Clean the container as described in "Container Rinsing Instructions" below."
- Change "For Bulk and Mini-Bulk Containers: Triple rinse (or equivalent) . . ." to "Bulk and Mini-Bulk Containers: Clean the container as described in "Container Rinsing Instructions" below."
- Add the following paragraph immediately above the "Container Precautions" section: "Container Rinsing Instructions: To clean the container before final disposal, empty the remaining contents from this container into application equipment or mix tank. Fill the container about 10 percent full with water. Agitate vigorously or recirculate water with the pump for 2 minutes. Pour or pump rinsate into application equipment or rinsate collection system. Repeat this rinsing procedure two more times."
- 3. Provide the following as conditions of registration:
- a. OPPTS number 830.6317 storage stability due December 1, 2011
- b. OPPTS number 830.6320 corrosion characteristics due December 1, 2011

4. Submit one (1) copy of the revised final printed label before the product is released for shipment.

If these conditions are not complied with, the registration will be subject to cancellation in accordance with FIFRA sec. 6(e). Your release for shipment of the product constitutes acceptance of these conditions. A stamped copy of the label is enclosed for your records. If you have any questions, contact Lisa Jones of my team at (703) 308-9424 or jones.lisa@epa.gov.

Sincerely,

Mary L. Waller Product Manager (21) Fungicide Branch Registration Division (7504P)

Enclosure: Stamped copy of label Acute Toxicity review, June 23, 2010 Product Chemistry review, June 10, 2010

PROPICONAZOLE 41.8% EC Fungicide

Broad spectrum fungicide for control of plant, turf and ornamental diseases

 Active Ingredient:
 41.8%

 Propiconazole (CAS No. 60207-90-1).
 41.8%

 Other Ingredients*:
 58.2%

 Total:
 100.0%

Contains 3.6 lbs. of propiconazole per gallon. *Contains petroleum distillates

KEEP OUT OF REACH OF CHILDREN.

WARNING/AVISO

Si usted no entiende la etiqueta, busque a alguien para que se la explique a usted en detalle. (If you do not understand the label, find someone to explain it to you in detail.)

See additional precautionary statements and directions for use inside booklet.

	FIRST AID
IF IN EYES	 Hold eye open and rinse slowly and gently with water for 15-20 minutes. Remove contact lenses, if present, after the first 5 minutes, then continue rinsing eye. Call a poison control center or doctor for treatment advice.
IF ON SKIN OR CLOTHING	 Take off contaminated clothing. Rinse skin immediately with plenty of water for 1 5-20 minutes. Call a poison control center or doctor for treatment advice.
IF SWALLOWED	 Call a poison control center or doctor immediately for treatment advice. Do not give any liquid to the person. Do not induce vomiting unless told to do so by the poison control center or doctor. Do not give anything by mouth to an unconscious person.
IF INHALED	 Move person to fresh air. If person is not breathing, call 91 1 or an ambulance, then give artificial respiration, preferably by mouth-to-mouth, if possible. Call a poison control center or doctor for further treatment advice.
NOTE TO PHYS	ICIAN: Contains petroleum distillate - vomiting may cause aspiration pneumonia.
	HOT LINE NUMBER ical or transport emergency call CHEMTREC toll free at 1-800-424-9300.
Have the product for treatment.	container or label with you when calling a poison control center or, doctor, or going

EPA Reg. No. 42750-*** 211


EPA Est. No. xxxxxx-xx-xxx

Net Contents: _____

ACCEPTED with COMMENTS In EPA Letter Dated:

AUG 1 8 2010

Under the Federal Issecticide, Fungicide, and Rodenticide Act, as amended, for the pesticide rogissered under EPA Reg. No.



MANUFACTURED FOR: Albaugh, Inc. Ankeny, IA 50021

PRECAUTIONARY STATEMENTS

HAZARDS TO HUMANS AND DOMESTIC ANIMALS

WARNING/AVISO

Causes substantial but temporary eye injury. Do not get in eyes, on skin, or on clothing. Harmful if swallowed, inhaled, or absorbed through skin. Prolonged or frequently repeated skin contact may cause allergic reactions in some individuals. Avoid breathing spray mist. This product may cause skin sensitization reactions in certain individuals.

PERSONAL PROTECTIVE EQUIPMENT (PPE)

Some materials that are chemical-resistant to this product are listed below. If you want more options, follow the instructions for Category G on an ERA chemical resistance category selection chart.

Applicators and other handlers must wear:

- Long-sleeved shirt and long pants
- Chemical-resistant gloves, such as barrier laminate or viton
- Shoes plus socks
- Protective eyewear

Discard clothing and other absorbent materials that have been drenched or heavily contaminated with this product's concentrate. Do not reuse them. Follow manufacturer's instructions for cleaning/maintaining PPE. If no such instructions for washables, use detergent and hot water. Keep and wash PPE separately from other laundry.

ENGINEERING CONTROL STATEMENTS

When handlers use closed systems, enclosed cabs, or aircraft in a manner that meets the requirements listed in the Worker Protection Standard (WPS) for agricultural pesticides [40 CFR 170.240(d)(4-6)], the handler PPE requirements may be reduced or modified as specified in the WPS.

Users should:

USER SAFETY RECOMMENDATIONS

- Wash hands before eating, drinking, chewing gum, using tobacco, or using the toilet.
- · Remove clothing immediately if pesticide gets inside. Then wash thoroughly and put on clean clothing.

ENVIRONMENTAL HAZARDS

This pesticide is toxic to fish. For terrestrial uses, do not apply directly to water, or to areas where surface water is present, or to intertidal areas below the mean high water mark. Do not contaminate water when disposing of equipment wash water.

PHYSICAL OR CHEMICAL HAZARDS

Do not use, pour, spill, or store near heat or open flame.

NOTICE: Read the entire Directions for Use and Conditions of Sale and Limitation of Warranty and Liability before buying or using this product. If the terms are not acceptable, return the product at once, unopened, and the purchase price will be refunded.

DIRECTIONS FOR USE

It is a violation of Federal law to use this product in a manner inconsistent with its labeling.

Do not apply this product in a way that will contact workers or other persons, either directly or through drift. Only protected handlers may be in the area during application. For any requirements specific to your State or Tribe, consult the agency responsible for pesticide regulation.

AGRICULTURAL USE REQUIREMENTS

Use this product only in accordance with its labeling and with the Worker Protection Standard, 40 CFR part 170. This Standard contains requirements for the protection of agricultural workers on farms, forests, nurseries, and greenhouses, and handlers of agricultural pesticides. It contains requirements for training, decontamination, notification, and emergency assistance. It also contains specific instructions and exceptions pertaining to the statements on this label about personal protective equipment (PPE) and restricted-entry interval. The requirements in this box only apply to uses of this product that are covered by the Worker Protection Standard.

Do not enter or allow worker entry into treated areas during the restricted entry interval (REI) of 12 hours. Exception: If the product is soil-injected or soil-incorporated, the Worker Protection Standard, under certain circumstances, allows workers to enter the treated area if there will be no contact with anything that has been treated.

PPE required for early entry to treated areas that is permitted under the Worker Protection Standard and that involves contact with anything that has been treated, such as plants, soil, or water is:

- Coveralls
- Chemical-resistant gloves, such as barrier laminate or viton
- Shoes plus socks
- Protective eyewear

GENERAL INFORMATION

PROPICONAZOLE 41.8% EC is a broad spectrum fungicide recommended for the control of many important plant diseases.

FAILURE TO FOLLOW DIRECTIONS AND PRECAUTIONS ON THIS LABEL MAY RESULT IN CROP INJURY, POOR DISEASE CONTROL, OR ILLEGAL RESIDUES.

GENERAL USE PRECAUTIONS

Important: Do not use PROPICONAZOLE 41.8% EC in greenhouses or as a tree injection.

Rotational Crops

To avoid possible illegal residues, do not plant any other crop intended for food, grazing, or any component of animal feed within 105 days of PROPICONAZOLE 41.8% EC application to the preceding crop, unless the second crop appears on this label. Alfalfa can be planted 75 days after the last

PROPICONAZOLE 41.8% EC application if the total application of propiconazole has not exceeded 0.22 Ib a.i./A during the previous year.

Integrated Pest Management

PROPICONAZOLE 41.8% EC should be integrated into an overall disease and pest management strategy (IPM) whenever the use of a fungicide is required. Cultural practices known to reduce disease development should be followed. Consult your local agricultural authorities for additional IPM strategies established for your area. PROPICONAZOLE 41.8% EC may be used in State Agricultural Extension advisory (disease forecasting) programs which recommend application timing based on environmental factors favorable for disease development.

RESISTANCE MANAGEMENT

Group 3 Fungicide

PROPICONAZOLE 41.8% EC is in the Group 3 class fungicides. The mode of action is as a demethylation inhibitor of sterol biosynthesis (DMI) which disrupts membrane synthesis by blocking demethylation. Fungal pathogens can develop resistance to products with the same mode of action when used repeatedly. Because resistance development cannot be predicted, use of this product should conform to resistance management strategies established for the crop and use area. Consult your local or State agricultural authorities for resistance management strategies that are complementary to those in this label. Resistance management strategies may include rotating and/or tank mixing with products having different modes of action or limiting the total number of applications per season. ALBAUGH Crop Protection encourages responsible resistance management to ensure effective long-term control of the fungal diseases on this label. PROPICONAZOLE 41.8% EC should not be alternated or tank mixed with any fungicide to which resistance has already developed.

SPRAY EQUIPMENT

Thorough coverage is necessary to provide good disease control.

To avoid spray drift, do not apply when conditions favor drift beyond the target area. Avoid spray overlap, as crop injury may occur.

Air assisted or air blast sprayers move spray droplets into the canopy using a forced air stream. Set up the fan to deliver only enough air volume to penetrate the canopy and provide good coverage. Adjust deflectors or other aiming devices to direct spray only to the target area.

Equip sprayers with nozzles that provide accurate and uniform application. Be certain that nozzles are the same size and uniformly spaced across the boom. Calibrate sprayer before use.

Use a pump with capacity to: (1) maintain 35-40 psi at nozzles, and (2) provide sufficient agitation in tank to keep mixture in suspension - this requires recirculation of 10% of tank volume per minute. Use a jet agitator or liquid sparge tube for agitation. Do not air sparge.

Although PROPICONAZOLE 41.8% EC is an emulsifiable concentrate, it is suggested that screens be used to protect the pump and to prevent nozzles from clogging. Screens placed on suction side of pump should be 16-mesh or coarser. Do not place a screen in the recirculation line. Use 50-mesh or coarser screens between the pump and boom, and where required, at the nozzles. Check nozzle manufacturer's recommendations.

For more information on spray equipment and calibration, consult sprayer manufacturers and state recommendations. For specific local directions and spray schedules, consult the current state agricultural recommendations.

MIXING INSTRUCTIONS

Prepare no more spray mixture than is required for the immediate operation. Thoroughly clean spray equipment before using this product. Agitate the spray solution before and during application. Rinse spray tank thoroughly with clean water after each day's use and dispose of pesticide rinsate by application to an already treated area.

PROPICONAZOLE 41.8% EC Alone: Add ½ -3 of the required amount of water to the spray or mixing tank. With the agitator running, add the PROPICONAZOLE 41.8% EC to the tank. Continue agitation while adding the remainder of the water. Begin application of the spray solution after the PROPICONAZOLE 41.8% EC has completely dispersed into the mix water. Maintain agitation until all of the mixture has been sprayed.

PROPICONAZOLE 41.8% EC + Tank Mixtures: PROPICONAZOLE 41.8% EC is usually compatible with all tank mix partners listed on this label. To determine the physical compatibility of PROPICONAZOLE 41.8% EC with other products, use a jar test. Using a quart jar, add the proportionate amounts of the products to 1 qt. of water. Add wettable powders and water dispersible granular products first, then liquid flowables, and emulsifiable concentrates last. After thoroughly mixing, let stand for at least 5 minutes. If the combination remains mixed or can be remixed readily, it is physically compatible. Once compatibility has been proven, use the same procedure for adding required ingredients to the spray tank.

Add ½ -3 of the required amount of water to the spray or mixing tank. With the agitator running, add the tank mix partner into the tank. Allow the material to completely dissolve and disperse into the mix water. Continue agitation while adding the remainder of the water and the PROPICONAZOLE 41.8% EC to the spray tank. Allow the PROPICONAZOLE 41.8% EC to completely disperse. Spray the mixture with the agitator running.

If using PROPICONAZOLE 41.8% EC in a tank mixture, observe all directions for use, crops/sites, use rates, dilution ratios, precautions, and limitations which appear on the tank mix product label. No label dosage rate may be exceeded, and the most restrictive label precautions and limitations must be followed. This product may not be mixed with any product which prohibits such mixing. Tank mixtures or other applications of products referenced on this label are permitted only in those states in which the referenced products are registered.

Do not mix PROPICONAZOLE 41.8% EC with Syllit® or crop injury may occur.

APPLICATION INSTRUCTIONS

Avoid application under conditions when uniform coverage cannot be obtained or when excessive spray drift may occur. Do not apply in a manner that will result in exposure to humans or animals.

Ground Application: For tree crops, apply in a minimum of 50 gallons of water per acre unless specified otherwise. For other crops, apply in a minimum of 10 gallons of water per acre unless specified otherwise.

Aerial Application: For tree crops, apply in a minimum of 10 gallons of water/A unless specified otherwise. For other crops, apply in a minimum of 2 gallons of water per acre unless specified otherwise.

Application Through Irrigation Systems (Chemigation) - Apply PROPICONAZOLE 41.8% EC through irrigation equipment only to crops for which chemigation is specified on this label.

For chemigation, apply in 0.1- 0.25 inches of water. Chemigation with excessive water may lead to a decrease in efficacy.

PROPICONAZOLE 41.8% EC, alone or in combination with other pesticides which are registered for application through irrigation systems, may be applied through irrigation systems. Apply this product only through center pivot, solid set, hand move, or moving wheel irrigation systems. Do not apply this product

through any other type of irrigation system. Crop injury, lack of effectiveness, or illegal pesticide residues in the crop can result from non-uniform distribution of treated water. If you have questions about calibration, you should contact State Extension Service specialists, equipment manufacturers, or other experts. Do not connect an irrigation system (including greenhouse systems) used for pesticide application to a public water system, unless the pesticide label-prescribed safety devices for public water systems are in place. A person knowledgeable of the chemigation system and responsible for its operation, or under the supervision of the responsible person, shall shut the system down and make necessary adjustments should the need arise.

Notes: Do not inject PROPICONAZOLE 41.8% EC at full strength or deterioration of valves and seals may occur. Use a dilution ratio of at least 10 parts water to 1 part PROPICONAZOLE 41.8% EC. PROPICONAZOLE 41.8% EC is corrosive to many seal materials. Leather seals are best. EPDM or silicone rubber seals can be used, but should be replaced once a year. Do not use Viton, Buna-N, Neoprene, or PVC seals.

Operating Instructions

- 1. The system must contain a functional check-valve, vacuum relief valve, and low pressure drain appropriately located on the irrigation pipeline to prevent water-source contamination from backflow.
- 2. The pesticide injection pipeline must contain a functional, automatic, quick-closing check-valve to prevent the flow of fluid back toward the injection pump.
- 3. The pesticide injection pipeline must also contain a functional, normally closed, solenoid-operated valve located on the intake side of the injection pump and connected to the system interlock to prevent fluid from being withdrawn from the supply tank when the irrigation system is either automatically or manually shut down.
- 4. The system must contain functional interlocking controls to automatically shut off the pesticide injection pump when the water pump motor stops.
- 5. The irrigation line or water pump must include a functional pressure switch which will stop the water pump motor when the water pressure decreases to the point where pesticide distribution is adversely affected.
- 6. Systems must use a metering pump, such as a positive displacement injection pump (e.g., diaphragm pump), effectively designed and constructed of materials that are compatible with pesticides and capable of being fitted with a system interlock.
- 7. Do not apply when wind speed favors drift beyond the area intended.

Center Pivot Irrigation Equipment

Notes: (1) Use only with drive systems which provide uniform water distribution. (2) Do not use end guns when chemigating PROPICONAZOLE 41.8% EC through center pivot systems because of non-uniform application.

- Determine the size of the area to be treated.
- Determine the time required to apply ¹/₈ -¹/₂ inch of water over the area to be treated when the system and injection equipment are operated at normal pressures as recommended by the equipment manufacturer. When applying PROPICONAZOLE 41.8% EC through irrigation equipment use the lowest obtainable water volume while maintaining uniform distribution. Run the system at 80-95% of the manufacturer's rated capacity.
- Using water, determine the injection pump output when operated at normal line pressure.
- Determine the amount of PROPICONAZOLE 41.8% EC required to treat the area covered by the irrigation system.
- Add the required amount of PROPICONAZOLE 41.8% EC and sufficient water to meet the injection time requirements to the solution tank.

- Make sure the system is fully charged with water before starting injection of the PROPICONAZOLE 41.8% EC solution. Time the injection to last at least as long as it takes to bring the system to full pressure.
- Maintain constant solution tank agitation during the injection period.
- Continue to operate the system until the PROPICONAZOLE 41.8% EC solution has cleared the sprinkler head.
- Solid Set, Hand Move, and Moving Wheel Irrigation Equipment
- Determine the acreage covered by the sprinklers.
- Fill injector solution tank with water and adjust flow rate to use the contents over a 20 to 30-minute interval. When applying PROPICONAZOLE 41.8% EC through irrigation equipment use the lowest obtainable water volume while maintaining uniform distribution.
- Determine the amount of PROPICONAZOLE 41.8% EC required to treat the area covered by the irrigation system.
- Add the required amount of PROPICONAZOLE 41.8% EC into the same quantity of water used to calibrate the injection period.
- Operate the system at the same pressure and time interval established during the calibration.
- Stop injection equipment after treatment is completed. Continue to operate the system until the PROPICONAZOLE 41.8% EC solution has cleared the last sprinkler head.

CROP	TARGET DISEASES	USE RATE	REMARKS		
		FL. OZ.			
		PRODUCT/A			
Almonds	Brown Rot Blossom	4-8	Apply PROPICONAZOLE 41.8% EC at 5-10%		
	Blight		bloom and 50-100% bloom. Under severe disease		
	(Monilinia laxa, M.		conditions, use the highest rate. Minimum		
	fructicola)		retreatment interval is 7 days.		
	Anthracnose	8	Apply PROPICONAZOLE 41.8% EC beginning at		
	(Collectotrichum		bud break on a 7-14 day interval.		
	acutatum)				
			when applied and allowed to dry before a rainfall. For		
			e thorough coverage. PROPICONAZOLE 41.8% EC		
may be applied b	by either ground or aerial ap	plication (a minim	num of 15 gal/A).		
Specific Use Restrictions:					
1) Do not apply more than 32 fl. oz./A/season of PROPICONAZOLE 41.8% EC.					
2) Do not apply more than 0.90 lb a.i. propiconazole containing product/A/season.					
3) Do not apply within 60 days of harvest.					

4) Do not graze livestock in treated areas or cut treated cover crop for feed.

CROP	TARGET	USE RATE	REMARKS
	DISEASES	FL. OZ.	
		PRODUCT/A	
Banana and Plantains	Black Sigatoka	3	Apply PROPICONAZOLE 41.8% EC before disease
riantains	(Mycosphaerella fijiensis)		symptoms appear at the onset of the rainy season. Apply 3 fl. oz. of PROPICONAZOLE 41.8% EC/A in 10-20 gallons of water/A. Apply no more than 2 consecutive applications on a 21-25 day schedule before rotating to another labeled product with a different mode of action for at least 2 sprays. A maximum of 8 applications can be made. If possible, it is recommended to have at least 2 consecutive months "triazole free" during the period of
			lower disease pressure.
	Mixing Procedure		
	1		
	Oil-in-Water Emuls		
	and mix thoroughly	er (0.6 fl. oz./gal. for 5 minutes.	of oil) and PROPICONAZOLE 41.8% EC to the spray tank nix thoroughly for 15 minutes.
	Oil Alone		
	1. Add crop oil to t	he enrau tank	
			6 EC to the spray tank and mix thoroughly for 5 minutes.
	Maintain agitation.		
Specific Use Re			
			in 100 yards of non-bagged bananas.
			ananas unless they are protected by polyethylene bags.
		LE 41.8% EC on p	plantains if the fruit present are not protected by
polyethylene bag			AZOLE 41.8% EC during each growing season (this
includes any	opiy more man 24 ll. (AZOLE 41.070 EO during each growing season (illis
	est sprays.)		
	ed whole bananas ar		

6) Do not apply more than 0.67 lb a.i. propiconazole containing product/A/season.

CROP	TARGET DISEASES	USE RATE	REMARKS
		FL. OZ.	
		PRODUCT/A	
Beets, garden	Leaf Spot (Cercospora beticola) Powdery Mildew (Erysiphe polygoni)	3-4	Begin applications at first sign of disease. Repeat on a 14-day interval. Make no more than 2 consecutive applications before rotating to another registered fungicide with a different mode of action.
			If disease levels continue to increase, immediately switch to a fungicide with a different mode of action.
			when applied and allowed to dry before a rainfall. For ide thorough coverage. PROPICONAZOLE 41.8% EC

may be applied by either ground or aerial application (a minimum of 15 gal/A).

Specific Use Restrictions:

1) Do not apply more than 16 fl. oz./A/season of PROPICONAZOLE 41.8% EC.

Do not apply within 14 days of harvest.
 Do not apply more than 0.45 lb a.i. propiconazole containing product/A/season.

120536





		USE RATE	REMARKS
	DISEASES	FL. OZ.	
		PRODUCT/A	
Berries*	Mummyberry	6	Make first application of PROPICONAZOLE 41.8%
	Disease		EC beginning at green tip and repeat in 7-10 days. If
Bushberries	(Monilinia		conditions are favorable for disease development,
Bingleberry,	vaccinicorymbosi)		additional applications may need to be made at pink
Blackberry,			bud and repeating every 7-10 days through petal fall.
Blueberry,	Leaf Spot and	6	Apply when conditions favor disease development.
Boysenberry,	Stem Canker		Repeat applications on a 4-week spray interval.
Currants,	(Septoria		
Dewberry,	albopuncatata)		
Elderberry,			
Gooseberry,	Rust		
Huckleberry	(Pucciniastrum		
Caneberries	vaccinii)		
Loganberry,	Leaf and Cane	6	Apply as a delayed dormant spray after training in the
Lowberry,	Spot		spring. Repeat this application in the late spring,
Maironberry,	(Septoria rubi)		again at bud break, and again once flowering has
Olallieberry,			begun.
Red and			
Black	Powdery Mildew	6	Apply PROPICONAZOLE 41.8% EC at 5-10% bloom
Raspberry,	(Microsphaera		Repeat this application at full bloom and on a 14 day
Youngberry,	vaccinii)		interval while conditions are favorable for disease
Juneberry			development.
ingonberry	Leaf Spot	6	Make first application any time prior to bloom and
Salal	(Septoria spp.)		again after petal fall. If needed, repeat application just
And cultivars			after harvest.
and/or hybrids of			
hese.			
			e when applied and allowed to dry before a rainfall. For
			ide thorough coverage. PROPICONAZOLE 41.8% EC
may be applied by ei Specific Use Restrict		um of 5 gal/A) or a	aerial application (a minimum of 15 gal/A).

1) Do not apply more than 30 fl. oz./A/season of PROPICONAZOLE 41.8% EC.

2) Do not apply within 30 days of harvest.

3) Do not apply more than 0.84 lb a.i. propiconazole containing product/A/season.

CROP	TARGET	USE RATE	REMARKS
	DISEASES	FL. OZ.	
		PRODUCT/A	
Carrots	Leaf Blights	4	Apply 4 oz. of PROPICONAZOLE 41.8% EC
	(Cercospora		when conditions favor disease development.
	carotae)		Continue applications on a 7-10 day interval,
	(suppression of		using the shorter interval when disease
	Alternaria dauci)		conditions are severe. If desired, a spreader-
			sticker may be used.
	Powdery Mildew	PROPICONAZOLE	Apply 2 oz. of PROPICONAZOLE 41.8% EC
	(Erysiphe polygoni)	41.8% EC plus	with 0.75 lb a.i. of chlorothalonil/A. Begin
		chlorothalonil	applications when conditions favor disease
			development. Continue applications on a 7-10
		2	day interval.

Application: PROPICONAZOLE 41.8% EC is most effective when applied and allowed to dry before a rainfall. For best results, sufficient water volume should be used to provide thorough coverage. PROPICONAZOLE 41.8% EC may be applied by either ground (a minimum of 15 gal/A) or aerial application (a minimum of 5 gal/A). Specific Use Restrictions:

1) Do not apply more than 16 fl. oz./A/season of PROPICONAZOLE 41.8% EC.

2) Do not apply within 14 days of harvest.

3) Do not apply more than 0.45 lb a.i. propiconazole containing product/A/season.

(





CROP	TARGET	USE RATE	REMARKS
	DISEASES	FL. OZ.	
		PRODUCT/A	
Celery and Leaf Petioles subgroup	Early Blight (Cercospora apii) Late Blight (Septoria apicola)	4	Apply PROPICONAZOLE 41.8% EC on a 7 day schedule, either by ground or aerial application. If desired, PROPICONAZOLE 41.8% EC may be mixed with appropriate spreader-sticker.
Celery			
Celery, Chinese			
Cardoon			
Celtuce			
Fennel, Florence			
Rhubarb			
Swiss Chard			
Application: PROPIC	CONAZOLE 41.8% EC	is most effective v	when applied and allowed to dry before a rainfall. For
best results, sufficien	t water volume should	be used to provide	e thorough coverage. PROPICONAZOLE 41.8% EC erial application (a minimum of 5 gal/A).
Specific Use Restrict			

Do not apply more than 16 fl. oz./A/season of PROPICONAZOLE 41.8% EC.
 Do not apply within 14 days of harvest.
 Do not apply more than 0.45 lb a.i. propiconazole containing product/A/season.

CROP	TARGET DISEASES	USE RATE FL. OZ. PRODUCT/A	REMARKS
Cereals Wheat See next section for other cereals.	Early Season Suppression of: Powdery Mildew (Blumeria spp., Erysiphe spp.) Leaf Blight (Septoria tritici) Glume Blotch (Stagonospora nordorum) Tan Spot (Pyrenophora tritici- repentis)	2-4	Apply PROPICONAZOLE 41.8% EC in the spring. Follow up with a second application up to Feeks growth stage 10.5 for season long control. Applications may be made not closer than a 14- day interval.
	Control of Leaf Diseases: Rust (Puccinia spp.) Powdery Mildew (Blumeria spp., Erysiphe spp.) Leaf Blight (Septoria tritici) Glume Blotch (Stagonospora nordorum) Tan Spot (Pyrenophora tritici- repentis) Helminthosporium Leaf Blight (Drechslera tritici- repentis) Spot Blotch (Bipolaris sorokiniana)	4	 Protecting the flag leaf is important for maximizing the potential yield. Highest yields are normally obtained when PROPICONAZOLE 41.8% EC is applied when the flag leaf is 50% to fully emerged. Applications may be made no closer than a 14-day interval. The use of oil-based adjuvant may improve the spray coverage and canopy penetration. PROPICONAZOLE 41.8% EC can be applied through full head emergence (Feekes growth stage 10.5). Do not apply after this stage to avoid possible illegal residues.





150f2	H
-------	---

CROP	TARGET DISEASES	USE RATE FL. OZ. PRODUCT/A	REMARKS
	Net Blotch (Pyrenophora teres)		
	Foot Rot (Pseudocercosporella spp.)	4	Apply PROPICONAZOLE 41.8% EC plus half rates of other EPA registered fungicides such as Topsin® M. Apply at tillering, but before elongation has occurred.
	Fusarium Head Blight Suppression	4	Apply PROPICONAZOLE 41.8% EC at approximately 50% flowering. Addition of a penetrating type of adjuvant may increase Fusarium head blight suppression.
best results, suffic			en applied and allowed to dry before a rainfall. For thorough coverage. PROPICONAZOLE 41.8% EC
Specific Use Res 1) Do not app 2) Do not app	trictions: bly within 30 days of harvest bly more than 8 fl. oz./A/seas	on of PROPICON	

3) Do not apply more than 4 fl. oz./A/season of PROPICONAZOLE 41.8% EC if for harvested.
4) Do not apply more than 0.22 lb a.i. propiconazole containing product/A/season.
5) Do not apply after Feekes 10.5 in wheat.

CROP	TARGET DISEASES	USE RATE FL. OZ. PRODUCT/A	REMARKS
Cereals Barley Rye Triticale Oats	Early Season Suppression of: Powdery Mildew (Blumeria spp., Erysiphe spp.) Leaf Blight (Septoria tritici) Glume Blotch (Stagonospora nordorum) Tan Spot (Pyrenophora tritici- repentis)	2-4	Apply PROPICONAZOLE 41.8% EC in the spring. Follow up with a second application up to Feeks growth stage 10.5 for season long control. Applications may be made not closer than a 14- day interval.
	Control of Leaf Diseases: Rust (Puccinia spp.) Powdery Mildew (Blumeria spp., Erysiphe spp.) Leaf Blight (Septoria tritici) Glume Blotch (Stagonospora nordorum) Tan Spot (Pyrenophora tritici- repentis) Helminthosporium Leaf Blight (Drechslera tritici-repentis) Spot Blotch (Bipolaris sorokiniana) Barley Scald (Rhynchosporium secalis)	4	 Protecting the flag leaf is important for maximizing the potential yield. Highest yields are normally obtained when PROPICONAZOLE 41.8% EC is applied when the flag leaf is 50% to fully emerged. Applications may be made no closer than a 14- day interval. The use of oil-based adjuvant may improve the spray coverage and canopy penetration. PROPICONAZOLE 41.8% EC can be applied up to 45 days prior to harvest.





CROP	TARGET DISEASES	USE RATE FL. OZ. PRODUCT/A	REMARKS
	Barley Stripe (Pyrenophora graminea) Net Blotch (Pyrenophora teres)		· ·
	Foot Rot (Pseudocercosporella spp.)	4	Apply PROPICONAZOLE 41.8% EC plus half rates of other EPA registered fungicides such as Tiopsin® M. Apply at tillering, but before elongation has occurred.
	Fusarium Head Blight Suppression	4	Apply PROPICONAZOLE 41.8% EC at approximately 50% flowering. Addition of a penetrating type of adjuvant may increase Fusarium head blight suppression.

Application: PROPICONAZOLE 41.8% EC is most effective when applied and allowed to dry before a rainfall. For best results, sufficient water volume should be used to provide thorough coverage. PROPICONAZOLE 41.8% EC may be applied by ground, air or chemigation.

Specific Use Restrictions:

,

1) Do not apply within 30 days of harvest for forage or hay.

2) Do not apply more than 8 fl. oz./A/season of PROPICONAZOLE 41.8% EC.

3) Do not apply more than 4 fl. oz./A/season of PROPICONAZOLE 41.8% EC if forage or hay will be harvested.

4) Do not apply more than 0.22 lb a.i. propiconazole containing product/A/season.

5) Do not apply within 45 days of harvest for grain and straw or for cereals other than wheat.

CROP	TARGET DISEASES	USE RATE FL. OZ. PRODUCT/A	REMARKS
Citrus (non- bearing) Calamondin Citron Citrus hybrids Grapefruit Kumquat Lemon Lime Mandarin Orange (sour and sweet) Pummelo Satsuma Mandarin Tangerine Including all cultivars and/or hybrids of these.	Greasy Spot (Mycosphaerella citri)	6-8	Begin applications in June. Apply on 30 day interval through August.
best results, suffici may be applied by Specific Use Restri 1) Do not apply 2) Do not apply	ent water volume should be u ground or aerial application (a	sed to provide th a minimum of 15 on of PROPICON stable fruit within	IAZOLE 41.8% EC. 12 months.

CROP	TARGET DISEASES	USE RATE FL. OZ. PRODUCT/A	REMARKS
Corn Field Seed Popcorn Sweet Corn	Northern Corn Leaf Blight (Setosphaeria turcica) Northern Corn Leaf Spot (Cochiliobolus carbonum) Southern Corn Leaf Blight (Cochliobolus heterostrophus) Also known as Helminthosporium Leaf Blights (H. maydis, H. turcicum,	2-4	For leaf blights apply PROPICONAZOLE 41.8% EC when disease first appears. Continue on a 7- 14 day schedule. Use the low rate when disease pressure is low. Under heavy disease pressure or if conditions are favorable for disease, apply the high rate.
	H. carbonum) Rusts (Puccinia spp.) Gray Leaf Spot (Cercospora zeae-maydis) Eye Spot (Aureobasidium zeae)	4	Apply PROPICONAZOLE 41.8% EC when disease first appears. If conditions favorable for disease persist, continue to apply on a 7-14 day schedule. For best disease control, early applications (at initial disease onset) perform better.
best results, suff may be applied I Specific Use Res For Field Corn, F 1) Do not ap 2) Do not ap	icient water volume should be u by ground, air or chemigation. strictions: Field Grown for Seed, and Popo pply more than 16 fl. oz./A/seaso pply within 30 days of harvest for	sed to provide th orn orn of PROPICON forage, grain ar	

forage.

;

4) Do not apply more than 0.45 lb a.i. propiconazole containing product/A/season.

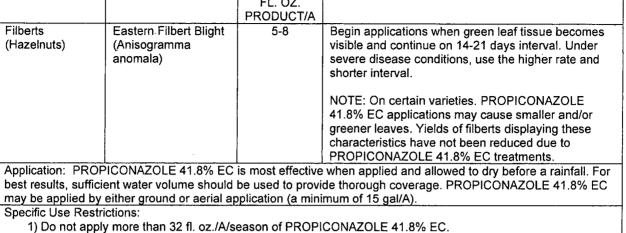
(

For Sweet Corn: 1) Do not apply within 14 days of harvest for ears. 2) Do not apply within 14 days of harvest for forage.

CROP	TARGET DISEASES	USE RATE FL. OZ. PRODUCT/A	REMARKS						
Cranberries	Cottonball (Monilinia oxycocci)	4-6	Make the first application at leaf bud break and repeat in 14 days. Make the third application at early bloom and repeat in 4 days. Under severe pressure, use the higher rate for control.						
best results, suffi		be used to provi	when applied and allowed to dry before a rainfall. For de thorough coverage. PROPICONAZOLE 41.8% EC mum of 20 gal/A).						
Specific Use Res									
	ply more than 24 fl. oz./A/s								
	2) Do not apply within 45 days of harvest for cranberries.								
		opiconazole co	 3) Do not apply more than 0.67 lb a.i. propiconazole containing product/A/season. 4) Use is limited to OR, WA and WI. 						

170f36

()



REMARKS

2) Do not apply more than 0.90 lb a.i. propiconazole containing product/A/season.

3) Do not apply within 60 days of harvest.

CROP

4) Do not graze livestock in treated areas or cut treated cover crop for feed.

CROP	TARGET DISEASES	USE RATE	REMARKS
		FL. OZ.	
		PRODUCT/A	
Grasses Grown for Seed	Rusts (Puccinia spp) Powdery Mildew (Erysiphe graminis) Selenophoma Stern Eyespot (Selenophoma spp.) Ergot Stem Diseases	4-8	Apply PROPICONAZOLE 41.8% EC when powdery mildew infections. Seleophoma infections, and/or rust pustules are noticeable and increasing in number in late spring or early summer. Apply on a 14-21 days interval. To maximize control of severe rust pressure, apply 8 fl. oz/A and make applications at 14-day intervals until the seed is mature. Make the last application at least 20 days before seed matures. For bluegrass, it is important to begin application early in the growing season.
best results, suffic	cient water volume should l	be used to provide t	en applied and allowed to dry before a rainfall. For horough coverage. PROPICONAZOLE 41.8% EC
	y either ground, air (a minir	num of 10 gal/A), or	chemigation.
Specific Use Rest			
	d hay cut within 20 days of		
	ze treated areas within 140		
Do not app	bly more than 32 fl. oz./A/se	eason of PROPICON	NAZOLE 41.8% EC.
4) Do not app	bly more than 0.90 lb a.i. pr	opiconazole contain	ing product/A/season.
5) Use is limit	ed to ID. MN. NE. OR. and	1 WA	

5) Use is limited to ID, MN, NE, OR, and WA.

CROP	TARGET DISEASES	USE RATE FL. OZ. PRODUCT/A	REMARKS
Mint Peppermint Spearmint	Rust (Puccinia menthae)	4	Begin applications when the plants are 2-4 inches high or when conditions become favorable for disease development. Make a second application 14 days after the first application.
best results, suffi may be applied b Specific Use Res	cient water volume should l y either ground in a minimu	be used to provide t im of 20 gal/A.	en applied and allowed to dry before a rainfall. For horough coverage. PROPICONAZOLE 41.8% EC

Do not apply within 30 days of harvest.
 Do not apply more than 8 fl. oz./A/season of PROPICONAZOLE 41.8% EC.
 Do not apply more than 0.22 lb a.i. propiconazole containing product/A/season.

 \mathcal{C}

CROP	TARGET DISEASES	USE RATE	REMARKS			
		FL. OZ.				
		PRODUCT/A				
Onions (Dry	Purple Blotch	PROPICONAZOLE	Begin applications when conditions favor			
Bulbs)	(Alternaria porri)	41.8% EC solo	disease development and continue on a 7-10			
Garlic			day interval. Use the higher rate and shorter			
Onions (Dry	Suppression of	4-8	interval when disease conditions are severe.			
Bulb)	Botrytis Leaf Blight	PROPICONAZOLE	Apply 2-4 oz. of PROPICONAZOLE 41.8% EC			
Shallots (Dry	(Botrytis squamosa)	41.8% EC plus	in combination with another fungicide registered			
Bulb)		tank mix partner	for control of botrytis leaf blight or purple blotch.			
Onions (Green)]		Begin applications when conditions favor			
Green Onions		2-4	disease development and continue on 7-day			
Green Shallots			interval or according to the tank mix partner			
Green			label. Use the higher rate when disease			
Eschalots			conditions are severe. To achieve optimum			
Japanese			disease control use a wetting agent or			
Bunching	· ·		spreader-sticker.			
Onions						
Leeks						
Spring Onions						
Scallions						
And/or cultivars						
or hybrids of						
these.						
			n applied and allowed to dry before a rainfall. For			
			prough coverage. PROPICONAZOLE 41.8% EC			
may be applied by	either ground (a minimu	m of 15 gal/A) or aeria	application (a minimum of 5 gal/A).			
Specific Use Restr						
 Do not appl 	y more than 16 fl. oz./A/s	eason of PROPICON	AZOLE 41.8% EC.			
2) Do not appl	2) Do not apply within 14 days of harvest on dry hulb opions					

2) Do not apply within 14 days of harvest on dry bulb onions.
3) PROPICONAZOLE 41.8% EC may be applied at 0 day PHI (day of harvest) for green onion types.
4) Do not apply more than 0.45 lb a.i. propiconazole containing product/A/season.

CROP	TARGET DISEASES	USE RATE FL. OZ.	REMARKS
		PRODUCT/A	
Parsley, fresh	Leaf Spot	3-4	Begin applications at first sign of disease.
and dried leaves	(Cercospora spp.)		Repeat on a 14-day interval. Make no more
	Leaf Spot		than 2 consecutive applications before rotating
Cilantro	(Alternaria spp.)		to another registered fungicide with a different
(Coriander),	Powdery Mildew		mode of action.
leaves	(erysiphe spp.)		
			If disease levels continue to increase,
			immediately switch to a fungicide with a
			different mode of action.
Application: PRO	PICONAZOLE 41.8% EC	is most effective when	n applied and allowed to dry before a rainfall. For
			orough coverage. PROPICONAZOLE 41.8% EC
	either ground in a minim		, , , , , , , , , ,
Specific Use Rest		<u> </u>	
•	ly more than 16 ft oz /A/s		


.

ч

Do not apply more than 16 fl. oz./A/season of PROPICONAZOLE 41.8% EC.
 Do not apply within 14 days of harvest.
 Do not apply more than 0.45 lb a.i. propiconazole containing product/A/season.

CROP	TARGET DISEASES	USE RATE FL. OZ. PRODUCT/A	REMARKS
Peanuts	Early Leaf Spot (Cercospora arachidicola)	2.5-4	Apply PROPICONAZOLE 41.8% EC beginning 35-40 days after planting or at the first appearance of disease. Continue applications on a 10-14 day schedule. Under heavy disease
	Late Leaf Spot (Cercosporidium personatum)	4	pressure use higher recommended application rates. PROPICONAZOLE 41.8% EC also may be used in State Agricultural Extension advisory (disease forecasting) programs which
	Rust (Puccinia arachidis)	4	recommend application timing based on environmental factors favorable for disease development.
	Web Blotch (Phoma arachidicola)	4	PROPICONAZOLE 41.8% EC may be applied by ground, air or chemigation.
	Southern Stem Rot (Sclerotium rolfsii)		Apply PROPICONAZOLE 41.8% EC using one of the following schedules:
			A. Apply 4 fl. oz./A of PROPICONAZOLE 41.8% EC to the crown and pegging zones of the plant using chemigation or directed ground application. Begin applications 45 days after planting, or at the first appearance of disease. Repeat on a 14 day interval.
			B. Apply 8 fl. oz./A of PROPICONAZOLE 41.8% EC to the crown and pegging zones of the plant using chemigation or directed ground application. Make 2 applications: the first At pegging (approximately 60 days after planting) or at the first appearance of disease, and the second application 3-4 weeks later.
			Irrigation: When applying PROPICONAZOLE 41.8% EC in irrigation water for Southern Stem Rot control, use a minimum of 0.25 – 0.5 inches

200f36



1) Do not apply more than 16 fl. oz./A/season of PROPICONAZOLE 41.8% EC.

2) Do not apply within 14 days of harvest with low use rate (4 fl. oz./A).

3) Do not apply with 21 days of harvest if used high use rate (8 fl. oz./A).

4) Do not feed hay from treated fields to livestock if used high rate (8 fl. oz./A).

4) Do not apply more than 0.45 lb a.i. propiconazole containing product/A/season.

CROP	TARGET DISEASES	USE RATE FL. OZ. PRODUCT/A	REMARKS
Pecans	Pecan Scab (Cladosporium caryigenum) Downy Spot (Mycosphaerella caryigena) Liver Spot (Gnomonia caryae pv pecanae) Vein Spot (Gnomomia nerviseda) Zonate Leaf Spot (Cristulariella moricola) Powdery Mildew (Microsphaera penicillata)	4-8	Pecan scab: Apply 4-8 fl. oz./A on a 14 day schedule during bud break and pre-pollination sprays. Apply 6-8 fl. oz./A during nut formation and cover sprays. Use higher rates when disease pressure is heavier. Other listed foliar diseases: Apply 4 fl. oz./A with other registered pecan products labeled for these mid to late season foliar diseases. Observe all directions, precautions, and limitations for the other products.

Application: PROPICONAZOLE 41.8% EC is most effective when applied and allowed to dry before a rainfall. For best results, sufficient water volume should be used to provide thorough coverage. PROPICONAZOLE 41.8% EC may be applied by either ground or aerial application (a minimum of 20 gal/A).

The active ingredient(s) in this product may have effects on federally listed threatened and endangered species or critical habitat in some counties. When using this product, you must follow the measures contained in the County Bulletin for the county in which you are applying the pesticide. To determine whether your County has a Bulletin, consult http://www.epa.gov/espp/bulletins.htm. Bulletins also may be available from local pesticide dealers, extension offices, or State pesticide agencies.

Specific Use Restrictions:

1) Do not apply more than 32 fl. oz./A/season of PROPICONAZOLE 41.8% EC.

2) Do not apply after shuck split.

3) Do not apply more than 0.90 lb a.i. propiconazole containing product/A/season.

4) Do not graze livestock in treated areas or cut treated cover crop for feed.

CROP	TARGET DISEASES	USE RATE FL. OZ. PRODUCT/A	REMARKS
Pineapple (Hawaii only)	Butt rot (Ceratocystis paradoxa)	0.75 fl. oz./100 gal of water (1:17,000)	Treatments can be made in either a cold or hot water dip. Cold Water Dip: Immerse crowns to give
			thorough wetting, remove, and allow to drain.
			Hot Water Dip: Maintain water temperature at 125°F (52°C). Soak crown for 20-30 minutes, remove, and allow to drain.

Do not use treated crowns for food or feed.
 Do not graze while plant is growing.
 Do not graze tops until fruit is harvested.
 Dispose of used dip solution according to local, state, and federal regulations.

CROP	TARGET DISEASES	USE RATE FL. OZ. PRODUCT/A	REMARKS
Pistachios	Botrysphaeria Panicle and Shoot Blight (Botryosphaeria dothidea)	5-8	Begin applications when green leaf tissue becomes visible and continue on a 14-21 days interval. Under severe disease conditions, use the higher rate and the shorter interval.
			NOTE: Under certain conditions PROPICONAZOLE 41.8% EC applications may cause smaller and/or greener leaves. Yields of pistachios displaying these characteristics have not been reduced due to PROPICONAZOLE 41.8% EC treatments.
best results, suffi		be used to provide ti	en applied and allowed to dry before a rainfall. For horough coverage. PROPICONAZOLE 41.8% EC n of 15 gal/A).
Specific Use Res 1) Do not ap 2) Do not ap		eason of PROPICON	NAZOLE 41.8% EC.

3) Do not apply more than 0.90 lb. a.i. propiconazole containing product/A/season.
4) Do not graze livestock in treated areas or cut treated cover crop for feed.

CROP	TARGET DISEASES	USE RATE FL. OZ. PRODUCT/A	REMARKS
Rice	Sheath Blight (Rhizoctonia solani) Brown Leaf Spot (Helminthosporium oryzae) Narrow Brown Leaf Spot	6 - 10	Timing of PROPICONAZOLE 41.8% EC application will depend on disease severity, disease complex and rice variety/growth stage. Consult local extension experts for local economic thresholds established for various rice varieties and diseases.
	(Cercospora oryzae) Leaf Smut (Entyloma oryzae) Sheath Spot (Rhuzoctonia oryzae) Kernel Smut		PROPICONAZOLE 41.8% EC should be applied on either of the following schedules as an aerial spray in 5-10 gal. of water/A. A. 6 fl. oz. at first inter-mode elongation (up to 2-inch panicle) and repeat at swollen boot. Make the second application 14 days after the

,

230436

.

j).

CROP	TARGET DISEASES	USE RATE FL. OZ.	REMARKS
		PRODUCT/A	
	(Tilletia barclayana)		first application, but before the boot splits and
	Aggregate Sheath		head emerges. PROPICONAZOLE 41.8% EC
	Spot		provides best control of sheath blight when the
	(Rhizoctonia oryzae-		first application is applied at disease appearan
	sativa)		in the field. The first application is recommended
	Black Sheath Rot		when 5% or fewer of the tillers are infected.
	(Gaeumannomyces		
	graminis)		B. 10 fl. oz./A at first inter-node elongation (up
			2 inch panicle). The 10 oz rate is recommend
	For disease		if greater than 10% of the tillers are infected with
	suppression of:		sheath blight. If disease reappears, use anothe
	False Smut		registered fungicide for the second application.
	(Ustilaginoidea		
	virens)		Tank mix option: Apply 6 fl. oz./A of
	Stem Rot		PROPICONAZOLE 41.8% EC in a tank mix wit
	(Sclerotium oryzae)		Quadris or other fungicides for control of rice
14 CL 1 ED:			diseases.
Wild Rice	Helminthosporium	6-8	Apply 6 fl. oz./A of PROPICONAZOLE 41.8% E
(MN only)	Leaf Blight		at both booting and heading, or make a single
	(Helminthosporium		application of 8 fl. oz./A at booting.
	sp.) Brown Spot		Minimum re-application interval is 10 days.
	(Bipolaris spp.)		withinfull re-application interval is to days.
	(Dipolaris spp.)		
Applications: P	ROPICONAZOLE 41.8% EC	is most effective wh	nen applied and allowed to dry before a rainfall. F
best results, su	ifficient water volume should		horough coverage. PROPICONAZOLE 41.8% E
may be applied	by air.		
The active ingr	edient(s) in this product may	have effects on fede	erally listed threatened and endangered species of
			nust follow the measures contained in the County
			o determine whether your County has a Bulletin,
		illetins also may be	available from local pesticide dealers, extension
offices, or State	e pesticide agencies.		
Specific Use R			
	apply to stubble or ratoon cro		
	use in rice fields where comm		
			ed for commercial fish farming.
	use water drained from treate		
5) Do not a	apply more than 12 fl. oz./A/s	eason of PROPICO	NAZULE 41.8% EC.
b) Do not a	apply within 35 days of harves	St.	
/) Do not a	apply more than 0.34 lb. a.i. p elease flood water within 7 d	ropiconazole contai	ning product/A/season.
SUDO not r	alease thood water within 7 de	ave at an application	

. .

CROP	TARGET DISEASES	USE RATE	REMARKS
		FL. OZ.	
		PRODUCT/A	
Sorghum	Ergot	3-4	Make the first application at or just prior to
	(Claviceps sorghi)		flowering. Repeat on a 5-7 day interval. Apply up
			to 4 times.
Applications: PR	OPICONAZOLE 41.8% EC	is most effective wh	en applied and allowed to dry before a rainfall. For
			horough coverage. PROPICONAZOLE 41.8% EC
may be applied b	by either ground (a minimun	n of 15 gal./A) or aei	fial application (a minimum of 10 gal/A).
Specific Use Res	strictions:		
1) Do not ap	ply more than 16 fl. oz./A/se	eason of PROPICO	NAZOLE 41.8% EC.

2) Do not apply within 30 days of harvest for forage.

3) Do not apply within 21 days of harvest for grain and stover.

4) Do not graze livestock or cut for green chop or silage within 30 days of application.
5) Do not apply more than 8 fl. oz. of PROPICONAZOLE 41.8% EC (0.22 lb a.i. propiconazole) on sorghum harvested for forage.

6) Do not apply more than 0.45 lb. a.i. propiconazole containing product/A/season.

CROP	TARGET	USE RATE	REMARKS
	DISEASES	FL. OZ.	
~		PRODUCT/A	
Soybeans	Aerial Web Blight	4-6	Aerial Web Blight: Apply 5-6 fl. oz./A at the first
	(Rhizoctonia solani)		appearance of disease and repeat the application 14-
			21 days later. Under severe disease conditions use
	Anthracnose		the higher rate and shorter interval.
	(Colletotrichum		
	truncatum)		Other foliar diseases: Apply 6 fl. oz./A at growth stage
	Drawn Creat		R3 (early pod set when pods are 1/8-1/4 inch long)
	Brown Spot		and 14-21 days later at growth stage R5 (pod fill).
	(Septoria glycines)		Souhaan rust: Annly 4.6 fl. oz. /A at first indication that
	Frogeye Leaf Spot		Soybean rust: Apply 4-6 fl. oz./A at first indication that disease is in the area. For best control, prevention
	(Cercospora sojina)		applications work best. Repeat on 14-21 day interval.
	(Cercospora sojina)		Use higher rate and shorter interval when disease is
	Soybean Rust		present in field and incidence is less than 2% (2
	(Phakopsora		plants in 100 are infected). If incidence is greater than
	pachyrhizi)		this or if disease and/or being aware of the proximity
	,		of the disease via monitoring systems will aid in the
			proper timing to maximize the effectiveness of the
			fungicide applications.
			On certain varieties, PROPICONAZOLE 41.8% EC
			applications may cause crinkled, smaller and/or
			greener leaves. Yields of dry beans displaying these
		l	characteristics have not been reduced due to
			PROPICONAZOLE 41.8% EC treatments.
Applications: PRC	PICONAZOLE 41.8% E	C is most effective	e when applied and allowed to dry before a rainfall. For
			de thorough coverage. PROPICONAZOLE 41.8% EC
			on of an oil-based additive is recommended for
	e and penetration when		
Specific Use Rest	trictions:		

1) Do not apply more than 12 fl. oz./A/season of PROPICONAZOLE 41.8% EC.

2) Apply up to Stage R6.

3) Do not apply more than 0.34 lb. a.i. propiconazole containing product/A/season.

CROP	TARGET DISEASES	USE RATE	REMARKS
		FL. OZ.	
		PRODUCT/A	
Stone Fruits	Brown Rot Blossom	· 4	Apply PROPICONAZOLE 41.8% EC at early
Apricots	Blight		bloom stage. If disease pressure is low, a
Cherries,	(Monilinia spp.)		second application may be made as needed
Sweet			through petal fall. Under conditions of high
Cherries, Tart			disease pressure and/or very susceptible
Nectarines			varieties, make a second application from 75-
Peaches			100% bloom and a third application at petal fall.
Plums	Fruit Brown Rot	4	Apply as needed a maximum of 2 sprays during
Plumcot	(Monilinia spp.)		the preharvest period up to the day of harvest (
Prunes	(day PHI). If high inoculum and severe disease
			conditions persist, apply another registered
And cultivars			fungicide after the 2 PROPICONAZOLE 41.8%
and/or hybrids of			EC applications.
these.	Powdery Mildew	4	Follow the Brown Rot Blossom Blight schedule.
	(Podosphaera spp.)		Make up to 2 additional applications on a 10-14
	Cherry Leaf Spot		day interval from the end of petal fall to harvest.
	(Blumeriella jaapil)		
	Rust		
	(Tranzschelia		
	discolor)		

Applications: PROPICONAZOLE 41.8% EC is most effective when applied and allowed to dry before a rainfall. For best results, sufficient water volume should be used to provide thorough coverage. Stone fruit diseases are most effectively controlled by ground applications. PROPICONAZOLE 41.8% EC may be applied by ground or air (a minimum of 15 gal/A).

Precaution: Applications of PROPICONAZOLE 41.8% EC during bloom to Stanley plums have occasionally caused fruit to be less oval in shape and smaller in size at harvest. To avoid this, do not apply PROPICONAZOLE 41.8% EC to Stanley plums earlier than 21 days prior to harvest.

Specific Use Restrictions:

1) Do not apply more than 20 fl. oz./A/season of PROPICONAZOLE 41.8% EC.

2) PROPICONAZOLE 41.8% EC may be applied at 0 day PHI (day of harvest).

3) Do not apply more than 0.56 lb. a.i. propiconazole containing product/A/season.

CROP	TARGET	USE RATE	REMARKS				
	DISEASES	FL. OZ.					
		PRODUCT/A					
Strawberries	Anthracnose (Colletotrichum acutatum) Leaf Spot (Cercospora fragariae) Powdery Mildew (Sphaerotheca macularis) Leaf Rust (Phragmidium potentillae)	4	Begin applications when disease levels are no more than 5%. Apply 4 fl. oz./A of PROPICONAZOLE 41.8% EC up to 4 times on a 7-day interval. Make no more than 2 consecutive applications before rotating to another registered fungicide with a different mode of action.				
	ROPICONAZOLE 4		ective when applied and allowed to dry before a rainfall. For provide thorough coverage. PROPICONAZOLE 41.8% EC				
		minimum or zo gai.	/A) or aerial application (a minimum of 15 gal./A).				
Specific Use R							
			ROPICONAZOLE 41.8% EC.				
2) PROPIO	PROPICONAZOLE 41.8% EC may be applied at 0 day PHI (day of harvest).						

3) Do not apply more than 0.45 lb. a.i. propiconazole containing product/A/season.

CROP	TARGET DISEASES	USE RATE FL. OZ. PRODUCT/A	REMARKS
Sugar Beets	Leaf Spot (Cercospora beticola) Powdery Mildew (Erysiphe polygoni)	4	Begin applications at first sign of disease. Repeat on a 10-14 day interval. Make no more than 2 consecutive applications before rotating to another registered fungicide with a different mode of action.
			If disease levels continue to increase, immediately switch to a fungicide with a different mode of action.

Applications: PROPICONAZOLE 41.8% EC is most effective when applied and allowed to dry before a rainfall. For best results, sufficient water volume should be used to provide thorough coverage. PROPICONAZOLE 41.8% EC may be applied by either ground, air or chemigation.

Specific Use Restrictions:

1) Do not apply more than 12 fl. oz./A/season of PROPICONAZOLE 41.8% EC.

2) Do not apply within 21 days of harvest.

3) Do not apply more than 0.34 lb. a.i. propiconazole containing product/A/season.

CROP	TARGET DISEASES	USE RATE FL. OZ. PRODUCT/A	REMARKS
Gugarcane	Pineapple disease (Ceratocystic paradoxa)	0.75 fl. oz./100 gal. of water (1:17,000)	Apply PROPICONAZOLE 41.8% EC to cut seed pieces using one of following methods: Cold Water Dip: Immerse seed pieces to give thorough wetting, remove, and allow to drain. Hot Water Dip: Maintain water temperature at 125°F (52°C). Soak the seed pieces for 20-30 minutes, remove, and allow to drain. Conveyer Belt Treatment: Treat seed pieces with PROPICONAZOLE 41.8% EC/water solution using inline directed spray sufficient to wet cut ends.

2) Do not use treated seed pieces for food or feed.

 $/100f^{2}$

CROP	TARGET DISEASES	USE RATE FL. OZ. PRODUCT/A	REMARKS			
Tree Nuts	Foliar Diseases	4-8	Apply PROPICONAZOLE 41.8% EC at first			
			sign of disease. Repeat on a 7-14 days			
Almond (see			interval.			
specific						
directions)						
Beechnut						
Brazil Nut						
Butternut						
Cashew						
Chestnut						
Chinquapin						
Filbert (see						
specific						
directions)						
Hickory						
Macadamia						
Pecan (see						
specific						
directions)						
Walnut						
Pistachios (see						
specific						
directions)						
			pplied and allowed to dry before a rainfall. For			
			ugh coverage. PROPICONAZOLE 41.8% EC			
	may be applied by either ground, aerial application (a minimum of 15 gal/A). For best control of tree nut diseases,					
ground applications a						
Specific Use Restricti						
	nore than 32 fl. oz./A/sea					
	2) Do not apply within 60 days of harvest except for pecans (see specific directions).					
	3) Do not apply more than 0.90 lb. a.i. propiconazole containing product/A/season.					
4) Do not graze I	 Do not graze livestock in treated areas or cut treated cover crop for feed. 					

 \sum_{i}

Pineapple Ceratocytis Butt Rot 3-4 fl. oz. (C. paradoxa)	Apply 3 to 4 ounces in 100 gallons of water or wax water emulsion after harvest. Fruit should be dipped or sprayed for thorough coverage and allowed to drain. Limit dipping time to no more than 3 minutes. Dip solution should be replaced with fresh dip solution after 200,000 lbs of fruit have been treated. Fruit discarded from fresh fruit packing operations may be used for processing. Cannery wastes may be fed.

270736

· · ·

KAAK

FI. Oz. of PROPICONAZOLE 41.8% EC/Acre	Lb. A.I./Acre	Acres Treated Per 1 Gallon PROPICONAZOLE
		41.8% EC
2	0.056	64
4	0.1125	32
6	0.169	21.3
8	0.225	16
10	0.28	12.8
12	0.34	10.7
16	0.45	8
20	0.56	6.4
24	0.67	5.3
30	0.84	4.3
32	0.90	4

TURF AND ORNAMENTAL USES

GENERAL INFORMATION

PROPICONAZOLE 41.8% EC is a systemic fungicide for use on turfgrasses for the control of dollar spot (Sclerotinia homoeocarpa), brown patch (Rhizoctonia solani), anthracnose (Coltetotrichum graminicola), red thread (Laetisaria fuciformis), pink patch (Limonomyces roseipellis), rust (Puccinia graminis), powdery mildew (Erysiphe graminis), stripe smut (Ustilago striiformis and Urocystis agropyri), summer patch (Magnaporthe poae), necrotic ring spot (Leptosphaeria korrae), spring dead spot (Leptosphaeria korrae, Leptosphaeria narmari, Ophiosphaerella herpotricha, Gaeumannomyces graminis), take-all patch (Gaeumannomyces graminis), leaf spot (Bipolaris spp., Drechslera spp.), gray leaf spot (Pyricularia grisea), pink snowmold (Microdochium nivale), Fusarium patch (Fusarium nivale), gray snowmold (Typhula spp.), yellow patch (Rhizoctonia cerealis), and zoysia patch (Rhizoctonia solani).

PROPICONAZOLE 41.8% EC also controls numerous diseases on ornamentals and other landscape and nursery plantings. It controls powdery mildews, rusts, leaf spots, scabs, and blights. Refer to the appropriate section for specified diseases and plants.

For turf and ornamental uses, do not apply the product through any type of irrigation system. Do not use PROPICONAZOLE 41.8% EC in greenhouses or as a tree injection. Do not apply more than 5.8 fl. oz./1,000 sq. ft./calendar year of PROPICONAZOLE 41.8% EC.

MIXING INSTRUCTIONS

Fill the spray tank ½ - ¾ full with water. Add the proper amount of PROPICONAZOLE 41.8% EC and then add the rest of the water. Provide sufficient agitation during mixing and application to maintain a uniform emulsion.

If PROPICONAZOLE 41.8% EC is tank mixed with other products, use the following sequence:

- 1. Always check the compatibility of the tank mix using a jar test with proportionate amounts of PROPICONAZOLE 41.8% EC, other chemicals to be used, and the water, before mixing in the spray tank.
- 2. Provide sufficient jet or mechanical agitation during filling and application to keep the tank mix uniformly suspended.
- 3. Fill tank at least ¹/₂ full of clean water.

- 4. Add wettable powders to the tank first, allowing them to completely suspend in the tank before proceeding. This process can be hastened by premixing the product in water before adding to the tank.
- 5. Add flowables or suspensions next.
- 6. Add PROPICONAZOLE 41.8% EC next.
- 7. Add emulsifiable concentrates last.
- 8. Do not leave tank mix combinations in the spray tank for prolonged periods without agitation. Mix and apply them the same day.

Tank Mixes

For broader spectrum control, PROPICONAZOLE 41.8% EC can be tank mixed with other fungicides. For example, Subdue MAXX® may be tank mixed with PROPICONAZOLE 41.8% EC or used alone when conditions are favorable for Pythium blight. PROPICONAZOLE 41.8% EC is also compatible with numerous herbicides and insecticides. Check compatibility before tank mixing. Add Unite® (3 pts./100 gals.) to tank mixes which are incompatible. Follow the directions under Mixing Instructions for tank mixes. Observe all directions, precautions, and limitations on labeling of all products used in tank mixes. Tank mixtures or other applications of products referenced on this label are permitted only in those states in which the referenced products are registered.

TURFGRASS AND DICHONDRA DISEASE CONTROL

- 1. USE PROPICONAZOLE 41.8% EC IN A PREVENTATIVE DISEASE CONTROL PROGRAM.
- 2. Apply in sufficient water to ensure thorough coverage.
- 3. Apply after mowing OR allow sprayed area to completely dry before mowing.
- 4. For control of foliar diseases, allow sprayed area to completely dry before irrigation.
- 5. For control of soil-borne diseases, PROPICONAZOLE 41.8% EC can be watered in after application.
- 6. Under conditions optimum for high disease pressure, use the higher rate and the shorter interval.
- 7. For optimum turf quality and disease control, use PROPICONAZOLE 41.8% EC in conjunction with turf management practices that promote good plant health and optimum disease control.
- 8. Evaluate spray additives prior to use. Label directions are based on data obtained with no additives.
- Before use of any fungicide, proper diagnosis of the organism causing the disease is important. Use of diagnostic kits or other means of identification of the disease organism is essential to determine the best control measures.
- 10. Do not apply more than 5.8 fl. oz./1,000 sq. ft./calendar year.
- 11. Do not apply more than 1.79 lb. propiconazole a.i./A/application.

IMPORTANT: Bermudagrass can be sensitive to PROPICONAZOLE 41.8% EC. Do not exceed 1.44 fl. oz./1,000 sq. ft. every 30 days on any variety of bermudagrass. In FL, do not apply PROPICONAZOLE 41.8% EC to bermudagrass golf course greens when temperatures exceed 90°F.

NOTE: Do not graze animals on treated areas. Do not feed clippings from treated areas to livestock or poultry.

DISEASE	FL. OZ. PER 1,000 SQ. FT.	FL. OZ. PER ACRE	APPLICATION INVERVAL/ TIMING	INSTRUCTIONS
Dollar Spot (Sclerotinia homoeocarpa)	0.18	8.0	7 days	Apply when conditions are favorable for disease development.
	0.18	8.0	14 days	Tank mix with low label rate of a chlorothalonil that is EPA-
	0.37	16	21-28 days	registered for use on turfgrass.
	0.34-0.73	16-32	14-28 days	If using the 0.35-0.75 fl. oz./1,000 sq. ft. rate without tank mixing, making no more than 3 consecutive applications for dollar spot control before rotating to an alternate EPA- registered fungicide having a different mode of action.
Anthracnose (Colletotrichum graminicola)	0.37-0.73	16-32	14-28 days	Apply when conditions are favorable for disease development. When disease pressure is high, use higher rates of PROPICONAZOLE 41.8% EC and shorter intervals. For broad spectrum control, tank mix with a registered contact fungicide at the label rate. If disease is present, mix 0.75 fl. oz. of PROPICONAZOLE 41.8% EC per 1,000 sq. ft. with the label rate of the above
Brown Patch (Rhizoctonia solani)	0.37-0.73	16-32	14-21 days	mentioned contact fungicides. Begin applications in May or June before disease is present. Tank mix with a registered contact fungicide labeled for brown patch control at the label rate.
				Under conditions of high temperatures and high humidity, use the higher rates of PROPICONAZOLE 41.8% EC and shorter intervals.
Powdery Mildew (Erysiphe graminis) Rust (Puccinia graminis)	0.37-0.73	16-32	14-28 days	Apply when conditions are favorable for disease development. If disease is present, use 0.75 fl. oz. of PROPICONAZOLE 41.8% EC per 1,000 sq. ft.

Turfgrass - Specific Diseases, Rates, and Application Timing

20nf2

· · · · · · · · · · · · · · · · · · ·			· ·	
DISEASE	FL. OZ. PER 1,000 SQ. FT.	FL. OZ. PER ACRE	APPLICATION INVERVAL/ TIMING	INSTRUCTIONS
Red Thread (Laetisaria fuciformis) Pink Patch (Limonomyces roseipellis)	0.37	32	14-21 days	Apply when conditions are favorable for disease development.
Stripe Smut (Ustilago striiformis) (Urocystis agropyri)	0.37-0.73	16-32	Fall or Spring	Apply one in the fall after grass becomes dormant or in the early spring before grass starts to grow.
Gray Leaf Spot (Pyricularia grisea)	0.37-0.73	16-32	14 days	Apply when conditions are favorable for disease development. If using the 0.35 fl. oz./1,000 sq. ft. rate, tank mix with a registered contact fungicide at the label rate.
Melting Out Leaf Spot (Bipolaris spp.) (Drechslera spp.)	0.37-0.73	16-63	14 days	Under light to moderate pressure, apply PROPICONAZOLE 41.8% EC to reduce the severity of leaf spot and melting. For broad spectrum disease control, tank mix the 0.35 fl. oz. Tile with a registered contact fungicide at the label rate. Tank mix the 0.35-0.75 fl.
				oz./1,000 sq. ft. PROPICONAZOLE 41.8% EC rate with a registered contact fungicide at the label rate.
Summer Patch Poa Patch	0.73	32	14 days	Apply PROPICONAZOLE 41.8% EC beginning in April.
(Magnaporthe poae)	1.45	63	28 days	Use the 1.5 fl.oz./1,000 sq. ft. rate on a 28-day schedule and the 0.75 fl. oz./1,000 sq. ft. rate on a 14-day schedule.
Take-All Patch (Gaeumannomyces graminis)	0.73-1.45	32-63	Spring and Fall	Apply PROPICONAZOLE 41.8% EC to reduce the severity of take-all patch. Make 0.35- 0.75 fall applications in September and October or when night temperatures drop to 55°F, and 0.35-0.75 spring applications in April and May, depending on local recommendations.
Spring Dead Spot (Leptosphaeria korrae, Leptosphaeria narmari, Ophiosphaerella herpotricha, Gaeumannomyces graminis)	1.45	63	30 days	Make 1-3 applications. For once application, apply in September or October. For multiple applications, begin sprays in August.
Necrotic Ring Spot (Leptosphaeria korrae)	1.45	63	Fall or Spring	Apply in the fall and/or the early spring depending on local recommendations.

DISEASE	FL. OZ. PER 1,000 SQ. FT.	FL. OZ. PER ACRE	APPLICATION INVERVAL/ TIMING	INSTRUCTIONS
Snowmold Gray (Typhula spp.) Pink (Microdochium nivale)	0.73-1.45	32-63	Late Fall	Apply one application in the late fall before snow cover. Do not apply on top of snow. For optimum disease control, the 0.75 and 1.1 fl. oz. PROPICONAZOLE 41.8% EC rates should be tank mixed with either PCNB or chlorothalonil at label rates.
Fusarium patch (Fusarium nivale)	0.73-1.45	32-63	Fall-Early Spring	Apply when conditions are favorable for disease development.
Yellow patch (Rhuzoctonia cerealis)	1.10-1.45	48-63	Late Fall	Apply one application in the late fall before snow cover. Do not apply on top of snow. If using a 1.1 fl. oz./1,000 sq. ft. rate, tank mix with a registered contact fungicide at the label rate.
Zoysia patch, Large patch of zoysia (Rhizoctonia solani)	1.10-1.45	48-63	Early Fall	Make one application in the early fall (mid-September to mid-October) prior to development of disease symptoms. Consult local turfgrass extension experts to determine the optimum application timing for your area.

Dichondra - Specific Diseases, Rates, and Application Timing

DISEASE	FL. OZ. PER 1,000 SQ. FT.	FL. OZ. PER ACRE	APPLICATION INTERVAL/ TIMING	INSTRUCTIONS
Dichondra Rust (Puccinia dichondrae)	0.73	32	14-21 days	Apply when conditions are favorable for disease development.

Establishment of Cool Season Turfgrass

PROPICONAZOLE 41.8% EC provides control of many diseases of turf, and its primary use is as a fungicide for use against the diseases listed on this label. As an additional benefit, PROPICONAZOLE 41.8% EC will improve the rate of establishment when it is applied to cool season grass seedlings or sod.

New Seedlings: Apply 0.35 fl. oz./1,000 sq. ft. at the 2 to 3-leaf stage of growth for faster root development and top growth.

Sod: Apply 0.35 fl. oz./1,000 sq. ft. 2-6 weeks before cutting for increased sod knitting and faster establishment after laying.

Disease Control in Nurseries (Field) and Landscape Plantings)

1. USE PROPICONAZOLE 41.8% EC IN A PREVENTATIVE DISEASE CONTROL PROGRAM. To determine the use directions for controlling a disease on an ornamental plant species, select the plant species in Table 1. The number in parenthesis following the plant species refers you to the disease(s) controlled in Table 2. Find the disease in Table 2. The letter in brackets following the disease refers you to the application regime in Table 3.

- 2. Allow spray to dry before overhead irrigation is applied.
- 3. Optimum benefit of PROPICONAZOLE 41.8% EC is obtained when used in conjunction with sound disease management practices.

General Recommendations

PROPICONAZOLE 41.8% EC may be used at rates of 0.75-8.7 fl. oz./100 gals. water for control of diseases of ornamental plant species (see Tables 1, 2, and 3).

NOTE: For outdoor uses, you can apply up to 2.0 gallons of PROPICONAZOLE 41.8% EC/acre/crop/calendar year.

For general disease control in landscapes, apply 2.2-3.0 fl. oz./100 gals. water every 21 days. For best control, begin PROPICONAZOLE 41.8% EC applications before disease development.

Note: Plant tolerances to PROPICONAZOLE 41.8% EC have been found acceptable for the specific genera and species of plants listed under the Directions for Use. Other plant species may be sensitive to PROPICONAZOLE 41.8% EC and diseases other than those listed may not be controlled. Before using PROPICONAZOLE 41.8% EC on plants or for diseases that are not listed in the Directions for Use, test PROPICONAZOLE 41.8% EC on a small scale basis first. Do not apply PROPICONAZOLE 41.8% EC to African violets, begonias, Boston fern, or geraniums. Apply the recommended rates for a particular type of disease, i.e., rust, powdery mildew, etc., and evaluate for phytotoxicity and disease control prior to widespread use.

Table 1. Ornamentals - Plant Species

Numbers in parentheses refer to diseases controlled. See Table 2.

HERBACEOUS	WOODY ORNAMENTAL	NON-BEARING FRUITS AND NUTS
ORNAMENTAL		(NURSERIES AND LANDSCAPE PLANTINGS)
Calendula (4a)	Amelanchier (4d)	Apple (3q, 4d, 5a)
Carnation (5f)	Ash (4c)	Barlett pear (3q, 4c, 5a)
Chrysanthemum (2a)	Azalea (2c, 4b)	Cherry (2b, 3d)
Delphinium (4a)	Bayberry (3n)	Citrus (3m)
English Ivy (3e)	Camellia (3e)	Nectarine (2b)
Gomphrena (3a)	Cotoneaster (3i)	Peach (2b)
Impatiens (3a, 3b, 4a)	Crabapple (3c, 3q, 4c, 5a)	Pecan (3b, 3c, 3f, 3l, 3n, 4e)
Iris (5d)	Crape Myrtie (4a)	Plum (2b)
Marigold (3a)	Dogwood (3h, 4c)	Walnut (3j)
Monarda (4c)	Douglas Fir (5b)	
Phlox (4c)	Elm (4ċ)	
Snapdragon (5d)	Euonymus (3e, 4c)	
Sweet William (3k)	Hawthorn (5a)	
(Dianthus barbatus)	Holly (3r)	
Zinnia (4c)	Juniper (1a)	
	Lilac (4c)	
	Linden (3e, 3b, 4b)	
	Magnolia (3e, 4b)	
	Maple (3e, 4f)	
	Oaks (3p)	
	Pines (1b, 1c)	
	Poplars (5b)	
	Pyracantha (3o)	
	Red Tip Photinia (3i)	
	Rhaphiolepsis (3e, 3i)	
	Rhododendron (2c, 3n)	
	Roses (3g, 4e, 5c)	
	(Outdoor Use Only)	
	Shasta Fir (5e)	
	Sweetgum (3b, 3c, 3n)	
	Sycamore (3e)	
	Tulip Tree (3e, 4a)	
	Wax Myrtle (3n)	

Table 2. Diseases

Letters in brackets refer to application regimes. See Table 3.

- 1. Conifer Blights
 - a. Phomopsis juniperovora (Phomopsis Blight) [B]
 - b. Sirrococcus strobolinus (Tip Blight) [D]
 - c. Sphaeropsis sapinea (Diplodia Tip Blight) [B]
- 2. Flower Blight
 - a. Ascochyta chrysanthemi (Ray Blight) [C]
 - b. Monilinia spp. [A]
 - c. Ovulinia spp. [B]
- 3. Leaf Blights/Spots
 - a. Alternaria spp. [B]
 - b. Cercospora spp. (Brown Leaf Spot) [C]
 - c. Cladosporium spp. (Scab) [C]
 - d. Coccomyces hiemalis [A]
 - e. Collectrichum spp. [B]
 - f. Cristulariella spp. (Zonate leaf spot) [C]
 - g. Diplocarpon rosae (Blackspot) [B]
 - h. Discula spp. (Anthracnose) [A]
 - i. Fabraea maculata (syn. Entomosporium maculata) [B]
 - j. Gnomon/a leptostyla (Anthracnose) [C]
 - k. Heterosporium echinulatum [B]
 - I. Mycosphaerella caryigena (Downy Spot) [C]
 - m. Mycosphaerella fructicola (Greasy Spot) [E]
 - n. Septoria spp. (Leaf Scorch) [C]
 - o. Spilocaea pyracanthae [B]
 - p. Tubakia dryina [D]
 - q. Venturia inaequalis (Scab) [A]
 - r. Rhizoctonia web blight [B]
- 4. Powdery Mildew
 - a. Erysiphe spp. [B]
 - b. Microsphaera spp. [C]
 - c. Oidium spp. [B]
 - d. Podosphaera spp. [B]
 - e. Sphaerotheca pannosa [B]
 - f. Phyllactinia spp. [B]
- 5. Rust
 - a. Gymriosporangium juniperi-virginianae [A]
 - b. Melampsora occidentalis [D]
 - c. Phragmidium spp. [B]
 - d. Puccinia spp. [B]
 - e. Pucciniastrum goeppertianum [D]
 - f. Uromyces dianthi [B]

Table 3. Application Regimes

1. Mix 0.75-1.5 fl. 02. of PROPICONAZOLE 41.8% EC in 100 gals, of water and apply as a full coverage spray to the point of drip. Apply every 14-21 days during the period of primary infection. If disease is present, tank mix with an EPA-registered contact fungicide. For flower blight, apply

PROPICONAZOLE 41.8% EC when there is 5-10% bloom and again at 70-100% bloom. For dogwoods, apply the 0.75- 1.5 fl. oz. rate every 14 days, or apply 3 fl. oz. of PROPICONAZOLE 41.8% EC every 28 days.

- 2. Mix 1.8-3.0 fl. oz. of PROPICONAZOLE 41.8% EC in 100 gals, of water and apply as a full coverage spray to the point of drip. Apply as needed, beginning when conditions are favorable for disease development. For blackspot, apply with a registered contact fungicide labeled for blackspot. For Calendula, apply every 30 days. For diplodia tip blight, make 3 applications every 14 days prior to major period of infection. For juniper phomopsis blight, make first application as soon as junipers start to grow, and repeat the applications every 14-21 days during periods of active growth.
- 3. Mix 3-4.5 fl. oz. of PROPICONAZOLE 41.8% EC in 100 gals, of water and apply as a full coverage spray to the point of drip. Apply every 30 days, beginning when conditions are favorable for disease development. For pecans, apply the 12 fl. oz. rate beginning at bud break. Apply 3 times on 14-day intervals. For walnuts, apply 3 fl. oz. at 14-21 day intervals. For ray blight, apply 4.5 fl. oz. at 7-day intervals or 7.5 fl. oz. at 14-day intervals. For impatiens, bayberry, linden, magnolia, sweetgum and wax myrtle, the maximum use rate is 8 fl. oz.
- 4. Mix 6 fl. oz. of PROPICONAZOLE 41.8% EC in 100 gals, of water and apply as a full coverage spray to the point of drip. Apply every 14-28 days, beginning when conditions are favorable for disease development. For Douglas fir needle rust, apply once in May. For tip blight, initial application is in midlate winter, and apply 3 times at 2-month intervals.
- 5. Mix 7.5-8.7 fl; oz. of PROPICONAZOLE 41.8% EC in 100 gals, of water and apply as a full coverage spray to the point of drip. Apply during June to August time period.

Note: To avoid possible illegal residues, do not apply to apple, Bartlett pear, cherry, citrus, nectarine, peach, pecan, plum, or walnut trees that will bear harvestable fruit within 12 months.

STORAGE AND DISPOSAL

Do not contaminate water, food, or feed by storage or disposal.

PESTICIDE STORAGE: Store in the original container in cool place.

PESTICIDE DISPOSAL: Pesticide wastes may be toxic. Improper disposal of excess pesticide, spray mixture, or rinsate is a violation of federal law. If these wastes cannot be disposed of by use according to label instructions, contact your State Pesticide or Environmental Control Agency, or the Hazardous Waste representative of the nearest EPA Regional Office for guidance.

CONTAINER DISPOSAL: Plastic Containers: Triple rinse (or equivalent); then offer for recycling or reconditioning, or puncture and dispose of in a sanitary landfill or alternatives allowed by State and local authorities.

For Bulk and Mini-Bulk Containers: Reseal container and offer for reconditioning, or triple rinse (or equivalent) and offer for recycling or reconditioning, or clean in accordance with manufacturer's instructions.

CONTAINER PRECAUTIONS: Before refilling, inspect thoroughly for damage, such as cracks, punctures, bulges, dents, abrasions and damaged or worn threads on closure devices.

Refill Only With PROPICONAZOLE 41.8% EC.

The contents of this container cannot be completely removed by cleaning. Refilling with materials other than PROPICONAZOLE 41.8% EC will result in contamination and may weaken container.

After filling and before transporting, check for leaks.

Do not refill or transport damaged or leaking container.

CONTAINER IS NOT SAFE FOR FOOD, FEED, OR DRINKING WATER.

CONDITIONS OF SALE AND LIMITATION OF WARRANTY AND LIABILITY

The Directions for Use of this product must be followed carefully. It is impossible to eliminate all risks inherently associated with the use of this product. Crop injury, ineffectiveness or other unintended consequences may result because of such factors as manner of use or application, weather or crop conditions, presence of other materials or other influencing factors in the use of the product, which are beyond the control of ALBAUGH or Seller. To the extent permitted by applicable law, Buyer and User agree to hold ALBAUGH and Seller harmless for any claims relating to such factors.

ALBAUGH warrants that this product conforms to the chemical description on the label and is reasonably fit for the purposes stated in the Directions for Use, subject to the inherent risks referred to above, when used in accordance with directions under normal use conditions. To the extent permitted by applicable law: (1) this warranty does not extend to the use of the product contrary to label instructions or under conditions not reasonably foreseeable to or beyond the control of Seller or ALBAUGH, and, (2) Buyer and User assume the risk of any such use. TO THE EXTENT PERMITTED BY APPLICABLE LAW, ALBAUGH MAKES NO WARRANTIES OF MERCHANTABILITY OR OF FITNESS FOR A PARTICULAR PURPOSE NOR ANY OTHER EXPRESS OR IMPLIED WARRANTY EXCEPT AS WARRANTED BY THIS LABEL.

To the extent permitted by applicable law, in no event shall ALBAUGH be liable for any incidental, consequential or special damages resulting from the use or handling of this product. TO THE EXTENT PERMITTED BY APPLICABLE LAW, THE EXCLUSIVE REMEDY OF THE USER OR BUYER, AND THE EXCLUSIVE LIABILITY OF ALBAUGH AND SELLER FOR ANY AND ALL CLAIMS, LOSSES, INJURIES OR DAMAGES (INCLUDING CLAIMS BASED ON BREACH OF WARRANTY, CONTRACT, NEGLIGENCE, TORT, STRICT LIABILITY OR OTHERWISE) RESULTING FROM THE USE OR HANDLING OF THIS PRODUCT, SHALL BE THE RETURN OF THE PURCHASE PRICE OF THE PRODUCT OR, AT THE ELECTION OF ALBAUGH OR SELLER, THE REPLACEMENT OF THE PRODUCT.

ALBAUGH and Seller offer this product, and Buyer and User accept it, subject to the foregoing Conditions of Sale and Limitation of Warranty and Liability, which may not be modified except by written agreement signed by a duly authorized representative of ALBAUGH.

Subdue MAXX®, the Syngenta logo and the CP FRAME L are trademarks of Syngenta Chipco® trademark of Aventis Syllit® is a trademark of Chimac-Agriphar S.A. Topsin® is a trademark of Cerexagri, Inc. Unite® is a trademark of HACO, Inc.