# UNITED STATES ENVIRONMENTAL PROTECTION AGENCY WASHINGTON, DC 20460



OFFICE OF CHEMICAL SAFETY AND POLLUTION PREVENTION

September 8, 2014

Ms. Carolyn Miter Registrations Specialist Albaugh, Inc. P.O. Box 2127 Valdosta, GA 31604

Subject: Label Notification per PRN 98-10 – Add the following statement at the request of

California DPR: "Insecticide for foliar and systemic insect control in poultry facilities, vegetables, fruit trees and other labeled crops" and "revise the rate header and use restrictions rates under Citrus (Containerized) soil treatment

**section"** on page 33 of the label. Product Name: Imidacloprid 4FL AG EPA Registration Number: 42750-140 Application Date: August 21, 2014

Decision Number: 494820

## Dear Ms. Miter:

The Agency is in receipt of your Application for Pesticide Notification under Pesticide Registration Notice (PRN) 98-10 for the above referenced product. The Registration Division (RD) has conducted a review of this request for its applicability under PRN 98-10 and finds that the action requested falls within the scope of PRN 98-10.

The label submitted with the application has been stamped "Notification" and will be placed in our records.

If you have any questions, you may contact Dani Daniel 703 305-5409 or via email at daniel.dani@epa.gov.

Sincerely,

Venus Eagle, Product Manager 01
Insecticide-Rodenticide Branch

Registration Division

Office of Pesticide Programs

EDITOR'S NOTE: 8/21/14 label notification to add use site header (p. 1) and correct typos on containerized citrus rates (p. 33)

# IMIDACLOPRID 4FL AG

# Insecticide for foliar and systemic insect control in poultry facilities, vegetables, fruit trees and other labeled crops

ACTIVE INGREDIENT	% BY WT.
Imidacloprid: 1-[(6-Chloro-3-pyridinyl)methyl]-N-nitro-2-imidazolidinimine	40.7%
OTHER INGREDIENTS:	. <u>59.3</u> %
TOTAL:	100.0%

Contains 4 lbs. of active ingredient per gallon

# KEEP OUT OF REACH OF CHILDREN

# **CAUTION**

	FIRST AID	
IF SWALLOWED:	Call a poison control center or doctor immediately for treatment advice.	
	Have a person sip a glass of water if able to swallow.	
	Do not induce vomiting unless told to do so by a poison control center or doctor.	
	Do not give anything by mouth to an unconscious person.	
IF ON SKIN OR	Take off contaminated clothing.	
CLOTHING:	Rinse skin immediately with plenty of water for 15-20 minutes.	
	Call a poison control center or doctor for treatment advice.	
IF IN EYES:	Hold eye open and rinse slowly and gently with water for 15-20 minutes.	
	• Remove contact lenses, if present, after the first 5 minutes, then continue rinsing eye.	
	Call a poison control center or doctor for treatment advice.	
IF INHALED:	Move person to fresh air.	
	• If person is not breathing, call 911 or an ambulance, then give artificial respiration,	
preferably mouth-to-mouth if possible.		
	Call a poison control center or doctor for further treatment advice.	
In case of emergency call CHEMTREC toll free at 1-800-424-9300.		
Have the product container or label with you when calling a poison control center or doctor or going for		
treatment.		
NOTE TO PHYSICIAN: No specific antidote is available. Treat the patient symptomatically.		

EPA Reg. No. 42750-140 AD120313  $\mathsf{EPA}\ \mathsf{Est}.\ \mathsf{No}.\ \mathsf{xxxxxxx-xx-xxx}$ 

NET CONTENTS: \_\_\_\_\_ gallon

Manufactured For Albaugh, LLC Ankeny, IA 50021 515-964-9444

#### PRECAUTIONARY STATEMENTS

## HAZARDS TO HUMANS AND DOMESTIC ANIMALS

## CAUTION

Harmful if swallowed, absorbed through skin, or inhaled. Avoid contact with skin, eyes or clothing. Avoid breathing vapor or spray mist. Wash thoroughly with soap and water after handling. Remove contaminated clothing and wash before reuse.

## PERSONAL PROTECTIVE EQUIPMENT (PPE)

Applicators and other handlers must wear:

- Long-sleeved shirt and long pants
- Chemical-resistant gloves made of any waterproof material such as barrier laminate, butyl rubber, nitrile rubber, neoprene rubber, natural rubber, polyethylene, polyvinylchloride (PVC), or Viton
- Shoes plus socks

Following manufacturer's instructions for cleaning/maintaining personal protective equipment, PPE. If no such instructions for washables exist, use detergent and hot water. Keep and wash PPE separately from other laundry.

## ENGINEERING CONTROLS STATEMENT

When handlers use closed systems, enclosed cabs, or aircraft in a manner that meets the requirements listed in the Worker Protection Standard (WPS) for agricultural pesticides [40 CFR 170.240(d)(4-6)], the handler PPE requirements may be reduced or modified as specified in the WPS.

#### USER SAFETY RECOMMENDATIONS

Users should:

- Wash hands before eating, drinking, chewing gum, using tobacco, or using the toilet.
- Remove clothing/PPE immediately if pesticide gets inside. Then wash thoroughly and put on clean clothing.
- Remove PPE immediately after handling this product. Wash the outside of gloves before removing. As soon as possible, wash thoroughly and change into clean clothing.

## **ENVIRONMENTAL HAZARDS**

Do not apply directly to water, to areas where surface water is present, or to intertidal areas below the mean high water mark. Do not contaminate water when disposing of equipment washwaters.

This product is highly toxic to bees exposed to direct treatment or residues on blooming crops, plants or weeds. Do not apply this product or allow it to drift to blooming crops, plants or weeds if bees are foraging in the treatment area. This product is toxic to wildlife and highly toxic to aquatic invertebrates.

This chemical demonstrates the properties and characteristics associated with chemicals detected in ground water. The use of this chemical in areas where soils are permeable, particularly where the water table is shallow, may result in ground water contamination.

## PROTECTION OF POLLINATORS

APPLICATION RESTRICTIONS EXIST FOR THIS PRODUCT BECAUSE OF RISK TO BEES AND OTHER INSECT POLLINATORS. FOLLOW APPLICATION RESTRICTIONS FOUND IN THE DIRECTIONS FOR USE TO PROTECT POLLINATORS.

Look for the bee hazard icon in the Directions for Use for each application site for specific use restrictions and instructions to protect bees and other insect pollinators.

# This product can kill bees and other insect pollinators.

Bees and other insect pollinators will forage on plants when they flower, shed pollen, or produce nectar.

Bees and other insect pollinators can be exposed to this pesticide from:

- Direct contact during foliar applications, or contact with residues on plant surfaces after foliar applications
- o Ingestion of residues in nectar and pollen when the pesticide is applied as a seed treatment, soil, tree injection, as well as foliar applications.

When Using This Product Take Steps To:

- o Minimize exposure of this product to bees and other insect pollinators when they are foraging on pollinator attractive plants around the application site.
- o Minimize drift of this product on to beehives or to off-site pollinator attractive habitat. Drift of this product onto beehives or off-site to pollinator attractive habitat can result in bee kills.

Information on protecting bees and other insect pollinators may be found at the Pesticide Environmental Stewardship website at:

http://pesticidestewardship.org/PollinatorProtection/Pages/default.aspx.

Pesticide incidents (for example, bee kills) should immediately be reported to the state/tribal lead agency. For contact information for your state, go to: www.aapco.org/officials.html. Pesticide incidents should also be reported to the National Pesticide Information Center at: <a href="https://www.npic.orst.edu">www.npic.orst.edu</a> or directly to EPA at: beekill@epa.gov

TAKE THE FOLLOWING PRECAUTIONS WHEN MIXING AND APPLYING IN THE VICINITY OF AQUATIC AREAS SUCH AS LAKES, RESERVOIRS, RIVERS, PERMANENT STREAMS, MARSHES OR NATURAL PONDS, ESTUARIES, AND COMMERCIAL FISHING PONDS.

#### SPRAY DRIFT MANAGEMENT

The interaction of many equipment- and weather-related factors determine the potential for spray drift. The applicator is responsible for considering all of these factors when making application decisions. Avoiding spray drift is the responsibility of the applicator.

# For Aerial Applications

For aerial applications, mount the spray boom on the aircraft so as to minimize drift caused by wing tip vortices. Use the minimum practical boom length, do not exceed 75% of the wing span or rotor diameter. Release spray at the lowest possible height consistent with good pest control and flight safety. Do not make applications more than 10 feet above the crop canopy.

# Importance of Droplet Size

An important factor influencing drift is droplet size. Small droplets (<150-200 microns) drift to a greater extent than large droplets. Within typical equipment specifications, applications should be made to deliver the largest droplet spectrum that provides sufficient control and coverage. Formation of very small droplets may be minimized by appropriate nozzle selection, by orienting nozzles away from the airstream as much as possible and by avoiding excessive spray boom pressure.

## Wind Speed Restrictions

Drift potential increases at wind speeds of less than 3 mph (due to inversion potential) or more than 10 mph. However, many factors, including droplet size, canopy, and equipment specifications determine drift potential at any given wind speed. Do not apply when winds are greater than 15 mph and avoid gusty and windless conditions. Risk of exposure to sensitive aquatic areas can be reduced by avoiding applications when wind direction is toward the aquatic area.

# Restrictions During Temperature inversions

Do not make aerial or ground applications during temperature inversions. Drift potential is high during temperature inversions. Temperature inversions restrict vertical air mixing, which causes small suspended droplets to remain close to the ground and move laterally in a concentrated cloud. Temperature inversions are characterized by increasing temperature with altitude and are common on nights with limited cloud cover and light to no wind. They begin to form as the sun sets and often continue into the morning. Their presence can be indicated by ground fog; however, if fog is not present, inversions can also be identified by the movement of smoke from a ground source. Smoke that layers and moves laterally in a concentrated cloud (under low wind conditions) indicates an inversion, while smoke that moves upward and rapidly dissipates indicates good vertical mixing.

# Mixing and Loading Requirements

To avoid potential contamination of groundwater, the use of a properly designed and maintained containment pad for mixing and loading of any pesticide into application equipment is recommended. If containment pad is not used, maintain a minimum distance of 25 feet between mixing and loading area and potential surface to groundwater conduits such as field sumps, uncased well heads, sinkholes, or field drains.

## Airblast (Air Assist) Specific Instructions for Tree Crops and Vineyards

Airblast sprayers carry droplets into the canopy of trees/vines via a radically, or laterally directed air stream. Follow the following spray drift management practices:

- Adjust deflectors and aiming devices so that spray is only directed into the canopy.
- Block off upward pointed nozzles when there is no overhanging canopy.
- Use only enough air volume to penetrate the canopy and provide good coverage.

- Do not allow the spray to go beyond the edge of the cultivated area (i.e., turn off sprayer when turning at end rows).
- Only spray inward, toward the orchard or vineyard, for application to the outside rows.

# No-spray Zone Requirements for Soil and Foliar Applications

Do not apply by ground within 25 feet or by air within 150 feet of lakes, reservoirs, rivers, permanent streams, marshes or natural ponds, estuaries, and commercial fish farm ponds.

## **Runoff Management**

Do not cultivate within 10 feet of the aquatic areas to allow growth of a vegetative filter strip. When using IMIDACLOPRID 4FL AG on erodible soils, employ the Best Management Practice for minimizing runoff. Consult your local Natural Resources Conservation Service for recommendations in your use area.

## **Endangered Species Notice**

Under the Endangered Species Act, it is a federal offense to use any pesticide in a manner that results in the death of a member of an endangered species. Consult your local county bulletin, County Extension Agent, or Pesticide State Lead Agency for information concerning endangered species in your area.

## Resistance Management

Some insects are known to develop resistance to insecticides after repeated use. As with any insecticide, the use of this product should conform to resistance management strategies established for the use area.

IMIDACLOPRID 4FL AG contains a Group 4A insecticide. Insect biotypes with acquired or inherent tolerance to Group 4A insecticides may eventually dominate the insect population if Group 4A insecticides are used repeatedly as the predominant method of control for targeted species. This may eventually result in partial or total loss of control of those species by IMIDACLOPRID 4FL AG and other Group 4A insecticides.

The active ingredient in IMIDACLOPRID 4FL AG insecticide is a member of the neonicotinoid chemical class. Insect pests resistant to other chemical classes have not shown cross-resistance to IMIDACLOPRID 4FL AG. In order to maintain susceptibility to this class of chemistry in insect species with high resistance development potential, it is recommended that for each crop season: 1) only a single, soil application of IMIDACLOPRID 4FL AG be made; 2) foliar applications of products from the same class not be made following a long residual, soil application of IMIDACLOPRID 4FL AG, or other neonicotinoid products.

If a soil application of IMIDACLOPRID 4FL AG has not been made during a crop season and foliar applications are to be made, avoid using a block of more than three consecutive applications of IMIDACLOPRID 4FL AG and/or other Group 4A products having the same or similar mode of action. Following a neonicotinoid block of treatments, Albaugh Inc. strongly encourages the rotation to a block of applications with effective products with a different mode of action before using additional applications of neonicotinoid products. Using a block rotation or windowed approach, along with other IPM practices, is considered an effective use strategy for preventing or delaying an insect's ability to develop resistance to this class of chemistry.

Foliar applications of IMIDACLOPRID 4FL AG or other Group 4A products from the neonicotinoid chemical class should not be used on crops previously treated with a long-residual, soil-applied products from the neonicotinoid chemical class.

Other Group 4A, neonicotinoid products used as foliar treatments include: Actara, Assail, Calypso, Centric, Clutch, Couraze, Galiant, Impulse, Intruder, Leverage, Nuprid, Pasada, Provado, Trimax Pro, and Venom.

Other Group 4A, neonicotinoid products used as soil/seed treatments include Admire Pro, Advise, Alias, Belay, Couraze, Cruiser, Gaucho, Macho, Macho, Macho, Macho, Macho, Wacho, Wacho,

Contact your Cooperative Extension specialist, certified crop advisor, and/or product manufacturer for additional insect resistance management recommendations. Also, for more information on Insect Resistance Management (IRM), visit the Insecticide Resistance Action Committee (IRAC) on the web at <a href="https://www.irac-online.org/">https://www.irac-online.org/</a>.

## **DIRECTIONS FOR USE**

It is a violation of Federal law to use this product in a manner inconsistent with its labeling.

Do not apply this product in a way that will contact workers or other persons, either directly or through drift. Only protected handlers may be in the area during application. For any requirements specific to your State or Tribe, consult the agency responsible for pesticide regulation.

See individual crops for specific pollinator protection application restrictions. If none exist under the specific crop, for foliar applications, follow these application directions for crops that are contracted to have pollinator services or for food/feed & commercially grown ornamentals that are attractive to pollinators:





Do not apply this product while bees are foraging. Do not apply this product until flowering is complete and all petals have fallen unless the following condition has been met:

If an application must be made when managed bees are at the treatment site, the beekeeper providing the pollination services must be notified no less than 48-hours prior to the time of the planned application so that the bees can be removed, covered or otherwise protected prior to spraying.

# 2. FOR FOOD CROPS AND COMMERCIALLY GROWN ORNAMENTALS NOT UNDER CONTRACT FOR POLLINATION SERVICES BUT ARE ATTRACTIVE TO POLLINATORS



Do not apply this product while bees are foraging. Do not apply this product until flowering is complete and all petals have fallen unless one of the following conditions is met:

- The application is made to the target site after sunset
- The application is made to the target site when temperatures are below 55°F
- The application is made in accordance with a government-initiated public health response
- The application is made in accordance with an active state-administered apiary registry program
  where beekeepers are notified no less than 48-hours prior to the time of the planned application so
  that the bees can be removed, covered or otherwise protected prior to spraying
- The application is made due to an imminent threat of significant crop loss, and a documented determination consistent with an IPM plan or predetermined economic threshold is met. Every effort should be made to notify beekeepers no less than 48-hours prior to the time of the planned application so that the bees can be removed, covered or otherwise protected prior to spraying.

#### AGRICULTURAL USE REQUIREMENTS

Use this product in accordance with its labeling and with the Worker Protection Standard, 40 CFR Part 170. This standard contains requirements for the protection of agricultural workers on farms, forests, nurseries, and greenhouses, and handlers of agricultural pesticides. It contains requirements for training, decontamination, notification, and emergency assistance. It also contains specific instructions and exceptions pertaining to the statements on this label about personal protective equipment (PPE) and restricted-entry intervals. The requirements in this box only apply to uses of this product that are covered by the Worker Protection Standard. Do not enter or allow worker entry into treated areas during the restricted-entry interval (REI) of 12 hours. Exception: If the product is soil injected or soil incorporated, the Worker Protection Standard, under certain circumstances, allows workers to enter the treated area if there will be no contact with anything that has been treated.

PPE required for early entry to treated areas that is permitted under the Worker Protection Standard and that involves contact with anything that has been treated, such as plants, soil, or water is:

- Coveralls
- Chemical resistant gloves made of any waterproof material such as barrier laminate, butyl rubber, nitrile rubber, neoprene rubber, natural rubber, polyethylene, polyvinylchloride (PVC), or Viton
- Shoes plus socks

## APPLICATION DIRECTIONS

For soil applications of IMIDACLOPRID 4FL AG, direct product into the seed or root-zone of crop. Failure to place IMIDACLOPRID 4FL AG into root-zone may result in loss of control or delay in onset of activity. IMIDACLOPRID 4FL AG may be applied with ground or chemigation application equipment.

## RESTRICTIONS:

• Do not apply IMIDACLOPRID 4FL AG in enclosed structures such as planthouses or greenhouses except as specified in the TOBACCO, CUCURBIT VEGETABLES, FRUITING VEGETABLES and GREENHOUSE VEGETABLES, (Mature plants in production greenhouses): Cucumber, Tomato only sections of this label.

Foliar applications of IMIDACLOPRID 4FL AG must be applied as a directed or broadcast foliar spray. Thorough coverage of foliage, without runoff, is necessary for optimum insecticidal efficacy. Use adequate spray volumes, properly calibrated application equipment, and spray adjuvant if necessary to obtain thorough coverage. Failure to provide adequate coverage and retention of IMIDACLOPRID 4FL AG on leaves and fruit may result in loss of insect control or delay in onset of activity. IMIDACLOPRID 4FL AG may be applied with properly calibrated ground or aerial application equipment. Minimum specified spray volumes, unless otherwise stated in the crop-specific application sections, are 10 gallons per acre by ground and 5 gallons per acre by air. IMIDACLOPRID 4FL AG may also be applied by overhead chemigation (see additional information in "Chemigation" section on this label below) if allowed in crop-specific application sections.

When applied as a soil application, optimum activity of IMIDACLOPRID 4FL AG results from applications to the root-zone of plants to be protected. The earlier IMIDACLOPRID 4FL AG is available to the developing plant, the earlier the protection begins. IMIDACLOPRID 4FL AG is continuously taken into roots over a long period of time, and the systemic nature of IMIDACLOPRID 4FL AG allows movement from roots through the xylem tissue to all vegetative parts of the plant. This results in extended residual activity of IMIDACLOPRID 4FL AG, the control of insects, and the prevention and/or reduction of virus transmission or symptom expression. The rate of IMIDACLOPRID 4FL AG applied affects the length of the plant protection. Use the specified higher rates when infestations occur later in crop development or where pest pressure is continuous. IMIDACLOPRID 4FL AG will generally not control insects infesting flowers, blooms, or fruit. Additional crop protection may be required for insects feeding in or on these plant parts, and for insects not listed in the crop-specific, pests-controlled sections of this label. Additionally, specific IMIDACLOPRID 4FL application instructions are provided in the crop-specific sections of this label.

Suppression, or less than residual control of certain diseases and insect pests including reduced feeding may also result from a IMIDACLOPRID 4FL AG application. Residual control of these pest/diseases may require supplemental control measures.

IMIDACLOPRID 4FL AG use on crops grown for production of true seed intended for private or commercial planting is typically restricted but may be allowed under state specific, supplemental labeling. Additional information on IMIDACLOPRID 4FL AG uses for these crops and other questions may be obtained from the Cooperative Extension Service, PCAs, consultants, or local Albaugh, LLC representatives.

Make application only to plants grown in field-type soils, potting media, or mixtures thereof. Do not apply to plants grown in non-soil medias such as perlite, vermiculite, rock wool, or other soil-less media, or plants growing hydroponically. Pre-mix IMIDACLOPRID 4FL AG with water or other appropriate diluent prior to application. Keep IMIDACLOPRID 4FL AG and water suspension agitated to avoid settling.

#### RESTRICTION:

• Do not apply more than 0.5 lb. active ingredient per acre per year regardless of formulation or method of application, unless specified within the crop-specific, application section for a given crop.

## MIXING INSTRUCTIONS

To prepare the application mixture, add a portion of the required amount of water to the spray tank and, with agitation, add IMIDACLOPRID 4FL AG. Complete filling tank with balance of water needed. Maintain sufficient agitation during both mixing and application. IMIDACLOPRID 4FL AG may also be used with other pesticides and/or fertilizer solutions. Please see "Compatibility" section of this label. When tank mixtures of IMIDACLOPRID 4FL AG and other pesticides are involved, prepare the tank mixture as recommended above and follow suggested "Mixing Order" below.

## Mixing Order

When pesticide mixtures are needed, add wettable powders or wettable granules first, IMIDACLOPRID 4FL AG and other suspension concentrates (flowable) products second, and emulsifiable concentrates last. Ensure good agitation as each component is added. Do not add an additional component until the previous is thoroughly mixed. If a fertilizer solution is added, a fertilizer/pesticide compatibility agent may be needed. Maintain constant agitation during both mixing and application to ensure uniformity of spray mixture.

## Compatibility

Test compatibility of the intended mixture before adding IMIDACLOPRID 4FL AG to the spray or mix tank. Add proportionate amounts of each ingredient in the appropriate order to a pint or quart jar, cap, shake for 5 minutes, and let set for 5 minutes. Poor mixing or formulation of precipitates that do not readily redisperse indicates an incompatible mixture that should not be used.

## CHEMIGATION

Types of Irrigation Systems: Foliar chemigation applications of IMIDACLOPRID 4FL AG may be made to crops through overhead sprinkler systems if specified in crop-specific application sections. Soil chemigation applications of IMIDACLOPRID 4FL AG may only be made to crops through chemigation as specified in crop-specific application sections and only through low-pressure systems specifically recommended for a given crop. Do not apply IMIDACLOPRID 4FL AG through any other type of irrigation systems.

Make foliar chemigation applications of IMIDACLOPRID 4FL AG as concentrated as possible. Retention of IMIDACLOPRID 4FL AG on target site of insect infestation is necessary for optimum activity. Chemigation of IMIDACLOPRID 4FL AG in water volumes exceeding .10 inches per acre is not recommended. See crop-specific instructions sections of the label for more information.

Uniform Water Distribution and System Calibration: The irrigation system must provide uniform distribution of treated water. Crop injury, lack of effectiveness, or illegal pesticide residues in the crop can result from non-

uniform distribution of treated water. The system must be calibrated to uniformly apply the rates specified. If you have questions about calibration, contact Cooperative Extension Service specialists, equipment manufacturers, or other experts.

Chemigation Monitoring: A person knowledgeable of the chemigation system and responsible for its operation, or under the supervision of the responsible person, shall shut the system down and make necessary adjustments should the need arise.

Drift: Do not apply when wind speed favors drift beyond the area intended for treatment.

Required System Safety Devices: The system must contain a functional check valve, vacuum relief valve, and low-pressure drain appropriately located on the irrigation pipeline to prevent water source contamination from backflow. The pesticide injection pipeline must contain a functional, automatic, quick-closing check valve to prevent the flow of fluid back toward the injection pump. The pesticide injection pipeline must also contain a functional, normally closed, solenoid-operated valve located on the intake side of the injection pump and connected to the system interlock to prevent fluid from being withdrawn from the supply tank when the irrigation system is either automatically or manually shut down. The system must contain functional interlocking controls to automatically shut off the pesticide injection pump when the water pump motor stops. The irrigation line or water pump must include a functional pressure switch which will stop the water pump motor when the water pressure decreases to the point where pesticide distribution is adversely affected. Systems must use a metering pump such as a positive displacement injection pump (e.g. diaphragm pump) effectively designed and constructed of materials that are compatible with pesticides and capable of being fitted with a system interlock.

Using Water from Public Water Systems: Public water systems means a system for the provision to the public of piped water for human consumption if such system has at least 15 service connections or regularly serves an average of at least 25 individuals daily at least 60 days out of the year. Chemigation systems connected to public water systems must contain a functional reduced-pressure zone, back flow preventer (RPZ), or the functional equivalent in the water supply line upstream from the point of pesticide introduction. As an option to the RPZ, the water from the public water system must be discharged into a reservoir tank prior to pesticide introduction. There shall be a complete physical break (air gap) between the outlet end of the fill pipe and to top or overflow rim of the reservoir tank of at least twice the inside diameter of the fill pipe. The pesticide injection pipeline must contain a functional automatic quick-closing check valve to prevent the flow of the fluid back toward the injection. The pesticide injection pipeline must contain a functional normally closed solenoid-operated valve located on the intake side of the injection pump and connected to the system interlock to prevent fluid from being withdrawn form the supply tank when the irrigation system is either automatically or manually shut down. The system must contain functional interlocking controls to automatically shut off the pesticide injection pump when the water pump motor stops or in cases where there is no water pump, when the water pressure decreases to the point where pesticide distribution is adversely affected. Systems must use a metering pump such as a positive displacement injection pump (e.g. diaphragm pump) effectively designed and constructed of materials that are compatible with pesticides and capable of being fitted with a system interlock.

## **ROTATIONAL CROPS\***

Treated areas may be replanted with any crop specified on an imidacloprid label, or any crop for which a tolerance exists for the active ingredient, as soon as practical following the last application. For crops not listed on an imidacloprid label, or for crops for which no tolerances for the active ingredient have been established, a 12-month plant-back interval must be observed.

IMMEDIATE PLANT-BACK:

All crops on this label plus the following crops not on this label: barley, canola, corn (field, pop, and sweet), rapeseed, sorghum, sugarbeet, and wheat

30-DAY PLANT-BACK:

Cereals (including buckwheat, millet, oats, rice, rye and triticale), and safflower

12-MONTH PLANT-BACK:

All Other Crops

\* Cover crops for soil building or erosion control may be planted any time, but do not graze or harvest for food or feed.

#### FIFI D CROPS

## COTTON - soil treatment

Pests Controlled	Rate: Fluid ounces per 1000 row- feet	Rate: Fluid ounces per acre
Cotton aphid, Plant bugs, Thrips,	0.65	8.5 –10.6
Whiteflies		(depending on row-spacing)

#### Restrictions:

- Maximum IMIDACLOPRID 4FL AG allowed per year when making soil applications: 10.6 fluid ounces per acre (0.33 lb active ingredient per acre).
- Regardless of formulation or method of application, apply no more than 0.5 lb. active ingredient per acre per year, including seed treatment, soil, and foliar uses.
- Do not apply more than a total of 6 applications of the active ingredient per season.
- Do not graze treated fields after any application of IMIDACLOPRID 4FL AG. See Resistance Management Section of this label.
- Applications: Apply specified dosage in one of the following methods:
- In-furrow spray during planting directed on or below seed.
- In a narrow band directly below the eventual seed row in a bedding operation 7 or fewer days before planting.
- Chemigation into root-zone through low-pressure drip or trickle irrigation.

## COTTON - foliar treatment

Pests Controlled	Rate: Fluid ounces per acre
Cotton aphid, Cotton leafhopper, Bandedwinged	1 – 2
whitefly, Plant bugs (excludes Lygus hesperus), Green	
stink bug, Southern green stink bug,	
Bollworm/bugworm (ovicidal effect)	
Pests Suppressed	
Lygus bug (Lygus hesperus), Whiteflies (other than	1.52 – 2
bandedwinged whitefly)	

Applications: Apply specified rate per acre as a broadcast or directed foliar spray to an infested area as pest populations begin to build. Thorough uniform coverage is necessary to achieve optimum control. A spray adjuvant may be used to improve coverage. IMIDACLOPRID 4FL AG may not knockdown established and heavy insect populations. Two applications may be required to achieve control. Scout fields and retreat if needed. IMIDACLOPRID 4FL AG may be tank mixed with other insecticides as specified for knockdown of pests or for improved control of other pest.

Restrictions:

- Pre-harvest interval (PHI): 14 days
- Minimum interval between applications: 7 days
- Maximum IMIDACLOPRID 4FL AG allowed per year when making foliar applications: 10 fluid ounces per acre (0.31 lb. Al per acre)
- Regardless of formulation or method of application, apply no more than 0.5 lb. active ingredient per acre per year, including seed treatment, soil, and foliar uses.
- Do not graze treated fields after any application of IMIDACLOPRID 4FL AG.
- IMIDACLOPRID 4FL AG may be applied through properly calibrated ground, aerial, or chemigation application equipment.
- Do not apply more than a total of 6 applications of the active ingredient per season.

## Tank Mix Instructions

Pests Controlled	IMIDACLOPRID 4FL AG	Bidrin <sub>®</sub> 8*
(in addition to pests listed above)	Rate fluid ounces per acre	Rate fluid ounces per acre
For early season control of:	1 - 1.52	1.6 - 3.2 <sup>(1)</sup>
Thrips		
For mid to late season control of:	1 - 1.52	4.0 - 8.0 <sup>(2)</sup>
Plant bugs, Stink bugs (including		
Brown stink bug), Grasshoppers,		
Saltmarsh caterpillar, Cotton		
leafperforator		

Restrictions (in addition to Restrictions listed above):

- \*Refer to the Bidrin 8 product label for specific use instructions.
- (1) Do not apply more than 3.2 fl. oz./acre during this growth period. Do not make more than one application during this growth period.
- (2) Do not apply more than 16 fl. oz./acre during this growth period. Do not apply sooner than 14 days of first application or within 30 days of harvest. Do not graze livestock on treated fields or feed treated gin trash.

## PEANUT (Soil Application)1/

Pests Controlled	Rate/Fluid Ounces/Acre	
Aphids Leafhoppers Whiteflies	8.0 – 12.0	
Pests Suppressed	Rate/Fluid Ounces/Acre	
Thrips	8.0 – 12.0	

Peanut - Soil Applications

Apply specified dosage in one of the following methods:

- 1. In-furrow spray during planting directed on or below seed;
- 2. Chemigation into root-zone through low-pressure drip, trickle, micro-sprinkler or equivalent equipment.

Peanut- Soil Application Restrictions

Pre-Harvest Interval (PHI): 14 days

Maximum Imidacloprid 4FL AG allowed per year: 12.0 fluid ounces/Acre (0.38 lb AI/Acre)

Peanut - Soil Application Notes

Increases in Tomato spotted wilt virus (TSWV) incidence have been observed with soil application of Imidacloprid 4FL AG on certain varieties of peanut. This may also be the case with other tospoviruses, or other viruses transmitted by various thrips species or perhaps, other pests. Prior to applying Imidacloprid 4FL AG to peanuts, Albaugh, LLC recommends consultation with the State, Cooperative Extension Service, or Albaugh, LLC representative, for recommendations. Growers are advised to weigh insect control benefits against potential increase in viral disease levels. In areas where TSWV or other tospovirus are endemic, growers are encouraged to use virus resistant varieties and consult the University of Georgia, Tomato spotted wilt virus index, before applying Imidacloprid 4FL AG.

1/ Use not permitted in California unless otherwise directed by 24(c) labeling.

# PEANUT (Foliar Application)

Pests Controlled	Rate/Fluid Ounces/Acre
Aphids	
Leafhoppers	1.4
Whiteflies	
Restrictions	
Dro Homant Interval (DIII), 14 days	

Pre-Harvest Interval (PHI): 14 days

rie-Haivest Hitelval (rill). 14 days

Minimum interval between applications: 5 days

Maximum Imidacloprid 4FL AG allowed per year: 4.2 Fluid Ounces/Acre (0.13 lb AI/Acre)

## POTATO - soil treatment

Pests Controlled	Rate: Fluid ounces per 1000 row-feet	Rate: Fluid ounces per acre
Aphids, Colorado potato beetle,	0.45 - 0.65	6.5 – 10.0
Flea beetles, Leafhoppers, Potato		
psyllid		
Pests/Diseases Supressed	Rate: Fluid ounces per 1000 row-feet	Rate: Fluid ounces per acre
Symptoms of: Potato leaf roll virus		
(PLRV), Potato yellows, Net	0.45 – 0.65	6.5 – 10.0
necrosis, Wireworms (with in-		
furrow spray at-planting)		

## Restrictions:

• Maximum IMIDACLOPRID 4FL AG allowed per year when making soil applications: 10.0 fluid ounces per acre (0.31 lb active ingredient per acre)

Applications: Apply specified dosage in one of the following methods:

- In-furrow spray during planting directed on seed pieces or seed potatoes.
- Subsurface side-dress on both sides of the row covered with 3 or more inches of soil.
- Narrow band spray at ground cracking directly over the row during hilling covered with 3 or more inches of soil.
- Narrow band directed below the eventual seed row in a bedding operation 7 or fewer days before planting. For
  effective pest control or suppression. IMIDACLOPRID 4FL AG applications must be placed below soil-surface and in
  contact with seed piece or within root-zone. For potatoes grown on highly permeable soils with shallow water table, atplant applications of IMIDACLOPRID 4FL AG may be made in a 2 to 4 inch band (width of planter shoe opening) and
  completely covered.

## POTATO – seed piece treatment

Pests Controlled	Rate: Fluid ounces per 100 lbs. of seed	Rate: Fluid ounces per acre*
Aphids, Colorado potato beetle, Flea beetles, Leafhoppers, Potato psyllid, Wireworns (seed-piece protection)	0.2 – 0.4	4.0 – 8.0
Pest/Diseases Suppressed	Rate: Fluid ounces per 1000 row-feet	Rate: Fluid ounces per acre
Symptoms of: Potato leaf roll virus (PLRV), Potato yellows, Net necrosis	0.4	8.0

Application: Apply specified dosage as a diluted spray onto seed-pieces using a shielded spray system. Dilute with 3 parts water, or less, to 1 part IMIDACLOPRID 4FL AG. Agitate or stir spray solution as needed. Fungicidal or inert absorbent dusts may be applied after IMIDACLOPRID 4FL AG application. Apply only in areas with adequate ventilation or in areas that are equipped to remove spray mist or dust. Plant seed pieces as soon as possible after treating avoiding prolonged exposure of IMIDACLOPRID 4FL AG treated seed-pieces to sunlight and in accordance with the specifications of your local Extension service.

## Restrictions:

- Maximum IMIDACLOPRID 4FL AG allowed per year when making seed piece treatment applications: 10.0 fluid ounces per acre (0.31 lb active ingredient per acre)
- Do not use treated seed-pieces for food, feed, or fodder.
- Do not apply any subsequent application of IMIDACLOPRID 4FL AG (in-furrow), Gaucho, Leverage, or Provado following an IMIDACLOPRID 4FL AG seed-piece treatment.

## POTATO - foliar treatment

Pests Controlled	Rate: Fluid ounces per acre
Aphids, Colorado potato beetle, Flea beetles,	1.5
Leafhoppers, Psyllids	

Applications: Apply specified rate per acre as a broadcast or directed foliar spray to an infested area as pest populations begin to build. Thorough uniform coverage is necessary to achieve optimum control. A spray adjuvant may be used to improve coverage. IMIDACLOPRID 4FL AG may not knockdown established and heavy insect populations. Two applications may be required to achieve control. Scout fields and retreat if needed. IMIDACLOPRID 4FL AG may be tank mixed with other insecticides as specified for knockdown of pests or for improved control of other pests.

## Restrictions:

- Pre-Harvest Interval (PHI): 7 days
- Minimum interval between applications: 7 days
- Maximum IMIDACLOPRID 4FL AG allowed per year when making foliar applications: 6.4 fluid ounces per acre (0.2 lb AI per acre)

#### SOYBFANS - Foliar Treatment 1/

Pests Controlled	Rate/Fluid Ounces/Acre
Aphids	
Bean leaf beetle	
Cucumber beetles/Rootworm Adults	1.5
Japanese beetle (adults)	
Leafhoppers	
Whiteflies	

#### Restrictions

- Pre-Harvest Interval (PHI): 21 days
- Minimum interval between applications: 7 days
- Maximum Imidacloprid 4FL AG allowed per year: 4.5 Fluid Ounces/Acre (0.14 lb AI/Acre)

1/ Use not permitted in California unless otherwise directed by 24(c) labeling.

<sup>\*</sup> Based on a seeding rate of 2000 lbs. per acre.

#### TOBACCO - soil treatment

Pests Controlled	Rate: Fluid ounces per 1000 plants (as seeding tray drench)	Rate: Fluid ounces per 1000 plants (in-furrow or transplant-water)
Aphids, Flea beetles	0.5	0.7
Mole crickets, Whiteflies,	0.7 - 1.4	0.9 - 1.4
Wireworms		
Pests/Diseases Suppressed		
Cutworms	0.7 - 1.4	0.9 - 1.4
Symptoms of: Tomato spooted wilt		
virus (TSWV)		

Applications: Apply specified dosage in one of the following methods:

- Uniform, broadcast foliar spray to seedlings in trays (tray drench) not more than 7 days prior to transplanting followed immediately by overhead irrigation to wash IMIDACLOPRID 4FL AG from foliage into potting media. Failure to wash IMIDACLOPRID 4FL AG from foliage may result in a reduction in pest control. Transplants should be handled carefully during setting to avoid dislodging treated potting media from roots.
- In-furrow spray or transplant-water drench during setting.
- Chemigation into root-zone through low-pressure drip, trickle, micro-sprinkler, or equivalent equipment.

## Restrictions:

- Maximum IMIDACLOPRID 4FL AG allowed per year when making soil applications or foliar sprays to seedlings: 16.0 fluid ounces per acre (0.5 lb. active ingredient per acre)
- Pre-Harvest Interval (PHI):14 days

Important Note: Proper tray drench applications of IMIDACLOPRID 4FL AG have been shown to be the most efficacious method of application. However, the specified rate of IMIDACLOPRID 4FL AG may be applied as combination of the tray drench in the planthouse and/or transplant-water drench in field. Adverse growing conditions may cause a delay in uptake of IMIDACLOPRID 4FL AG into the plant and a delay in control.

#### TOBACCO - foliar treatment

Pests Controlled	Rate: Fluid ounces per acre
Aphids	0.8 - 1.6
Flea beetles, Japanese beetle	1.6

Applications: Apply specified rate per acre as a broadcast or directed foliar spray to an infested area as pest populations begin to build. Thorough uniform coverage is necessary to achieve optimum control. A spray adjuvant may be used to improve coverage. IMIDACLOPRID 4FL AG may not knockdown established and heavy insect populations. Two applications may be required to achieve control. Scout fields and retreat if needed. IMIDACLOPRID 4FL AG may be tank-mixed with other insecticides as specified for knockdown of pests or for improved control of other pests.

- Pre-Harvest Interval (PHI): 14 days
- Minimum interval between applications: 7 days
- Maximum IMIDACLOPRID 4FL AG allowed per year when making foliar applications: 9.0 fluid ounces per acre (0.28 lb. AI per acre)

## VEGETABLE AND SMALL FRUIT CROPS

## CUCURBIT VEGETABLES<sup>1</sup> – soil treatment

Crops of Crop Group 9: Chayote (fruit), Chinese waxgourd (Chinese preserving melon), Citron melon, Cuban pumpkin, Cucumber, Gherkin, Gourd (edible, includes hyofan, cucuzza, hechima, Chinese okra), *Momordica* spp. (includes balsam apple, balsam pear, bitter melon, Chinese cucumber), Muskmelon (hybrids and/or cultivars of *Cucumis melo* including true cantaloupe, cantaloupe, casaba, Crenshaw melon, golden pershaw melon, honeydew melon, honey balls, mango melon, Persian melon, pineapple melon, Santa Claus melon, snake melon, and Winter melon), Pumpkin, Squash (includes summer squash types such as: butternut squash, calabaza, crookneck squash, Hubbard squash, scallop squash, straighneck squash, vegetable marrow and zucchini, and winter squash types such as acorn squash and spaghetti squash), Watermelon (includes hybrids and/or varieties of *Citrullus lanatus*)

Field Application Instructions. See details below for additional planthouse instructions.	
Pests Controlled	Rate: Fluid ounces per acre
Aphids, Cucumber beetles, Leafhoppers,	8.0 - 12.0
Thrips (foliage feeding thrips only), Whiteflies	
Pests/Diseases Suppressed	
Bacterial wilt (as vectored by various	8.0 - 12.0
cucumber beetles), Leaf silvering resulting	
from whitefly feeding	

Applications: Apply the specified dosage in one of the following methods:

- Chemigation into root-zone through low-pressure drip, trickle, micro-sprinkler, or equivalent equipment.
- In-furrow spray directed on or below seed.
- Narrow (2" or less) surface band spray over seed-line during planting incorporated to a depth of 1 to 1 ½ inches with sufficient irrigation within 24 hours of application.
- Narrow band spray directly below eventual seed row in bedding operation 14 or fewer days before planting.
- Post-seeding drench, transplant-water drench, or hill drench.
- Subsurface side-dress on both sides of each row. IMIDACLOPRID 4FL AG must be incorporated into root-zone.

## Restrictions:

- Pre-Harvest Interval (PHI): 21 days
- Maximum IMIDACLOPRID 4FL AG allowed per crop season when making soil applications: 12.0 fluid ounces per acre (0.38 lb/active ingredient per acre)

Planthouse Application Instructions	
Pest Controlled	Rate: Fluid ounces per 1000 plants
Aphids, Whiteflies	0.05

Applications: Apply specified dosage to seedlings in trays in the planthouse, targeting soil media (tray drench), not more than 7 days prior to transplanting, in one of the following methods:

- Uniform, broadcast high-volume foliar spray, followed immediately by sufficient overhead irrigation to wash IMIDACLOPRID 4FL AG from foliage into potting media without loss of gravitational liquid from the bottom of the tray. Failure to wash IMIDACLOPRID 4FL AG from foliage may result in reduced pest control.
- Injection into overhead irrigation system, using adequate volume to thoroughly saturate soil media without loss of gravitational solution from the bottom of the tray.

The application made in the planthouse will only provide short-term protection and is not intended as a substitution for a field application. An additional field application must be made within 2 weeks following transplanting to provide continuous protection. Applications of higher rates or increased number of applications in planthouse may result in significant plant injury. Transplants should be handled carefully during setting to avoid dislodging treated potting media from roots.

## Restrictions:

- Maximum amount IMIDACLOPRID 4FL AG applied in the planthouse: 0.05 fluid ounces (0.00156 lb. active ingredient per 1000 plants)
- Maximum number IMIDACLOPRID 4FL AG applications in planthouse: 1

Important Note: Not all varieties of cucurbit vegetables have been tested for tolerance to IMIDACLOPRID 4FL AG applied to seedling flats. It is therefore recommended to treat a small number of plants and confirm tolerance for 7 days prior to treating entire planthouse.

<sup>1</sup> Not for use on crops grown for seed unless allowed by state-specific 24(c) labeling.

# GREENHOUSE VEGETABLES<sup>1</sup> – soil treatment

(Mature plants in production greenhouses): Cucumber, Tomato only

Pests Controlled	Rate: Fluid ounces per 1000 plants
Aphids, Whiteflies	0.7

Applications: Apply specified dosage in a minimum of 16 gallons of water for tomatoes and 21 gallons of water for cucumbers using soil drenches, micro-irrigation, drip irrigation, or hand-held or motorized calibrated irrigation equipment. Application must be made only to plants grown in field-type soils, potting media, or mixtures thereof. Do not apply to plants grown in non-soil medias such as perlite, vermiculite, rock wool or other soil-less media, or plants growing hydoponically. Do not apply to immature plants since phytotoxicity may occur.

Applications should be made when infestation pressure surpasses threshold and beneficials are not able to maintain pest populations below damage thresholds. Repellency of bumble bee pollinators and negative effects on some beneficials (*Orius* spp.) can occur when IMIDACLOPRID 4FL AG is applied.

Many varieties of vegetables have been tested for tolerance to IMIDACLOPRID 4FL AG and show good safety. However, certain varieties may show more sensitivity to IMIDACLOPRID 4FL AG. Therefore, treatment of a few plants is recommended before treating the whole greenhouse.

#### Restrictions:

- Pre-Harvest Interval (PHI): 0 day
- Maximum number IMIDACLOPRID 4FL AG applications per crop season when making soil applications: 1

<sup>1</sup> Not for use on crops grown for seed unless allowed by state-specific 24(c) labeling.

## FRUITING VEGETABLES<sup>1</sup> – soil treatment

Crops of Crop Group 8 plus Okra: Eggplant, Ground cherry, Okra, Pepper (including bell, chili, cooking, pimento, and sweet), Tomato, Pepinos, Tomatillo

Field Application Instructions. See details below for additional planthouse instructions.	
Pests Controlled	Rate: Fluid ounces per Acre
Aphids, Colorado potato beetle, Flea beetles,	Okra and Pepper: 8.0 - 16.0
Leafhoppers, Thrips (foliage feeding thrips only),	Other Crops: 8.0 - 12.0
Whiteflies	
Diseases Suppressed	
Symptoms of: Tomato mottle virus, Tomato spotted	Okra and Pepper: 8.0 - 16.0
wilt virus, Tomato yellow leaf curl virus	Other Crops: 8.0 - 12.0

Applications: Apply specified dosage in one of the following methods:

- Chemigation into root-zone through low-pressure drip, trickle, micro-sprinkler, or equivalent equipment.
- In-furrow spray directed on or below seed
- Narrow (2" or less) surface band spray over seed-line during planting incorporated to a depth of 1 to 1 ½ inches with sufficient irrigation within 24 hours of application.
- Narrow band spray directly below eventual seed row in bedding operation 14 or fewer days before planting.
- Post-seeding drench, transplant-water drench, or hill drench.
- Subsurface side-dress on both sides of each row. IMIDACLOPRID 4FL AG must be incorporated into root-zone.

#### Restrictions:

- Pre-Harvest Interval (PHI): 21 days
- Maximum IMIDACLOPRID 4FL AG allowed on pepper and okra crops per crop season when making soil applications: 16.0 fluid ounces/Acre (0.5 lb A.I. per acre)
- Maximum IMIDACLOPRID 4FL AG allowed on other fruiting vegetable crops per crop season when making soil applications: 12.0 fluid ounces/Acre (0.38 lb AI/per acre)

Plant house Application Instructions	
Pests Controlled	Rate: Fluid ounces per 1000 plants
Aphids, Whiteflies	0.05

Applications: Apply specified dosage to seedlings in trays in the planthouse, targeting soil media (tray drench), not more than 7 days prior to transplanting, in one of the following manners:

- Uniform, broadcast high-volume foliar spray, followed immediately by sufficient overhead irrigation to wash IMIDACLOPRID 4FL AG from foliage into potting media without loss of gravitational liquid from the bottom of the tray. Failure to wash IMIDACLOPRID 4FL AG from foliage may result in reduced pest control.
- Injection into overhead irrigation system, using adequate volume to thoroughly saturate soil media without loss of gravitational solution form the bottom of the tray.

The application made in the planthouse will only provide short-term protection and is not intended as a substitution for a field application. An additional field application must be made within 2 weeks following transplanting to provide continuous protection. Applications of higher rates or increased number of applications in planthouse may result in significant plant injury. Transplants should be handled carefully during setting to avoid dislodging treated potting media from roots.

Important Note: Not all varieties of fruiting vegetables have been tested for tolerance to IMIDACLOPRID 4FL AG applied to seedling flats. It is therefore recommended to treat a small number of plants and confirm tolerance for 7 days prior to treating entire planthouse.

- Maximum amount IMIDACLOPRID 4FL AG applied in the planthouse: 0.05 fluid ounces (0.00156 lb A.I.) per 1000 plants
- Maximum number IMIDACLOPRID 4FL AG applications in planthouse: 1

<sup>&</sup>lt;sup>1</sup> Not for use on crops grown for seed unless allowed by state-specific 24(c) labeling.

## FRUITING VEGETABLES<sup>1</sup> – foliar treatment

Crops of Group 8 plus Okra: Eggplant, Ground cherry, Okra, Pepper (including bell, chili, cooking, pimento, and sweet), Tomato, Pepinos, Tomatillo

Pests Controlled	Rate: Fluid ounces per acre
Aphids, Colorado potato beetle, Leafhoppers,	1.5 - 2.4
Whiteflies	
Pepper weevil	2.4

#### Applications:

Apply specified rate per acre as a broadcast or directed foliar spray to infested area as pest populations begin to build. Thorough uniform coverage is necessary to achieve optimum control. A spray adjuvant may be used to improve coverage. IMIDACLOPRID 4FL AG may not knockdown established and heavy insect populations. Two applications may be required to achieve control. Scout fields and retreat if needed. IMIDACLOPRID 4FL AG may be tank mixed with other insecticides as specified for knockdown of pests or for improved control of other pests.

For pepper weevil, apply specified dosage of IMIDACLOPRID 4FL AG by ground equipment only, timing applications prior to a damaging population becoming established. Good coverage of foliage and fruit is necessary for optimum control. Applications of IMIDACLOPRID 4FL AG must be incorporated into a full-season program where alternations of effective products from multiple classes of chemistry and different modes of action are utilized in a blocked or windowed approach. For additional information, please contact your Albaugh, LLC representative, Extension Specialist or crop advisor. When targeting adult whileflies, use higher rates.

## Restrictions:

- Pre-harvest interval (PHI): 0 day
- Minimum interval between applications: 5 days
- Maximum IMIDACLOPRID 4FL AG allowed per crop season when making foliar applications: 7.7 fluid ounces per acre (0.24 lb AI per acre)

<sup>1</sup> Not for use on crops grown for seed unless allowed by state-specific 24(c) labeling.

#### GLOBE ARTICHOKE - Soil treatment

Pests Controlled	Rate/Fluid Ounces/Acre
Aphids	8.0 – 16.0
Leafhoppers	

Globe Artichoke – Soil Applications

Apply specified dosage in one of the following methods:

- 1. Chemigation into root-zone through low-pressure drip, trickle, micro-sprinkler or equivalent equipment;
- 2. In-furrow spray directed on or below seed;

Globe Artichoke – Soil Application Restrictions

Pre-Harvest Interval (PHI): 7 days

Maximum Imidacloprid 4FL AG allowed per year: 16.0 fluid ounces/Acre (0.5 lb AI/Acre)

# GLOBE ARTICHOKE - foliar treatment

Pests Controlled	Rate: Fluid ounces per acre
Aphids, Leafhoppers	1.6 - 4.0

Applications: Apply specified rate per acre as a broadcast or directed foliar spray to infested areas as pest populations begin to build. Thorough uniform coverage is necessary to achieve optimum control. A spray adjuvant may be used to improve coverage. IMIDACLOPRID 4FL AG may not knockdown established and heavy insect populations. Two applications may be required to achieve control. Scout fields and retreat if needed. IMIDACLOPRID 4FL AG may be tank mixed with other insecticides as specified for knockdown of pests or for improved control of other pest.

- Pre-harvest interval (PHI): 7 days
- Minimum interval between applications: 14 days
- Maximum IMIDACLOPRID 4FL AG allowed per year when making foliar applications: 16 fluid ounces per acre (0.5 lb AI per acre)

## HERBS - soil treatment

Crops of Crop Subgroup 19A: Angelica, Balm (lemon balm), Basil (fresh and dried), Borage, Bumet, Camomile, Catnip, Chervil (dried), Chinese chive, Chive, Clary, Coriander (cilantro or Chinese parsley leaves), Costmary, Culantro (leaf), Curry (leaf), Dillweed, Horehound, Hyssop, Lavender, Lemongrass, Lovage (leaf), Marigold, Marjoram, Nasturtium, Parsley (dried), Pennyroyal, Rosemary, Rue, Sage, Savory (summer and winter), Sweet bay (bay leaf) Tansy, Tarragon, Thyme, Wintergreen, Woodruff, Wormwood

Pests Controlled	Rate: Fluid ounces per acre
Aphids, Flea beetles, Leafhoppers, Whiteflies	8.0 - 12.0
Pests Suppressed	
Thrips (foliage feeding thrips only)	8.0 - 12.0

Applications: Apply specified dosage in one of the following methods:

- In-furrow spray during planting directed on or below seed.
- In-furrow spray or transplant-water drench during setting or transplanting.
- Shanked-into or below eventual seed-line.
- Chemigation into root-zone through low-pressure drip, micro-sprinkler, or equivalent equipment.

Notes: Not all crops and/or varieties listed above have been tested for phytotoxic effects. Without specific knowledge about a particular crop and variety, Albaugh, LLC strongly recommends that only small areas or numbers of plants of each be treated and evaluated prior to commercial use.

#### Restrictions:

- Pre-Harvest Interval (PHI): 14 days
- Maximum IMIDACLOPRID 4FL AG per season when making soil applications: 12.0 fluid ounces/Acre (0.38 lb AI/Acre)

## HERBS - foliar treatment

Crops of Crop Subgroup 19A: Angelica, Balm (lemon balm), Basil (fresh and dried), Borage, Bumet, Camomile, Catnip, Chervil (dried), Chinese chive, Chive, Clary, Coriander (cilantro or Chinese parsley leaves), Costmary, Culantro (leaf), Curry (leaf), Dillweed, Horehound, Hyssop, Lavender, Lemongrass, Lovage (leaf), Marigold, Marjoram, Nasturtium, Parsley (dried), Pennyroyal, Rosemary, Rue, Sage, Savory (summer and winter), Sweet bay (bay leaf) Tansy, Tarragon, Thyme, Wintergreen, Woodruff, Wormwood

Pests Controlled	Rate: Fluid ounces per Acre
Aphids, Flea beetles, Leafhoppers, Whiteflies	1.4

Applications: Apply specified rate per acre as a broadcast or directed foliar spray to infested area as pest populations begin to build. Thorough uniform coverage is necessary to achieve optimum control. A spray adjuvant may be used to improve coverage. IMIDACLOPRID 4FL AG may not knockdown established and heavy insect populations. Two applications may be required to achieve control. Scout fields and retreat if needed. IMIDACLOPRID 4FL AG may be tank mixed with other insecticides as specified for knockdown of pests of for improved control of other pests.

IMIDACLOPRID 4FL AG may be applied through properly calibrated ground and aerial application equipment. Thorough coverage with direct contact of the spray material to the target pests is required for optimum control. The addition of an organosilicone based spray adjuvant at a rate not to exceed the adjuvant manufacturer's specified use rate may improve coverage and control.

Note: Not all crops and/or varieties listed above have been tested for phytotoxic effects. Without specific knowledge about a particular crop and variety, Albaugh, LLC, strongly recommends that only small areas or numbers of plants of each be treated and evaluated prior to commercial use.

- Pre-Harvest Interval (PHI): 7 days
- Minimum interval between applications: 5 days
- Maximum IMIDACLOPRID 4FL AG allowed per season when making foliar applications: 4.2 fluid ounces per acre (0.13 lb AI per acre)

## BRASSICA (COLE) LEAFY VEGETABLES<sup>1</sup> – soil treatment

Crops of Crop Group 5: Broccoli, Broccoli raab (rapini), Brussels sprouts, Cabbage, Cauliflower, Cavalo broccoli, Chinese (gai lon) broccoli, Chinese (bok choy) cabbage, Chinese (napa) cabbage, Chinese mustard (gai choy) cabbage, Collards, Kale, Kohlrabi, Mizuna, Mustard greens, Mustard spinach, Rape greens Turnip tops (leaves)

Pests Controlled	Rate: Fluid ounces per acre (on 36 inch rows)
Aphids, Leafhoppers, Thrips (foliage feeding	
thrips only), Whiteflies	5.0 - 12.0

Applications: Apply specified dosage in one of the following methods:

- Chemigation into root-zone through low-pressure drip, trickle, micro-spinkler, or equivalent equipment.
- In-furrow spray directed on or below seed.
- Narrow (2 inches or less) surface band spray over seed-line during planting incorporated to a depth of 1 to 1 ½ inches with sufficient irrigation within 24 hours of application.
- Narrow band spray directly below eventual seed row in bedding operation 14 or fewer days before planting.
- Post-seeding drench, transplant-water drench, or hill drench.
- Subsurface side-dress on both sides of each row. IMIDACLOPRID 4FL AG must be incorporated into root-zone.

#### Restrictions:

- Pre-Harvest Interval (PHI): 21 days
- Maximum IMIDACLOPRID 4FL AG allowed per crop season when making soil applications: 12.0 fluid ounces/Acre (0.38 lb AI per acre)
- <sup>1</sup> Not for use on crops grown for seed unless allowed by state-specific 24(c) labeling.

# BRASSICA (COLE) LEAFY VEGETABLES<sup>1</sup> – foliar treatment

Crops of Crop Group 5: Broccoli, Broccoli raab (rapini), Brussels sprouts, Cabbage, Cauliflower, Cavalo broccoli, Chinese (gai lon) broccoli, Chinese (bok choy) cabbage, Chinese (napa) cabbage, Chinese mustard (gai choy) cabbage, Collards, Kale, Kohlrabi, Mizuna, Mustard greens, Mustard spinach, Rape greens Turnip tops (leaves)

Pests Controlled	Rate: Fluid ounces per acre
Aphids, Flea beetles, Leafhoppers, Whiteflies	1.5

Applications: Apply specified rate per acre as a broadcast or directed foliar spray to infested area as pest populations begin to build. Thorough uniform coverage is necessary to achieve optimum control. A spray adjuvant may be used to improve coverage. IMIDACLOPRID 4FL AG may not knockdown established heavy insect populations. Two applications may be required to achieve control. Scout field and retreat if needed. IMIDACLOPRID 4FL AG may be tank mixed with other insecticides as specified for knockdown of pest or for improved control of other pests.

#### Restrictions:

- Pre-Harvest Interval (PHI): 7 days
- Minimum interval between applications: 5 days
- Maximum IMIDACLOPRID 4FL AG allowed per crop season when making foliar applications: 7.7 fluid ounces/Acre (0.23 lb AI per acre)

<sup>1</sup> Not for use on crops grown for seed unless allowed by state-specific 24(c) labeling.

## BULB VEGETABLE (Allium sp.) Group 3 - Soil treatment 1/

Crops of Crop Group 3-07: Chive (fresh leaves), Chinese chive (fresh leaves), Daylily (bulb), Elegans hosta, Fritillaria (bulb and leaves), Garlic (common group, great-headed group, serpent group), Kurrat group, Leek group (including common, lady's and wild), Lily (bulb), Onion (bulb and green leaves including: common group, Beltsville bunching, Chinese bulb, fresh, green, macrostem, Pearl group, potato onion group, tree onion-tops, Welsh-tops), Shallot, plus cultivars, varieties, and/or hybrids of these.

Pests Controlled	Rate/Fluid Ounces/Acre
Thrips	16.0

Bulb Vegetable - Soil Applications

Apply specified dosage in one of the following methods:

- 1. Chemigation into root-zone through low-pressure drip, trickle, micro-sprinkler or equivalent equipment;
- 2. In-furrow spray directed on or below seed;
- 3. Narrow band spray directly below eventual seed row in bedding operation 14 or fewer days before planting;
- 4. Post-seeding drench, transplant-water drench, or hill drench.

Applications made to higher organic matter soils may result in reduced or shortened activity on pest.

Bulb Vegetables - Soil Restrictions Pre-Harvest Interval (PHI): 21 days

Maximum Imidacloprid 4FL AG allowed per season: 16.0 fluid ounces/Acre (0.5 lb AI/Acre)

1/Not for use on crops grown for seed unless by state-specific 24(c) labeling.

## LEAFY GREEN VEGETABLES<sup>1</sup> – soil treatment

Crops of Crop Subgroup 4A plus Watercress: Amaranth (leafy amaranth, Chinese spinach, tampala), Arugula (Roquette), Chervil, Chrysanthemum (edible leaved and garland), Cilantro, Corn salad, Cress (garden), Cress (upland, yellow rocket, winter cress), Dandelion, Dock (sorrel), Endive (escarole), Lettuce (head and leaf), Orach, Parsley, Purslane (garden and winter), Radicchio (red chicory), Spinach (including New Zealand and vine (Malabar spinach, Indian spinach)), Watercress (commercial production only, applications must not be made to native cress growing in streams or other bodies of water), Watercress (upland)

Pests Controlled	Rate: Fluid ounces per acre (on 36 inch rows)
Aphids, Leafhoppers, Thrips (foliage feeding	
thrips only), Whiteflies	5.0 - 12.0

Applications: Apply specified dosage in one of the following methods:

- Chemigation into root-zone through low-pressure drip, trickle, micro-sprinkler, or equivalent equipment.
- In-furrow spray directed on or below seed.
- Narrow (2 inches or less) surface band spray over seed-line during planting incorporated to a depth of 1 to 1 ½ inches with sufficient irrigation within 24 hours of application.
- Narrow band spray directly below eventual seed row in bedding operation 14 or fewer days before planting.
- Post-seeding drench, transplant-water drench, or hill drench.
- Subsurface side-dress on both sides of each row. IMIDACLOPRID 4FL AG must be incorporated into root-zone.

#### Restrictions:

- Pre-Harvest Interval (PHI): 21 days
- Maximum IMIDACLOPRID 4FL AG allowed per crop season when making soil applications: 12.0 fluid ounces per acre (0.38 lb AI per Acre)
- <sup>1</sup> Not for use on crops grown for seed unless allowed by state-specific 24(c) labeling.

## LEAFY GREEN VEGETABLES<sup>1</sup> – foliar treatment

Crops of Crop Subgroup 4A plus Watercress: Amaranth (leafy amaranth, Chinese spinach, tampala), Arugula (Roquette), Chervil, Chrysanthemum (edible leaved and garland), Cilantro, Corn salad, Cress (garden), Cress (upland, yellow rocket, winter cress), Dandelion, Dock (sorrel), Endive (escarole), Lettuce (head and leaf), Orach, Parsley, Purslane (garden and winter), Radicchio (red chicory), Spinach (including New Zealand and vine (Malabar spinach, Indian spinach)), Watercress (commercial production only, applications must not be made to native cress growing in streams or other bodies of water), Watercress (upland)

Pests Controlled	Rate: Fluid ounces per acre (on 36 inch rows)
Aphids, Flea beetles, Leafhoppers, Whiteflies	1.5

Applications: Apply specified rate per acre as a broadcast or directed foliar spray to infested area as pest populations begin to build. Thorough uniform coverage is necessary to achieve optimum control. A spray adjuvant may be used to improve coverage. IMIDACLOPRID 4FL AG may not knockdown established and heavy insect populations. Two applications may be required to achieve control. Scout fields and retreat if needed. IMIDACLOPRID 4FL AG may be tank mixed with other insecticides as specified for knockdown of pests or for improved control of other pests.

For applications made to watercress, production fields must be drained of water at least 24 hours prior to application and water must not be reapplied to the field for a minimum of 24 hours following the applications. Applications must be made to fully leafed-up canopies only.

- Pre-Harvest Interval (PHI): 7 days
- Minimum interval between applications: 5 days
- Maximum IMIDACLOPRID 4FL AG allowed per crop season when making foliar applications: 7.7 fluid ounces per acre (0.23 lb AI per Acre)

<sup>&</sup>lt;sup>1</sup> Not for use on crops grown for seed unless allowed by state-specific 24(c) labeling.

## LEAFY PETIOLE VEGETABLES<sup>1</sup> – soil treatment

Crops of Crop Subgroup 4B: Cardoon, Celery, Celtuce, Chinese celery (fresh leaves and stalk only), Florence fennel (including sweet anise, sweet fennel, Finocchio), Rhubarb, Swiss chard

Pests Controlled	Rate: Fluid ounces per acre
Aphids, Leafhoppers, Thrips (foliage feeding	5.0 - 12.0
thrips only), Whiteflies	

Applications: Apply specified dosage in one of the following methods:

- Chemigation into root-zone through low-pressure drip, trickle, micro-sprinkler, or equivalent equipment.
- In-furrow spray directed on or below seed.
- Narrow (2 inches or less) surface band spray over seed-line during planting incorporated to a depth of 1 to 1 ½ inches with sufficient irrigation within 24 hours of application.
- Narrow band spray directly below eventual seed row in bedding operation 14 or fewer days before planting.
- Post-seeding drench, transplant-water drench, or hill drench.
- Subsurface side-dress on both sides of each row. IMIDACLOPRID 4FL AG must be incorporated into root-zone.

#### Restrictions:

- Pre-Harvest Interval (PHI): 45 days
- Maximum IMIDACLOPRID 4FL AG allowed per crop season when making soil applications: 12.0 fluid ounces/Acre (0.38 lb AI per acre)

<sup>1</sup> Not for use on crops grown for seed unless allowed by state-specific 24(c) labeling.

# LEGUME VEGETABLES<sup>1</sup> except soybean, dry - soil treatment

## Crops of Crop group 6:

Edible Podded and Succulent Shelled Pea and Bean and Dried Shelled Pea and Bean

Bean (Lupinus spp., includes grain lupin, sweet lupin, white lupin, and white sweet lupin)

Bean (*Phaseolus* spp., includes field bean, kidney bean, lima bean, navy bean, pinto bean, runner bean, snap bean, tepary bean, wax bean)

Bean (*Vigna* spp., includes adzuki bean, asparagus bean, blackeyed pea, catjang, Chinese longbean, cowpea, Crowder pea, moth bean, mung bean, rice bean, Southern pea, urd bean, yardlong bean)

Pea (*Pisum* spp., includes dwarf pea, edible-pod pea, English pea, field pea, garden pea, green pea, snow pea, sugar snap pea) Other Beans and Peas [Broad bean (fava), Chickpea (garbanzo bean), Guar, Jackbean, Lablab bean (hyacinth bean), Lentil, Pigeon pea, Soybean (immature seed), Sword bean]

Pests Controlled	Rate: Fluid ounces per acre
Aphids, Leafhoppers, Thrips (foliage feeding	
thrips only), Whiteflies	8.0 - 12.0
Diseases Suppressed	
Symptoms of: Bean common mosaic virus (BCMV), Bean golden mosaic virus (BGMV),	8.0 - 12.0
Beet curly top hybrigeminivrus (BCTV)	0.0 - 12.0

Applications: Apply specified dosage in one of the following methods:

- Chemigation into root-zone through low-pressure drip, trickle, micro-sprinkler, or equivalent equipment.
- In-furrow spray at planting directed on or below seed.
- In a narrow (2 inches or less) surface band over seed-line during planting incorporated to a depth of 1 to 1 ½ inches with sufficient irrigation with 24 hours following application.
- In a narrow band directly below the eventual seed row in a bedding operation 7 or fewer days before planting.
- As a post-seeding drench, transplant drench, or hill drench.

## Restrictions:

- Pre-Harvest Interval (PHI): 21 days
- Maximum IMIDACLOPRID 4FL AG allowed per crop season when making soil application: 12.0 fluid ounces/Acre (0.38 lb AI per acre)

<sup>1</sup> Not for use on crops grown for seed unless allowed by state-specific 24(c) labeling.

# LEGUME VEGETABLES<sup>1</sup> except soybean, dry - foliar treatment

# Crops of Crop group 6:

Edible Podded and Succulent Shelled Pea and Bean and Dried Shelled Pea and Bean

Bean (Lupinus spp., includes grain lupin, sweet lupin, white lupin, and white sweet lupin)

Bean (*Phaseolus* spp., includes field bean, kidney bean, lima bean, navy bean, pinto bean, runner bean, snap bean, tepary bean, wax bean)

Bean (*Vigna* spp., includes adzuki bean, asparagus bean, blackeyed pea, catjang, Chinese longbean, cowpea, Crowder pea, moth bean, mung bean, rice bean, Southern pea, urd bean, yardlong bean)

Pea (*Pisum* spp., includes dwarf pea, edible-pod pea, English pea, field pea, garden pea, green pea, snow pea, sugar snap pea) Other Beans and Peas [Broad bean (fava), Chickpea (garbanzo bean), Guar, Jackbean, Lablab bean (hyacinth bean), Lentil, Pigeon pea, Soybean (immature seed), Sword bean]

Pests Controlled	Rate: Fluid ounces per acre
Aphids, Leafhoppers, Whiteflies	1.4

Applications: Apply specified rate per acre as a broadcast or directed foliar spray to infested area as pest populations begin to build. Thorough uniform coverage is necessary to achieve optimum control. A spray adjuvant may be used to improve coverage. IMIDACLOPRID 4FL AG may not knockdown established and heavy insect populations. Two applications may be required to achieve control. Scout fields and retreat if needed. IMIDACLOPRID 4FL AG may be tank mixed with other insecticides as specified for knockdown of pests or for improved control of other pests.

## Restrictions:

- Pre-Harvest Interval (PHI): 7 days
- Minimum interval between applications: 7 days
- Maximum IMIDACLOPRID 4FL AG allowed per crop season when making foliar application: 4.2 fluid ounces/Acre (0.13 lb AI per acre)

<sup>1</sup> Not for use on crops grown for seed unless allowed by state-specific 24(c) labeling.

## ROOT VEGETABLES<sup>1</sup> – soil treatment

Crops of Crop Subgroup 1B except Sugarbeet: Beet (garden)<sup>2</sup>, Burdock (edible) <sup>2</sup>, Carrot<sup>2</sup>, Celeriac<sup>2</sup>, Chervil (turnip-rooted) <sup>2</sup>, Chicory <sup>2</sup>, Gingseng, Horseradish, Parsley (turnip-rooted), Parsnip <sup>2</sup>, Radish <sup>2</sup>, Oriental radish (diakon) <sup>2</sup>, Rutabaga <sup>2</sup>, Salsify (oyster plant), Salsify (black) <sup>2</sup>, Salsify (Spanish), Skirret, and Turnip <sup>2</sup>.

Pests Controlled	Rate: Fluid ounces per 1000 row-feet	Rate: Fluid ounces per acre
Aphids, Flea beetles, Leafhoppers, Thrips (foliage feeding thrips only), Whiteflies	0.4 – 0.9	5.0 - 12.0

Applications: Apply specified dosage in one of the following methods:

- Chemigation into root-zone through low-pressure drip, trickle, micro-sprinkler, or equivalent equipment
- In-furrow spray (rate specified per 1000 row-feet) or, shanked-in 1 to 2 inches below seed depth during planting.
- In a narrow (2 inches or less) band directly (1 to 2 inches) below the eventual seed row in a bedding operation 14 or fewer days before planting.

Important Note: The rate applied affects the length of control. Use higher listed rates where infestations occur later in crop development, or where pest pressure is continuous. Rates less than 0.7 fluid ounces/1000 row-feet will not provide adequate residual pest control.

IMIDACLOPRID 4FL AG treated crops grown on very high organic matter soils (muck) may also require additional pest management control.

## Restrictions:

- Pre-Harvest Interval (PHI): 21 days
- Maximum IMIDACLOPRID 4FL AG allowed per crop season when making soil applications: 12.0 fluid ounces/Acre (0.38 lb AI per acre)
- Maximum IMIDACLOPRID 4FL AG soil applications per crop season: 1
- <sup>1</sup> Not for use on crops grown for seed unless allowed by a state-specific 24(c) labeling.
- <sup>2</sup> Tops or greens from these crops may be utilized for food or feed.

## ROOT VEGETABLES1 - foliar treatment

Crops of Crop Subgroup 1B except Sugarbeet: Beet (garden)<sup>2</sup>, Burdock (edible) <sup>2</sup>, Carrot<sup>2</sup>, Celeriac<sup>2</sup>, Chervil (turnip-rooted) <sup>2</sup>, Chicory <sup>2</sup>, Gingseng, Horseradish, Parsley (turnip-rooted), Parsnip <sup>2</sup>, Radish <sup>2</sup>, Oriental radish (diakon) <sup>2</sup>, Rutabaga <sup>2</sup>, Salsify (oyster plant), Salsify (black) <sup>2</sup>, Salsify (Spanish), Skirret, and Turnip <sup>2</sup>.

Pests Controlled	Rate: Fluid ounces per acre
Aphids, Flea beetles, Leafhoppers, Whiteflies	1.4

Applications: Apply specified rate per acre as a broadcast or directed foliar spray to infested area as pest populations begin to build. Thorough uniform coverage is necessary to achieve optimum control. A spray adjuvant may be used to improve coverage. IMIDACLOPRID 4FL AG may not knockdown established and heavy insect populations. Two applications may be required to achieve control. Scout fields and retreat if needed. IMIDACLOPRID 4FL AG may be tank mixed with other insecticides as specified for knockdown of pests or for improved control of other pests.

- Pre-Harvest Interval (PHI): 7 days
- Minimum interval between applications: 5 days
- Maximum IMIDACLOPRID 4FL AG allowed per crop season when making foliar applications: 1.4 fluid ounces per acre (0.044 lb AI per acre) on Radish, 4.2 fluid ounces per acre (0.13 lb AI per acre) on other crops.
- Maximum IMIDACLOPRID 4FL AG application(s) per crop season: 1 on radish, 3 on all other crops
- <sup>1</sup> Not for use on crops grown for seed unless allowed by state-specific 24(c) labeling.
- <sup>2</sup> Tops or greens from these crops may be utilized for food or feed.

## TUBEROUS and CORM VEGETABLES<sup>1</sup> – soil treatment

Crops of Crop Subgroup 1C: Arracacha, Arrowroot, Artichoke (Chinese and Jerusalem), Canna (edible, Queensland arrowroot), Cassava (bitter and sweet)<sup>2</sup>, Chayote (root), Chufa, Dasheen (taro)<sup>2</sup>, Ginger, Leren, Sweet potato, Tanier (cocoyam) <sup>2</sup>, Turmeric, Yam bean (jicama, manioc pea) Yam (true) <sup>2</sup> (For application rates on potato see Field Crops section)

Pests Controlled	Rate: Fluid ounces per 1000 row- feet	Rate: Fluid ounces per acre
Aphids, Flea beetles, Leafhoppers, Thrips (foliage feeding thrips only), Whiteflies	0.4 - 0.9	5.0 - 12.0

Applications: Apply specified dosage in one of the following methods:

- In-furrow spray (rate specified per 1000 row-feet) over planting materials (hulis) or shanked-in 1 to 2 inches below hulis depth at planting.
- Side-dress not more than 0.3 fluid ounces/1000 row-feet no later than 45 days after planting. Observe the same PHI as above.

Important Note: The rate applied affects the length of control. Use higher rates where infestations occur late in crop development, or where pest pressure is continuous. IMIDACLOPRID 4FL AG rates less than 0.35 fluid ounces/1000 row-feet may not provide adequate residential pest control. IMIDACLOPRID 4FL AG treated crops grown on very high organic matter soils (muck) may also require additional pest management control.

## Restrictions:

- Pre-Harvest Interval (PHI) from planting application: 3 days (leaves); 125 days (corms)
- Maximum IMIDACLOPRID 4FL AG allowed per crop season when making soil applications: 12.0 fluid ounces/Acre (0.38 lb AI per acre)
- Maximum IMIDACLOPRID 4FL AG soil applications per crop season: 1
- <sup>1</sup> Not for use on crops grown for seed unless allowed by state-specific 24(c) labeling.
- <sup>2</sup> Tops or greens for these crops may be utilized for food or feed.

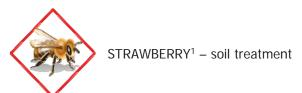
## TUBEROUS and CORM VEGETABLES<sup>1</sup> – foliar treatment

Crops of Crop Subgroup 1C: Arracacha, Arrowroot, Artichoke (Chinese and Jerusalem), Canna (edible, Qeensland arrowroot), Cassava (bitter and sweet)<sup>2</sup>, Chayote (root), Chufa, Dasheen (taro)<sup>2</sup>, Ginger, Leren, Sweet potato<sup>2</sup>, Tanier (cocoyam) <sup>2</sup>, Turmeric, Yam bean (jicama, manioc pea) Yam (true) <sup>2</sup> (For application rates on potato see Field Crops section)

Pests Controlled	Rate: Fluid ounces per acre
Aphids, Flea beetles, Leafhoppers, Whiteflies	1.4

Applications: Apply specified rate per acre as a broadcast or directed foliar spray to infested area as pest populations begin to build. Thorough uniform coverage is necessary to achieve optimum control. A spray adjuvant may be used to improve coverage. IMIDACLOPRID 4FL AG may not knockdown established and heavy insect populations. Two applications may be required to achieve control. Scout fields and retreat if needed. IMIDACLOPRID 4FL AG may be tank mixed with other insecticides as specified for knockdown of pests or for improved control of other pests.

- Pre-Harvest Interval (PHI): 7 days
- Minimum interval between applications: 5 days
- Maximum IMIDACLOPRID 4FL AG allowed per crop season when making foliar applications: 1.4 fluid ounces per acre (0.044 lb AI per acre) on Radish, 4.2 fluid ounces per acre (0.13 lb AI per acre) on other crops
- Maximum IMIDACLOPRID 4FL AG application(s) per crop season: 1 on radish, 3 on other crops
- <sup>1</sup> Not for use on crops grown for seed unless allowed by state-specific 24(c) labeling.
- <sup>2</sup> Tops or greens from these crops may be utilized for food or feed.



Annual and Perennial Crops		
Pests Controlled Rate: Fluid ounces per acre		
Aphids, Whiteflies	12.0 - 16.0	

Applications: Apply specified dosage in one of the following methods:

- Chemigation into root-zone through low-pressure drip, trickle, micro-sprinkler, or equivalent equipment after plants are established or on perennial crops in early spring prior to bud opening.
- · As a plant material or plant hole treatment just prior to, or during transplanting.
- As a band spray over-the-row in a minimum of 20 gallons of water per acre, followed immediately by overhead irrigation to incorporate product into root-zone. Plastic or other mulches that limit movement of IMIDACLOPRID 4FL AG into root-zone are not recommended.

The rate applied effects the length of control. Use higher listed rates where infestations may occur later in crop development or where pest pressure is continuous.

#### Restrictions:

- Pre-Harvest Interval (PHI): 14 days
- Maximum IMIDACLOPRID 4FL AG allowed per crop season when making soil applications: 16.0 fluid ounces/Acre (0.50 lb AI per acre)
- Do not apply during bloom or within 10 days prior to bloom or when bees are foraging.

Post-harvest Use on Perennial Crops		
Pests Controlled	Rate: Fluid ounces per acre	
White grub complex (grubs of Asiatic garden		
beelte, European and Masked chafer, Japanese	8.0 - 12.0	
beetle, Oriental beetle)		

Applications: Apply a single application post harvest to coincide with renovation of strawberry fields and during active egglaying period of beetles. Apply specified dosage of IMIDACLOPRID 4FL AG in one of the following methods:

- As a ground spray via boom or backpack sprayer in a minimum of 20 gallons of water per acre.
- As a row-band spray using an adjusted amount of product based on the treated row band areas in proportion to the amount required per full acre. Adjust the bandwidth to be equivalent to the width of the anticipated fruiting bed.
- As a chemigation application with 600 to 1000 gallons of water followed by 0.1 to 0.25 inches irrigation.

All soil-surface applications must be followed by 0.25 inches of rainfall or overhead irrigation water per acre within 2 hours of application. Failure to adequately incorporate IMIDACLOPRID 4FL AG into egg-deposition zone may result in decreased activity.

## Restrictions:

- Pre-Harvest Interval (PHI): 14 days
- Maximum IMIDACLOPRID 4FL AG allowed per year when making soil applications: 12.0 fluid ounces per acre (0.38 lb A.I. per acre)
- Do not apply during bloom or within 10 days prior to bloom or when bees are foraging.

<sup>1</sup> Do not use both application methods on the same crop in the same season.



Pests Controlled	Rate: Fluid ounces per acre
Aphids, Spittlebugs, Whiteflies	1.5

Applications: Apply specified rate per acre as a broadcast or directed foliar spray to infested areas as pest populations begin to build. Thorough uniform coverage is necessary to achieve optimum control. A spray adjuvant may be used to improve coverage. IMIDACLOPRID 4FL AG may not knockdown established and heavy insect populations. Two applications may be required to achieve control. Scout fields and retreat if needed. IMIDACLOPRID 4FL AG may be tank mixed with other insecticides as specified for knockdown of pests or for improved control of other pests.

#### Restrictions:

- Pre-Harvest Interval (PHI): 7 days
- Minimum interval between applications: 5 days
- Maximum IMIDACLOPRID 4FL AG allowed per crop season when making foliar applications: 4.5 fluid ounces per acre (0.14 lb AI per acre)
- Do not apply during bloom or within 10 days prior to bloom or when bees are foraging.



SUGARBEET1 - soil treatment - For use only in CA

Pests Controlled	Rate: Fluid ounces per ace
Aphids, Leafhoppers, Whiteflies, Flea beetles	3.0 – 6.0
Diseases Suppressed	
Symptoms of: Western yellow/Beet curly top hybridgeminivirus (BCTV)	3.0 –6.0

Applications: Apply specified dosage in the following method:

Apply specified dosage in sufficient carrier volume to insure uniform application. Apply directly below each seed furrow
either during the bedding operation immediately prior to planting or at the time of planting.

The low rate may be applied to aid establishment of stands in whitefly areas, or for early season control of the other pests listed.

### Restrictions:

- Maximum IMIDACLOPRID 4FL AG allowed per crop season when making soil applications: 6.0 fluid ounces per Acre (0.18 lb AI per A)
- Do not apply immediately prior to bud opening or during bloom or when bees are foraging.

<sup>1</sup> Not for use on crops grown for seed unless allowed by state-specified 24(c) labeling.

RATE fluid ounces/Acre					ces/1000 ro			
	10	15	20	25	30	35	40	45
3.0	0.0285	0.04275	0.057	0.07125	0.0855	0.09975	0.114	0.12825
4.0	0.038	0.057	0.076	0.095	0.114	0.133	0.152	0.171
5.0	0.0475	0.07125	0.095	0.11875	0.1425	0.16625	0.19	0.21375
5.8	0.0551	0.08265	0.1102	0.13775	0.1653	0.19285	0.2204	0.24795

## TREE, BUSH, and VINE CROPS

## BANANA and PLANTAIN – soil treatment

Pests Controlled	Rate: Fluid ounces per acre	
Aphids, Leafhoppers	8.0 - 16.0	
Pests Suppressed		
Scales	8.0 - 16.0	

Applications: Apply specified dosage in the following method:

• Chemigation into root-zone through low-pressure drip, trickle, micro-sprinkler, or equivalent equipment.

## Restrictions:

- Pre-Harvest Interval (PHI): 0 day
- Maximum IMIDACLOPRID 4FL AG allowed per year when making soil applications: 16.0 fluid ounces per Acre (0.5 lb AI per A)

## BANANA and PLANTAIN - foliar treatment

Pests Controlled	Rate: Fluid ounces per acre
Aphids, Leafhoppers, Thrips	3.2

Applications: Apply specified rate per acre as a broadcast or directed foliar spray to infested area as pest populations begin to build. Thorough uniform coverage is necessary to achieve optimum control. A spray adjuvant may be used to improve coverage. IMIDACLOPRID 4FL AG may not knockdown established and heavy insect populations. Two applications may be required to achieve control. Scout fields and retreat if needed. IMIDACLOPRID 4FL AG may be tank mixed with other insecticides as specified for knockdown of pests or for improved control of other pests. Aerial application of IMIDACLOPRID 4FL AG may result in slower activity and reduce control relative to results from the ground application. For tree and vine crops, application rates are based on full-size, mature trees or vines.

Apply specified dosage as a broadcast or directed spray to infested area insuring thorough coverage. IMIDACLOPRID 4FL AG may be applied through properly calibrated ground or aerial application equipment. Aerial application of IMIDACLOPRID 4FL AG may result in slower activity and reduced control relative to the results from ground application.

Addition of an organosillcone adjuvant at a rate not to exceed 2.0 fluid ounces per 100 gallons of finished spray solution may improve coverage and pest control.

- Pre-Harvest Interval (PHI): 0 day
- Minimum interval between applications: 14 days
- Maximum IMIDACLOPRID 4FLAG allowed per year when making foliar applications: 16.0 fl oz per Acre (0.5 lb AI per A)



Crops of Crop Subgroup 13B: Blueberry, Currant, Elderberry, Gooseberry, Huckleberry, Juneberry, Ligonberry, Salal

Pests Controlled	Rate: Fluid ounces per acre
Japanese beetle: (adults, feeding on foliage)	
White grub complex: (grubs of Asiatic garden	8.0 - 16.0
beetle, European and Masked chafer, Japanese	
beetle and Oriental beetle)	

Applications: Apply specified dosage in one of the following methods:

- Chemigation into root-zone through low-pressure drip, trickle, micro-sprinkler, or equivalent equipment.
- 18-inch band on each side of the row followed by irrigation immediately after application.

For optimal grub control, apply IMIDACLOPRID 4FL AG to control 1<sup>st</sup> or 2<sup>nd</sup> instar larvae. Application may be made post-bloom up to 7 days prior to harvest, or post-harvest until October 1<sup>st</sup>. For optimum control of Japanese beetle larvae, make applications from June 1 to July 15. Application to grass covered rows, row middles, drive lanes, headlands, and other grassy areas in and around the berry field will control resident grub populations. Applications directed to the root-zone will help protect berry plant roots from grub feeding.

Apply IMIDACLOPRID 4FL AG to moist soil. If necessary, apply one hour of irrigation water immediately before application of IMIDACLOPRID 4FL AG. To ensure maximum efficacy of soil surface spray, ½ to 1 inch of irrigation water or rainfall should be applied or received within 24 hours of application of IMIDACLOPRID 4FL AG to facilitate movement into the soil and into the root-zone.

#### Restrictions:

- Pre-Harvest Interval (PHI): 7 days
- Maximum IMIDACLOPRID 4FL AG allowed per season when making soil applications: 16.0 fluid ounces/Acre (0.5 lb AI per acre)
- Do not apply pre-bloom or during bloom or when bees are foraging.



## BUSHBERRY - foliar treatment

Crops of Crop Subgroup 13B: Blueberry, Currant, Elderberry, Gooseberry, Huckleberry, Juneberry, Logonberry, Salal

Pests Controlled	Rate: Fluid ounces per acre
Aphids, Leafhoppers/Sharpshooters	1.2 - 1.6
Blueberry maggot, Japanese beetle (adults),	2.4 - 3.2
Thrips (foliage feeding thrips only)	

Applications: Apply specified rate per acre as a broadcast or directed foliar spray to infested area as pest populations begin to build. Thorough uniform coverage is necessary to achieve optimum control. A spray adjuvant may be used to improve coverage. IMIDACLOPRID 4FL AG may not knockdown established and heavy insect populations. Two applications may be required to achieve control. Scout fields and retreat if needed. IMIDACLOPRID 4FL AG may be tank mixed with other insecticides as specified for knockdown of pests or for improved control of other pests. Aerial application of IMIDACLOPRID 4FL AG may result in slower activity and reduced control relative to results from ground application. For tree and vine crops, application rates are based on full-size, mature trees or vines.

- Pre-Harvest Interval (PHI): 3 days
- Minimum interval between applications: 7 days
- Maximum IMIDACLOPRID 4FL AG allowed per crop season when making foliar applications: 16.0 fluid ounces/Acre (0.5 lb AI per acre)
- Maximum number of IMIDACLOPRID 4FL AG applications per crop season when making foliar applications: 5
- Minimum application volume (water): 20.0 GPA-ground, 5.0 GPA-aerial.
- Do not apply pre-bloom or during bloom or when bees are foraging.



# CANEBERRY - soil treatment for use only in CA

## Crops of Crop Subgroup 13A:

Blackberry (*Rubus eubatus*, including bingleberry, black satin berry, boysenberry, Cherokee blackberry, Chesterberry, Cheyenne blackberry, coryberry, darrowberry, Dirksen thornless berry, Himalayaberry, hullberry, Lavacaberry, Loganberry, lowberry, Lucretiaberry, Mammoth blackberry, marionberry, nectarberry, olallieberry, Oregon evergreen berry, phenomenalberry, rangeberry, ravenberry, Shawnee blackberry, youngberry, and varieties and/or hybrids of these)

Raspberry (black and red, Rubus occidentalis, Rubus strigosus, Rubus idaeus)

Pests Controlled	Rate: Fluid ounces per acre
Aphids, Leafhoppers, Whiteflies	8.0 - 16.0
Rednecked cane borer	12.0 - 16.0
Pests Suppressed	
Thrips (foliage feeding thrips only)	8.0 - 16.0

Soil Application: Apply specified dosage in one of the following methods:

- Chemigation into root-zone through low-pressure drip, trickle, micro-sprinkler, or equivalent equipment.
- Basal, soil drench in a minimum of 500 gallons solutions per acre.

#### Restrictions:

- Pre-Harvest Interval (PHI): 7 days
- Maximum IMIDACLOPRID 4FL AG allowed per year when making soil applications: 16.0 fluid ounces/Acre (0.5 lb AI per acre)
- Do not apply pre-bloom or during bloom or when bees are foraging.



CANEBERRY – (Foliar Application)

BLACKBERRY (Rubus spp. – including Andean Blackberry, Arctic blackberry, Bingleberry, Black satin berry, Boysenberry, Brombeere, California blackberry, Chesterberry, Cherokee blackberry, Cheyene blackberry, Common blackberry, Coryberry, Darrowberry, Dewberry, Dirksen thornless berry, Evergreen blackberry, Himalayaberry, Hullberry, Lavacaberry, Loganberry, Lucretiaberry, Mammoth blackberry, Marionberry, Moras, Mures deronce, Nectarberry, Northern dewberry, Olallieberry, Oregon evergreen berry, Phenomenalberry, Rangeberry, Ravenberry, Rossberry, Shawnee blackberry, Southern dewberry, Tayberry, Youngberry, Zarzamora, and varieties and/or hybrids of these).

RASPBERRY (Rubus spp. – including Bababerry, Black raspberry, Thimbleberry, Tulameen, Yellow raspberry, and varieties and/or hybrids of these, and Wild raspberry)

Pests Controlled	Rate: Fluid ounces per acre
Aphids, Leafhoppers, Thrips	3.2

Foliar Application Restrictions for Caneberry:

- Pre-Harvest Interval (PHI): 3 days
- Minimum interval between applications: 7 days
- Maximum IMIDACLOPRID 4FL AG allowed per year: 9.6 fluid ounces/Acre (0.3 lb ai/acre)
- Do not apply pre-bloom or during bloom or when bees are foraging.



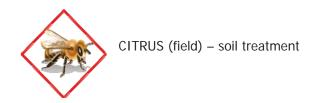
Crops of Crop Group 10: Calamondin, Citrus citron, Citrus hybrids (includes chironja, tangelo, and tengor), Grapefruit, Kumquat, Lemon, Lime, Mandarin (tangerine), Pummelo, Orange (sweet and sour), Satsuma mandarin, Tangelo, and other cultivars and/or hybrids of these.

Pests Controlled	Rate mL/"citra pot" (0.1 ft <sup>3</sup> container media)
Aphids,	
Asian citrus psyllid,	
Blackfly,	
Citrus leafminer,	0.38 - 0.58
Leafhoppers/Sharpshooters,	
Mealybugs,	
Scales,	
Whiteflies	
Citrus root weevil (larval complex)	
Pest Suppressed	
Thrips (foliage feeding thrips only)	0.58

Applications: Determine volume of container and calculate dosage necessary to treat container. Apply calculated dosage of IMIDACLOPRID 4FL AG per container as a soil drench or through low-pressure drip or trickle irrigation water. Use sufficient carrier volume to ensure thorough uniform distribution throughout the media without loss of gravitational water from the container. For optimal results, treatment should be made at planting prior to insect infestation. Retreat if necessary. For control of larvae of the citrus root weevil complex, application should be made prior to neonate larvae entering potting media. Utilize higher dosage for heavy infestations.

## **RESTRICTIONS:**

- Pre-Harvest Interval (PHI): 0 day
- Maximum application is **0.58 mLs/0.1 ft**<sup>3</sup> of container soil.
- Maximum application per crops season is 3.5 mL/plant
- Do not apply during pre-bloom or bloom period when bees are foraging.



Crops of Crop Group 10g: Calamondin, Citrus citron, Citrus hybrids (includes chironja, tangelo, and tengor), Grapefruit, Kumquat, Lemon, Lime, Mandarin (tangerine), Pummelo, Orange (sweet and sour), Satsuma mandarin, Tangelo, and other cultivars and/or hybrids of these.

Pests Controlled	Rate: Fluid ounces per acre
Aphids, Asian citrus psyllid, Blackfly, Citrus	
leafminer, Leafhoppers/Sharpshooters,	8.0 - 16.0
Mealybugs, Scales, Termites (FL only),	
Whiteflies	
Pests/Diseases Suppressed	
Citrus nematode, Symptoms of Citrus tristeza	
virus (CTV) through vector control, Citrus	16.0
yellows, Thrips (foliage feeding thrips only)	

Applications: Apply specific dosage in one of the following methods:

- Chemigation into root-zone through low-pressure drip, trickle, micro-sprinkler, or equivalent equipment. For optimum results, apply to newly planted trees or those previously trained to drip, trickle or micro-sprinkler irrigation. Pre-wet soil lightly to break soil surface tension prior to applications of IMIDACLOPRID 4FL AG. Chemigation application can be made separate to normal irrigation but followed by 10 to 20 minutes of additional watering to move IMIDACLOPRID 4FL AG into root-zone. Allow 24 hours before initiating subsequent irrigations.
- Soil surface band spray on both sides of the tree. Bands should overlap at the tree base to create a continuous band within the drip-line area of the tree, to be followed immediately with light sprinkler irrigation sufficient to move the product into the upper portion of the root-zone. This method is suitable for very coarse soils with 0.75% organic matter or less.
- Drench to base of tree not exceeding one-quart total solution per tree immediately around trunk of tree and extending outward covering the entire fibrous root system of the tree. This method is only recommended for trees up to 8 feet tall.
- For control of existing termite infestations, apply specified dosage in 1 to 4 quarts of total solution volume, depending on size of tree, as a drench application to the basal portion of the tree trunk and surrounding soil in the immediate vicinity of the tree trunk.
- For suppression of citrus nematode, apply specified dosage through low-pressure chemigation or soil surface band spray only, ensuring complete coverage of the root system and utilizing application directions stated above for the respective application method. Repeated and regular use of IMIDACLOPRID 4FL AG over several consecutive growing seasons provides the greatest degree of nematode suppression and yields the greatest plant response.

- Pre-Harvest Interval (PHI): 0 day
- Maximum IMIDACLOPRID 4FL AG allowed per year when making soil applications: 16.0 fluid ounces/Acre (0.5 lb AI per Acre)



Crops of Crop Group 10: Calamondin, Citrus citron, Citrus hybrids (includes chironja, tangelo, and tengor), Grapefruit, Kumquat, Lemon, Lime, Mandarin (tangerine), Pummelo, Orange (sweet and sour), Satsuma mandarin, Tangelo, and other cultivars and/or hybrids of these.

Pests Controlled	Rate: Fluid ounces per acre
Aphids, Asian citrus psyllid, Blackfly, Leafhoppers-	4.0 - 8.0
Sharpshooters, Leafminers, Mealybugs, Scales,	(depending on tree size, target pest and
Whiteflies	infestation pressure)
Pests Suppressed	
Thrips (foliage feeding thrips only)	4.0 - 8.0

Applications: Scales – time applications to the crawler stage. Treat each generation.

Apply specified rate per acre as a broadcast or directed foliar spray to infested area as pest populations begin to build. Thorough uniform coverage is necessary to achieve optimum control. A spray adjuvant may be used to improve coverage. IMIDACLOPRID 4FL AG may not knockdown established and heavy insect populations. Two applications may be required to achieve control. Scout fields and retreat if needed. IMIDACLOPRID 4FL AG may be tank mixed with other insecticides as specified for knockdown of pests or for improved control of other pests. Aerial application of IMIDACLOPRID 4FL AG may result in slower activity and reduced control relative to results from ground application. For tree and vine crops, application rates are based on full-size, mature trees or vines.

- Pre-Harvest Interval (PHI): 0 day
- Minimum interval between applications: 10 days
- Maximum IMIDACLOPRID 4FL AG allowed per year when making foliar applications: 16.0 fluid ounces/Acre (0.5 lb AI per Acre)
- Do not apply during bloom or within 10 days prior to bloom or when bees are foraging.



Pests Controlled	Rate: Fluid ounces per acre
Aphids, Leafhoppers, Leafminers	8.0 - 16.0
Pests Suppressed	
Scales	8.0 - 16.0

Applications: Apply specified dosage in one of the following methods:

- Chemigation into root-zone through low-pressure drip, trickle, micro-sprinkler, or equivalent equipment.
- Subsurface side-dress shanked into the root-zone on both side of the plants followed by irrigation.
- Basal, soil drench in sufficient water to insure incorporation into the root-zone followed by irrigation.

## Restrictions:

- Pre-Harvest Interval (PHI): 7 days
- Maximum IMIDACLOPRID 4FL AG allowed per year when making soil applications: 16.0 fluid ounces per Acre (0.5 lb AI per acre)
- Do not apply pre-bloom or during bloom or when bees are foraging.



# COFFEE - foliar treatment

Pests Controlled	Rate: Fluid ounces per acre
Aphids, Leafhoppers, Leafminers	3.2
Pests Suppressed	
Scales	3.2

Applications: Apply specified dosage as a broadcast or directed spray to infested area insuring thorough coverage. IMIDACLOPRID 4FL AG may be applied through properly calibrated ground or aerial application equipment. Aerial application of IMIDACLOPRID 4FL AG may result in slower activity and reduced control relative to results from ground application. Apply specified rate per acre as a broadcast or directed foliar spray to infested area as pest populations begin to build. Thorough uniform coverage is necessary to achieve optimum control. A spray adjuvant may be used to improve coverage. IMIDACLOPRID 4FL AG may not knockdown established and heavy insect populations. Two applications may be required to achieve control. Scout fields and retreat if needed. IMIDACLOPRID 4FL AG may be tank mixed with other insecticides as specified for knockdown of pests or for improved control of other pests. Aerial application of IMIDACLOPRID 4FL AG may result in slower activity and reduced control relative to results from ground application. For tree and vine crops, application rates are based on full-size, mature trees or vines.

- Pre-Harvest Interval (PHI): 7 days
- Minimum interval between applications: 7 days
- Maximum IMIDACLOPRID 4FL AG allowed per year when making foliar applications: 16.0 fluid ounces per Acre (0.5 lb AI per acre)
- Do not apply pre-bloom or during bloom or when bees are foraging.



Pest Controlled	Rate: Fluid ounces per acre
Rootgrubs (Scarabaeidae), Rootworms (Chrysoimelidae)	8.0 - 16.0

Applications: Apply IMIDACLOPRID 4FL AG to moist soil. Apply specified dosage in one of the following methods:

- As a soil spray (ground application) directed to the root and crown area using a minimum of 20 gal of water per acre.
- As a chemigation application with 600 to 1000 gal water.

Immediately upon application, IMIDACLOPRID 4FL AG must be incorporated into root-zone by 0.1-0.3 inches water/Acre, either with the chemigation application or through irrigation/rainfall if not applied through chemigation. Inadequate incorporation within 24 hours of application may result in reduced control.

## Rootgrubs and Rootworms

Best control may be achieved when application is made post-bloom immediately after bees are removed. Target applications for early instar larvae.

IMIDACLOPRID 4FL AG has not been tested for crop response in tank mixes with other registered fungicides or insecticides. If tank mixing is desired, premix a sample of the IMIDACLOPRID 4FL AG and the desired fungicide or insecticide partner at labeled rates and apply to a small area. Evaluate crop response within 48 hours and for at least two weeks prior to utilizing the tank mix on larger acreage. If crop injury results from the premix test, do not apply the tank mix to larger acreage.

- Pre-Harvest Interval (PHI): 30 days
- Maximum IMIDACLOPRID 4FL AG allowed per year when making soil applications: 16.0 fluid ounces/Acre (0.5 lb AI/Acre)
- Do not apply pre-bloom or during bloom or when bees are foraging.

# GRAPE - soil treatment

Including: American bunch grape, Muscadine grape and Vinifera grape

Pests Controlled	Rate: Fluid ounces per acre
European fruit lecanium, Leafhoppers/	8.0 - 16.0
Sharpshooters, Mealybugs, <i>Phylloxera</i> * spp	
Pest/Disease Suppressed	
Grapeleaf skeletonizer, Nematodes, Pierce's	12.0 - 16.0
disease	

Applications: Apply specified dosage in one of the following methods:

- Chemigation into root-zone through low-pressure drip, trickle, micro-sprinkler, or equivalent equipment.
- Subsurface side-dress shanked into the root-zone on both sides of the plants followed by irrigation.
- Hill drench in sufficient water to insure incorporation into the root-zone followed irrigation.
- For suppression of nematodes, apply 16 fluid ounces in a single application or two 8 fluid ounce applications on a 30 to 45 day interval. Treatment(s) should be applied only by 1) chemigation into root zone through above ground low-pressure drip, trickle, micro-sprinkler, or equivalent equipment; or 2) French plow technique, followed immediately by sufficient irrigation to move the product into the entire root-zone of the plant. Repeated and regular use of IMIDACLOPRID 4FL AG over several consecutive growing seasons provides the greatest degree of nematode suppression and yields the greatest plant response.

For optimum results, make application(s) between bud-break and the pea-berry stage. A total of 14.7 fluid ounces/Acre is specified under any of the following conditions:

- 1. Where vigorous vine growth is expected;
- 2. In warmer growing areas:
- 3. Where mealybugs and European fruit lecanium populations are expected to be heavy,
- 4. Where vine population exceed 600 per acre, or;
- 5. For suppression of nematodes.
- \*Repeated and regular use of IMIDACLOPRID 4FL AG over several, consecutive growing seasons controls existing *Phylloxera* infestations over time or prevents *Phylloxera* from becoming established.

# Restrictions:

- Pre-Harvest Interval: 30 days
- Maximum IMIDACLOPRID 4FL AG allowed per year when making soil applications: 16.0 fluid ounces/Acre (0.5 lb AI/Acre)

## GRAPE - foliar treatment

Including: American bunch grape, Muscadine grape and Vinifera grape

Pests Controlled	Rate: Fluid ounces per acre
Leafhoppers/Sharpshooters, Mealybugs	1.2 - 1.6
Grapeleaf skeletonizer	1.5 - 1.6

Applications: Apply specified rate per acre as a broadcast or directed foliar spray to infested area as pest populations begin to build. Thorough uniform coverage is necessary to achieve optimum control. A spray adjuvant may be used to improve coverage. IMIDACLOPRID 4FL AG may not knockdown established and heavy insect populations. Two applications may be required to achieve control. Scout fields and retreat if needed. IMIDACLOPRID 4FL AG may be tank mixed with other insecticides as specified for knockdown of pests or for improved control of other pests. Aerial application of IMIDACLOPRID 4FL AG may result in slower activity and reduced control relative to results from ground application. For tree and vine crops, application rates are based on full-size, mature trees or vines.

- Pre-Harvest Interval: 0 days
- Minimum interval between applications: 14 days
- Maximum IMIDACLOPRID 4FL AG allowed per year when making foliar applications: 3.2 fluid ounces/Acre (0.1 lb AI/Acre)
- Apply with ground application equipment only.

## HOP - soil treatment

Pest Controlled	Rate: Fluid ounces per acre
Aphids	3.2 - 9.6

Applications: Apply specified dosage in one of the following methods:

- Chemigation into root-zone through low-pressure drip, trickle, micro-sprinkler, or equivalent equipment.
- Subsurface side-dress shanked into the root-zone on both sides of the plants followed by irrigation.
- Hill drench in sufficient water to insure incorporation into the root-zone follwed by irrigation.

Higher dosage is recommended where extended residual control is desired or for treating larger vines with dense foliage volume.

### Restrictions:

- Pre-Harvest Interval (PHI): 60 days
- Maximum IMIDACLOPRID 4FL AG allowed per year when making soil applications: 9.6 fluid ounces/Acre (0.3 lb AI/Acre)

## HOP - foliar treatment

Pest Controlled	Rate: Fluid ounces per acre
Aphids	3.2

Applications: Apply specified rate per acre as a broadcast or directed foliar spray to infested area as pest populations begin to build. Thorough uniform coverage is necessary to achieve optimum control. A spray adjuvant may be used to improve coverage. IMIDACLOPRID 4FL AG may not knockdown established and heavy insect populations. Two applications may be required to achieve control. Scout fields and retreat if needed. IMIDACLOPRID 4FL AG may be tank mixed with other insecticides as specified for knockdown of pests or for improved control of other pests. Aerial application of IMIDACLOPRID 4FL AG may result in slower activity and reduced control relative to results from ground application. For tree and vine crops, application rates are based on full-size, mature trees or vines.

- Pre-Harvest Interval (PHI): 28 days
- Minimum interval between applications: 21 days
- Maximum IMIDACLOPRID 4FL AG allowed per year when making foliar applications: 9.6 fluid ounces/Acre (0.3 lb AI/Acre)



Crops of Crop Group 11: Apply, Crabapple, Loquat, Mayhaw, Pear (including Oriental pear), Quince

Pests Controlled	Rate: Fluid ounces per acre
Aphids (including Woolly apple aphid),	8.0 - 12.0
Leafhoppers	

Applications: Apply specified dosage in the following method:

• Chemigation into the root-zone through low-pressure drip, trickle, micro-sprinkler, or equivalent equipment.

### Restrictions:

- Pre-Harvest Interval (PHI): 21 days
- Maximum IMIDACLOPRID 4FL AG allowed per year when making soil applications: 12.0 fluid ounces/Acre (0.38 lb AI/Acre)
- Do not apply pre-bloom or during bloom or when bees are foraging.



## POME FRUIT - foliar treatment

Crops of Crop Group 11: Apply, Crabapple, Loquat, Mayhaw, Pear (including Oriental pear), Quince

Pests Controlled	Rate: Fluid ounces per acre
Leafhoppers	1.6 - 3.2
Aphids (including Woolly apple aphid), Apple	3.2
maggot, Leafminers, San Jose scale	
FOR PEAR ONLY:	8
Mealybugs, Pear Psylla	

Applications: Applications targeting apple maggot should be combined with manufacturer's recommended rate of a sticker, such as Nu-Film 17. Apply specified rate per acre as a broadcast or directed foliar spray to infested area as pest populations begin to build.

Thorough uniform coverage is necessary to achieve optimum control. A spray adjuvant may be used to improve coverage.

IMIDACLOPRID 4FL AG may not knockdown established and heavy insect populations. Two applications may be required to achieve control. Scout fields and retreat if needed. IMIDACLOPRID 4FL AG may be tank mixed with other insecticides as specified for knockdown of pests or for improved control of other pests. Aerial application of IMIDACLOPRID 4FL AG may result in slower activity and reduced control relative to results from ground application. For tree and vine crops, application rates are based on full-size, mature trees or vines.

- Pre-Harvest Interval (PHI): 7 days
- Minimum interval between applications: 10 days
- Maximum IMIDACLOPRID 4FL AG allowed per year when making foliar applications: 16.0 fluid ounces/Acre (0.5 lb AI/Acre)
- Do not apply pre-bloom or during bloom or when bees are foraging.



Pests Controlled	Rate: Fluid ounces per acre
Aphids, Leafhoppers/Sharpshooters, Whiteflies	8.0 - 16.0

Applications: Apply specified dosage in the following method:

• Chemigation into the root-zone through low-pressure drip, trickle, micro-sprinkler, or equivalent equipment.

## Restrictions:

- Pre-Harvest Interval (PHI): 0 day
- Maximum IMIDACLOPRID 4FL AG allowed per year when making soil applications: 16.0 fluid ounces/Acre (0.5 lb AI per acre)
- Do not apply pre-bloom or during bloom or when bees are foraging.



# POMEGRANATE - foliar treatment

Pests Controlled	Rate: Fluid ounces per acre
Aphids, Leafhoppers/Sharpshooters, Whiteflies	3.2
Pests suppressed	
Scales	3.2

Applications: Apply specified rate per acre as a broadcast or directed foliar spray to infested area as pest populations begin to build. Thorough uniform coverage is necessary to achieve optimum control. A spray adjuvant may be used to improve coverage. IMIDACLOPRID 4FL AG may not knockdown established and heavy insect populations. Two applications may be required to achieve control. Scout fields and retreat if needed. IMIDACLOPRID 4FL AG may be tank mixed with other insecticides as specified for knockdown of pests or for improved control of other pests. Aerial application of IMIDACLOPRID 4FL AG may result in slower activity and reduced control relative to results from ground application. For tree and vine crops, application rates are based on full-size, mature trees or vines.

- Pre-Harvest Interval (PHI): 7 days
- Minimum interval between applications: 7 days
- Maximum IMIDACLOPRID 4FL AG allowed per year when making foliar applications: 9.6 fluid ounces/Acre (0.3 lb AI per acre)
- Do not apply pre-bloom or during bloom or when bees are foraging.



Crops of Crop Group 12: Apricot, Cherry (including sweet and tart), Nectarine, Peach, Plum (including Chickasaw, Damson, and Japanese), Plumcot, Prune (fresh and dried)

In-field, Soil Application	
Pests Controlled	Rate: Fluid ounces per acre
Aphids (including Woolly apple aphid), Leafhoppers	8.0 - 12.0

Applications: Apply specified dosage in the following method:

• Chemigation into root-zone through low-pressure drip, trickle, micro-sprinkler, or equivalent equipment.

### Restrictions:

- Pre-Harvest Interval (PHI): 21 days
- Maximum IMIDACLOPRID 4FL AG allowed per year when making soil applications: 12.0 fluid ounces/Acre (0.38 lb AI/Acre)
- Do not apply pre-bloom or during bloom or when bees are foraging.

Be not apply pro bloom of during bloom of when	bees are reraging.
Pre-plant, Root Dip Application	
Pest Controlled	Rate: Fluid ounces per 10 gallons root-dip solution
Black peach aphid (infesting roots)	1.0

Mix IMIDACLOPRID 4FL AG at 1.0 fluid ounces per 10 gallons of water. Thoroughly wet bare-root transplant to slightly above the graft union by soaking roots in the IMIDACLOPRID 4FL AG solution for up to 5 minutes. Allow solution to dry on roots and transplant trees as soon as possible following treatment.



Crops of Crop Group 12: Apricot, Cherry (including sweet and tart), Nectarine, Peach, Plum (including Chickasaw, Damson, and Japanese), Plumcot, Prune (fresh and dried)

Pests Controlled	Rate: Fluid ounces per acre
Aphids, Green June beetle, Japanese beetle,	1.6 - 3.2
Leafhoppers/Sharpshooters, Plant bugs, Rose	
chafer, San Jose scale	
Cherry fruit fly	2.4 - 3.2
Pests Suppressed	
Plum curculio, Stink bugs	3.2

Applications: Apply specified rate per acre as a broadcast or directed foliar spray to infested area as pest populations begin to build. Thorough uniform coverage is necessary to achieve optimum control. A spray adjuvant may be used to improve coverage. IMIDACLOPRID 4FL AG may not knockdown established and heavy insect populations. Two applications may be required to achieve control. Scout fields and retreat if needed. IMIDACLOPRID 4FL AG may be tank mixed with other insecticides as specified for knockdown of pests or for improved control of other pests. Aerial application of IMIDACLOPRID 4FL AG may result in slower activity and reduced control relative to results from ground application. For tree and vine crops, application rates are based on full-size, mature trees or vines.

Restrictions for Apricot, Nectarine, Peach:

- Pre-Harvest Interval (PHI): 0 day
- Minimum interval between applications: 7 days
- Maximum IMIDACLOPRID 4FL AG allowed per year when making foliar applications: 9.6 fluid ounces/Acre (0.3 lb AI/Acre)
- Minimum application volume (water): 50 GPA ground application, 25 GPA aerial application.
- Do not apply pre-bloom or during bloom or when bees are foraging.

Restrictions for Cherries, Plums, Plumcot, Prune:

- Pre-Harvest Interval (PHI): 7 days
- Minimum interval between applications: 10 days
- Maximum IMIDACLOPRID 4FL AG allowed per year when making foliar applications: 16.0 fluid ounces/Acre (0.5 lb AI/Acre)
- Minimum application volume (water): 50 GPA ground application, 25 GPA aerial application.
- Do not apply pre-bloom or during bloom or when bees are foraging.



Crops of Crop Group 14 (except almonds): Beechnut, Brazil nut, Butternut, Cashew, Chestnut, Chinquapin, Filbert, Hickory nut, Macadamia nut, Pecan, Pistachio, Walnut [black and English]

Pests Controlled	Rate: Fluid ounces per acre
Aphids, Leafhoppers/Sharpshooters,	8.0 - 16.0
Mealybugs, Spittlebugs, Termites, Whiteflies	
Pests/Diseases Suppressed	
Pecan scab (from reduction in honeydew	8.0 - 16.0
deposition)	
Thrips (foliage feeding thrips only)	16.0

Applications: Apply specified dosage prior to or at onset of pest infestation using one of the following methods:

- Chemigation into root-zone through low-pressure drip, trickle, micro-sprinkler, or equivalent irrigation equipment. Prewet soil lightly to break soil surface tension prior to applications of IMIDACLOPRID 4FL AG and allow soil to dry following application and prior to subsequent irrigation.
- Emitter or spot application in a minimum of 4 fluid ounces of mixture per emitter site.
- Shank or subsurface side-dress, injected to a depth just above or just within the root zone and between the trunk and drip line of the tree canopy. Apply product with a minimum of 10 gallons per acre using multiple shanks on both sides of trees. Ensure product placement is below sod or orchard floor debris. Irrigate entire treated area in the following 48 hours to promote uptake by root system.
- For control of termites, apply specified dosage to slightly moist soil as a high-volume drench to the basal portion of the tree trunk and surrounding soil in the immediate vicinity of the tree trunk. Utilize sufficient carrier volume to penetrate the soil to a depth of 18-24 inches to obtain optimum control. Allow soil to dry following treatment and prior to applying any irrigation.

Remarks: Use the higher rates when applied by shank or subsurface side-dress, used on larger trees, applied to soils with high clay content, used for high plant populations, and/or where extended control is desired. Under some conditions, control may not occur for 14 or more days or until two (2) irrigations have been made. Applications made later in the season may result in reduced efficacy.

- Do not apply to almonds
- Pre-Harvest Interval (PHI): 7 days
- Maximum IMIDACLOPRID 4FL AG allowed per year when making soil applications: 16.0 fluid ounces/Acre (0.5 lb AI/Acre)
- Do not apply pre-bloom or during bloom or when bees are foraging.
- Applications made later in the season may result in reduced efficacy.



Crops of Crop Group 14 (except almond): Beechnut, Brazil nut, Butternut, Cashew, Chestnut, Chinquapin, Filbert, Hickory nut, Macadamia nut, Pecan, Pistachio, Walnut [black and English]

Pests Controlled	Rate: Fluid ounces per acre
Aphids (except black pecan aphid),	
Leafhoppers/Sharpshooters, Phylloxera spp.	1.4 - 2.8
(leaf infstations), Spittlebugs, Whiteflies	
Black pecan aphid, Mealybugs, San Jose scale	3.2

Applications: Application for control of San Jose scale should be timed according to crawler stage, treating each successive generation. Two applications on a 10 to 14 day interval may be required to achieve control.

Apply specified rate per acre as a broadcast or directed foliar spray to infested area as pest populations begin to build. Thorough uniform coverage is necessary to achieve optimum control. A spray adjuvant may be used to improve coverage. IMIDACLOPRID 4FL AG may not knockdown established and heavy insect populations. Two applications may be required to achieve control. Scout fields and retreat if needed. IMIDACLOPRID 4FL AG may be tank mixed with other insecticides as specified for knockdown of pests or for improved control of other pests. Aerial application of IMIDACLOPRID 4FL AG may result in slower activity and reduced control relative to results from ground application. For tree and vine crops, application rates are based on full-size, mature trees or vines.

- Do not apply to almonds
- Pre-Harvest Interval (PHI): 7 days
- Minimum interval between applications: 6 days
- Maximum IMIDACLOPRID 4FL AG allowed per year when making foliar applications: 11.5 fluid ounces/Acre (0.36 lb AI/Acre)
- Minimum applications volume (water): 50 GPA ground application, 25 GPA aerial application
- Do not apply pre-bloom or during bloom or when bees are foraging.



# TROPICAL FRUIT - soil treatment

Including: Acerola, Atemoya<sup>1</sup>, Avocado, Birida<sup>1</sup>, Black sapote, Canistel, Chereimoya<sup>1</sup>, Custard apple<sup>1</sup>, Feijoa, Jaboticaba, Guava, Llama<sup>1</sup>, Longan, Lychee, Mamey sapote, Mango, Papaya, Passionfruit, Persimmon, Pulasan, Rambutan, Sapodilla, Soursop<sup>1</sup>, Spanish lime, Star apple, Starfruit, Sugar apple<sup>1</sup>, Wax jambu

Pests Controlled	Rate: Fluid ounces per acre
Aphids, Avocado lacebug, leafhoppers,	12.0 - 16.0
Whiteflies	
Pests Suppressed	
Scales, Thrips (foliage feeding thrips only)	16.0

Applications: Apply specified dosage in the follow method:

• Chemigation through low-pressure drip, trickle, micro-sprinkler, or equivalent equipment.

### Restrictions:

- Pre-Harvest Interval (PHI): 6 days
- Maximum IMIDACLOPRID 4FL AG allowed per year when making soil applications: 16.0 fluid ounces/Acre (0.5 lb AI/A)
- Do not apply pre-bloom or during bloom or when bees are foraging.



# TROPICAL FRUIT - foliar treatment

Including: Acerola, Atemoya<sup>1</sup>, Avocado, Birida<sup>1</sup>, Black sapote, Canistel, Chereimoya<sup>1</sup>, Custard apple<sup>1</sup>, Feijoa, Jaboticaba, Guava, Llama<sup>1</sup>, Longan, Lychee, Mamey sapote, Mango, Papaya, Passionfruit, Persimmon, Pulasan, Rambutan, Sapodilla, Soursop<sup>1</sup>, Spanish lime, Star apple, Starfruit, Sugar apple<sup>1</sup>, Wax jambu

Pests Controlled	Rate: Fluid ounces per acre
Aphids, Leafhoppers/Sharpshooters,	3.2
Mealybugs, Thrips (forage feeding thrips only),	
Whiteflies	
Pests Suppressed	
Scales	3.2

Applications: Apply specified rate per acre as a broadcast or directed foliar spray to infested area as pest populations begin to build. Thorough uniform coverage is necessary to achieve optimum control. A spray adjuvant may be used to improve coverage. IMIDACLOPRID 4FL AG may not knockdown established and heavy insect populations. Two applications may be required to achieve control. Scout fields and retreat if needed. IMIDACLOPRID 4FL AG may be tank mixed with other insecticides as specified for knockdown of pests or for improved control of other pests. Aerial application of IMIDACLOPRID 4FL AG may result in slower activity and reduced control relative to results from ground application. For tree and vine crops, application rates are based on full-size, mature trees or vines.

- Pre-Harvest Interval (PHI): 7 days
- Minimum interval between applications: 10 days
- Maximum IMIDACLOPRID 4FL AG allowed per year when making foliar applications: 16.0 fluid ounces/Acre (0.5 lb AI/A)
- Do not apply pre-bloom or during bloom or when bees are foraging.

### OTHER CROPS

# CHRISTMAS TREE - soil treatment

Pests Controlled	Rate: Fluid ounces per acre
White grub complex (damage from grubs of	8.0 - 16.0
Asiatic garden beetle, European and Masked	
chafer, Japanese beetle and Oriental beetle)	

Applications: Soil incorporation and movement of IMIDACLOPRID 4FL AG to the root-zone is required for activity. IMIDACLOPRID 4FL AG can be incorporated most readily when applied to moist soil. Apply specified dosage in one of the following methods:

- Chemigation into root-zone through low-pressure drip, trickle, micro-sprinkler, or equivalent equipment.
- 18-inch band on each side of the row (small trees) to full broadcast application (large trees) followed by rainfall or 0.25-1 inch of irrigation within 12 hours after application.

For optimal grub control, apply IMIDACLOPRID 4FL AG during adult flight activity, or up to mid-July, when 1st instar larvae are present.

## Restrictions:

• Maximum IMIDACLOPRID 4FL AG allowed per year when making soil applications: 16.0 fluid ounces/Acre (0.5 lb AI/Acre)

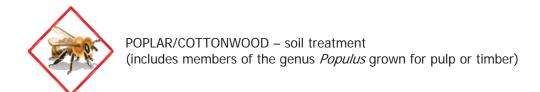
## CHRISTMAS TREE - foliar treatment

Pests Controlled	Rate: Fluid ounces per acre
Aphids, Adelgids, Sawflies	1.6 - 3.2

Applications: Gall-forming adelgids – time applications to coincide with full bud-swell of earliest bud-breaking trees. Once galls form spraying will be ineffective.

Apply specified rate per acre as a broadcast or directed foliar spray to infested area as pest populations begin to build. Thorough uniform coverage is necessary to achieve optimum control. A spray adjuvant may be used to improve coverage. IMIDACLOPRID 4FL AG may not knockdown established and heavy insect populations. Two applications may be required to achieve control. Scout fields and retreat if needed. IMIDACLOPRID 4FL AG may be tank mixed with other insecticides as specified for knockdown of pests or for improved control of other pests.

- Minimum interval between applications: 7 days
- Maximum IMIDACLOPRID 4FL AG allowed per year when making foliar applications: 16.0 fluid ounces/Acre (0.5 lb AI/Acre)



Field Application. See details below for Cuttings/Whips Application.		
Pests Controlled Rate: Fluid ounces per acre		
Aphids, Cottonwood leaf beetle	8.0 - 16.0	
Pest Suppressed		
Phylloxerina popularia 8.0 - 16.0		

Applications: Apply specified dosage in the following method:

- Chemigation through low-pressure drip irrigation.
- For narrow-row, cutting orchards/nurseries used for plant propagation, shank into root-zone followed by adequate irrigation to promote uptake. (Adequate irrigation depends on soil moisture level at application. Under dry conditions, irrigate with 0.25 inches/Acre).

For Cottonwood leaf beetle, protection against damage will occur when application is made early-season, when the beetles first begin feeding. Larger trees may require earlier treatment as a result of slower uptake. For *Phylloxerina*, apply early in the year from break of dormancy through May.

### Restrictions:

- Maximum IMIDACLOPRID 4FL AG allowed at-plant per year: 16.0 fluid ounces/Acre (0.5 lb AI/Acre)
- Do not apply pre-bloom or during bloom or when bees are foraging.

Cutting/Whip Application. See details above for Field Application.		
Death Controlled	Cutting/Whip Soaking Solution fluid ounces	
Pests Controlled	IMIDACLOPRID 4FL AG Needed per 100 gallons	
Cottonwood leaf beetle	6.6 - 13.3 (unhydrated cuttings/whips)	
	13.3 - 20.0 (partially hydrated cuttings/whips)	
Pests Suppressed		
Aphids, Phylloxerina popularis	6.6 - 13.3 (unhydrated cuttings/whips)	
	13.3 - 20.0 (partially hydrated cuttings/whips)	

Applications: Moisture content of cuttings/whips prior to application, the solution concentration, and the length of soaking interval interact to affect the amount of product absorbed into plant material. For a constant soaking interval of 24 hours, drier cuttings/whips absorb a higher quantity of solution and require a lower concentration. Conversely, more hydrated cuttings/whips absorb less solution and require a higher concentration. Soaking of cutting/whips should occur in a covered container in absence of UV light. Not all *Populus* spp. clones/varieties/hybrids have been tested for crop safety. Without specific knowledge about a particular *Populus* spp. clone/variety/hybrid, Albaugh, LLC recommends that small numbers of cuttings/whips of each be treated and evaluated prior to commercial use.

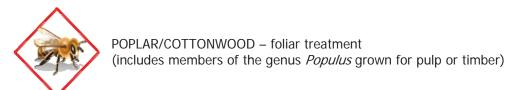
Apply IMIDACLOPRID 4FL AG in one of the following cuttings/whips soaking methods:

- For freshly cut (unhydrated) cuttings/whips, soak plant material in specified solution concentration for 24 hours prior to cold storage. After removal from cold storage, plant as needed.
- For previously hydrated cuttings/whips removed from cold storage, allow plant material to reach room temperature and soak in specified solution concentration for 24 hours prior to planting.

Proper care should be taken in disposal of any residual soaking solution. Solution may be applied to existing trees or other registered crops as long as all product label precautions and restrictions are observed.

### Restrictions

• Maximum IMIDACLOPRID 4FL AG allowed at-plant per year: 16.0 fluid ounces/Acre (0.5 lb AI/Acre)



Pests Controlled	Rate: Fluid ounces per acre
Aphids, Leaf beetles	1.6 - 3.2

Applications: Apply specified rate per acre as a broadcast or directed foliar spray to infested area as pest populations begin to build. Thorough uniform coverage is necessary to achieve optimum control. A spray adjuvant may be used to improve coverage. IMIDACLOPRID 4FL AG may not knockdown established and heavy insect populations. Two applications may be required to achieve control. Scout fields and retreat if needed. IMIDACLOPRID 4FL AG may be tank mixed with other insecticides as specified for knockdown of pests or for improved control of other pests.

### Restrictions:

- Minimum interval between applications: 10 days
- Maximum IMIDACLOPRID 4FL AG allowed per year when making foliar applications: 16.0 fluid ounces/Acre (0.5 lb AI/Acre)
- Do not apply pre-bloom or during bloom or when bees are foraging.

## POULTRY FACILITIES

Pests Controlled	Rate: Fluid ounces per acre
Darkling beetle, Hide beetle	3.2 fl. oz.* (95 mL*)
	Diluted in ½ - 2 Gallons of water per 1,000 ft <sup>2</sup>

Applications: Use IMIDACLOPRID 4FL AG as a surface, spot, or crack and crevice treatment to floors, walls and support beams of poultry facilities. Use inside or within 25 feet of the perimeter of poultry structure to control Darkling Beetles or Hide Beetles.

Determine the area (number of square feet) to be treated. Mix the required amount of IMIDACLOPRID 4FL AG with the specified amount of water and apply as a spray. Fill the sprayer tank with  $^{1}/_{2}$  of the water desired for the treatment. Begin agitating the water and add the required amount of product to the tank. Continue mixing and add the remaining water. Maintain sufficient agitation during product application to ensure a uniform spray. Prepare a fresh spray mixture before each treatment.

Apply between flocks following de-caking/sanitation procedures.

# Band Application:

When darkling beetles are concentrated in certain areas, such as under feed or water lines, or along the perimeter walls, it may not be necessary to treat the entire poultry house, In these situations, certain portions of the house, or "bands", may be treated. *For example,* IMIDACLOPRID 4FL AG to: a 3-foot wide band of litter under all of the feed and/or water lines in the house; a 3-foot wide band of litter adjacent to the side and end walls; and the lower section of the walls, including 1 foot up onto wood surfaces above the concrete foundation. Be sure to measure the actual area to be treated in order to determine the amount of IMIDACLOPRID 4FL AG needed for the application.

# Whole House Application:

When darkling beetle infestation is severe, the entire house may need to be treated. Apply diluted IMIDACLOPRID 4FL AG as a broadcast spray to the litter covering the entire floor area, especially to litter under feed and water lines, as well as to the lower sections of walls, including 1 foot up onto wood surfaces

above the concrete foundation.

In houses with support beams, treat the litter surface around each support post, and 1 foot up each post. Also apply diluted spray to cracks and crevices around wall insulation, where beetles have been seen or can find harborage.

NOTE: When pest exclusion at possible entry points is desired, supplement IMIDACLOPRID 4FL AG insecticide treatments with targeted applications of a pyrethroid insecticides to the building perimeter, foundation, doors and windows, utility entry points, and other places where pests may enter the structure.

## Restrictions:

- Do not apply when birds are present.
- Cover or remove exposed feed and water from the area to be treated.
- Allow treated surfaces to dry before restocking/reintroducing birds into the facility.
- When spraying the perimeter, do not allow this product to contact plants in bloom if bees are foraging the treatment area.
- \* Equivalent to 45.4 grams of imidacloprid a.i./1,000 ft<sup>2</sup> CONVERSION KEY: 128 fl oz = 1 gal, 16 fl oz = 1 pint, 8 pints = 1 gal, 1 fl oz = 29.5 mL

## RESISTANCE MANAGEMENT

Darkling beetles, like all insects, have the ability to develop resistance to insecticides. When a single chemical class is used continuously, this increases the likelihood that resistance to that chemical class will develop. IMIDACLOPRID 4FL AG contains imidacloprid, which belongs to the class of chloronicotinyl insecticides.

Use IMIDACLOPRID 4FL AG in a insecticide rotation program with other classes of insecticides including, but not limited to pyrethroids, organophosphates, and spinosyns, to prevent resistance and preserve the product's effectiveness for darkling beetle control.

- Read and follow ALL label directions when using IMIDACLOPRID 4FL AG or any other insecticide.
- Do not use IMIDACLOPRID 4FL AG or any other insecticide at less than the specified label rate. This exposes the insects to a sub-lethal dose and increases the development of resistance.
- Use Integrated Pest Management (IPM) strategies in addition to insecticide treatments to manage darkling beetle populations.

Contact your local Albaugh, LLC representative or your local Cooperative Extension Service for advice concerning the use of IMIDACLOPRID 4FL AG and appropriate resistance management strategies.

# STORAGE AND DISPOSAL

Do not contaminate water, food, or feed by storage or disposal or cleaning of equipment. Open dumping is prohibited.

PESTICIDE STORAGE: Keep pesticide in original container. Do not put concentrate or dilute into food or drink containers. Store in a cool, dry place. Do not store diluted spray.

PESTICIDE DISPOSAL: Wastes resulting from the use of this product may be disposed of on site or at an approved waste disposal facility.

CONTAINER DISPOSAL: Non-refillable containers (1, 2.5, 30 & 55 gallon): Do not reuse or refill this container. Offer for recycling, if available. Triple rinse or pressure rinse container (or equivalent) promptly after emptying.

(non-refillable  $\leq$ 5 gallons): Triple rinse as follows: Empty the remaining contents into application equipment or a mix tank and drain for 10 seconds after the flow begins to drip. Fill the container  $\frac{1}{2}$  full with water and recap. Shake for 10 seconds. Pour rinsate into application equipment or a mix tank or store rinsate for later use or disposal. Drain for 10 seconds after the flow begins to drip. Repeat this procedure two more times. Then offer for recycling if available or puncture and dispose of in a sanitary landfill or by incineration, or, if allowed by state and local authorities, by burning. If burned, stay out of smoke.

(non-refillable >5 gallons): Triple rinse as follows: Empty the remaining contents into application equipment or a mix tank. Fill the container ¼ full with water. Replace and tighten closures. Tip container on its side and roll it back and forth, ensuring at least one complete revolution, for 30 seconds. Stand the container on its end and tip it back and forth several times. Turn the container over onto its other end and tip it back and forth several times. Empty the rinsate into application equipment or a mix tank or store rinsate for later use or disposal. Repeat this procedure two more times. Then offer for recycling if available or puncture and dispose of in a sanitary landfill or by incineration, or, if allowed by state and local authorities, by burning. If burned, stay out of smoke.

Pressure rinse as follows: Empty the remaining contents into application equipment or a mix tank and continue to drain for 10 seconds after the flow begins to drip. Hold container upside down over application equipment or mix tank or collect rinsate for later use for disposal. Insert pressure rinsing nozzle in the side of the container, and rinse at about 40 PSI for at least 30 seconds. Drain for 10 seconds after the flow begins to drip.

Refillable container ( $\geq$ 250 gallon & bulk): Refill this container with pesticide only. Do not reuse this container for any other purpose. Cleaning the container before final disposal is the responsibility of the person disposing of the container. Cleaning before refilling is the responsibility of the refiller.

To clean the container before final disposal, empty the remaining contents from the container into application equipment or mix tank. Fill the container about 10 percent full with water. Agitate vigorously or recirculate water with the pump for 2 minutes. Pour or pump rinsate into application equipment or rinsate collection system. Repeat this rinsing process two more times. Then offer for recycling if available or puncture and dispose of in a sanitary landfill or by incineration, or, if allowed by state and local authorities, by burning. If burned, stay out of smoke.

# LIMITATION OF WARRANTY AND LIABILITY

Read the entire Directions for Use, Conditions of Warranties and Limitations of Liability before using this product. If terms are not acceptable, return the unopened product container at once.

By using this product, user or buyer accepts the following Conditions, Disclaimer of Warranties and Limitations of Liability.

CONDITIONS: The directions for use of this product are believed to be adequate and must be followed carefully. However, it is impossible to eliminate all risks associated with the use of this product. Crop injury, ineffectiveness or other unintended

consequences may result because of such factors as weather conditions, presence of other materials, or the manner of use or application, all of which are beyond the control of Albaugh, LLC All such risks shall be assumed by the user or buyer.

DISCLAIMER OF WARRANTIES: To the extent consistent with applicable law, Albaugh, LLC make no other warranties, express or implied, of merchantability or of fitness for a particular purpose or otherwise, that extend beyond the statements made on this label. No agent of Albaugh, LLC is authorized to make any warranties beyond those contained herein or to modify the warranties contained herein. To the extent consistent with applicable law, Albaugh, LLC disclaims any liability whatsoever for special, incidental or consequential damages resulting from the use or handling of this product.

LIMITATIONS OF LIABILITY: To the extent consistent with applicable law, the exclusive remedy of the user or buyer for any and all losses, injuries or damages resulting from the use or handling of this product, whether in contract, warranty, tort, negligence, strict liability or otherwise, shall not exceed the purchase price paid or at Albaugh, LLC's election, the replacement of product.