YHJJ 34704-69

Jule 1041C



## UNITED STATES ENVIRONMENTAL PROTECTION AGENCY WASHINGTON, D.C. 20460

MAR 1 4 1994

OFFICE OF PREVENTION, PESTICIDES AND TOXIC SUBSTANCES

J. Allen Dunlap III WILLIAM M. MAHLBURG AGENT FOR: PLATTE CHEMICAL CO., INC. \_\_\_\_\_- BOX 667 GREELEY, CO 80632

## Subject: Label Amendment Submission of 10/07/93 in Response to PR Notice 93-7 EPA Reg. No. 34704-69 CLEAN CROP ATRAZINE 4L HERBICIDE

Dear Registrant:

The labeling cited above and submitted in connection with registration under the Federal Insecticide, Fungicide, and Rodenticide Act (FIFRA), as amended, is accepted subject to the comments reflected on the enclosed sheet. A copy of your proposed labeling stamped "ACCEPTED WITH COMMENTS" is enclosed.

## WHAT THIS ACCEPTANCE MEANS:

Based on your certification, the Agency has accepted the labeling changes that are necessary to comply with the Worker Protection Standard (WPS) labeling requirements of 40 CFR part 156, subpart K, described in PR Notices 93-7 and 93-11. Any other labeling changes submitted in connection with this amendment application but not directly related to compliance with the WPS have not been reviewed or accepted by the Agency. If you wish to make such changes, you must submit a separate amendment application proposing them. If your product is currently suspended, the acceptance of this labeling amendment does not affect the suspension in any way.

## WHAT YOU NEED TO DO NEXT:

By the next label printing make all the specified changes to your labeling. Send to EPA one (1) copy of the final printed labeling:

BEFORE selling or distributing any product bearing the final printed labeling
 AND

■ WITHIN one year from date of this acceptance.



Recycled/Recyclebie Printed with Soy/Canola ink on paper that contains at least 50% recycled floer Page 2

Submit the final printed labeling via the U.S. Postal Service to:

Document Processing Desk (FIN-I ABEL) Office of Pesticide Programs (7505C) U.S. Environmental Protection Agency 401 M Street, SW Washington, D.C. 20460-0001

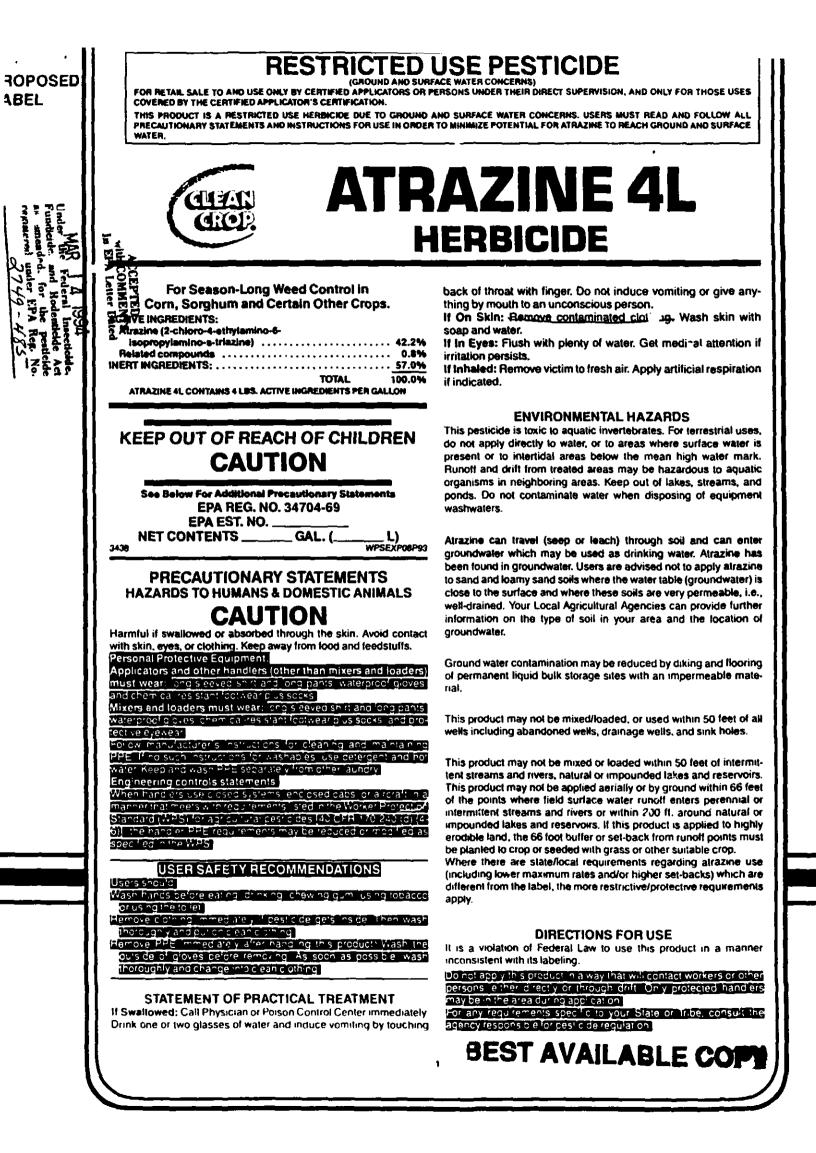
Hand or courier deliveries of final printed labeling may be made to:

Document Processing Desk (FIN-LABEL) Office of Pesticide Programs Room 266A, Crystal Mall 2 1921 Jefferson Davis Highway Arlington, VA 22202


Sincerely, Jim Tompkins, Deputy Chief **Registration Support Branch** Registration Division (7505W)

20+10

Attachment



## EPA REG. NO. 34704-69



NON-AGRICULTURAL USE REQUIREMENTS

The requirements in this box apply to uses of this product that are NOT within the scope of the Worker Protection Standard (or agricultural pesticides (40 CFR Part 170). The WPS applies when this product is used to produce agricultural plants of farms forests indirecties or greenhouses.

Do not enter treated area until setays have dried.

## STORAGE AND DISPOSAL

PROHIBITIONS: Do not contaminate water, food, or feed by storage or disposal. Do not store under conditions which might adversely affect the container or its ability to function property. STORAGE: Do not store below temperature of 0°F. If frozen, warm to 40°F. and reconstitute before using by rolling or shaking the container. Store in safe manner. Store in original container only. Keep container tightly closed when not in use. Reduce stacking height where local conditions can effect package strength Personnel should use clothing and equipment consistent with good pesticide handling.

PESTICIDE DISPOSAL: Wastes resulting from the use of this product may be disposed of on site or at an approved waste disposal facility.

CONTAINER DISPOSAL: Plastic: Triple rinse (or equivalent). Then offer for recycling or reconditioning, or puncture and dispose of in a sanitary landfill, or incineration, or, if allowed by state and local authorities, by burning. If burned, stay out of smoke. Metal: Triple rinse (or equivalent). Then offer for recycling or reconditioning, or puncture and dispose of in a sanitary landfill, or by other procedures approved by state and local authorities.

#### GENERAL INFORMATION

ATRAZINE 4L herbicide controls\* many annual broadleal and grass weeds in the crops included on this label. ATRAZINE 4L may be applied before or after weeds emerge.

\*Important Note: Following many years of continuous use of this product and chemically related products, biotypes of some of the weeds listed on this label have been reported which cannot be effectively controlled by this and related herbicides. These weeds may include lambsquarters, pigweed, black nightshade, kocha, and others. Where this is known or suspected, we recommend the use of this product in combination with other registered herbicides which are not triazines. Consult your State Agricultural Extension Service about specific weed resistance to atrazine in your area and weed control recommendations. Within the specific crop directions on this label, certain weeds are indicated for suppression only. Weed suppression is a visual reduction in weed competition (reduced population and/or vigor) as compared to an untreated area. Degree of suppression will vary with rate used, size of weeds, and environmental conditions following treatment.

In each case where a range of rates is given, the lower rate should

rate should be used on heavy soils high in organic matter.

Since ATRAZINE 4L acts mainly through root absorption, its effectiveness depends on rainfall or irrigation to move it into the root zone. Should weeds develop, a shallow cultivation or rotary horing will generally result in better weed control.

Care should be taken to avoid using ATRAZINE 4L where adjacent desirable trees, shrubs, or plants might be injured.

Note: Plate Chemical Co. does not recommend the use of ATRA-ZINE 4L in combination with other herbicides or oils except as specifically described on this label or other literature distributed by Platte Chemical Co.

### **APPLICATION PROCEDURES**

## **Ground Application**

For the most uniform distribution of broadcast applications use 80° flat fan type nozzles. For band applications, use flat fan even spray nozzles. Screens and strainers should be no finer than 50 mesh. Use a pump with capacity to (1) provide sufficient hydraulic agitation during mixing and application to keep the material in suspension and (2) maintain 35-40 psi operating pressure. Use a minimum of 5 gallons of water per acre for preplant incorporated, pre-emergence and post (without oil or surfactant) applications. Use a minimum of 10 gallons of water per acre for alt postemergence applications combined with oil or surfactant.

For band applications, calculate the amount to be applied per acre as follows.

Band width in inches Row width in inches	x	Rate/A lor broadcast treatment	-	Amount needed for band treatment
		treatment		CLARACE HALFE

#### **Aerial Application**

For preplant and pre-emergence broadcast treatments, apply at a 1:1 ratio of ATRAZINE 4L to water (example: recommendation calls for 1 quart of product and is mixed with 1 quart of water) to be applied per acre. For postemergence treatments, on corn and sorghum, apply the recommended rate of ATRAZINE 4L or ATRAZINE 4L plus oil in a minimum of 2 gallons of water per acre. Avoid applications under conditions where uniform coverage cannot be obtained or where excessive drift may occur.

## Avoid application directly to animals. Flagmen or loaders should avoid inhalation of spray mist.

With fixed-wing aircraft or helicopter application, an exactly even swath deposition cannot be achieved, and consequently crop injury or pesticide nonperformance may result wholly or in part. Do not apply by air during periods of thermal inversion.

Chemigation: Do not apply this product through any type of irrigation system.

#### **ATRAZINE 4L in water application**

ATRAZINE 4L, a liquelied formulation, should be mixed with water and applied as a spray. Pour ATRAZINE 4L into the tank during or after filling. Hydraulic (jet) or mechanical agitation is recommended during mixing and application to keep the materials in suspension. All return lines to the tank must discharge below liquid level and agitation should not be so violent as to cause air bubbles to form in the liquid. Wash sprayer thoroughly after use.

#### ATRAZINE 4L in liquid fertilizer applications

Nitrogen solutions or complete liquid fertilizers may replace all or part of the water as a carrier for pre-emergence and preplant applications of ATRAZINE 4L on corn or sorghum. Mixing should be accomplished as described under water applications. Do not apply after corn or sorghum has emerged as there is danger of liquefied fertilizers causing crop injury.

IMPORTANT — Check the compatability of this product with liquid fertilizers and/or nitrogen solutions before use. Prepare the proposed mixture on a small scale and evaluate its suitability for spraying before mixing a large quantity.

#### Application in water plus emulsifiable oil or oil concentrate

Adding emulsifiable oil or oil concentrate to postemergence waterbased sprays may improve weed control in corn and sorghum. However, under certain conditions, use of either emulsifiable oil or cil concentrate may seriously damage corn or sorghum. To minmize this possibility, follow directions, procedures, and precautions below. Use a crop oil designed for use with this product containing 1-2% suitable emulsifier, or a suitable crop oil concentrate designed for use with this product and containing not more than 20% emulsitier or surfactant blend. Several oils and crop oil concentrates of these types are on the market. Emulsifiable oil and oil concentrate contaminated with water or other materials can cause compatibility problems and/or crop injury.

# BEST AVAILABLE COPY

## ATRAZINE 4L HERBICIDE EPA REG. NO. 34704-69

Precautions for Application of ATRAZINE 4L plus Emulsifiable Oil or Oil Concentrate in Water to Corn and Sorghum

 Do not use oil in ATRAZINE 4L sprays when crop is under stress from prolonged cold, wet weather, poor fertility or other factors or when crop is wet and succulent from recent rainfall as crop injury may occur.

2) Do not use oil in ATRAZINE 4L sprays when treating inbred lines or any breeding stock as injury may occur.

 Adding other insecticides, herbicides, liquid fertilizers or other materials is not recommended because they may cause compatibility problems or crop injury.

4) Store and handle emulsifiable oil carefully. Oil contaminated with even a small amount of water may not emulsily property when added to the tank.

5) Do not make more than one application of ATRAZINE 4L and emulsifiable oil in water per season.

Mixing procedures - all uses: (1) Be sure sprayer is clean and not contaminated with other products like 2,4-D or other materials, as crop injury may result. (2) Fill tank 1/2 to 2/3 full with clean water. (3) Start agitation. (4) Pour product directly from container into tank. (5) Add emulsifiable oil, or oil concentrate, or a tank mix herbicide. (6) Finish filling tank with water, nitrogen solution, or liquid fertilizer. (7) Empty tank as completely as possible before refilling to prevent buildup of oil or emulsifiable concentrate residue in tank. Maintain agitation to avoid separation of other materials from water, nitrogen solution, or liquid fertilizer remaining in tank. (8) If an oil or oil concentrate film starts to build up in tank. (8) If an oil or oil strong detergent solution or solvent. (9) Clean sprayer thoroughly immediately after use by flushing system with water containing a detergent. (10) For liquid nitrogen or liquid fertilizer, use suction screens of 16-mesh or coarser.

#### **ROTATIONAL CROP RESTRICTIONS FOR ALL USES**

 Land treated with ATRAZINE 4L should not be planted to any crop except corn or sorghum until the following year or injury may occur.
 If ATRAZINE 4L is applied after June 10, do not rotate with crops other than corn or sorghum the next year or injury may occur.

3) In the High Plains and Intermountain areas of the West where rainfall is sparse and erratic or where irrigation is required, use ATRAZINE 4L only when corn or sorghum is to follow corn or sorghum, or a crop of untreated sorghum or corn is to precede other rotational crops.

4) In Western Minnesola and Eastern parts of the Dakotas, Nebraska, and Kansas, corn or sorghum treated with ATRAZINE 4L should not be followed with soybeans if the broadcast rate applied was more than 4 pts, per acre (or comparable rate in a band) or injury may occur.

5) Injury may occur to soybeans planted in North Central lowa and South Central Minnesola the year following an ATRAZINE 4L application on Harps, Canisleo, Stroden or other soils having calcareous surface layer.

6) Do not plant sugar beets, tobacco, vegetables, (including dry beans), spring-seeded small grains or small-seeded legumes and grasses the year following ATRAZINE 4L application or injury may occur.

#### WEEDS CONTROLLED OR SUPPRESSED BY ATRAZINE 4L ALONE IN CORN AND SORGHUM

Preplant, Preemergence or Postemergence at 4 Pints Per Acre (See CORN and SORGHUM sections of label):

Grass weeds: Barnyard grass (watergrass)\*\*

Giant foxtail\* Green Foxtail\*\* Large (hairy) crabgrass\* Wild oats Witchgrass (Panicum capillare)\*\* Yellow foxtail\*

Broadleaf Weeds: Cocklebur\*

Kochia" Lambsquarters" Morninggtory (annual) Mustard Nightshade" Pigweed" Purslane Ragweed Velveleal (buttonweed)"" Note: For best control of Cocklebur and Velvetleaf, do not apply less than the recommended 4 pints per acre.

Postemergence With Emulsitiable Oil or Oil Concentrate in Water at 2<sup>2</sup>/<sub>5</sub> Pints Per Acre

Broadleaf Weeds: Cocklebur\*

а.	
	Lambsquarters*
	Morningglory (annual)
	Mustard
	Pigweed*
	Ragweed
	Smartweed
	Wild Buckwheat

\* Maximum rate limitations and local resistance may result in suppression only or lack of control. Refer to IMPORTANT NOTE within GENERAL INFORMATION section of this label.

\*\* Suppression or partial control only on medium and line lextured soils.

#### MAXIMUM RATES PRIOR TO CORN OR SORGHUM EMERGENCE

For soil applications prior to crop emergence (including early preplant, preplant incorporated, preplant surface, at planting or preemergence) the following maximum rates apply to the total of all atrazine treatments:

Soll Erodibility Classification*	Plant Residue Amount	Maximum Rate Per Acre
Highly erodible	30% or more (conservation tillage program)	2 lbs. active ingredient
	Less than 30% (conventional tillage program)	1.6 lbs. active ingredient
Not highly eradible	No limit	2 lbs. active ingredient

\*As defined by the Soil Conservation Service

#### MAXIMUM RATES AFTER CORN OR SORGHUM EMERGENCE

For postemergence applications, the following maximum rates apply to the total of all atrazine treatments:

Previous Soil Application Of Atrazine To Crop	Total Maximum Rate Per Acre Per Calendar Year
No	2 lbs. active ingredient postemer- gence
Yes	2.5 lbs. active ingredient combined from soil and postemergence appli- cations.

ATRAZINE 4L contains 0.5 lb. active ingredient per pint-

#### CORN

ATRAZINE 4L may be applied either before planting, at planting or after planting at the rate indicated in Table 1.

For preplant and preemergence applications, nitrogen solutions or complete liquid tertilizers may replace all or part of the water as a carrier of ATRAZINE 4L. Do not apply after corn has emerged as there is danger of liquid fertilizer causing crop injury.

PREPLANT: Broadcast in the spring after plowing at the rate indicated in Table 1A.

Apply before, during or after final seedbed preparation. If soil is tilled or worked after application, avoid deep incorporation of ATRA-ZINE 4L. Best results have been obtained when ATRAZINE 4L is applied within two weeks prior to planting.

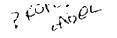
PREEMERGENCE: Apply during or shortly after planting prior to weed emergence at the rate indicated in Table 1A.

**POSTEMERGENCE:** Apply before weeds exceed 11/2 inches in height and before corn is over 12 inches tall, at the rate indicated in Table 18. When using nitrogen solutions, direct the spray to avoid corn foliage injury. Maintain agitation in spray tank during application.

3

BEST AVAILABLE COPY





## ATRAZINE 4L HERBICIDE

#### EPA REG. NO. 34704-69

TABLE 1

A. FOR ALL SOIL APPLICATIONS PRIOR TO CORN EMERGENCE (including early preplant, preplant incorporated, preplant surface, at

planting or preemergence)

Soil Erodibility Classification*	Plant Residue Amount	Maximum Rate Per Acre <sup>1</sup>
Highly erodible	30% or more (con- servation tillage program)	4 Pints
	Less than 30% (conventional till- age program)	31/s Pints
Not highly erodible	No limit	4 Pints

\*As defined by the Soil Conservation Service

#### **B** FOR CORN POSTEMERGENCE APPLICATION

Previous Soil Application O! Atrazine To Crop	Total Maximum Rate Per Acre Per Calendar Year
No	4 Pints postemergence
Yes	5 Pints combined from soil and postemergence applica- tions

Postemergence applications to corn must be made before corn exceeds 12 inches in height.

For Preplant or Preemergence Applications in Western KS, Western NE, Eastern CO, Eastern WY, NM, West TX and the Pan Handle of OK. On sands, loamy sands, sandy loams, mild to strongly alkaline soils and all recently leveled soils, apply 22/s pts. per acre for broadleaf weed control. Broadleaf weeds such as pigweed, lambsquarters, nightshade, purslane and kochia will be controlled. On other soil types in the areas above, make applications at the rate shown in Table 1 for broadleaf and grass control.

Postemergence with emulsifiable oil or oil concentrate in water. IMPORTANT: Be sure to read precautions under "Application in water plus emulsifiable oil or oil concentrate."

BROADLEAF AND GRASS CONTROL: Broadcast 4 pts. per acre after weed emergence, but before weeds reach 11/2 inches in height and before corn is over 12 inches tall. Add emulsifiable oil at rate of 1 gal, per acre for ground applications and 1/2 gal, per acre for aerial applications. Add oil concentrate at rate of 1 gt. per acre for ground applications.

BROADLEAF CONTROL: Broadcast 22/5 pts. per acre for control of broadleaf weeds, such as annual morningglory, cocklebur, lambsquarters, mustard, pigweed, ragweed, smartweed, and wild buckwheet. Add emulsitiable oil at rate of 1 gal, per acre for ground applications and 1/2 gal per acre for aerial applications. Add oil concentrate at rate of 1 qt, per acre for ground applications. Apply before pigweed and tambsquarters reach 6 inches in height, before all other weeds reach 4 inches in height and before corn is over 12 inches tall. A cultivation may be necessary if all weeds are not controlled or if weeds regrow.

#### TANK MIXTURES WITH ATRAZINE 4L IN CORN ATRAZINE 4L + Paraguat

For control of existing vegetation and residual control where corn will be planted directly into cover crop, established sod or in previous crop residues - Broadcast 4 pts. ATRAZINE 4L and recommended label rate of Paraquat per acre in 20 to 60 gallons of water per acre. Following the Paraquat label, add recommended rate of nonionic surfactant per 100 gallons of diluted spray. Add ATRAZINE 4L to spray tank first and thoroughly mix with water. Add the Paraquat and surfactant last.

Refer to the Paragual label for further directions, limitations and cautions.

#### ATRAZINE 4L + Alachior

Use a tank mixture of ATRAZINE 4L + alachler for the control of most annual broadleaf and grass weeds in corn (field and silage corn only) such as annual morningglory, barnyardgrass, black nightshade, brachiaria, buttonweed (velvetleaf), carpetweed, cocklebur, crabgrass, fall panicum, Florida pusley, giant foxfail, green loxtail, yellow foxtail, goosegrass, lambsquarter, pigweed, pursiane. mustard, common ragweed, smartweed and witchgrass.

Applications may be made preplant, within 7 days of planting; preemergence, or post-emergence, until weeds reach the two leaf stage and the corn is no more than 5 inches tall.

Refer to the alachlor label for application rates and directions. Applicable limitations and precautions on this and the alachior label must also be followed.

#### ATRAZINE 4L + Alachior + Paraguat or Glyphosate For Minimum-Tillage or No-Tillage Systems

For control of many emerged annual weeds, suppression of many emerged perennial weeds, and preemergence control of many annual grasses and weeds in areas where corn will be planted directly into a cover crop, established sod or in previous crop residues. Regrowth from perennial weeds will not be controlled. Do not apply try air.

Make application immediately before, during, or after planting, but before crop emergence. Refer to the alachlor label for application rates and directions. All applicable directions, limitations, and precautions on this and the alachior and paraguat or glyphosate labels must be followed.

#### ATRAZINE 4L + Propechior

Use a tank mixture of ATRAZINE 4L + propachlor for control of most annual broadleaf and grass weeds in corn (field, hybrid seed, silage and sweet corn only), such as annual morningglory, annual ryegrass, barn-yardgrass (watergrass), buttonweed (velvetleaf), carpetweed, cocklebur, crabgrass, fall panicum, Florida pusley, giant foxtail, green foxtail, yetlow foxtail, goosegrass, groundsel, jimsonweed, lambsquarters, mustard, nightshade, pigweed, purslane, ragweed, smartweed and sunflower. Broadcast 21/10 to 31/s pts. of ATRAZINE 4L plus recommended rate of propachior per acre on the soil surface any time from immediately after planting until broadleaf and grasses reach the two-leaf stage. Use the lower rates of ATRA-ZINE 4L and propachlor on light-textured soils low in organic matter. Use the higher rates on heavy-textured soils high in organic matter. A minimum of 24/s pts. per acre of ATRAZINE 4L in the tank mixture will give better control of annual morningglory, buttonweed (velvetleaf), cocklebur and sunflower.

Apply in a minimum of 20 gallons of water per acre. Non-pressure fluid fertilizer may replace all or part of the water used as a carrier for applications applied to the soil surface before crop and weeds emerge. Add the ATRAZINE 4L to the spray tank first and thoroughly mix with water.

Refer to propachlor label for further directions, limitations and cautions.

ATRAZINE 4L + Dual\* (Metolachior) 8E or ATRAZINE 4L + Dual\* (Metolachior) 8E + Simazine

#### PREPLANT/PREEMERGENCE

Use a tank mixture of ATRAZINE 4L + Metolachlor 8E or ATRA-ZINE 4L + Metolachior 8E + simazine as a preplant surface, preplant incorporated or pre-emergence application for the control of barnyardgrass, crabgrass, crowlootgrass, fall panicum, foxtail millet, giant foxtail, goosøgrass, green foxtail, prairie cupgrass, red rice, signalgrass (Brachiaria), southwestern cupgrass, witchgrass, yellow foxtail, yellow nutsedge, black nightshade, carpetweed, Florida pusley, galinsoga, pigweed, browntop panicum, cocklebur, common purslane, hairy nightshade, lambsquarters, morningglory, ragweed, smartweed, and velvetleaf in corn.

To apply, refer to the tank mix directions appearing on the Metolachfor 8E label. Note, where directions specify AAtrex\* 4L, substitute CLEAN CROP ATRAZINE 4L. All applicable directions, limitations, and precautions on this and the Metolachlor 8E and simazine labels must be followed.

#### POSTEMERGENCE

Use a tank mixture of ATRAZINE 4L plus Metolachior 8E as a postemergence application for the control of barnyardgrass. crabgrass, crowfootgrass, fall panicum, foxtail (giant, green and yellow), jimsonweed, mustard, pigweed, prickly sida, purslane, ragweed, smartweed, and velvetleaf and for partial control of cocklebur, morning-glory, and yellow nutsedge. To apply, follow the tank mix directions appearing on the Metolachlor 8E label. Note, where directions specify AAtrex 4L, substitute CLEAN CROP ATRAZINE 4L. All applicable directions, limitations, and precautions on the Metolachlor 8E label must be followed.

ATRAZINE 4L + Dual (Metolachior) BE + Paraquat or ATRA-ZINE 4L + Dual (Metolachior) BE + Glyphosate or ATRAZINE 4L + Dual (Metolachlor) 6E + Simazine + Paraguat or ATRA-ZINE 4L + Dual (Metotachior) 8E + Simazine + Glyphosate. For Minimum-Tillage or No-Tillage Systems



## ATRAZINE 4L HERBICIDE EPA REG, NO. 34704-69

Use a tank mixture of ATRAZINE 4L + Metolachlor 8E with paraquat or glyphosate, or ATRAZINE 4L + Metolachlor 8E + simazine with paraquat or glyphosate in minimum-tillage or no-tillage systems where corn is planted directly into a cover crop, stale seedbed, established sod, or previous crop residues.

The paraquat tank mixtures will control most emerged annual weeds and suppress many perennial weeds, in addition to controlling most pre-emergence annual broadleaf weeds and grasses. The glyphosate tank mixtures will control emerged annual and perennial weeds, in addition to controlling most pre-emergence annual broadleaf weeds and grasses.

Make application before, during, or after planting but before the corn emerges. To apply, follow the tank mix directions appearing on the Metolachlor 8E label. Note, where directions specify AAtrex 4L, substitute CLEAN CROP ATRAZINE 4L. All application directions, limitations, and precautions on this and the Dual 8E, simazine, paraquat and glyphosate labels must be followed.

ATRAZINE 4L + Simezine 80W or Simazine 4L or Simazine 90DF

Use a tank mixture of ATRAZINE 4L + simazine for the control of crabgrass, fall panicum and carpetweed, in addition to the control of the weeds listed for ATRAZINE 4L alone.

Make broadcast application of tank mix before planting, at planting, or after planting, but prior to emergence of corn and weeds. Apply at the rates shown in the table below. Cultivate shallowly if weeds develop.

PREPLANT SURFACE-APPLIED: Use on medium- and finetextured soils in minimum-tillage or no-tillage systems only in CO, IL, IN, IA, KS, KY, MN, MO, MT, NE, ND, SD, WI, and WY. Apply 2/s the recommended rate of ATRAZINE 4L and simazine shown in Table 2 for the soil texture as split treatment 30-45 days before planting. Apply the remainder at planting. Applications made less than 30 days before planting may be made as either a split or single treatment. On coarse-textured soils, do not apply more than two weeks before planting.

If weeds are present at time of treatment, apply in a tank mix combination with a contact herbicide (for example, paraquat or glyphosate). All applicable directions, precautions and limitations on the contact herbicides' label must be followed.

Note: To the extent possible do not move treated soil out of the row or move untreated soil to the surface during planting, or weed control will be diminished.

PREPLANT INCORPORATED: Make soil application and incorporate in the spring before, during, or after final seedbed preparation. Avoid deep incorporation. For best results, apply within two weeks before planting.

PREEMERGENCE: Apply during or shortly after planting, but prior to crop and weeds emergence.

All applicable directions, precautions, and limitations on this and the simazine label must be followed.

TABLE 2
Tank Mixtures With Simazine on Corn
BOOADCAST DATE DED ACDE

	DRONDGAST HATE FER AGRE						
	1:1 B	allo*			1:2 A	Klo**	
Atrazone 4L	Simazine 80W	Simarine 900F	Simazine 4L	Alrazine 4L	Simanie BOW	Simazine 90DF	Simazine 4L
SOIL TEX	TURE:						

Sand, loamy sand, sandy loam

2 pts 11/s lbs 11/s lbs 2 pts 11/s pts 12/s lbs 11/z lbs 22/s pts Loarn, silt loarn, silt, clay loarn, sendy clay loarn, silty clay loarn, sendy clay, or silty clay with low organic matter:

27/5 pts 11/2 lbs 11/2 lbs 22/5 pts 11/5 pts 2.0 lbs 11/5 31/5 pts Loam, silt loam silt clay loam, sandy clay loam, silty clay loam, sandy clay, or silty clay with medium to high organic matter, and clay (including dark prairie soils of the corn bett)

3 pts 11/5 lbs 11/5 lbs 3 pts 11/1+ pts 21/5 lbs 21/6 lbs 31/5 pts "For control of most weeds

\*\* For control of expected heavy infestations of crabyrass and fail panicum

ATRAZINE 4L + Simazine 80W, Simazine 4L, or Simazine 90DF with Glyphosate

Use a tank mixture of ATRAZINE 4L + simazine + glyphosate for control of certain broadleat weeds and grasses where corn will be planted directly into a cover crop, established sod, or in previous crop residues Refer to glyphosate label for rates and tank mix directions. All applicable directions, limitations, and precautions on

this, the simazine, and the glyphosate label must be followed.

ATRAZINE 4L + Simazine 80W, Simazine 4L, or Simazine 90DF with Paraquat

Use a tank mixture of ATRAZINE 4L + simazine + paraquat to control most emerged weeds and for residual weed control where corn will be planted directly into a cover crop, established sod or in previous crop residues. Add ATRAZINE 4L and simazine to water in spray tank. Agitate until thoroughly mixed. Next add paraquat and a nonionic surfactant, such as X-77\*, LOVELAND ACTIVATOR 90, or similar nonionic surfactant approved for agricultural use.

Continue agitation during application. Apply 2 to 4 pts. of ATRAZINE 4L plus 11/4 to 21/2 lbs, simazine 80 (or 2 to 4 pts. simazine 4L, or 11/10 to 21/5 lbs, simazine 90DF) plus 1 to 2 pts. paraquat in 20 to 60 gals, of water per sprayed acre. Make broadcast application before, during, or after planting, but before emergence of corn. Add 1/2 pt. of a nonionic surfactant per 100 gallons of spray mixture. Use the higher rate of paraquat if existing weeds are 4 to 6 inches tall. Weeds taller than 6 inches will not be controlled.

All applicable directions, limitations, and precautions on this, the simazine and the paraquat labels must be followed.

PRECAUTIONS FOR ALL APPLICATIONS TO CORN 1) Do not apply more than 4 to 5 pls. ATRAZINE 4L to corn in any one year. (See MAXIMUM RATES section of label.)

 Following harvest of a treated crop, plow (moldboard or disk-plow) and thoroughly till the soil in the fall or spring to minimize possible injury to rotational spring-seeded crops, regardless of the rate used.
 Do not graze treated area or feed treated forage to livestock for 21 days following application.

4) For postemergence applications plus emulsifiable oil, see additional precautions under that section of this label.

#### SORGHUM AND SORGHUM-SUDAN HYBRIDS (GRAIN AND FORAGE TYPES):

ATRAZINE 4L may be applied either before planting, at planting or after planting as indicated below.

Use only on medium and fine textured soils having a minimum of 1% organic matter, except as separately recommended for furrowirrigated bedded sorghum grown in Arizona and California. Postemergence applications to sorghum must be made before sorghum exceeds 12 inches in height.

#### Preplant (Broadleaf and Grass Control):

Broadcast in the spring after plowing at the rate indicated in Table 3. Application may be made before, during or after final seedbed preparation. If soil is tilled or worked after application, avoid deep incorporation of ATRAZINE 4L. Best results have been obtained when ATRAZINE 4L is applied within two weeks prior to planting. **Pre-emergence (Broadleaf and Grass Control):** 

Apply during or shortly after planting, but prior to weed or crop emergence at the rate indicated in Table 3.

#### TABLE 3

#### FOR ALL SOIL APPLICATIONS PRIOR TO SORGHUM EMER-GENCE

(including early preplant, preplant incorporated, preplant surface, at planting or preemergence)

Soil Erodibility Classification*	Plant Residue Amount	Maximum Rate Per Acre <sup>1</sup>
Highly erochole	30% or more (con- servation tillage program)	4 Pints
	Less than 30% (conventional tillage program)	31/s Pin <b>is</b>
Not highly erocible	No limit	4 Pints

#### \*As defined by the Soil Conservation Service

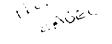
'ATRAZINE 4L should not be applied preplant to sorghum grown in NM, OK, TX, Western KS, Eastern CO, AR, LA, TN, MS, AL, GA, FL, SC, and NC, or pre-emergence to sorghum grown in NM, TX, OK, Western KS, Eastern CO, except in Northeastern OK and the Texas Guil Coast.

In case of planting failures, sorghum can be replanted into soil previously treated with ATRAZINE 4L. Do not make a second broadcast application or injury may occur. If ATRAZINE 4L is applied in a band and sorghum is replanted in the untreated row middles, ATRAZINE 4L may be applied in a band to the second planting provided the maximum application rate of 2.5 lbs, a ../A atrazine per calendar year is not exceeded.

Pre-emergence Broadleaf Weed Control in Furrow Irrigated Bedded Sorghum (Arizona and California only):

For pre-emergence control of broadleal weeds such as ground

BEST AVAILABLE COPY



### ATRAZINE 4L HERBICIDE EPA REG. NO. 34704-69

cherry, lambsquarters, morningglory, mustard, pigweed and purstane, broadcast 13/s to 23/s pts. per acre. Use the lower rate on coarse-textured soils and soils low in organic matter and use the high rate on fine-textured soils and soils high in organic matter. Make application after bed preparation, during or after planting, but before sorghum and weeds have emerged and before the first furrow irrigation. Several regular irrigations should follow the application, making sure that all soil is thoroughly wet.

#### Precautions for Pre-emergence Applications for ATRAZINE 4L to Furrow Irrigated Beeded Sorghum Grown in Arizona and California:

To avoid possible sorghum injury, do not use on sand or loamy sand soils or on sorghum planted in the furrow. Additionally, applications made to sorghum growing on alkali soils or where cuts, fills or erosions have exposed calcareous or alkali subsoils, may result in crop injury. In case of crop failure, do not replant sorghum for eight months following application. Corn may be planted immediately.

#### Postemergence Broadleaf and Grass Weed Control:

Apply before weeds exceed 11/2 inches in height at the rate indicated in Table 4. Sorghum should be completely emerged. Applications may be made up to crop height of 12 inches.

TABLE 4 FOR SORGHUM POSTEMERGENCE APPLICATION

Previous Soil Application Of Atrazine To Crop	Total Maximum Rate Per Acre Per Calendar Year
No	4 Pints postemergence
Yes	5 Pints combined from soil and postemergence applications

#### Postemergence Broadleaf Weed Control with ATRAZINE 4L plus Emulsifiable ON in Water:

Broadcast 2<sup>2</sup>/s pls. per acre for control of broadleaf weeds such as annual morningglory, cocklebur, lambsquarters, mustard, pigweed, ragweed, smartwaed and wild buckwheat. Application should be mada before pigweed and lambsquarters reach six inches in height, before all other weeds reach four inches in height and before sorghum exceeds 12 inches tall. In TX, NM, OK, Western KS, CO and the desert regions of CA and AZ, apply when sorghum is about 6-10 inches in height, but before it exceeds 12 inches tall. In all other areas, apply after sorghum reaches the three-leaf stage and before sorghum exceeds 12 inches tall. Add emulsitiable oil at the rate of 1 gallon per acre for ground applications and 1/2 gallon per acre for aerial applications. A cultivation may be necessary if all weeds are not controlled or if regrowth of weeds occur.

IMPORTANT: Be sure to read precautions under "Application in water plus emulsifiable oil or oil concentrate."

#### Postemergence Broadleaf Weed Control with ATRAZINE 4L plus Suifactant in OK, NM, TX, Western KS, CO and Desert regions of AZ and CA only:

Broadcast 2<sup>2</sup>/<sub>5</sub> pts. of ATRAZINE 4L plus <sup>3</sup>/<sub>4</sub> to 1<sup>1</sup>/<sub>2</sub> pts. of surfactant per acre when sorghum is 6 to 12 inches in height, but before weeds reach 1<sup>1</sup>/<sub>2</sub> inches in height. Apply only on sandy loam and finer textured soils.

#### TANK MIXTURES WITH ATRAZINE 4L IN SORGHUM

ATRAZINE 4L + Dual (Metolachior) 8E (for use only on seed treated with Concep<sup>+</sup>)

Use a tank mixture of ATRAZINE 4L + Metolachlor BE for control of most annual broadleat weeds and grasses. For use only when the sorghum seed has been properly treated by the seed company with Concep. Refer to the Metolachlor 8E label for directions, precautions, and limitations.

#### PRECAUTIONS FOR ALL APPLICATIONS TO SORGHUM

 Heavy rains immediately following application tend to result in excessive concentrations of herbicide in seed furrow, resulting in possible crop injury. Applications to furrow-planted sorghum should not be made until furrows are leveled (plow-in). Deep planter marks or seed furrows should also be leveled before application.  Application made to sorghum growing under stress caused by minor element deficiency or to sorghum growing on highly calcareous soils may result in crop injury.

3) Do not graze or feed forage from treated areas for 21 days following application.

4) Following harvest of a treated crop, plow (moldboard or disk-plow) and thoroughly till the soil in the fall or spring to minimize possible injury to rotational spring-seeded crops, regardless of rate used.

5) For applications to furrow-irrigated bedded sorghum in Arizona and California and for postemergence applications plus emulsiliable oil, see additional precautions under these sections of this label.

6) Do not apply more than 4 to 5 pints of this product per acre per calendar year (See MAXIMUM RATES section of label).

7) For all soil applications prior to crop emergence (except for preemergence use on bedded sorghum in AZ and CA), do not apply to coarse-textured soils, i.e., sand, loamy sand, sandy loam, or to medium and fine-textured soils having less than 1% organic matter, or injury may occur.

8) For postemergence applications, do not apply to sand or loamy sand, or injury may occur.

#### SORGHUM POSTEMERGENCE WINTER WEED CONTROL IN TEXAS

For use on fall bedded land and in the Gull Coast and Blacklands of Texas. Broadcast 4/s to 1 qt. per acre postemergence for control of winter weeds only, such as henbit, seedling dock and annual thistle on land that will be planted to corn, grain sorghum, or forage sorghum the following spring.

For best results, add a suitable surfactant such as X-77 or ACTIVA-TOR 90, at a rate of 0.5% of spray volume, an emulsiliable oil at a rate of 1.0% of spray volume, or an oil concentrate at rate of 1 qt. per acre.

Normal weed control programs may be used in the following corn, grain sorghum, or forage sorghum crop.

Note: Do not plant any crops except corn, grain sorghum, or forage sorghum the spring following this treatment.

#### CHEMICAL FALLOW

#### WHEAT-SORGHUM-FALLOW

This treatment controls\* annual broadleaf and grass weeds following wheat harvest and in the following sorghum crop when grown under minimum tillage.

Apply 6 pts. to wheat stubble immediately following wheat harvest. If weeds are present, remove them with a sweep plow or other suitable implement after application. Plant sorghum into wheat stubble the following spring with minimum disturbance of the soil. Use a surface planter or a planter leaving a shallow furrow. If weeds are present at planting, remove them with a sweep plow or other suitable implement before planting.

Precautions: (1) Use only on silt loam or finer textured soil. (2) Wheat-sorghum-fallow cropping sequence must be followed. (3) Do not apply following sorghum harvest.

Note: Do not graze or feed forage from treated area to livestock. Do not plant any crop other than those on this label within 18 months following treatment.

(\*Local resistance may result in suppression only or lack of control of some weeds. Refer to IMPORTANT NOTE within GENERAL IN-FORMATION SECTION of this label.)

WHEAT-CORN-FALLOW (KS, NE)

6

This treatment controls cheatgrass (downy brome, chess), kochia\*, mustards, pigweed\*, Russian thistle, wild lettuce, wild sunflower, and volunteer wheat following wheat harvest. Control may extend into the following corn crop when grown under minimum tillage.

Apply 6 pts. per acre to wheat stubble immediately following wheat harvest. If weeds are present, remove them with a sweep plow or other suitable implement after application. Plant corn into wheat stubble the following spring with minimum disturbance of the soil. Use a surface planter or a planter leaving a shallow furrow. If weeds are present at planting, remove them with a sweep plow or other suitable implement before planting.

PRECAUTIONS: (1) Use only on sill loam or finer textured soil. (2) Wheat-corn-fallow cropping sequence must be followed. (3) Do not apply following corn harvest.

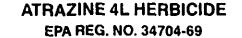
NOTE: Do not graze or feed forage from treated area to livestock. Do not plant any crop other than those on this label within 18 months following treatment.

(\*Local resistance may result in suppression only or lack of control. Refer to IMPORTANT NOTICE within GENERAL INFORMATION SECTION of this label.)

WHEAT-FALLOW-WHEAT (CO, KS, MT, NE, ND, SD, and WY)

This Ireatment controls cheatgrass (downy brome, chess), common lambsquarters\*, field pennycress, kochia\*, mustard. Russian thistle, wild tettuce, and suppresses volunteer wheat during fallow per-





iod of a wheat-fallow-wheat rotation. Apply 1 to 2 pts, per acre, Use higher rate to control wild sunflower and pigweed\*. Apply to stubble ground, Apply only once during the same fallow period. Use only on silt loam or finer textured soil.

(\*Local resistance may result in suppression only or lack of control. Refer to IMPORTANT NOTE within GENERAL INFORMATION SECTION of this label.)

#### SUGARCANE

To control many broadleaf and grass weeds, such as amaranths", crabgrass, lireweed, Flora's paintbrush, foxtails", junglerice", and wiregrass, apply 2 to 4 qts. per acre at the time of planting or ratooning, but before emergence of sugarcane. Broadcast by air in a minimum of 5 gallons of spray per acre, or broadcast or band by ground equipment in a minimum of 20 gallons of spray per acre, unless otherwise indicated. One additional application may be made over sugarcane as it emerges, and two additional applications may be made interline after emergence as directed sprays. Where needed, repeat treatments may be applied broadcast, band, or interline as suggested with the final application being made prior to close-in. Do not exceed the rate of ATRAZINE 4L recommended for any one crop of sugarcane.

Note: Where high rates of ATRAZINE 4L are used alone, apply in a minimum of 1 qt. of water for each 1 qt. of ATRAZINE 4L applied per acre.

Aerial Application: Apply at a maximum height of 10 feet, using low drift nozzles at a maximum pressure of 40 psi, and restrict application to periods when wind speed does not exceed 10 mph. To assure that spray will not adversely affect adjacent sensitive nontarget plants, apply ATRAZINE 4L alone by avcralt at a minimum upwind distance of 400 feet from sensitive plants.

(\*Local resistance may result in suppression only or lack of control. Refer to IMPORTANT NOLE within GENERAL INFORMATION SECTION of this label.)

#### FLORIDA

× •

UNIT

To control emerged pellilory weed, apply 4/s to 11/s pts. per acre in at least 40 gallons of water per acre. Apply as a directed spray, by ground equipment, prior to close-in. Add 4 quarts of surfactant for each 100 gallons of spray. Thoroughly cover the weed foliage.

To control alexandergrass\*, large crabgrass, pellitory (artillery) weed, and spiny amaranth\*, make application by one of the following methods at planting or ratooning:

1. Apply 4 qts. per acre, preemergence. Make one or two additional applications, as needed, postemergence to sugarcane and weeds, at 2 quarts per acre. Make application before weeds are greater than 11/2 inches in height.

2. Apply one to three times, as needed, at 2 qts, per acre postemergence to both sugarcane and weeds. Make application before weeds are greater than 11/2 inches in height.

#### LOUISIANA

To control annual weeds during summer fallow period, apply 2 qts. per acre to weed free beds, immediately after beds are formed. After planting, follow normal weed control.

Precautions: (1) Do not apply more than 10 quarts per acre to any one sugarcane crop. (2) If applying 2 quarts per acre during summer fallow period, do not apply more than 4 quarts per acre during the remainder of the growing season.

#### TEXAS

To control barnyardgrass\*, pigweed\*, purslane, and sunflower, in plant or ration sugarcane, apply preemergence at 4 qts. per acre. Make one or two additional applications, as needed, at 3 qts. per acre postemergence to sugarcane and weeds.

To achieve best results when weeds are emerged, add a nonionic surfactant at a concentration of 2 qts. per 100 gallons of spray and apply before the weeds are greater than  $1^{1}$ 2 inches in height.

(\*Local resistance may result in suppression only or lack of control. Refer to IMPORTANT NOTE within GENERAL INFORMATION SECTION of this label.)

Precautions: (1) Sugarcane may be injured when under moisture stress, when soil is of low absorptive capacity, or when land is first planted to sugarcane. (2) Do not apply after close-in. (3) Do not apply more than 10 quarts per acre to any one crop of sugarcane.

#### MACADAMIA NUTS

For preemergence control of many broadleaf and grass weeds including crabgrass, foxfail\*, wiregrass, Flora's paintbrush,

7

Spanishneedles, and fireweed, apply 2 to 4 qts, per acre before 104/0 harvest. Repeat as necessary. Do not apply when nuts are on the ground during harvest period. Do not apply by air,

#### GUAVA

For the control of many annual broadleaf and grass weeds, including fireweed, pursiane, scarlet pimpernel, Spanishneedles and sowthistle. Apply only on established plantings, at least 18 months old. Apply preemergence or early postemergence to weeds as a directed spray at 2 to 4 qts, per acre in 20 tq 50 gallons of spray mix. When applying postemergence, the use of a surfactant and greater spray volume (80 to 100 gallons of spray mix per acre) may enhance weed control.

Note: (1) Do not allow spray to come into contact with foliage or fruit. (2) Do not apply more frequently than at 4 month intervals. (3) Do not apply more than 8 quarts of ATRAZINE 4L per year.

#### TURF GRASSES FOR SOD (FLORIDA ONLY)

ST. AUGUSTINEGRASS, CENTIPEDEGRASS, AND ZOYSIA GRASS

For the control of most annual broadleaf and grass weeds such as barnyardgrass\*, witchgrass\* (*Panicum Capillere*), yellow foxtail\*, green foxtail\*, wild oats, large (hairy) crabgrass, velvetleaf\*, morningglory, lambsquarters\*, ragweed, nightshade\*, purslane and mustard. (\*Local resistance may result in suppression only or lack of control. Refer to IMPORTANT NOTE within GENERAL IN-FORMATION SECTION of this label.)

Apply at the rates indicated in the table below:

Soll Texture	Broadcast Rate Per Acre	Application Timing
Muck or Peal	4 qts.	Old Beds: Willin 2 days after lifting scd. New Beds: 3 to 4 days after sprigging or plugging.
Sandy Sol	2 qis.	Old Beds: Within 2 days after inling sod. New Beds: 7 to 10 days after sproging or plugging.

If weeds regrow, apply an additional 2 qts. per acre on muck or peat, or 1 qt. per acre on sandy soil.

PRECAUTIONS: (1) Do not apply within 30 days before cutting or lifting. (2) Do not apply in combination with surfactants or other spray additives. (3) Use only on turgrass that is reasonably free of insect, nematode, and disease infestations. (4) On newly sprigged turgrass, temporary slowing of growth may follow application.

#### TURFGRASS FOR FAIRWAYS, LAWNS, SOD PRODUCTION (In states other than Florida) and SIMILAR AREAS

BERMUDAGRASS, CENTIPEDEGRASS, ST. AUGUSTINE-GRASS, AND ZOYSIA GRASS,

To control annual bluegrass\*, burclover, carpet burweed, chickweed, corn speedwell, henbit, hop clover, and spurweed, make application after October 1, prior to emergence of winter annual weeds. Annual bluegrass will be controlled even if it is emerged at time of treatment. To control summer annual weeds such as barnyardgrass\*, witchgrass\* (*Panicum capillare*), yellow foxtal\*, green foxtail\*, wild oats, large (hairy) crabgrass, velvetleaf\*, morningglory, lambsquarters\*, ragweed, nightshade, purslane and mustard, apply ATRAZINE 4L in late winter before the weeds emerge. Apply in a minimum of 15 gallons of water per acre or 1 gallon per 1,000 sq. ft. (\*Local resistance may result in suppression only or lack of control. Refer to IMPORTANT NOTE within GEN-ERAL INFORMATION SECTION of this label.)

In areas where the major weed is annual bluegrass, apply 1 qt. per acre (0.75 fl. oz. per 1,000 sq. ft.). To control the other weeds listed above, apply 2 qts. per acre (1.5 fl. oz. per 1,000 sq. ft.). Do not apply more than 1 qt. per treatment on newly sprigged turigrass or on hybrid bermudagrass such as Tillawn, Tifway, and Ormond.

For continued summer annual weed control, apply another 1 qt. per acre at least 30 days after the previous application, but not after April 15. Do not make more than 2 applications of this product per year.

Precautions: On newly sprigged turfgrass and hybrid bermudagrass, temporary slowing of growth and yellowing may occur following application. To avoid turf injury (1) Use only on turfgrass that is reasonably free of insect, nematode, and disease infestations. (2) Do not use on golf greens. (3) Do not use north of NC (may be used in Virginia Coastal Plains) or west of the high rainfall areas of eastern OK and eastern TX (4) Do not use on muck or alkaline soils. (5) Do not apply over the rooting area of trees or ornamentals not listed on this label. (6) Do not overseed with desirable turfgrass within 4 months before or 6 months after treatment.



A C VICE

## **ATRAZINE 4L HERBICIDE**

EPA REG. NO. 34704-69

Note: Do not graze or feed turt clippings to animals.

#### ROADSIDES

For control of certain annual weeds such as cheatgrass (downy brome, chess), common (annual) broomweed, hitlle barley, medusahead, sagewort, and tumble mustard in established perennial grasses along roadsides in CO, KS, MT, NE, ND, SD, and WY. Apply 2 pts, per acre in a minimum of 10 gallons of water by ground equipment. Apply in the fail before spring thawing, but before established grasses green up and weeds emerge. Apply only once per year. Following application, temporary discoloration or other forms of injury may occur to the perennial grasses.

Precautions: (1) Do not graze treated areas. (2) Do not cut or feed roadside grass for hay.

#### CONIFERS

For control of annual broadleaf and grass weeds such as barnyardgrass\*, witchgrass\* (*Panicum capillare*), yellow foxtail\*, green foxtail\*, wild oats, large (hairy) crabgrass, velvetleaf\*, morningglory, lambsquarters\*, ragweed, nightshade\*, purslane, and mustard, in Douglas fir, grand fir, noble fir, white fir, Austrian pine, bishop pine, Jeffrey pine, knobcone pine, lobiolly pine, lodgepole pine (shore pine), monterey pine, ponderosa pine, Scotch pine, slash pine, blue spruce, and Sitka spruce.

Broadcast 2 to 4 qts. in a minimum of 5 gals. of water per acre by air or 10 gals. by ground prior to transplanting, soon after transplanting, or in established conifers between fail and early spring while trees are dormant. Apply before weeds are 11/2 inches tall. For applications prior to transplanting, allow sufficient precipitation to activate ATRAZINE 4L before transplanting. In areas where spring and summer rainfall is inadequate to activate ATRAZINE 4L, apply during fall prior to spring transplanting.

Quackgrass\* Control: Broadcast 4 qts. in a minimum of 5 gals. of water per acre by air or 10 gals. by ground in fall or early spring while trees are dormant and before quackgrass is more than 11/2 inches tall. (\*Local resistance may result in suppression only or lack of control. Refer to IMPORTANT NOTE within GENERAL INFORMATION SECTION of this label.)

Precautions: (1) In areas west of Rocky Mountains (except Great Basin), grazing may begin 7 months after a fall application or 3 months after a winter or spring application. (2) To prevent illegal residues, do not graze treated areas of the Great Basin, or areas east of the Rocky Mountains. (3) Temporary injury to trees may occur following use on coarse-textured soil. (4) To avoid crop injury, do not apply to seedbeds. (5) Also apply only once per year.

Aerial application: In order to assure that spray will be controllable within the target area when used according to label directions, make applications at a maximum height of 10 ft. above vegetation, using low drift nozzles at a maximum pressure of 40 psi, and restrict application to periods when wind speed does not exceed 10 mph. To assure that spray will not adversely affect adjacent sensitive nontarget plants, apply by aircraft at a minimum upwind distance 400 ft. from sensitive plants. Note: In very hilly or mountainous terrain where the 10 foot flying height is unsafe, fly as low as possible. There may be increased risk of spray drift and uneven application.

AAkee<sup>®</sup> trademark of CIBA-GEKGY for atrazine. Concep® trademark of CIBA-GEIGY. Dual® trademark of CIBA-GEIGY. X-779 trademark of Chevton Chemical Co.

#### NOTICE

PLATTE WARRANTS THAT THIS PRODUCT CONFORMS TO THE CHEMICAL DESCRIPTION ON THE LABEL THEREOF AND IS REASONABLY FIT FOR THE PURPOSES STATED ON SUCH LA-BEL ONLY WHEN USED IN ACCORDANCE WITH THE DIREC-TIONS UNDER NORMAL USE CONDITIONS. IT IS IMPOSSIBLE TO ELIMINATE ALL RISKS INHERENTLY ASSOCIATED WITH THE USE OF THIS PRODUCT. CROP INJURY, INEFFECTIVENESS, OR OTHER UNINTENDED CONSEQUENCES MAY RESULT BE-CAUSE OF SUCH FACTORS AS WEATHER CONDITIONS, PRES-ENCE OF OTHER MATERIALS, OR THE MANNER OF USE OR APPLICATION, ALL OF WHICH ARE BEYOND THE CONTROL OF PLATTE IN NO CASE SHALL PLATTE BE LIABLE FOR CONSE-QUENTIAL, SPECIAL OR INDIRECT DAMAGES RESULTING FROM THE USE OR HANDLING OF THIS PRODUCT. ALL SUCH RISKS SHALL BE ASSUMED BY THE BUYER.

EXCEPT AS EXPRESSLY PROVIDED HEREIN. PLATTE MAKES NO WARRANTIES, GUARANTEES, OR REPRESENTATIONS OF ANY KIND, EITHER EXPRESSED OR IMPLIED, OR BY USAGE OF TRADE, STATUTORY OR OTHERWISE, WITH REGARD TO THE PRODUCT SOLD, INCLUDING, BUT NOT LIMITED TO, MER-CHANTABILITY, FITNESS FOR A PARTICULAR PURPOSE, USE OR ELIGIBILITY OF THE PRODUCT FOR ANY PARTICULAR TRADE USAGE.

.

# BEST AVAILABLE COPY

FORMULATED FOR PLATTE CHEMICAL CO. 150 SO. MAIN STREET FREMONT, NEBRASKA 68025-5697