11930-11

UNITED STATES	U.S. ENVIRONMENTAL PROTECTION AGENCY	EPA Reg. Number:	Date of Issuance:
SUNRON HELT & PROTECTU	Office of Pesticide Programs Registration Division (7505C) 1200 Pennsylvania Ave., N.W. Washington, D.C. 20460 NOTICE OF PESTICIDE: _X Registration Reregistration (under FIFRA, as amended)	11930-11	JUL 27 2010
		Term of Issuance: Unconditional	
		Name of Pesticide Product: Pyrifos Poultry House Mist	
Name and Address of Regi	strant (include ZIP Code):	,	
Gil Manufacturing P.O. Box 242725 Montgomery, AL 3			
	iffering in substance from that accepted in connection with this regis o use of the label in commerce. In any correspondence on this produ-	•	

7/27/2010

Registration is in no way to be construed as an endorsement or recommendation of this product by the Agency. In order to protect health and the environment, the Administrator, on his motion, may at any time suspend or cancel the registration of a pesticide in accordance with the Act. The acceptance of any name in connection with the registration of a product under this Act is not to be construed as giving the registrant a right to exclusive use of the name or to its use if it has been covered by others.

This product is unconditionally registered in accordance with FIFRA section 3(c)(5), provided that you:

- 1. Submit and/or cite all data required for registration/reregistration/registration review of your product when the Agency requires all registrants of similar products to submit such data.
- 2. The data requirements for storage stability and corrosion characteristics (Guidelines 830.6317 and 830.6320) are not satisfied. A one year study is required to satisfy these data requirements. You have 18 months from the date of registration to provide these data.

Continued on page 2

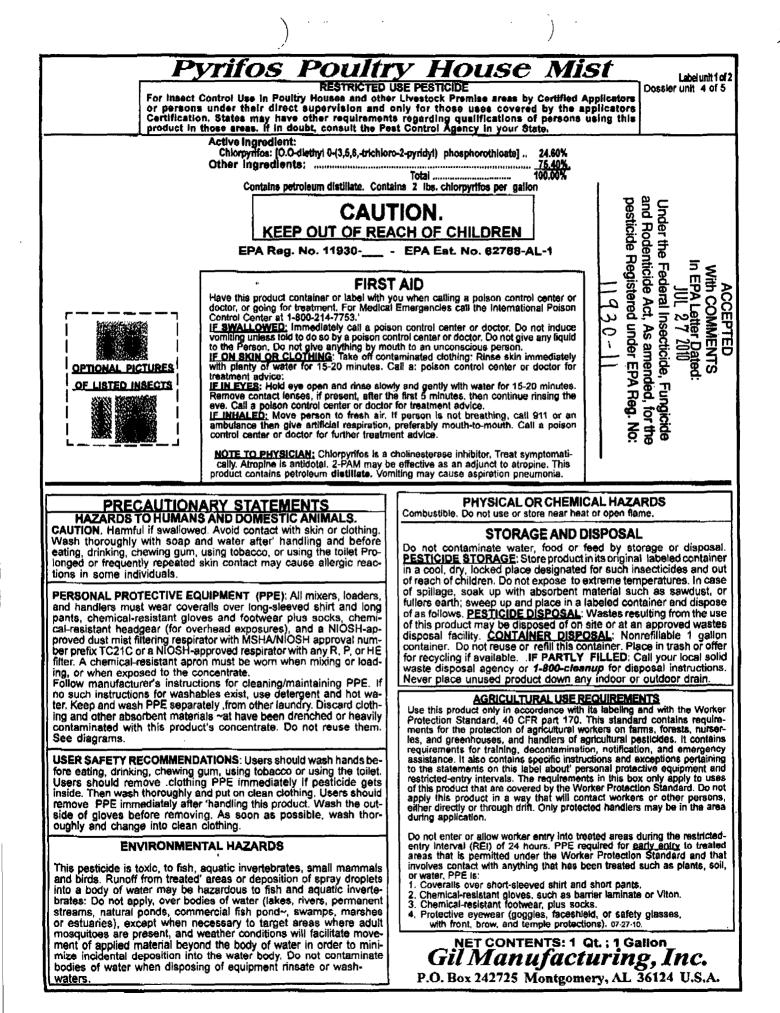
Signature of Approving Official:	Date: JUL 27 2010
Venus Eagle, Product Manager 01	
Insecticide-Rodenticide Branch, Registration Division (7505P)	
EPA Form 8570-6	

- 3. Make the following label changes before you release the product for shipment:
 - a. Revise the EPA Reg. No. so it reads, "EPA Reg. No. 11930-11."
 - b. Move the Restricted Use Pesticide box to the very top of the page/panel, so that no text (including the product name) appears above it.
 - c. Add the following text to the Environmental Hazards section: "This product is highly toxic to bees exposed to direct treatment or residues on blooming crops or weeds. Do not allow product to drift to blooming crops or weeds."
 - d. Under the Directions for Use, revise the sentence "Use for residual pest control in poultry houses and their immediate surroundings" to read, "Use for residual pest control in and around the perimeter of poultry houses." (The phrase "immediate surroundings" is too vague.")
 - e. Delete the following pests from the label: bedbugs and centipedes. The Agency requires data to support these pests.
 - f. Under the How to Apply column of the table, correct the spelling of "growout." (Currently reads "gropw out" [sic].
 - g. Please delete the optional pest pictures, as it is not clear what pests they represent. As an alternative, you must clearly label each picture. Only pests listed on the label may be represented.
 - h. Please be reminded that 40 CFR Part 156.140(a)(4) requires that a batch code, lot number, or other code identifying the batch of the pesticide distributed and sold be placed on <u>non-refillable</u> containers. The code may appear either on the label or durably marked on the container itself. This information can be added by non-notification per PR Notice 98-10.
- 4. For future submissions, make the following changes to your Confidential Statement of Formulation (EPA Form 8570-4):
 - a. Box 4: Revise the EPA Reg. No. so it reads, "EPA Reg. No. 11930-11."

If these conditions are not complied with, the registration will be subject to cancellation in accordance with FIFRA section 6(e). Your release for shipment of the product constitutes acceptance of these conditions. A stamped copy of the label is enclosed for your records. If you have any questions, please contact Julie Chao at 703-308-8735 or chao.julie@epa.gov.


Venus Eagle, Product Manager 01 Insecticide-Rodenticide Branch Registration Division (7505P)

Enclosure



(TUE) 7 27 2010 10:07/ST. 10:06/NO. 5080110021 P 2

Pyrifos Poultry House Mist EPA Reg. NO. 11930



Label unit 2 of 2 Page 5 of 5


DIRECTIONS FOR USE

It is a violation of Federal Law to use this product in a manner incon-sistent with its labeling. For the Poultry Industry -*Pyrtifos Poultry* House Mist can be used as an alternate insecticide in a planned poultry house or livestock premises insect control program to interrupt generations of insect resistance to insecticides. Use for residual pest control in poultry houses and their immediate surroundings. Pests controlled are listed in the following table. Pyrlifos Poulity House Mist should be applied directly to flooring cracks and crevices in walls, and ceilings as a residual surface treatment. If applied as a fog or fine mist, direct the spray toward the ceiling and upper corners until the area is filled with mist. For best results, close doors and windows before spraying and keep them closed for 10 to 15 minutes. Vacate the treated area and ventilate before reoccupying. Apply after growout, or before starting a new flock. Repeat treatment as necessary after growout. The use of any residual insecticide should be supplemented with rigid manure management and proper sanitation to reduce or eliminate insect breeding areas.

AS A SURFACE OR SPACE SPRAY IN THE EMPTY POULTRY HOUSE or LIVESTOCK PREMISE AREAS.

APPLICATION	PESTS	HOW TO MIX	HOW TO APPLY
POULTRY HOUSES and LIVESTOCK PREMISES (When Birds and Animals are removed).	beetles (such as Darkling Beetles)	a 0.5% a.i. solution. Add 1 tbsp	Spray to floor surfaces until mosit. Use approx. ½ gallon per 750 sq.ft. Apply afterclean-out and gropw out and or before starting a new flock.
	Bedbugs and chicken mites. C <u>entipedes. Millipedes.</u>	As a spray use 2 2/3 fl.oz. to 1 gallon water with a tbsp. of a spreader sticker per gallon	Spray flooring, crevices on roost poles, cracks, and crevices where insects breed and hide. Do not treat birds or animals with this product.

(PPE) PERSONAL PROTECTIVE EQUIPMENT



IMPORTANT: READ COMPLETE LABEL BEFORE USING. Before application remove animals and cover or remove feed

- or water to eliminate possible spray contamination .
- Ventilate treated areas thoroughly before reentry and replacement of birds or allowing animals access. Restricted reentry for Chlorpyrifos is 24 hours. See Agricultural
- Use Requirements, on this label.
- APPLICATION RATES: Relative to the Percentage of Active Ingredi-
- ent: 3 2/3 fl. ounces to 1 gal of water = 0.5 % a. i. spray by weight. Five, (5), fl. ounces to 3 gallons of water = 0.3 % a.i. by weight. One fluid ounce of Pyrifos Poultry House Mist. contains 0.015625 lb. of active CHLORPYRIFOS Insecticide.
- Start applications at the "far end" while backing up to exit.
- For applicators protection against breathing spray mist refer to the "PERSONAL PROTETIVE EQUIPMENT" section on this label.
- PRODUCT WARRANTY NOTICE: TO THE EXTENT OF APPLICABLE LAW, BUYER AND USER AS-SUMES ALL RISK AND LIABILITY OF USE, STORAGE AND/OR HAN-DLING OF THIS MATERIAL NOT IN ACCORDANCE WITH THE TERMS OF THIS PRODUCT LABEL. 03-01-10

Gil Manufacturing, Inc. P.O. Box 252724 Montgomery, AL 36124 U.S.A.

(TUE) 7 27 2010 10:06/ST.10:06/NO.5080110021 P

FROM DMT P.A.