opper. Apply 2 to 5 pts. per acre. No.

-- -

Leaf Tier, Vegetable Weevil. Apply 4 th or after plants are half mature.

ngelos, Tangerines): - Cutwarm (climbdays of harvest. Do not feed treated .

hopper, Webworm, Armyworm (Not in er acre. Do not feed treated forage to imitation on use of grain.

rm, <u>Cutworm</u> (Climbing), <u>Elea Beetle</u>, Ily 2 to 8 pts. per acre. Cotton Leaf airy animals or animals being finished er 4 pts, to 8 pts, do not apply after

Potato Beetle, Cutworm (Climbing and per acre. Do not apply within 5 days 5. do not apply after edible parts start

No time limitation.

to 3 pts, per acre. Do not use treated

tworm (Climbing), Flea Beetle, Grass-Cricket, Salt Marsh Caterpillar. Apply leaf lettuce. Do not apply after head

Do not apply after pods begin to form to green or spring onions.

5 pts. per acre. Do not use tops for

y 6 to 12 pts, per acre. Do not apply

. per acre. Cutworm (Climbing), Dark-

ly after pods begin to form if pods are not to be used as food. Do not feed

evil, Apply 2 to 5 pts, per acre. Do es over 2 pts, to 5 pts, do not apply

ptera). Apply 21/4 pts. per acre. Ap-) days later. Do not feed waste from

td Leatroller. Apply 6 to 16 pts. per cover spray.

<u>31CE: Armyworm, Chinch Bug, Cutworm (Climbing and Surface), Grasshopper, Rice Stink Bug.</u> Apply 2 to 31/2 pts. per acre. Do not feed treated forage to dairy animals or animals being finished for slaughter. No limitation on the use of grain.

SOYBEANS: Armyworm, Bean Leal Beetle, Corn Earmorm, Cricket, Flea Beetle, Grasshopper, Graen Cloverworm, Velvetbean Caterpillar. Apply 2 to 4 pts. per acre. Do not apply within 21 days of harvest. Do not feed treated plants or ensuage made from treated plants to poultry, dairy animals, or animals being finished for slaughter. Do not feed soybean mill trash to livestock or poultry. SPINACH: Armyworm, Cutworm (Climbing and Surface Feeding), Green Peach Aphid, Serpentine Leal Miner, Thrips. Apply 2 to 4 pts. per acre. Do not apply within 21 days of harvest and more fhan once per season at the 2 pt. rate. Rates over 2 pts. to 4 pts. do not apply after seedling stage.

STRAWRERRIES: Cutworm (Climbing), Strawberry Crown Borer, Strawberry Weevil. Apply 2 to 3 pts. per acre. Do not apply after fruit starts to form.

TOMATOES: Armyworm, Blister Beetle, Cabbage Looper, Colorado Potato Beetle, Cutworm (Climbing and Surface Feedings), Flea Beetle, Grasshopper, Green Chrysonthemum Aphid, Pinworm, Russet Mite, Serpentine Leaf Miner, Tomato Fruitworm, Tomato Flornworm. Apply 2 to 5 pts. per acre. Do not apply within 1 day of harvest at the 2 pt. rate. Rates over 2 pts. to 5 pts. do not apply within 3 days of harvest.

# **WARNING ----** KEEP OUT OF REACH OF CHILDREN

#### MAY BE FATAL IF SWALLOWED, INHALED OR ABSORBED THROUGH SKIN OR EYES DO NOT BREATHE SPRAY OR MIST

DO NOT GET IN EYES, ON SKIN, OR ON CLOTHING

Wash Thoroughly After Handling — Avoid Storage Near Food and Feed Products.

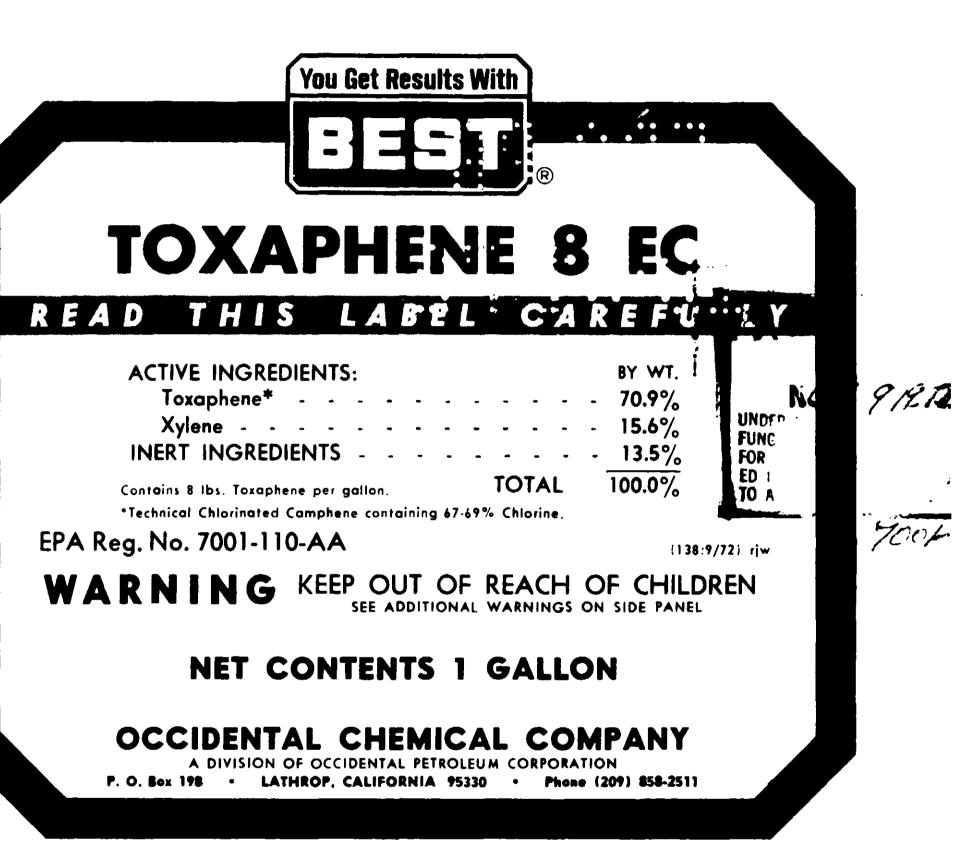
Do not allow this product to drift onto adjoining food or feed crops as residues may contaminate these corps making them unfit for sale, feed or human consumption. Keep clear of food or dairy animals, or animals being finished for slaughter.

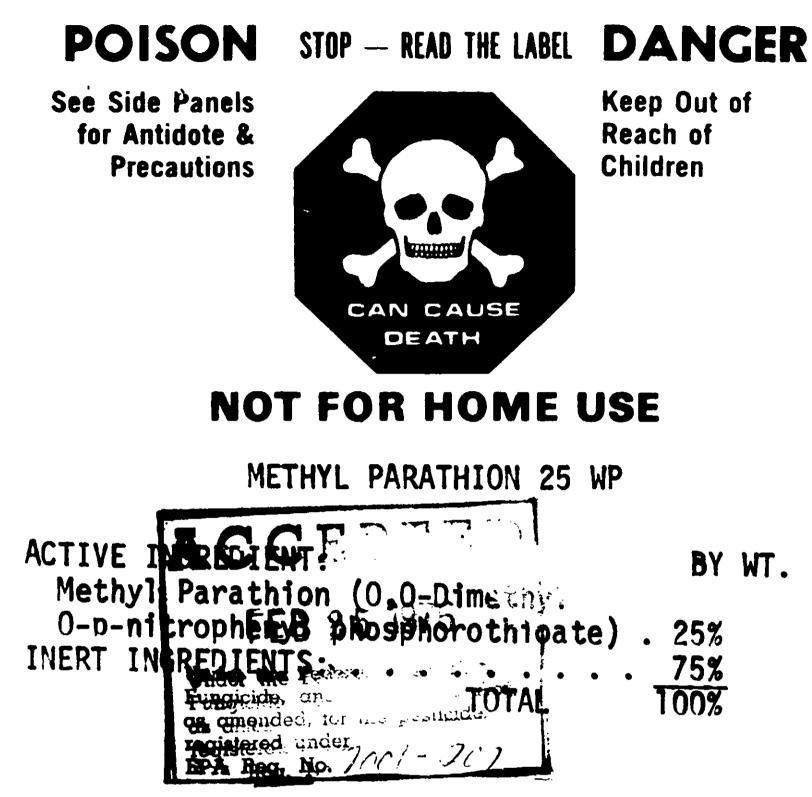
This product is toxic to fish, birds, and other wildlife. Birds and other wildlife in treated areas may be killed. Keep out of any body of water. Do not apply where runoff is likely to occur. Do not apply when weather conditions favor drift from areas treated. Do not contaminate water by cleaning of equipment, or disposal of wastes. Apply this product only as specified on this lot. This product is toxic to bees and should not be applied when bees are actively visiting the case. Do not use, pour, spill or store near heat or open flame.

Avoid spillage while mixing and filling spray equipment. When container is empty immediately wash thoroughly with water and detergent and destroy. Discard in a safe place; never re-use container.

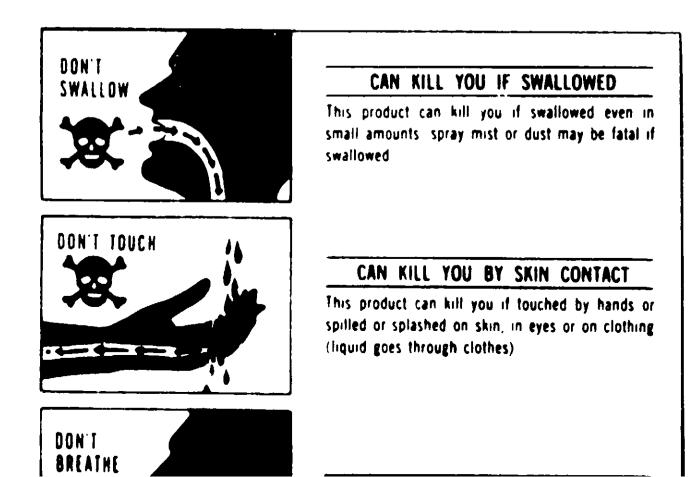
CONDITIONS OF SALE: 1. Seller warrants that this product consists of the ingredients specified and is reasonably fit for use as directed on the label. No one, other than an officer of Seller, is authorized to make any other warranty, guarantee or direction concerning this product. 2. Because the time, place, rate of application and other conditions of use are beyond Seller's control, Seller's liability from the handling, storage and use of this product is limited to replacement of product or refund of purchase price.

•





# DANGER - POISON - PRECAUTIONS X



## **USE ONLY WHEN WEARING THE FOLLOWING**

PROTECTIVE EQUIPMENT AND CLOTHING (1) Wear water-proof pants, coai, hat, rubber boots or rubber overshoes. (2) Wear safety goggles (3) Wear a pesticide respirator jointly approved by the mining Enforcement and Safety Administration (formerly the U.S. Bureau of Mines) and by the National Institute for Occupational Safety and Health under the provisions of 30 CFR Part 11. (4) Wear heavy duty. natural rubber gloves

#### WORK SAFETY RULES

Keep all unprotected persons and children away from treated area or where there is danger of drift

Do not rub eyes or mouth with hands. If you feel sick in any way, STOP work and get help right away. Call a doctor (physician), clinic or hospital-immediately Explain that the victim has been exposed to para thion and describe his condition. After first aid is given (see First Aid Treatment Section) and if a doc tor cannot come, take victim to clinic or hospital

IMPORTANT! Before removing gloves, wash them with soap and water. Always wash hands, face and arms with soap and water before smoking, eating or drinking.

AFTER WORK, take off all work clothes and shoes Shower, using soap and water Wear only clean clothes when leaving job. Do not wear contaminated clothing. Wash protective clothing and protective equipment with soap and water after each use. Respirator should be cleaned and filter replaced according to instructions included with respirator.

### **POISON SIGNS** (Symptoms)

Parathion is a very dangerous poison. It rapidly en ters the body on contact with all skin surfaces and eyes. Clothing wet with this material must be removed immediately. Exposed persons must receive prompt medical treatment or they may die

Some of the signs and symptoms of poisoning are Headache, nausea, vomiting, cramps, weakness. blurred vision, pin-point pupils, tightness in chest. labored breathing, nervousness, sweating, watering of eyes, drooling or frothing of mouth and nose. muscle spasms and coma

# FIRST AID TREATMENT

Call a doctor (physician), clinic or hospital immedi ately Explain that the victim has been exposed to parathion and describe his condition

If breathing has stopped, start artificial respiration immediately and maintain until doctor sees victim If swallowed and victim is awake (conscious) make him vomit quickly. Induce vomiting by sticking finger down throat or by giving soapy or strong salty water to drink. Repeat until vomit is clear. Never give any thing by mouth to an unconscious person. Have victim lie down and keep quiet. See doctor immediately.

in case of contact, immediately flush eyes or skin with plenty of water for at least 15 minutes while amonated statistics and shows. Co