

UNITED STATES ENVIRONMENTAL PROTECTION AGENCY WASHINGTON, DC 20460

OFFICE OF CHEMICAL SAFETY AND POLLUTION PREVENTION

September 7, 2023

Jennifer Depietro

Regulatory Assurance Specialist, Arxada

Electronic Transmittal: jennifer.depietro@araxda.com

Subject: Notification per PRN 98-10 – Label notification to remove bacteriostatic claims, DFU and

graphics, and correct typographical errors.

Product Name: DS6809

EPA Registration Number: 6836-388

Received Date: 06/06/2023 Action Case Number: 00452678

Dear Jennifer Depietro:

The Agency is in receipt of your Application for Pesticide Notification under Pesticide Registration Notice (PRN) 98-10 for the above referenced product. The Antimicrobials Division (AD) has conducted a review of this request for its applicability under PRN 98-10 and finds that the action requested falls within the scope of PRN 98-10.

The label submitted with the application has been stamped "Notification" and will be placed in our records.

Should you wish to add/retain a reference to the company's website on your label, then please be aware that the website becomes labeling under the Federal Insecticide Fungicide and Rodenticide Act and is subject to review by the Agency. If the website is false or misleading, the product would be misbranded and unlawful to sell or distribute under FIFRA section 12(a)(1)(E). 40 CFR 156.10(a)(5) lists examples of statements EPA may consider false or misleading. In addition, regardless of whether a website is referenced on your product's label, claims made on the website may not substantially differ from those claims approved through the registration process. Therefore, should the Agency find or if it is brought to our attention that a website contains false or misleading statements or claims substantially differing from the EPA approved registration, the website will be referred to the EPA's Office of Enforcement and Assurance.

If you have any questions, please contact Srinivas Gowda at 202-565-0078 or by email at gowda.srinivas@epa.gov.

Sincerely,

Steven Snyderman, Product Manager 33 Regulatory Management Branch II

Antimicrobials Division (7510M)

Office of Pesticide Programs

Steven Inyderman

Enclosure: Stamped Label

Note to Reviewer:

[Language in brackets [AAA] is optional or interchangeable]

{Language in braces {AAA} is for informational purposes and will not appear on the final label}

DS6809

[Disinfectant] / [Deodorizer] / [Virucide*] [One-Step Disinfectant4 Wipe]

{Note to reviewer: each scent below may also be represented by a graphic depicting the corresponding scent.}

[Floral] [Fresh] [Clean] [Fresh Splash] [Island Coconut] [Lavender Chill] [Sparkling Zest] [Spring Air] [Scent] [Fragrance] [Odor] [Unscented] [Fragrance Free]

Kills Flu Virus*,1,9

Active ingredient:

Hydrogen peroxide 1.22% Other ingredients: 98.78% Total 100.00%

Does not include the weight of the [cloth] [towelette] [or] [wipe]

KEEP OUT OF REACH OF CHILDREN

NOTIFICATION

6836-388

The applicant has certified that no changes, other than those reported to the Agency have been made to the labeling. The Agency acknowledges this notification by letter dated:

09/07/2023

Manufactured by:

Arxada, LLC

412 Mount Kemble Avenue, Suite 200S

Morristown, NJ 07960

EPA Reg. No. 6836-388

EPA Est. No. (as indicated on container)

[circled letter is last [digit] [number] of lot [code] [number]]

Net Contents: (insert #) [pre-moistened] [disinfecting] [cleaning] [wet] [multi-purpose] [touch-up] [cloths] [sheets]

[towelettes] [wipes]

Net Contents: [expressed as avoirdupois pounds and ounces] [q] [mL]

[Wipe dimensions:] X x X [inches] [in.] [cm]

[Minimum Net Wt.]

[Barcode]

[DOT Symbols]

[Country of origin (insert country)]

[Manufactured in (insert country)]

{Note to Reviewer: for multi-packs}

[2] [3] [X] [canister] [pack] [[Bonus] Twin pack]



[Do not flush]

EPA Reg. No. 6836-388 EPA Submission 2023-06-06 {Note to reviewer: Pages 2-21 are considered optional marketing language. The statements may be used partially or in their entirety as appropriate to make a complete sentence or statement. All designators (i.e. asterisks and numbers) used throughout the label may be interchanged as needed on final printed label.}

{Note to reviewer: The following claims containing "New" may only be used for a period of six months after EPA's approval of a revised or alternate formula, beginning when the product is first sold or distributed.}

- Introducing [new]
- New [and Improved!]
- New [Convenient] [Amazing] Package
- New easy-glide dispensing top
- New Easy [Start Lid] [Start Package] [Grab Lid]
- New easy to dispense
- New EZ [to start lid] [start package] [Grab Lid]
- New Strong wipe for tougher [jobs] [messes]
- New [thick] [textured] wipe
- **New Wipes**

FRESHNESS AND ODOR ELIMINATION CLAIMS:

- Leaves a clean, fresh scent
- Leaves a [light] [clean] [fresh] scent
- Leaves [your house with] a [insert fragrance from list] scent.
- Leaves your [house] [bathroom] [kitchen⁴] fresh and clean¹

Scent Names

{Note to reviewer: each block below also represents a graphic depicting the corresponding scent.}

- [with] [fresh scent] [scent name] [fresh scent]
- [scent names]
- Fresh Splash
- Island Coconut

- Lavender Chill
- Sparkling Zest
- Spring Air

{Note to reviewer: The following can be used in any order as a fragrance descriptor:}

[Air] [Almond] [Aloe] [and] [&] [Apple] [Bay] [Berries] [Blast] [Blend] [Bliss] [Bloom] [Blossom] [Blue] [Bouquet] [Breeze] [Burst] [Calming] [Cascading] [Citrus] [Cool] [Country] [Crisp] [Crystal] [Cucumber] [Dew] [Early] [Energy] [Escape] [Essence] [Fields] [Floral] [French] [Fresh] [Freshcut] [Fresh-picked] [Fruit[y]] [Fruits] [Fusion] [Garden] [Gentle] [Glacier] [Green] [Harvest] [Herbal] [Herbs] [Hint of] [Honey] [Infusion] [Invigorating] [Jasmine] [Island] [Lavender] [Lemon] [Lime] [Linen] [Lush] [Mango] [Meadows] [Medley] [Minerals] [Mist[y][s]] [Modern] [Moonlight] [Morning] [Orange] [Papaya] [Peach] [Petals] [Pine] [Pomegranate] [Power [Note to reviewer: can only be included as part of a fragrance name}] [Pure] [Rain] [Red] [Refreshing] [Ripe] [Rose Water] [Rustic] [Sage] [Sea] [Scent] [Sea Salt] [Sea Mineral[s]] [Serene] [Sheer] [Shower] [Simple] [Simply] [Sky] [Soft] [Sparkling] [Spice] [Spritz] [Stream] [Summer] [Sun-Kissed] [Sunrise] [Tea] [Tropical] [Ultimate] [Valley] [Water[s]] [Waterfall] [Wave[s]] [Whisper] [Wild] [Wildberry] [Wisp] [Zest]

USAGE CLAIMS:

- For Homes, [Institutional] [and Industrial Use]¹
- For household surfaces¹ [all around the house] indoor and outdoor
- For Institutional and Industrial Use¹
- For use [at home], [away from home], [in public places] [on the go]¹
- Disinfectant and cleaner
- Sanitizer and cleaner
- Multi-surface1
- Specially formulated for use in the [kitchen] [bathroom]¹

CLEANING CLAIMS:

- [{Insert number less than 10}x] scrubbier [stronger] [for] [to tackle] [on] [stuck] [dried] [burnt] [on] [sticky] [messes] [than previous] [wipe]
- [A] Clean you can trust
- [Multi-purpose][everyday][daily] kitchen¹ cleaning [touch-up]
- Active ingredient you can pronounce for a clean you can trust
- Clean more with less
- Clean¹ with just a wipe or a touch up
- Cleaner for kitchen and bath¹
- Cleaning
- Cleaning just got a whole lot easier
- Clean surfaces¹ at your fingertips
- Cleans¹
- Cleaner
- Cleans¹ [away] [up] dirt, dust and hair
- Cleans¹ things you never thought a wipe could
- Cleans¹ to a [Sparkle] [Shine]
- Convenience of a [wipe] [cloth]
- Convenient
- Cuts through [tough] [dried on] [dirt] [stains] [messes] [grease] [grime] [soils]
- Effective cleaning
- Elevate surface care with [Hydrogen Peroxide] [H2O2] EPA {must choose one:} [Category] [Cat.] IV formulation¹⁵
- [Everyday] [Regular] Cleaning [Wipes]
- [Everyday] [Regular] Wiping
- Fast drying
- For everyday messes
- For [quick] clean-up
- For use [at] [in] {insert one or more Area of Use}
- For when a regular wipe [just] can't get the job done
- Gets up stuck-on messes [so you don't have to get on hands and knees]
- Greasy messes
- [Great] [Designed] [Built] [Tough] [Textured Design] for your Toughest Messes
- [Great] [Designed] [Built] for Tough [Messes] [Cleaning]
- [Great] for [Spring] [Home] [Kitchen] [Bathroom] [Dorm] [Office] [Cart] [Car] Cleaning¹
- Great for cleaning around the toilet
- [Great] for Cleaning Your [Home] [Kitchen] [Bathroom] [Room] [Dorm] [Office] [Cart] [Car]¹
- Great for Cleaning a Classroom¹
- [Great] [for] Cleans [cleaning] [up] {insert one or more soils from Soils table} {insert one or more Area of Use} {insert one or more Types of Surfaces}
- Great on kitchen grease
- Grimy messes
- Handles daily clean-ups with no need for additional sprays, sponges or buckets.
- [Heavy] [light] duty cleaning [jobs]
- Helps you finish cleaning [fast] [quickly]
- [Hygienic][Oxi][Oxygen][Oxygen-Rich][Clean]
- · Leaves no sticky residue
- Life doesn't stop for messes, [Wipe] [Clean] it up
- Life is Messy, [Wipe] [Clean] it up
- [Long lasting] [lasts a long time] [goes further] [last longer]
- Makes cleaning [easier] [easy]
- Hydrogen Peroxide formula breaks apart [tough] [sticky] messes
- No [mixing] [spraying] [mess] [and / or fuss] [no muss]

CLEANING CLAIMS (cont.):

- No more need to get on your hands and knees to [scrub] [or clean] stubborn spots.
- No sprays, no sponges, no mess
- Picks up more messes than other wipes
- Quick easy cleaning
- Removes soap scum
- [reduces the following allergens⁸] {*or*} [removes X% of the following allergens⁸] [{*insert one or more allergens from Allergens table*}][:]
- Removes the grime [to give you] [so you have] more time
- Scrub-N-Wipe[s]
- [Scrubs] [cleans] better than ever
- Scrubs like no other [wipe]
- Sticky messes
- The convenient way to keep your home looking "just cleaned"
- The wipe to use when you don't have much time
- Touch Up
- Tough cleaning [made easy] [made easier] [at your fingertips]
- Tough cleaning without the tough cleaning smell
- Tough Enough to Clean a Classroom¹
- Tough enough to do the bigger cleaning jobs.
- Traps [&] [and] locks away [dirt] [grease] [messes] [crumbs] [hair] [lint] [dust] [dirty greasy messes]
- Traps and locks grease and grime
- Use [daily] to clean bathroom soils such as soap, soap scum, toothpaste, hair spray, hair gel, cosmetics, shaving cream, hand or body lotion.
- · Wipes are good for quick cleaning
- Wipes Away [Tough] [Everyday] [Messes] [Grease] [Grime]
- Wipe down your seat. Bring [wet] [wipes] to wipe down the [arm rests] [window areas] [seatbelt clasps] [and] [tray table] where you'll be sitting.
- Wipes Out [Tough] [Everyday] [Messes] [Grease] [Grime]
- Wipes Through [Tough] [Everyday] [Messes] [Grease] [Grime]
- Wipes to a [Clean] [Shine] [Sparkle]
- Wipes Up [Tough] [Everyday] [Messes] [Grease] [Grime]

CLEANING AND ODOR ELIMINATION CLAIMS:

- A fresh take on tough cleaning
- An effective way to clean and deodorize against odor-causing bacteria.
- Deodorizes
- Don't just mask odors [eliminate] [neutralize] them
- Eliminate dirt and [neutralize] odor
- Eliminates [Removes] [kitchen] [and] [bathroom] odors
- · Neutralizes odors [and freshens] on contact
- For a cleaner, fresher [home] [house], great for [all around] the [house] [home] [kitchen] [bath]¹
- For a long lasting scent experience
- Fresh, clean scent
- Freshens [as you clean]
- Light, clean scent
- Long lasting scent
- Odor-neutralizing [Deodorizing] [fresh] [scents][,] [and] [technology][,][and] [formulas]
- · Tough on odor
- Wipes out odors

BACTERIOSTATIC CLAIMS FOR ODOR-CAUSING BACTERIA ON HARD, NON-POROUS SURFACES:

- 24 [hour] [h] [hr] odor-causing bacteriostatic barrier
- [24 [hour] [h] [hr]] Odor-causing bacteria prevention [for 24 hours]
- [Prevents] [controls] odor-causing bacteria for 24 [hours] [h] [hr]
- [Prevents] [controls] growth of odor-causing bacteria for 24 [hours] [h] [hr]
- [24 hour] [24 h] [24 hr] odor-causing bacteriostatic barrier
- [[24 hour] [24 h] [24 hr]] Odor-causing bacteria prevention [for 24 hours]
- Controls the growth of odor-causing bacteria [for 24 hours]

VALUE CLAIMS:

- [XX]% More [Free] Wipes, Bonus Size, [Bonus] [Free] [XX-ct] Wipes, XX for the Price of [YY]
- [2] [Two] [1] [One] For You [1] [One] For School
- [2] [Two] Free Cloths
- [Assorted] [Mixed] [Special] [Variety] [Multiple] [Multi] [Canister] [Bundle] [Pack]
- Back to School [Variety] [Special] [Canister] [Bundle] [Pack]
- Bonus Size
- [Buy] [x] for [your] {Insert Use Area} [/][+][and][&] [x] for [your] {Insert Use Area}
- Convenient [size]
- Guaranteed² [to clean longer] [you'll use fewer wipes to clean more]
- Large Size, Small Size, Bonus Pack
- More cleaning in one wipe
- More cleaning power per wipe
- One wipe goes a long way
- [Special] School [Variety] [Canister] [Bundle] [Pack]
- Spring Cleaning [Special] [Value] [Bonus] [Canister] Pack]
- Travel [Size] [pack]
- Value Size
- Variety Pack

SURFACE SAFETY CLAIMS:

- Non-abrasive
- Non-scratch[ing]
- Not recommended for use on computer or television monitor screens.
- For use on {insert one or more Types of Surfaces}
- For Stainless Steel[,] [and] [other kitchen surfaces]¹
- These [wipes] [towelettes] [cloths] will not harm most surfaces¹.
- Will not scratch

SUBSTRATE CLAIMS:

{Note to reviewer: The following may only be used if the Supplemental Registrant has documentation to support these claims.}

- 100% Cotton Wipe fabric
- 2 sided wipe
- [Cloth-like texture] [Textured] for scrubbing
- Cloth-like [textured] [strong]
- [Cloths] [Wipes] quickly remove dirt, spots and smudges
- Converted with 100% [xx%] [wind] [solar] energy
- Dual⁴ [action] [purpose] [scrubs] wipes]
- Grooved for [Grime] [Tough Messes] [Grease]
- Honeycomb texture [weave][material] [grabs] [and] [picks up] [and] [traps] [more] [of] [your] [dirt] [and] [soil] [and] [grease] [and] [messes]
- [{Insert branding/logo text}][Our] thickest [longest lasting][strongest] [disinfecting] wipe [ever]
- [Made with] [xx%] less plastic
- [Made with] [xx%] less plastic [than similar size containers] [than previous[ly] used container[s]]
- Microfiber wipe fabric
- Package contains xx% recycled materials
- Package contains xx% post-consumer waste
- Package is 100% recyclable
- Packaged with 100% [xx%] [wind] [solar] energy
- Packaging contains xx% [post-consumer waste] [recycled materials]
- Premoistened
- [Premoistened] [wet] disinfecting [textured] [wipes] [towelettes] [cloths]
- [Quilted Texture] [Textured] to [Scrub] [Fight] Through Tough Messes
- Scrubbing action wipes for tough messes
- [Special] 3-D Texture for Tough Messes
- [Special] [Thick] [Quilted] Texture for Tough [Messes] [Cleaning]
- [Strong] [Thick] wipe
- Strong wipe for Heavy Duty cleaning
- Strong wipe for tougher [jobs] [messes]
- Stronger Wipe
- [Substrate] [Wipe] [Towelette] [Cloth] composed of 100% [xx%] recycled materials
- [Substrate] [Wipe] [Towelette] [Cloth] composed of 100% [xx%] renewable materials
- [Substrate] [Wipe] [Towelette] [Cloth] [material] derived 100% from [wood pulp] [cotton] [cellulose] [recycled cellulose]
- [Textured cloth] gets up stubborn stuck on messes
- Textured [cloths] [towelettes] clean floors faster [and easier]
- Textured [Wipe] [cloth] [towelette] [for tough jobs] [for tough cleaning]
- Textured for better [cleaning] [scrubbing]
- Textured for tough cleaning
- Textured to Pick Up Particles
- The wipe that is [strong] [durable] [thick] [heavy] enough to scrub [and] [clean]
- [The] [This] product was] [Produced] [Manufactured] with [100%] [xx%] [wind] [solar] energy
- Thick [wipe], cloth-like texture
- [cushionyTHICK^{®,3}]
- Tough like a towel
- Tough [Textured] Wipes
- [Tough] [Thick] wipe[s] for tough [cleaning] [messes]
- Tough wipe for tough[er] cleaning [jobs]
- Wipe fabric made from 100% renewable resources
- With a cloth-like 3D texture

{Note to reviewer: A representative graphic of a substrate may be added to the label. Only a graphic of the substrate actually being used can be added to the final printed label.}

PACKAGING CLAIMS:

{Note to reviewer: The following may only be used if the Supplemental Registrant has documentation to support these claims.}

- Breakthrough package
- [Convenient] [Hassle-free] [One-hand] dispensing
- Dispenses Like A Tissue [Tough Like A Cloth [Towel]]
- Dispenses like a tissue, cleans like a cloth
- Easy [dispensing] [Glide Lid]
- Easy dispense [lid] [package]
- Easy dispensing [and] [tough texture]
- [Easy] [EZ] start
- Easy to [open] [thread] [access lid] [dispense]
- Easy to use
- Easy-glide dispensing top
- [Eco-shape Canister]
- Energy Efficient Canister
- Every wipe gets used no waste [from torn wipes][when dispensing]!
- Fewer rips, bunches, and snags
- [Just like a tissue box] [Tissue box dispensing]
- [Less Oil Consumption], [Landfill Waste], [Production Energy], [and] [Freight Energy]
- No [more] [pinched fingers] [rips] [tears]
- One at a time [dispensing, like a tissue box]
- One wipe at a time dispensing
- Only use approved refill packs.
- Package breakthrough
- Pop up
- Pop and go
- Pop and Clean
- Portable
- Produced with [Wind] [Solar] Energy
- Pull one, get one.
- Recyclable packaging
- Refill [size] [pack] [Refill for DS6809 container] [tub]
- [Regular] [and] [Everyday] Wipe Pack
- Specially designed package that easily dispenses one at a time

OTHER CLAIMS:

- [After use], just toss wipe away [in trash] [in garbage].
- Active ingredient breaks down into water and oxygen
- Active ingredient breaks down to [the essentials:] water and oxygen
- Bleach Free
- Contains no Bleach
- [Call] {Insert phone number}
- Comments?
- Do not use as a diaper wipe or for personal cleansing.
- Do not use for personal cleansing.
- EPA {must choose one:} [Category] [Cat.] IV formulation¹⁵ [with Hydrogen Peroxide] [active]
- Fragrance Free {for formulation without fragrance only}
- Friendly for people and budgets
- Light[ly] scent[ed]
- No harsh scent

OTHER CLAIMS (cont.):

- Quality Guaranteed²
- [Questions] [SDS] [?]
- Ready to Use
- Save time with [this product or product name] [!]
- Saves steps

ANTIMICROBIAL CLAIMS:

- 3 minute acting [disinfectant] [antimicrobial]
- 3 [steps] in 1- wipes, scrubs {must choose one:} [tough [messes][stains]] [[stubborn][dried-on] spots]
 and disinfects [sanitizes]⁴
- A wipe that cleans and [disinfects⁴] [sanitizes⁴]
- Active ingredient eliminates 99.9% [of] [noro], [COVID-19] [and] flu viruses¹⁴, then breaks down into water and oxygen¹³
- Active ingredient kills 99.9% of viruses* and bacteria, then breaks down into water and oxygen¹³
- All around the house¹ [disinfecting] [cleaning formula]
- [Antimicrobial] [Disinfectant] with Hydrogen Peroxide [active ingredient]
- [Antimicrobial] [disinfecting] [sanitizing] [wipes] [formula]
- Clean and [Disinfect] [Sanitize] from Classroom to Playground^{1,4}
- [Clean and] [disinfect] [sanitize] [household] surfaces in [just] minutes[!]^{1,4}
- [Clean and] [disinfect⁴] [sanitize⁴] in just [3] [three] minutes
- [Clean and] [disinfect] [sanitize] surfaces in [just] minutes[!]^{1,4}
- Cleans and [disinfects⁴] [sanitizes⁴] [without scratching] [surfaces¹]
- Cleans and [disinfects] [sanitizes] in one step^{1,4}
- Convenient 3 minute hospital disinfectant
- · Cuts [tough] grease, kills bacteria
- Daily [Surface¹] [Disinfectant] [Sanitizer] [Cleaner]
- [Designed] [Built] for [disinfecting] [sanitizing] and {must choose one:} [cleaning] [wiping] everyday
 messes
- [Designed] [Built] for Everyday [Disinfecting⁴] [Sanitizing⁴] [and] [Cleaning Messes] [Wiping Messes]
- Disinfects (insert from approved list of pathogens from page 17) in [just] 3 minutes
- [Disinfect] [Sanitize] [Surfaces¹] [Your House¹] [Your Kitchen¹] [Your Bathroom¹] [Daily] [Everyday]
- [Disinfect] [Sanitize] [Your Desk¹] [Your Office¹] [Your Room¹] [Daily] [Everyday]
- Disinfecting wipes with scrubbing action
- [Disinfects] [Sanitizes] while cleaning [up] stubborn messes
- Disinfects surfaces by killing [99.9%] SARS-Related Coronavirus 2 [SARS-CoV-2] [USA-WA1/2020] [in one step] [in 1 minute]^{1,4}
- Effective on germs⁵, easy on hard, non-porous surfaces
- Effective against SARS-Related Coronavirus 2¹ [SARS-CoV-2] [USA-WA1/2020] [in 1 minute]
- [Effective against] [Disinfects] [Kills] [99.9%] SARS-CoV-21 [virus] [in 1 minute]
- [Effective against] [Disinfects] [Kills] [99.9%] SARS-CoV-21 [virus] [in 1 minute]
- [Effective against] [Disinfects] [Kills] [99.9%] SARS-CoV-2 virus¹, the cause of COVID-19 [in 1 minute]
- 3 minute hospital disinfectant
- Effective hospital disinfection⁴
- Effective in sanitizing [your] [household] [kitchen] [bathroom] [surfaces]¹
- Effective in the presence of 5% serum contamination
- Effectively [disinfects] [sanitizes] household surfaces1
- Eliminate 99.9% of bacteria in [just] 3 minutes[!]
- Everyday [Surface¹] [Disinfector] [Sanitizer] [Cleaner]
- Great for Everyday [Disinfecting] [Sanitizing]
- Hospital [Use] [Disinfectant]
- Hospital disinfectant activated by Hydrogen Peroxide

ANTIMICROBIAL CLAIMS (cont.):

- Hydrogen peroxide [Antimicrobial] [Disinfectant]
- Hydrogen Peroxide [based]
- Kills [99.9%] [of] Cold & Flu Virus*,1,9
- Kills 99.9% of Germs⁵ [Bacteria] [Viruses*] [Bacteria and Viruses*]
- [Kills] [Effective against] the virus^{1,6} that causes COVID-19 [in 1 minute]
- [Kills] [Eliminates] 99.9% SARS-Related Coronavirus¹ [SARS-CoV-2] [USA-WA1/2020] [causative agent of COVID-19] [the virus that causes COVID-19] [in 1 minute]
- Kills coronavirus^{1,6} that causes COVID-19 [in 1 minute]
- Kills the virus^{1,6} that causes COVID-19 [in 1 minute]
- Kills the coronavirus^{1,6} that causes COVID-19 [in 1 minute]
- Kills [99.9% of] SARS-CoV-21, which causes COVID-19 [in 1 minute]
- Kills [99.9%] [of] Flu Virus[es]*,1
- Kill[s] Salmonella enterica
- [Kills] [Destroys] germs⁵ [in] [just] [3 minutes]
- [Kills] [Removes] [Destroys] (*Insert pathogen or pathogens from lists on page 17*) [on environmental surfaces¹]
- [Kills] [Removes] [Destroys] 99.9% of bacteria
- [Kills] [Removes] [Destroys] 99.9% of bacteria, leaves [leaving] surfaces [clean and] disinfected^{1,4}
- [Kills] [Removes] [Destroys] *Avian Influenza A H3N2 [and] H5N1 viruses on pre-cleaned environmental surfaces¹
- [Kills] [Removes] [Destroys] [Bacteria] [Viruses*] (*Insert pathogen or pathogens from list on page 17*) on [pre- cleaned] environmental surfaces¹ [in [just] 3 minutes]
- [Kills] Germs⁵ [*Influenza Type A Virus, the Flu Virus] [Bacteria] [Bacteria and Viruses*] [Viruses*]
- [Kills] [Germs⁵] [*Influenza Type A Virus, the Flu Virus] [Bacteria] [Viruses*]
- Kills germs⁵
- Kills Salmonella enterica, Methicillin Resistant Staphylococcus aureus & Flu Virus*.9!
- Kills the Flu Virus*,9 On Surfaces¹
- Kills the [viruses] [organisms] [pathogens] frequently associated with [office] [worker] [student] absenteeism^{1,14}
- Kills 99.9% of [common] [bathroom] [and] [kitchen] germs^{1,5}
- Kills[:] [99.9% of] bacteria¹⁰ that may cause food poisoning [in] [just] [3 min[utes]]
- Kills [99.9%] [of] [Norwalk Virus] [Norovirus]
- Effective against Norovirus
- Kitchen, Bathroom, Household Disinfectant Cleaner^{1,4}
- [Kitchen¹][Germ⁵][,] [and][&] [Dirt][,] [and][&] [Grease][,] [and][&] [Mess][,] [and][&] [Grime][Fighter][,] [and][&] [Cleaner][,] [and][&] [Disinfectant]
- Leaves surfaces¹ clean and disinfected⁴
- [Hospital Use] disinfectant⁴, cleaner that is effective against a broad spectrum of bacteria and is virucidal* [when used as directed]
- [Proven to] kill[s] the coronavirus^{1,6} that causes COVID-19 [in 1 minute]
- [Proven to] kill[s] the virus^{1,6} that causes COVID-19 [in 1 minute]
- Provides hospital disinfection in [just] 3 minute(s) [contact time]
- [One-Step] Clean[s] [Cleaning] and Disinfect[s][Disinfection][Disinfectant] [Wipe] [in one step]^{1,4}
- Reduce cross contamination between treated surfaces¹
- Remove [99.9% of] [Bacteria] [Germs⁵] [from] [Surfaces¹] [Kitchen¹] [Bathroom¹] [Office]
- [Sanitize] [Disinfect] [airplane] [airliner] [tray[s]] [tray table[s]]
- [Sanitize] [Disinfect] any room in the house¹
- [Sanitize] [Disinfect] [bathroom] [sink[s]] [faucet[s]] [toilet[s]¹¹] [flush handle] [seat] [light switch] [door] [handle] [knob]
- [Sanitize] [Disinfect] the surfaces¹ of [cabinets], [chairs], [counter[s]top[s]], [shower] [door[s]] [stalls]], [bathtub[s]], [sink[s]], [vanities], [vanity] [top[s]], [bathroom] [fixture[s]] [faucet[s]
- [Sanitize] [Disinfect] [camping] [hiking] [boating] equipment
- [Sanitize] [Disinfect] [cell] [mobile] [phones]

ANTIMICROBIAL CLAIMS (cont.):

- [Sanitize] [Disinfect] [surfaces¹] [items] [:] [such as] [cribs¹] [tables¹] [tabletops¹] [counters¹] [countertops¹] [appliances exteriors¹] [sinks] [glazed tiles] [light switches] [door handles] [railings] [telephones] [trash] [garbage] [can[s]] [receptacle[s]] [bin[s]]
- [Sanitize] [Disinfect] [computer[s]] [keyboards] [touchpads] [mouse]
- [Sanitize] [Disinfect] [daycare] [childcare] [facilities]
- [Sanitize] [Disinfect] [desk tops] [work tables] [work areas] [school desks] [shared equipment]
- [Sanitize] [Disinfect] [hotel] [motel] [public] [shared] [TV] [television[s]] [remote control[s]] [remote[s]] [telephone[s]] [phone[s]] [computer[s]] [keyboard[s]] [fax machine[s]]
- [Sanitize] [Disinfect] [shopping] [grocery] cart[s] [handle[s]]
- [Sanitize] [Disinfect] the surfaces^{1,21} of [personal protective equipment] [PPE] [respirators] [full face breathing apparatus] [gas masks] [goggles] [face shields] [hearing protection] [ear covers] [safety ear muffs] [helmets] [protective head gear] [hard hats]
- [Sanitize] [Disinfect] the surfaces¹ of [sports] [sporting] [gym] [athletic] [workout] [equipment] [machines]
- [Sanitize] [Disinfect] the hard, non-porous surfaces of [wrestling] [gymnastic] [gym] [athletic] [yoga] [tumbling] [mats] [pads]
- [Sanitize] [Disinfect] the exterior of [household] [kitchen] appliances¹
- [Sanitize] [Disinfect] [your] [household] [surfaces¹] [items] [:] [such as] [high chairs¹] [booster seats¹] [strollers¹] [car seats¹] [cribs¹] [tables¹] [tabletops¹] [counters¹] [countertops¹] [appliance exteriors¹] [sinks] [glazed tiles] [light switches] [door handles] [railings] [telephones] [trash] [garbage] [can[s]] [receptacle[s]] [bin[s]]
- [Sanitize] [Disinfect] [waiting rooms¹] [public areas¹]
- Surface¹ [antimicrobial] [disinfectant]
- The convenient way to [disinfect] [sanitize] your household surfaces¹
- The smart way to clean and disinfect⁴
- The wipe that disinfects⁴ while it cleans
- This product will clean and disinfect⁴ surfaces¹.
- Two in one action cleans and disinfects4 in one step
- Virucidal*
- Wipe Away⁴ 99.9% of [*Influenza Type A H3N2 virus, the Flu Virus] [Bacteria] [Viruses*]
- Wipe Up⁴ 99.9% of [*Influenza Type A H3N2 virus, the Flu Virus*] [Bacteria] [Viruses*]
- [With proven] Antimicrobial Action

SANITIZATION CLAIMS FOR HARD, NON-POROUS, NON-FOOD SURFACES:

- 15 second non-food sanitizer¹
- 99.9% effective against bacteria in [just] 15 seconds[!]¹
- Convenient [15 seconds] non-food sanitizer¹
- Kills 99.9% of bacteria in [just] 15 seconds[!]¹
- Kills 99.9% of [Staphylococcus aureus] in [just] 15 seconds[!]¹
- Non-food Sanitizer [against] [Enterobacter aerogenes] [and] [Staphylococcus aureus] in [just] 15 seconds¹
- Provides non-food sanitization in fiust 15 seconds [contact time]¹
- Sanitize [household] surfaces¹ in [just] 15 seconds[!]
- Sanitizing Wipes
- Sanitizer with Hydrogen Peroxide
- The smart way to clean and sanitize^{1,4}
- The wipe that sanitizes while it cleans^{1,4}
- [This product or product name] is an effective sanitizer against [Staphylococcus aureus]¹
- Two in one action cleans and sanitizes in one step^{1,4}

DS6809:

- [are a disinfectant cleaner that] cleans, disinfects and deodorizes.
- are designed for your toughest tasks. They are [thick and strong] [thicker and stronger] to stand up to [tough] [your toughest] messes, and they have a cloth-like texture for extra scrubbing. Try it [them] on [your] tough [toughest] messes in the kitchen¹ and bathroom¹, like baked-on grease on your stove [top], sticky messes on your counters, and built-up grime on your bathroom sinks.
- · deliver non-acid disinfectant and cleaning performance
- deodorizes by killing microorganisms [bacteria] that cause offensive odors.
- [help] take the hassle out of dispensing disinfecting wipes. The Easy-Glide Lid dispenses wipes one-ata-time, like a tissue-box, so you get the number of wipes you want with no pinched fingers, [torn wipes], [or] [jammed lids]. Use it on bathroom surfaces¹ like countertops, door handles, light switches, toilets¹¹, sinks, and tubs.
- [improves labor results by] effectively reduces [reducing] malodors.
- is a complete, chemically balanced disinfectant¹
- is a [hospital] disinfectant cleaner that is effective against a broad spectrum of bacteria when disinfection directions are followed¹.
- is formulated for use in daily maintenance programs with a balance of detergents and malodor counteractants that deliver effective cleaning, disinfecting and malodor reduction¹.
- will disinfect, clean and deodorize surfaces¹ in rest rooms and toilet areas¹¹, garbage cans and garbage storage areas, and other places where bacterial growth can cause malodors.
- will not leave grit or soap scum.

Cross-contamination is of major [housekeeping] concern. **DS6809** have been formulated to aid in the reduction of cross-contamination between treated surfaces¹ [in the home, schools, institutions and industry.]

Use **DS6809**:

- as a disinfectant on surfaces¹.
- for non-scratch cleaning of showers and tubs, shower doors and curtains, fixtures and exterior toilet bowl surfaces¹.
- in federally inspected Meat & Poultry Plants as a disinfectant on all surfaces¹ in inedible product processing areas, non-processing areas and / or exterior areas.
- to clean and disinfect⁴ finished floors¹, sinks and tubs
- to clean and disinfect⁴ surfaces¹ of gym equipment, exercise machines, wrestling mats and gymnastic equipment
- to clean and disinfect⁴ hard, non-porous surfaces²¹ of personal [safety] [protection] equipment, protective headgear, hard hats, half mask respirators, full face breathing apparatus, gas masks, goggles, spectacles, face shields, silicone rubber or PVC hearing protectors and vinyl covered ear muffs. Rinse all equipment that comes in contact with skin before reuse with clean warm water [about 120°F], and allow to air dry. [Precaution: Cleaning at 120°F temperature will avoid overheating and distortion of the personal [safety] [protection] equipment that would necessitate replacement.]

{Note to reviewer: Each entry below also represents a graphic depicting the corresponding area of use. The graphics will only represent individual objects or outsides or insides of buildings as described below. No people, animal, or food will be depicted in graphics.}

[AREAS OF USE:]

Use **DS6809** on washable surfaces¹ in:

Bathroom[s]
Children's room
Family Rooms [Dens]

Corose

Garage

Home[s] [households]

Kitchen[s] Living room Playrooms

Dental offices Hospitals

Long Term Care Facilities

Medical Offices Nursing homes

Office[s] [Lobb[y][ies]] [Break Room[s]]

Pharmacies Work

Camp grounds
Day care [centers]

Nurseries

Playground equipment

Preschool[s]

Bars Cafeterias

Institutional kitchens

USDA inspected food processing facilities

[Athletic facilities] [Arenas] [Stadiums]

Colleges

Correctional facilities Dressing rooms Exercise facilities

Factories Health clubs Weight rooms Barber shops

Business and office buildings

Convenience stores
Food processing plants
Food storage areas

[Hotel[s]] [Motel[s]] [Room[s]] [Lobb[y][ies]]

Institutional facilities

Institutions Laundry rooms Locker rooms Prisons

Public facilities Public rest rooms

[Restaurant[s]] [Dining Room[s]] Retail [Stores] [Businesses]

Salons School[s]

Shower and bath areas

Sick rooms

Transportation
Airplanes
Airports
Ambulances
Automobiles
Boats
Buses

Campers
Car[s]

Trains

Emergency [Police] [EMS] [Fire] [Rescue]

Mobile homes Ships Taxis Trailers

vehicles

Transportation terminals

[AREAS OF USE:] (Cont.)

Non-Food Contact Sanitizing Use Areas:

Homes

Office buildings

Schools

Dairies

Meat processing plants

Food processing areas Food handling areas

Bars

Restaurants

Grocery stores

{Note to reviewer: Each entry below also represents a graphic depicting the corresponding type of surface. No people, animal, or food will be depicted in graphics. Only exteriors of microwaves and refrigerators will be depicted.}

[TYPES OF SURFACES:]

Use **DS6809** on washable surfaces¹ of:

Appliance – exteriors⁷
Appliance [handles]⁷
Baby carriages
[Bars] [Bar tops]
Baseboards
Bathroom fixtures
Bathtubs [Fiberglass]

Blinds

[Buffet] [Changing] [Picnic] [Prep] [Restaurant]

[Tables]
Cabinets
Cages
Car seat

Car [Dashboard] [Steering Wheel]

Ceiling fan blades

Chairs Coffee bars

[Computer] [Keyboards] [Mouse]

Counters [countertops] [Bathroom] [Kitchen]

Cupboards Desks

Diaper changing [tables] [counters]

Diaper pails Doorknobs Equipment tables

Faucets

Faucet Handles

Floors

Finished floors Garbage cans Glass

[Hand] Rails
Highchairs
Lab benches
Laminate flooring

Linoleum Light switches Litter boxes

Microwave ovens - exteriors

Non-Wooden Outdoor [patio] furniture except

cushions and wood frames [Plastic] Booster Seats

Plastic [Laundry Basket] [Hamper]

Potty trainer [seats] Range hoods Refrigerators – exteriors Refrigerator [shelves]⁷

Refrigerated storage and display equipment⁷

Remote control Sealed floors Showers

Shopping cart handles Shower [stalls] [walls] Sinks [bathroom, kitchen]

Sports equipment Storage areas Stoves [stovetops]⁷

Strollers
Tanning Beds
Telephones

Exterior Toilet bowl surfaces

Toilet seats Tub walls Tubs

Tiles, glazed [Tool] [Toy] box[es]

Urinals

[Washable] Walls Window Sills

Non-critical medical device surfaces:

Bed frames Bed rails Crutches Defibrillators Gurneys

Non-critical hospital [medical] equipment surfaces

[Medical] Examining tables [Medical] [Hospital] Lamps

Rescue tools Resuscitators

[Medical] [Hospital] Scales

Stands Stretchers Stethoscopes Walkers Wheel chairs

Ultra-sound transducers and equipment

[TYPES OF SURFACES:] (Cont.)

Other hard non-porous surfaces made of:

Acrvlic

Finished woodwork

Formica[®] Glass

Glazed ceramic

Glazed enameled surfaces

Glazed porcelain

Metal

Plastic [such as polystyrene or polypropylene]

Sealed granite Sealed marble Sealed quartz Sealed stone Stainless steel

Upholstery- vinyl and plastic

[Insert Brand name] is registered in the United States and Trademark Office to [Insert Company Name].

Hard Water [stain]

Mildew [mold] stains

Sticky messes

[Insert Brand name] is a registered trademark of [Insert Company Name]

[Formica® is a registered trademark of the Diller Corporation] [Note: Do not use on unpainted wood, natural marble or brass.]

[TYPES OF SOILS:]

[Baked on] [Burnt on] [Tough] [Polymerized] Grease Grease Grime

[Build Up] [Built] Up]

[Burnt on] Food [stains] Honey [Burnt on] Grease Jelly [Dried on] Toothpaste Juice stains [Heel] [scuff] marks Limescale [Pen] [or] [ink] marks Lint Makeup

[Pet] Hair [Tough] messes

Bacon fat

Mud Baked on cheese Oil Outdoor grime Bathtub rings Beverage stains Pancake mix Chicken juice Particles [residues] Coffee stains Peanut butter Pencil Cooking splashes

Cosmetics Pet messes Cravon Pet stain[s] Crumbs Small spills Dirt **Smudges** Dried on food Soap Scum

Dust Stains

Fingerprint Tea [stains]

Food [residues] [particles] Tomato sauce Footprints Tough soil Gravy Wine [stains]

Everyday messes

[ALLERGENS:]

[cat] [dog] [pet] [dander] [hair] cockroach debris cockroach matter cockroach particles dust mite matter dust mite particles dust mite debris hair pollen [particles] [from timothy grass] **DS6809** is a [Hospital] disinfectant and Bactericidal [tested according to the modified germicidal spray test] in the presence of 5% organic serum against:

DS6809 [is / are effective against] [Kills] [Removes] [Destroys]:

30 SECOND CONTACT TIME:

[Viruses:]

- *Human Coronavirus [ATCC VR-740, Strain 229E]
- *Measles Virus [ATCC VR-24, Strain Edmonston]
- *Mumps Virus [ATCC VR-1438, Strain Jones]
- *Respiratory Syncytial Virus [RSV] [ATCC VR-26, Strain Long]

1 MINUTE CONTACT TIME:

[Viruses:]

*SARS-Related Coronavirus 2 [SARS-CoV-2] [cause of COVID-19] [BEI Resources NR-52281]

3 MINUTE CONTACT TIME:

[Bacteria:]

Pseudomonas aeruginosa [ATCC 15442]

Staphylococcus aureus [ATCC 6538]

Salmonella enterica [ATCC 10708]

Enterobacter aerogenes [ATCC 13048]

Escherichia coli [ATCC 11229]

Klebsiella pneumoniae [ATCC 4352]

Methicillin Resistant Staphylococcus aureus [MRSA] [ATCC 33592]

[Viruses:]

- *Adenovirus Type 5 [ATCC VR-5, Strain Adenoid 75]
- *Herpes Simplex Type 2 Virus [Herpes] [ATCC VR-734, Strain G]
- *HIV-1 [Strain HTLV-IIIB]
- *Influenza A Virus/H3N2 [Influenza] [ATCC VR-544, Strain A/H3N2/8/68]
- *Norovirus [ATCC VR-782]

[Animal Viruses:]

Feline Calicivirus [ATCC VR-782]

DS6809 [this product] is a sanitizer for hard, non-porous (kitchen, bathroom and household) non-food contact surfaces:

15 SECOND CONTACT TIME:

[Bacteria:]

Enterobacter aerogenes [ATCC 13048]

Staphylococcus aureus [ATCC 6538]

{Note to Reviewer: These statements for claims against large non-enveloped, and/or enveloped emerging viral pathogens shall not appear on marketed (final print) product labels.}

EMERGING VIRAL PATHOGEN STATEMENT

This product qualifies for emerging viral pathogen claims per the EPA's 'Guidance to Registrants: Process for Making Claims Against Emerging Viral Pathogens not on EPA-Registered Disinfectant Labels' when used in accordance with the appropriate use directions indicated below.

This product meets the criteria to make claims against certain emerging viral pathogens from the following viral category[ies]:

- Enveloped viruses
- Large, non-enveloped viruses

For an emerging viral pathogen that is a/an	follow the direction for use for the following organisms on the label:
Enveloped Viruses	Feline Calicivirus [ATCC VR-782] / Norovirus
Large Non-Enveloped Viruses	Feline Calicivirus [ATCC VR-782] / Norovirus

[DS6809] [Brand Name] [This Product] has demonstrated effectiveness against viruses similar to [name of emerging virus] on hard, non-porous surfaces. Therefore, [DS6809] [Brand Name] [This Product] can be used against [name of emerging virus] when used in accordance with the directions for use against Norovirus (ATCC VR-782) on hard, non-porous surfaces. Refer to the [CDC or OIE] website at [pathogen-specific website address] for additional information.

[Name of illness/outbreak] is caused by [name of emerging virus]. [DS6809] [Brand Name] [This Product] kills similar viruses and therefore can be used against [name of emerging virus] when used in accordance with the directions for use against Norovirus (ATCC VR-782) on hard, non-porous surfaces. Refer to the [CDC or OIE] website at [website address] for additional information.

{Note to reviewer: Representative graphic of wipe tub and/or hand pulling out wipe fabric may be added to the label}

{For canister}

To Open Package:

Remove cover. Pull up [towelette] [wipe] [cloth] corner from center of roll. Thread through hole in the cover. Replace cover. Open center cap on cover to remove wipe. When not in use [When not using], close center cap [securely] to prevent moisture loss.

or {For carton or tub}

To Open Package: Open cover and slowly. Remove [Pull out] [wipe] [towelette] [cloth] as needed. To retain moisture, reseal [carton] [tub] by firmly closing [carton or tub] cover.

or

To Open Package: [Remove package seal[s]] [Remove safety seal[s]] [Flip] Open lid. To remove first wipe [sheet] [wet cloth] cloth] pull up on wipe and remove wipe through [dispensing] opening [wavy dispensing opening] [orifice]. [The next wipe will pop up automatically]. [Always] close [snap] lid securely between uses [to retain moisture].

or

To Open Package: [Remove package seal[s]] [Remove safety seal[s]]. Open [Flip open lid [package]. To start [remove] [first] wipe [sheet] [wet cloth] take the edge of wipe from large opening to the small dispensing opening and pull up. [The next wipe [sheet] [wet cloth] [cloth] will pop up automatically.] [Always] close [snap] lid securely between uses [to retain moisture].

or

To Open Package: Open Lid. To start wipes, pull up on wipe and move wipe into the small dispensing opening [orifice] [aperture] [hole] [wave] and [pull sheet up to remove wipe] remove wipe. [The next wipe [sheet] [wet cloth] will pop up automatically]. [Always] close [snap] lid securely between uses [to retain moisture].

or

To Open Package: Flip open[up] the lid[cover] [top] [cap] [dispensing lid]. Thread the wipe [first wipe] [cloth] [first cloth] [sheet] through the dispensing lid and pull up to remove wipe from package. The next wipe [sheet] [cloth] pops up automatically. Close lid securely between uses to retain moisture[prevent moisture loss].

or

To Open Package: Press the three [3] ridges with your thumb and push up on the cap[top] [lid] to open[lid]. To remove wipe [sheet] [wet cloth] [cloth] [towelette] pull up on wipe and remove wipe through [dispensing] opening [wavy dispensing opening] [orifice]. [The next wipe will pop up automatically].

or

To Open Package: Press the three [3] ridges with your thumb and push up on the cap[top] [lid] to open[lid]. Thread the wipe [sheet] [wet cloth] [cloth] [towelette] through the dispensing lid and pull up to remove wipe from package. The next wipe will pop[pull] up automatically. [Always] Close [snap] lid securely between uses [to retain moisture].

or

To Open Package: Press the three [3] ridges with your thumb and push up on the lid to open. Thread the wipe through the dispensing lid and pull up to remove wipe from package. The next wipe will pop up automatically. Close lid securely between uses to retain moisture.

or

To Open Package: Push the area marked ["Press"] ["Push"] ["Press Here"] ["Push Here"] with your thumb and push up on the lid to open. Thread the wipe through the dispensing lid and pull up to remove wipe from package. The next wipe will pop up automatically. Close lid securely between uses to retain moisture.

or

DS6809EPA Reg. No. 6836-388
EPA Submission 2023-06-06

To Open Package: Open dispenser and top of bag. Pull out the first wipe approximately 6 to 8 inches from the center of the roll. Place the entire bag inside of dispenser. Thread the wipe through the opening on the dispenser lid. Close the lid to retain moisture.

or

To Open Package: Open cover and slowly peel back label. Remove cloth as needed. To retain moisture, close cover.

or

To Open Package: Open cover and slowly peel back label. Remove wipe as needed. To retain moisture, reclose by firmly pressing and close tub cover.

or {For refill, pouch or bag}

For Refill Package:

Remove [entire] lid from container. Tear open refill [package] at [notch] [mark] [arrow] and place [wipe] roll in empty container. Follow information on container to dispense wipes.

To Open Package:

[Slowly] peel back the label [open seal]. Remove [Pull out] [wipe] [towelette] [cloth] as needed. To retain moisture, reseal [pouch] [bag] by firmly pressing seal back on the [pouch] [bag]

or

To Open Package:

[Tear] [Cut] open wipe [pouch] [bag] [along dotted line]. Remove canister lid and place [bag with] roll into empty canister. Locate wipe [edge]at center of roll and thread wipe through canister opening [at angle]. Do not push finger through opening. Replace lid on canister and close tightly. Finish pulling wipe through opening. Wipes will feed automatically

or {For flat pack or pouch or bag}

To Open Package: [Open] [closure][lid][pouch] [and] [by] [slowly] [peel][peeling][remove][removing] [back] [the] [front] [seal] [label]. Remove [one] [wet] [mopping] [wipe[s]][towelette[s]][cloth[s]] [as needed]. [Reseal][Close] [pouch][closure][lid] [to prevent moisture loss][to retain moisture] [by] [firmly] [pressing][running thumb] [on][over] [the] [seal][label]. [Use abrasive side for tougher soils and soft side for light duty cleaning.]

or {For the Travel Pack size}

To Open Package: Slowly peel back label. [Pull out] [Remove] [wipes] [towelettes] [cloths] as needed. Reseal label to retain moisture.

or **To Open Package:** Open ziplock [Tear edge of pack]. [Pull out] [Remove] [wipes] [towelettes] [cloths] as needed. Reseal ziplock to retain moisture.

or {For the single cloth or sample pack}

To Open Package: Tear [pouch] open [at top edge of pouch] [at tear notch] [along dotted line] [where indicated] [edge of pack]. [Pull out] [Remove] [Wipe] [Towelette] [Cloth].

{For product supplied in a single use pouch with a folded towellete, include the following:}
Unfold [Wipe] [Towelette] [Cloth]

DIRECTIONS FOR USE:

It is a violation of Federal law to use this product in a manner inconsistent with its labeling.

[Do not use as a diaper wipe or for personal cleansing.] [This is not a baby wipe!] [Do not flush [in toilet]]

[For plastic and painted surfaces, spot test on an inconspicuous area before use.]

[This product *or product name*] will not harm most surfaces: including acrylic, sealed fiberglass and vinyl.] [Do not use on unpainted wood.]

[Note: Not recommended for unpainted wood, natural marble or brass.]

TO CLEAN AND DEODORIZE:

Wipe surface¹ with [wipe] [towelette] [cloth] [sheet]. Let air dry. Discard used [wipe] [towelette] [cloth] [sheet] in trash. [Do not flush [in toilet]].

For bacteriostatic use on odor-causing bacteria: DS6809 will effectively inhibit the growth of odor-causing bacteria when applied to hard, nonporous surfaces. Preclean. Wipe surface and let it remain visibly wet for 4 minutes. Repeat treatment every 24 hours, or more often if new growth appears.

[TO CLEAN AND DISINFECT:] {OR} [CLEANING/ DISINFECTION / VIRUCIDAL* DIRECTIONS:]

For the market label, choose one statement from Option Set A and one statement from Option Set B: Option Set A

- 1. Wipe surface¹ with [wipe] [towelette] [cloth] [sheet] until surface is visibly wet.
- 2. Use enough [wipes] [towelettes] [cloths] [sheets] to visibly wet surfaces.

Option Set B

- 1. Surface¹ must remain visibly wet for 3 minutes. {Note to reviewer: if using reduced contact time for SARS-CoV-2, the following sentence will be required:} [For SARS-CoV-2, treated surfaces must remain visibly wet for 1 minute.] {Note to reviewer: if using reduced contact time for Human Coronavirus and/or Measles Virus and/or Mumps Virus and/or Respiratory Syncytial Virus (RSV), the following sentence will be required:} [For [Human Coronavirus] [and] [Measles Virus] [and] [Mumps Virus] [and] [Respiratory Syncytial Virus [RSV]], treated surfaces must remain visibly wet for 30 seconds.] [Let [permit] surface to [air] dry.]
- 2. Keep surfaces¹ visibly wet for 3 minutes. {Note to reviewer: if using reduced contact time for SARS-CoV-2, the following sentence will be required:} [For SARS-CoV-2, treated surfaces must remain visibly wet for 1 minute.] {Note to reviewer: if using reduced contact time for Human Coronavirus and/or Measles Virus and/or Mumps Virus and/or Respiratory Syncytial Virus (RSV), the following sentence will be required:} [For [Human Coronavirus] [and] [Measles Virus] [and] [Mumps Virus] [and] [Respiratory Syncytial Virus [RSV]], treated surfaces must remain visibly wet for 30 seconds.] [Let [permit] surface to [air] dry.]
- 3. [Use enough [extra] wipes to] keep surfaces¹ visibly wet for 3 minutes. {Note to reviewer: if using reduced contact time for SARS-CoV-2, the following sentence will be required:} [For SARS-CoV-2, treated surfaces must remain visibly wet for 1 minute.] {Note to reviewer: if using reduced contact time for Human Coronavirus and/or Measles Virus and/or Mumps Virus and/or Respiratory Syncytial Virus (RSV), the following sentence will be required:} [For [Human Coronavirus] [and] [Measles Virus] [and] [Mumps Virus] [and] [Respiratory Syncytial Virus [RSV]], treated surfaces must remain visibly wet for 30 seconds.] [Let [permit] surface to [air] dry.]
- 4. Allow surface¹ to remain visibly wet for 3 minutes. {Note to reviewer: if using reduced contact time for SARS-CoV-2, the following sentence will be required:} [For SARS-CoV-2, treated surfaces must remain visibly wet for 1 minute.] {Note to reviewer: if using reduced contact time for Human Coronavirus and/or Measles Virus and/or Mumps Virus and/or Respiratory Syncytial Virus (RSV), the following sentence will be required:} [For [Human Coronavirus] [and] [Measles Virus] [and] [Mumps Virus] [and]

- [Respiratory Syncytial Virus [RSV]], treated surfaces must remain visibly wet for 30 seconds.] [Let [permit] surface to [air] dry.]
- 5. [Wipe surface and] let surface¹ [it] remain visibly wet for 3 minutes. {Note to reviewer: if using reduced contact time for SARS-CoV-2, the following sentence will be required:} [For SARS-CoV-2, treated surfaces must remain visibly wet for 1 minute.] {Note to reviewer: if using reduced contact time for Human Coronavirus and/or Measles Virus and/or Mumps Virus and/or Respiratory Syncytial Virus (RSV), the following sentence will be required:} [For [Human Coronavirus] [and] [Measles Virus] [and] [Mumps Virus] [and] [Respiratory Syncytial Virus [RSV]], treated surfaces must remain visibly wet for 30 seconds.] [Let [permit] surface to [air] dry.]

If surfaces are visibly dirty, clean first with another [wipe] [towelette] [cloth] [sheet] before disinfecting. Discard used [wipe] [towelette] [cloth] [sheet] in trash. [Do not flush [in toilet]].

For bacteriostatic use on odor-causing bacteria: DS6809 will effectively inhibit the growth of odor-causing bacteria when applied to hard, nonporous surfaces. Preclean. Wipe surface and let it remain visibly wet for 4 minutes. Repeat treatment every 24 hours, or more often if new growth appears.

*KILLS HIV ON PRE-CLEANED ENVIRONMENTAL SURFACES¹ / OBJECTS PREVIOUSLY SOILED WITH BLOOD / BODY FLUIDS in health care settings or other settings in which there is an expected likelihood of soiling of hard, non-porous inanimate surfaces / objects with blood or body fluids, and in which the surfaces / objects likely to be soiled with blood or body fluids can be associated with the potential for transmission of Human Immunodeficiency Virus Type 1 [HIV-1] [associated with AIDS].

Special Instructions for Cleaning and Decontamination against HIV-1 on Surfaces / Objects Soiled With Blood / Body Fluids.

Personal protection: Clean-up must always be done wearing protective gloves, gowns, masks and eye protection.

Cleaning procedure: Blood and other body fluids containing HIV must be visibly cleaned from surfaces and objects before application **of DS6809**. **DS6809** [this product] [wipe] [towelette] [cloth] [sheet] can be used for this purpose.

Contact time: Leave surface visibly wet for 3 minutes for HIV-1. Use appropriate contact time as listed on label for all other viruses [and] bacteria claimed.

Disposal of infectious material: Blood, body fluids, cleaning materials and clothing must be disposed of according to local regulations for infectious waste disposal.

DIRECTIONS FOR FLOOR WIPE USE:

It is a violation of Federal Law to use this product in a manner inconsistent with its labeling.

TO CLEAN AND DEODORIZE: Wipe surface¹ with wipe. Let air dry. Discard used wipe in trash. Do not flush in toilet.

TO CLEAN AND DISINFECT: Pre-clean floor in normal manner. [Attach a pre-moistened wipe to the mop head using the [velcro] [fasteners] provided.] Visibly wet floor with wipes. [Change wipe when soiled.] {or} [Replace with a fresh wipe once visibly soiled or no longer visibly wetting the surface.] Allow surface to remain visibly wet for 3 minutes. Let air dry. On average, one wipe will clean [x] square feet of floor. For a larger area you may need to use more than one wipe. [Discard used wipe in trash.] Do not flush. Do not use as a diaper wipe or for personal cleansing. [Contact manufacturer of wood floors prior to use.]

[Note: Not recommended for unpainted wood, natural marble or brass.] [Do not use on unfinished, oiled or waxed wood, unsealed tiles or carpet.] [Keep container flat and lid securely closed to keep cloths moist.]

{Optional representative graphic}











TO OPEN:

- 1. Cut off top of pouch with scissors.
- 2. Remove wipes from pouch.
- 3. Place wipes in plastic tub.
- 4. Discard empty pouch into trash.

TO USE WITH MOP:

- 1. Unfold top wipe in tub by pulling sides of the cloth over edges of tub.
- 2. Place sweeper on head.
- 3. Wrap wipe around head of sweeper.
- 4. Push edges of wipe into top of sweeper head.
- 5. Begin wiping. No rinsing required.
- 6. After use, remove soiled wipe and discard in trash. Do not flush.

SANITIZING [AND DEODORIZING]:

To sanitize [and deodorize] non-food contact surfaces¹; wipe surface, using enough [wipes] [towelettes] [cloths] to allow treated surface to remain visibly wet for 15 seconds. Let surface dry. For visibly soiled surfaces, clean excess dirt first.

{Note to reviewer: Non-refillable container}

STORAGE AND DISPOSAL

Store in original container in areas inaccessible to children. Keep securely closed. Non-refillable container. Do not reuse or refill this container. Discard empty container in trash or recycle [if available].

{Note to reviewer: Refillable container}

STORAGE AND DISPOSAL

Store in original container in areas inaccessible to children. Keep securely closed. Refillable container. [Reuse] [Refill] empty container only with **DS6809** [refills]. Do not reuse this container except as described. If not refilling, discard empty container in trash or recycle [if available].

Footnotes:

¹ On hard, non-porous, non-food surfaces

- ² If not satisfied, contact customer service at [email address] [phone number].
- ³ cushionyThick® is a registered trademark of U.S. Non-Wovens Corporation
- ⁴ When [disinfection] [sanitization] directions are followed. {Note to reviewer: Must choose one of the descriptors to include based upon the product claim.}
- ⁵ Kills 99.9% Pseudomonas aeruginosa, Staphylococcus aureus, and Norovirus
- ⁶ SARS-Related Coronavirus 2
- ⁷ Allow the surface to adjust to room temperature before disinfection.
- ⁸ This product removes the following allergens: [cockroach debris] [,] [cockroach matter] [,] [cockroach particles] [,] [[cat] [dog] [pet] [dander] [hair]] [,] [dust mite debris] [,] [dust mite matter] [,] [dust mite particles] [,] [hair] [,] [pollen [particles] [from timothy grass]]
- ⁹ Influenza A Virus/H3N2
- 10 [kills] Salmonella enterica
- 11 External surfaces only
- ¹² In retail sales per [Source:] Nielsen [Retail Measure Services]
- ¹³ To learn more, please scan QR code Breaks down into water and oxygen after several days, depending on the conditions
- ¹⁴ Disinfects against Norovirus, SARS-Related Coronavirus 2 [cause of COVID-19], Influenza A Virus/H3N2
- ¹⁵ Category IV formulas meet the lowest EPA-defined toxicity levels for ingestion, inhalation, eye and skin contact, which allows the product to be sold without DANGER (Category I), CAUTION WARNING (Category II) or WARNING CAUTION (Category III) signal words front of pack.
- ¹⁶ When used in accordance with instructions to open and securely close package.
- ¹⁷ Versus previous {Insert ABN, e.g. WypAll® Disinfecting Wipes}
- ¹⁸ Minimal dust, debris, or other air-borne impurities touch wipe prior to dispensing.
- ¹⁹ Over the product shelf life.
- ²⁰ Packaging lid design enables easy dispensing.
- ²¹ External surfaces only

{PACKET LABEL TO BE USED WITH MASTER CONTAINER LABEL}

DS6809

Active ingredient:	
Hydrogen peroxide	1.22%
Other ingredients:	98.78%
Total	100.00%

KEEP OUT OF REACH OF CHILDREN

See outer container for Use directions

DISPOSAL: Dispose [wipe] [towelette] [Cloth] in trash after use. Discard empty [pouch] [packet] in trash.

EPA. Reg. No. 6836-388

EPA. Est. No. (insert EPA Est. No. here])

Net Contents: Net Weight:

[optional - wipe dimensions:] X x X [inches] [in.]

Arxada, LLC 412 Mount Kemble Avenue, Suite 200S Morristown, NJ 07960 {Note to reviewer: The following are optional graphics.}







{Note to Reviewer: Similar representative graphics may be added for the final printed label.}









{Note to reviewer: Following is an optional graphic that may be used to illustrate non-public health bacteriostatic claims for odor causing bacteria.}









{Note to reviewer: The following are optional graphics that will be used to illustrate the scent.}















{Note to reviewer: The following are optional representative graphics. The graphics may be presented as seen below or may differ slightly in graphic design but not intent on the market container label.}





















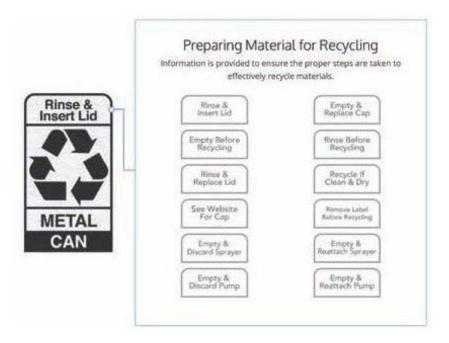




{Note to reviewer. The following may be used only if the supplemental registrant has obtained the appropriate certification.}

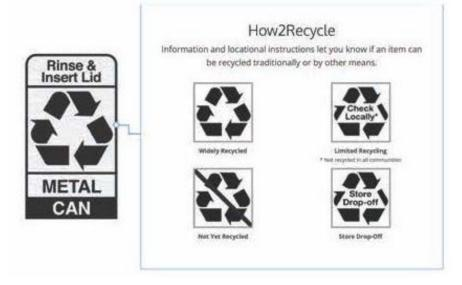









We want to be sure that you know how to recycle your whole package, not just a part of it! For a How?Recycle label like the one at right, each "tile" represents a different part of the package. This is really helpful for when you're trying to know how to recycle different parts of your package. How?Recycle labels are intended to be read left to right, based on which part of the packaging you encounter first.











{RECYCLING LOGO: The below graphics can be used to build a recycling logo. Any combination of top, middle, material, and bottom section can be used to build the logo. A recycling logo is optional and may be presented as shown below or may differ slightly in graphic design but not intent on the final marketed product label.}

{TOP SECTION:}



{MIDDLE SECTION:}









{MATERIAL SECTION:}

PLASTIC	PAPER	METAL
COATED PAPER	GLASS	MULTI-LAYER


{BOTTOM SECTION:}



{OPTIONAL TEXT:}

*Not recycled in all communities how2recycle.info

{Examples of final logos built from above sections:}



THE FOLLOWING SECTIONS CONTAIN PROPRIETARY LANGUAGE AND GRAPHICS.
THESE SECTIONS ARE ONLY AVAILABLE FOR SUPPLEMENTAL REGISTRANTS APPROVED FOR ITS USE.
D\$6809

{Note to reviewer: The following are optional proprietary graphics.} {Section 1}



{Note to reviewer: The following are optional proprietary graphics.} {Section 2}



{Note to reviewer: The following are optional proprietary graphics.} {Section 3}





{Note to reviewer: The following are optional proprietary claims and graphics. The graphics may be presented as seen below or may differ slightly in graphic design but not intent on the market container label. To be used by trademark holder only.}



















CLEANING CLAIMS:

- with the grease fighting power of Dawn[®]
- with the cleaning power of Dawn®
- From the Makers of [Dawn[®]][,] [America's #1¹²] Dish[washing] Liquid
- 2[3][4][5][6][7]-in-1: [Disinfects⁴][,] [+] [and] [Cleans Tough Messes][Scrubs Tough Messes][,] [+] [and] [Traps Grease][,] [+] [and] [Dissolves Soap Scum][,] [+] [and] [Kills⁴ [99.9% of] Germs⁵][,] [+] [and] [Breaks Down][Lifts] Dirt][,] [+] [and] [Sanitizes⁴][,] [+] [and] [Removes [More than] [99% of] [inanimate] Allergens⁸] [with] [PowerDot][PowerHex][Bounty[®] Quilted] [Texture] {Note to reviewer: The number of benefits chosen will match the number indicated.}

SCENT NAMES:

- Dawn Original [scent]
- Gain Original [Fresh] [scent]
- Gain Tropical Sunrise [scent]
- Febreze Linen & Sky [scent]
- Febreze Meadows & Rain [scent]
- Gain Moonlight Breeze [scent]

OTHER CLAIMS:

www.pgpro.com

{Note to reviewer: The following are optional proprietary claims and graphics.} {Section 5}

DO NOT FLUSH CLAIMS:

{Note to Reviewer: Either of these statements may appear somewhere on Kimberly-Clark's container label.}

- [NOT DESIGNED TO BE FLUSHED; CAN HARM PLUMBING, SEWERS, & THE ENVIRONMENT IF FLUSHED.]
- [THESE WIPES ARE NOT DESIGNED TO BE FLUSHED AND CAN HARM HOME PLUMBING, WASTEWATER SYSTEMS, AND THE ENVIRONMENT IF FLUSHED.]

CLEANING CLAIMS:

- A clean swipe with every wipe. WypAll[®]
- More cleaning power, less cleaning effort. WypAll[®].
- We don't make light of serious cleaning. WypAll[®].
- When your clean can't be compromised. WypAll[®].

ANTIMICROBIAL CLAIMS:

- Sustainably WypAll® your germs^{1,5} away active ingredient breaks down into water and oxygen
- WypAll® your germs^{1,5}, not your wallet

PACKAGING CLAIMS:

- A clean¹⁸, fresh wipe with every pull.¹⁶
- CLICK... the sound of a clean¹⁸ wipe.¹⁶
- Designed to [provide] [deliver] a clean¹⁸ wipe every time.¹⁶
- Designed with you in mind²⁰
- Double lids, double confidence¹⁶
- Dry-out prevention technology¹⁶ [with easy-to-close lid]
- Expect more²⁰ from your wipes dispenser. Experience the WypAll[®] difference.¹⁷
- Experience the WypAll® difference with [easy-to-close] double-secured lid [design] that helps [retain moisture] [prevent dryout]¹⁶
- Get[s] the [cleaning] job done with less hassle from wipes that sustain wetness^{16,17}
- Let WypAll® bring you into the future of dispensing with [easy-to-close] lid that keeps wipes wet.¹⁶
- Lid maintains the "wet" in "wet wipes"16
- [Minimize waste] [and] Maximize savings with wipes that sustain wetness. 16
- No more torn wipes [Patented][Patent pending] dispenser reduces waste [by X%].
- [Patented lid] [Patent pending lid] Lock[s] out dirt [or impurities] and lock[s] in moisture.
- [PurePull[™]] [SurePull[™]] Technology²⁰ [Lid] [Dispenser]
- [PurePull[™]] [SurePull[™]] Lid Technology: 1 Wipe at a Time.
- Same great cleaning performance from first sheet to the last [one][sheet]16
- [Seal] [Lid] [design] that ensures wipes don't dry out.¹⁶
- [SurePull[™]] [PurePull[™]] Lid Technology provides a clean¹⁸ wipe every time.¹⁶
- Waste not, want not. WypAll® delivers one fresh¹8 wipe at a time.¹6
- Wet to the last wipe [from 1 to X].¹⁶
- Wipes as fresh¹⁸ as on day one.^{16,19}

SUBSTRATE CLAIMS:

• Wipes eligible for [Kimberly-Clark] RightCycle recycling. To learn more, please scan QR code.



{Note to reviewer: The following are optional proprietary claims and graphics.} {Section 5 (cont.)}

LID GRAPHICS AND "TO OPEN" INSTRUCTIONS:

{Note to Reviewer: This optional graphic may appear on Kimberly-Clark's container label.}



{Note to Reviewer: One of the following sets of package-opening instructions may appear on Kimberly-Clark's container label.}

{Canister Directions - Option 1}

To Open Package:

- Flip open outer lid and lift inner lid.
- Pull out first wipe from center of the roll. Thread the wipe through the dispensing nozzle and pull up to remove wipe from package. The next wipe pops up automatically.
- Close inner lid.
- Close outer lid securely between uses to prevent moisture loss.

{Canister Directions - Option 2}

To Open Package:

- Open lid and lift inner cap.
- Pull out wipe from center of roll. Thread through hole in the cover. Snap inner cap securely.
- Pull up to remove wipe from package. The next wipe will pop up automatically.
- Close lid securely between uses.

{Canister Directions - Option 3}

To Open Package:

- Open lid and then inner cap.
- To start wipes, pull out wipe from center of roll and remove through [dispensing] opening [orifice]. [The next wipe will pop up automatically.] Close inner cap.
- Close lid between uses [to retain moisture] [to prevent moisture loss].

{Canister Directions - Option 4}

To Open Package:

- [Flip] open [top] [outer] lid. Remove inner cap [lid] by lifting upward.
- Pull out wipe [sheet] [cloth] from center of roll. Thread through dispensing opening [hole] and pull up to an angle to remove wipe [sheet] [cloth]. [The next wipe will pop up automatically.] Replace inner cap [lid].
- Close [top] [outer] lid between uses.

{Note to reviewer: The following are optional proprietary claims and graphics.} {Section 5 (cont.)}







{Note to reviewer: The following are optional proprietary graphics.} {Section 6}









