## AUG. -11' 99 (WED) 16:12 SC JOHNSON & SON INC

TEL: 414 631 4716 8-17-99 P. 006

[All text in (parenthesis) is optional and may or may not be included on final label.]

4822-510

VANISH<sup>®</sup> Drop-Ins<sup>®</sup>

For Home Use Antibacterial In-Tank Toilet Bowl Water Sanitizer

S.C. Johnson (A Family Company) (Economic Refill)(Refill)(Value Pack)

ACTIVE INGREDIENT: Trichloro-s-triazinetrione OTHER INGREDIENTS:

82.4% 17.6%

KEEP OUT OF REACH OF CHILDREN DANGER See additional precautions on back panel

EPA Reg. No. 4822-510 EPA Est. No. 4822-MEX-1

Questions? Comments? Call 800-558-5252 or Write Helen Johnson ©1999 (2000) (2001) S.C. Johnson & Son, Inc. Racine, WI 53403-2236 U.S.A. All Rights Reserved

Net Weight: 1.2 oz., 35 g (when two tablets 2.4 oz., 70 g)

(U.S. Patent No. 5,648,314)


Kills 99.9% of bathroom germs in the toilet bowl water (10/20/30 minutes) after each flush. Kills 99.9% of many odor-causing germs in the toilet bowl water (10/20/30 minutes) after each flush. Kills 99.9% of some germs such as Salmonella choleraosuis, Enterococcus faecalis and Echerichia coli (E. coli ATCC 11229) in the toilet bowl water.

VANISH<sup>®</sup> Drop-Ins<sup>®</sup> with Stain Repel fights tough stains and <u>kills</u> 99.9% of many germs (such as Salmonella choleraesuls, Enterococcus faecalis, and Escherichia coli (E. coli ATCC 11229)) in the toilet bowl water for up to 9 weeks.

VANISH<sup>®</sup> Drop-Ins<sup>®</sup> fights tough stains and <u>kills</u> odor-causing germs for up to 9 weeks. VANISH<sup>®</sup> Drop-Ins<sup>®</sup> fights tough stains and <u>kills bathroom</u> germs for up to 9 weeks.

Bleach Starter Refill With Stain Repel Stain Repel Bleach More bleach to the bowl Helps keep bowl clean Cleans and deodorizes with every flush Keeps bowl fresh and clean Helps keep bowl cleaner Keeps your toilet bowl stain-free Fights tough stains. Repels tough hard water, mineral, and limescale stains. Consistent release formula

a C	CE	P		Ŀ.	ର ଇନ୍ଦ୍ର ଆନ୍ଦ୍ର
	aug	17	199	99	
lia <b>der Th</b> e I Audenticióa	Act, as a	159.000	e, Fui I, for	igiciói the	i ent
pesticide (c CPA Reg. N	sistered u	122 -	21	0	Mari -



Controls odor-causing germs in the bowl water Continuous real bleach cleaning and deodorizing Tablets wrapped for skin protection Child resistant packaging. Phosphate free Contains no dyes Deodorizes Cleans up to 9 weeks Deodorizes for up to 9 weeks Helps make cleaning easier No mess in tank No messy residue or clogging in the tank Automatic toilet bowl cleaner Controls odor produced by odor-causing bacteria Controls the growth of bacteria that cause odors. Controls odors caused by odor-causing germs. VANiSH<sup>®</sup> Drop-Ins<sup>®</sup> delivers stain-repelling cleaners with avery flush to keep your toilet bowl cleaner. When the tablet has dissolved, simply place a new VANiSH<sup>®</sup> Drop-Ins<sup>®</sup> Refill Tablet in the tank. For longer-lasting stain-repelling action, try VANiSH<sup>®</sup> Hang-Ins<sup>®</sup> For longer-lasting antibacterial action, try VANISH® Hang-Ins® Stain Repel Blue + Bleach (Drop-Ins<sup>®</sup>) Cleans and deodorizes with every flush Helps keep your toilet bowl stain-free. Bleach Cleaning Won't harm (plumbing pipes) (and) (septic systems) For colored toilets Leaves Bowl Sanitary Deodorizes Recommended for use only in toilets that are flushed regularly New, Improved Improved bleach delivery Long(er) lasting Long life

2

#### [Outer box]

When the tablet has dissolved, simply place a new VANiSH<sup>®</sup> Drop-Ins<sup>®</sup> Refill Tablet in the tank.

This package contains 1(2) tablet(s)

**DIRECTIONS FOR USE:** It is a violation of Federal law to use this product in a manner inconsistent with its labeling.

Before placing VANISH<sup>®</sup> Drop-Ins<sup>®</sup> in your tank, clean toilet bowl thoroughly, including under the rim.

- 1. Remove toilet tank cover.
- 2. Cut open tablet pouch with scissors along dotted line. Do not remove tablet.

3. Flush toilet. Wait until water level is low and bottom valve is closed. Use pouch to drop tablet into corner of tank away from bottom valve opening or toilet mechanism (see diagram). DO NOT TOUCH TABLET DIRECTLY. Dispose of pouch as directed in disposal statement.

4. IMPORTANT: Wait 10 minutes before flushing. Do not remove tablet once installed.

5. When tablet dissolves, simply add a new VANiSH<sup>®</sup> Drop-Ins<sup>®</sup> (with Stain Repel).

This product should be used in toilets that are flushed daily.

### PRECAUTIONARY STATEMENTS

HAZARDS TO HUMANS AND DOMESTIC ANIMALS

**DANGER:** Corrosive. Causes skin and eye damage. May be fatal if swallowed. Do not get in eyes, on skin or on clothing. Protect eyes and skin when handling. Irritating to nose and throat. Avoid breathing dust.

CHEMICAL HAZARD: STRONG OXIDIZING AGENT. Do not mix with other chemicals. Only add to water in toilet tank. Do not use with other cleaning or household chemicals, including acids and ammonia, as dangerous fumes may result.

FIRST AID: If in Eyes: Immediately flush with cold water for at least 15 minutes. Then get immediate medical attention. If on Skin: Brush off excess chemicals and flush skin with cold water for at least 15 minutes. If irritation persists, get medical attention. If Inhaled: Remove to fresh air. If breathing is difficult, have trained person administer oxygen. If not breathing, give artificial respiration. Call a physician immediately. If Swallowed: Drink large amounts of water. DO NOT induce vomiting. Avoid alcohol. Never give anything by mouth to an unconscious person. Call a physician or poison control center immediately. Note to Physician: Probable mucosal damage may contraindicate the use of gastric lavage.

STORAGE: Store out of reach of children. DISPOSAL: Do not reuse pouch. Rinse pouch thoroughly before discarding in trash.

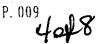
Questions? Comments? Call 800-558-5252 or Write Helen Johnson © <u>1999 (2000) (2001)</u> S.C. Johnson & Son, Inc. Racine, WI 53403-2236 U.S.A. All Rights Reserved

Net Weight: 1.2 oz., 35 g (when two tablets 2.4 oz., 70 g)

(U.S. Patent No. 5,648,314)

14.5

a server for a survey we we share the first for the server of the server



4

[The text below will appear on each pouch enclosed in a box. Directions for use will be included on pouch if there is sufficient room to print text]

VANISH® Drop-Ins®

Cut Here To Open Contains 1(2) Tablet(s) For Home Use Antibacterial In-Tank Toilet Bowl Water Sanitizer

82.4%
17.6%

# KEEP OUT OF REACH OF CHILDREN DANGER

Net Weight: 1.2 oz., 35 g

See additional precautions (and complete Directions for Use) on full outer label.

**DIRECTIONS FOR USE:** It is a violation of Federal law to use this product in a manner inconsistent with its labeling.

Before placing VANiSH<sup>®</sup> Drop-Ins<sup>®</sup> in your tank, clean toilet bowl thoroughly, including under the rim.

1. Remove toilet tank cover.

2. Cut open tablet pouch with scissors along dotted line. Do not remove tablet.

3. Flush toilet. Wait until water level is low and bottom valve is closed. Use pouch to drop tablet into corner of tank away from bottom valve opening or toilet mechanism (see diagram). DO NOT TOUCH TABLET DIRECTLY. Dispose of pouch as directed in disposal statement.

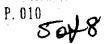
4. IMPORTANT: Wait 10 minutes before flushing. Do not remove tablet once installed.

5. When tablet dissolves, simply add a new VANISH<sup>®</sup> Drop-Ins<sup>®</sup> (with Stain Repel).

This product should be used in toilets that are flushed daily.

Questions? Comments? Call 800-558-5252 or Write Helen Johnson © <u>1999 (2000) (2001)</u> S.C. Johnson & Son, Inc. Racine, WI 53403-2236 U.S.A. All Rights Reserved

(U.S. Patent No. 5,648,314)



[Following labels are intended for packages that also include a blue surfactant cleaning tablet. No pesticidal claims are being made for the blue tablet. Since the outer box contains both a regulated bleach tablet and a blue cleaning tablet, the pesticidal label wording dominates except on the blue cleaning tablet pouch. Claims and marketing wording for the VANiSH<sup>®</sup> Drop-Ins<sup>®</sup> without the blue cleaning tablet can also be used with this version.]

[Outer Box Label]

VANiSH<sup>®</sup> Drop-Ins<sup>®</sup>

For Home Use Antibacterial In-Tank Toilet Bowl Water Sanitizer Blue + Bleach Stain Repel Blue + Bleach Blue Freshening + Bleach Cleaning

#### BLEACH TABLET

ACTIVE INGREDIENT:	t.
Trichloro-s-triazinetrione	82.4%
OTHER INGREDIENTS:	17.6%

## KEEP OUT OF REACH OF CHILDREN DANGER

See additional precautions on back panel

Not Weight: Bleach tablet - 1.2 oz. (35 g) Blue tablet - 2.6 oz. (75 g)

(U.S. Patent No. 5,648,314)

EPA Reg. No. 4822-510 EPA Est. No. 4822-MEX-1

Questions? Comments? Call 800-558-5252 or Write Helen Johnson © <u>1999 (2000) (2001)</u> S.C. Johnson & Son, Inc. Racine, WI 53403-2236 U.S.A. All Rights Reserved

**DIRECTIONS FOR USE:** It is a violation of Federal law to use this product in a manner inconsistent with its labeling.

Before placing VANISH<sup>®</sup> Drop-Ins<sup>®</sup> in your tank, clean toiler bowl thoroughly, including under the rim.

1. Remove toilet tank cover.

2. Cut open both pouches with scissors along dotted line. Do not touch bleach tablet or blue tablet directly. Do not remove protective wrapping around blue tablet ... it dissolves quickly.

3. Flush toilet. Wait until water level is low and bottom valve is closed. Use pouches to drop both tablets into corner of tank away from bottom valve opening or toilet mechanism (see diagram). Note: The two tablets are designed to be used together.

4. IMPORTANT: Wait 10 minutes before flushing. Do not remove tablets once installed.

5. When tablets dissolve, simply add new VANiSH<sup>®</sup> Drop-Ins<sup>®</sup> Blue + Bleach (with Stain Repel) (to help keep your bowl fresh and sanitary).

This product should be used in toilets that are flushed daily.

## P. 011 lest 8

6

## PRECAUTIONARY STATEMENTS HAZARDS TO HUMANS AND DOMESTIC ANIMALS

**DANGER:** Corrosive. Causes skin and eye damage. May be fatal if swallowed. Do not get in eyes, on skin or on clothing. Protect eyes and skin when handling. Irritating to nose and throat. Avoid breathing dust.

CHEMICAL HAZARD: STRONG OXIDIZING AGENT. Do not mix with other chemicals. Only add to water in toilet tank. Do not use with other cleaning or household chemicals, including acids and ammonia, as dangerous furnes may result.

FIRST AID: If in Eyes: Immediately flush with cold water for at least 15 minutes. Then get immediate medical attention. If on Skin: Brush off excess chemicals and flush skin with cold water for at least 15 minutes. If irritation persists, get medical attention. If inhaled: Remove to fresh air. If breathing is difficult, have trained person administer oxygen. If not breathing, give artificial respiration. Call a physician immediately. If Swallowed: Drink large amounts of water. DO NOT induce vomiting. Avoid alcohol. Never give anything by mouth to an unconscious person. Call a physician or poison control center immediately. Note to Physician: Probable mucosal damage may contraindicate the use of gastric lavage.

STORAGE: Store out of reach of children. DISPOSAL: Do not reuse pouch. Rinse pouch thoroughly before discarding in trash.

and the second second second second



[The text below will appear on the registered bleach pouch enclosed in the box with the non-registered blue pouch. Directions for use will be included on pouch if there is sufficient room to print text]

VANISH<sup>®</sup> Drop-Ins<sup>®</sup>

Cut Here To Open Contains I Bleach Tablet For Home Use Antibacterial In-Tank Toilet Bowl Water Sanitizer Bleach

ACTIVE INGREDIENT:Trichloro-s-triazinctrione82.4%OTHER INGREDIENTS:17.6%

#### KEEP OUT OF REACH OF CHILDREN DANGER

See additional precautions (and complete Directions for Use) on full outer label. (U.S. Patent No. 5,648,314)

NET WT. 1.2 oz (35 g)

**DIRECTIONS FOR USE:** It is a violation of Federal law to use this product in a manner inconsistent with its labeling.

## IN-TANK TOILET BOWL WATER SANITIZER AND CLEANER

Before placing VANiSH<sup>®</sup> Drop-Ins<sup>®</sup> in your tank, clean toilet bowl thoroughly, including under the rim.

I. Remove toilet tank cover.

2. Cut open both pouches with scissors along dotted line. Do not touch bleach tablet or blue tablet directly. Do not remove protective wrapping around blue tablet ... it dissolves quickly.

3. Flush toilet. Wait until water level is low and bottom valve is closed. Use pouches to drop both tablets into corner of tank away from bottom valve opening or toilet mechanism (see diagram). Note: The two tablets are designed to be used together.

4. IMPORTANT: Wait 10 minutes before flushing. Do not remove tablet once installed.

5. When tablet dissolves, simply add new VANiSH<sup>p</sup> Drop-Ins<sup>p</sup> Blue + Bloach (with Stain Repel) (to help keep your bowl fresh and sanitary).

This product should be used in toilets that are flushed daily.

EPA Reg. No. 4822-510 EPA Est. No. 4822-MEX-1

Questions? Comments? Call 800-558-5252 or Write Helen Johnson @ 1999 (2000) (2001) S.C. Johnson & Son, Inc. Racine, WI 53403-2236 U.S.A. All Rights Reserved

7

and shares and

\_\_\_\_



[The text below will appear on the non-registered blue cleaning pouch enclosed in the box with the registered bleach pouch. Directions for use will be included on pouch if there is sufficient room to print text]

VANISH<sup>®</sup> Drop-Ins<sup>®</sup> Blue

Cut Here To Open Contains 1 Blue Tablet For Home Use Stain Repel Blue Blue Freshening

(Directions for use on outer box)

Net Weight: 2.6 oz. (75 g)

Instructions - Read Carefully Clean toilet bowl thoroughly, including under the rim

Directions for Use:

1. Remove toilet tank cover.

2. Cut open both pouches with scissors along dotted line. Do not touch bleach tablet or blue tablet directly. Do not remove protective wrapping around blue tablet . . . it dissolves quickly.

3. Flush toilet. Wait until water level is low and bottom valve is closed. Use pouches to drop both tablets into corner of tank away from bottom valve opening or toilet mechanism (see diagram). Note: The two tablets are designed to be used together.

4. IMPORTANT: Wait 10 minutes before flushing. Do not remove tablets once installed.

5. When tablets dissolve, simply add new VANiSH<sup>®</sup> Drop-Ins<sup>®</sup> Blue + Bleach (with Stain Repel) (to help keep your bowl fresh and sanitary.)

This product should be used in toilets that are flushed daily,

CAUTION: HARMFUL IF SWALLOWED. MAY CAUSE EYE IRRITATION. Contains anionic surfactant, FIRST AID: IF SWALLOWED: Drink a glass of water and call a physician. IF IN EYES: Rinse with water for 20 minutes. If irritation persists, contact a physician. KEEP OUT OF REACH OF CHILDREN.

Questions? Comments? Call 800-558-5252 or Write Helen Johnson © <u>1999 (2000) (2001)</u> S.C. Johnson & Son, Inc. Racine, WI 53403-2236 U.S.A. All Rights Reserved