JUL - 6 1994

John S. Thornton Miles Inc. P.O. Box 4913 8400 Hawthorn Road Kansas City, MO 64120-0013

Dear Mr. Thornton:

Subject: Deleted uses

Guthion 2S Emulsifiable Insecticide

EPA Registration No. 3125-123

Amendment application of November 5, 1993

The amendment referred to above, submitted in connection with registration under Federal Insecticide, Fungicide and Rodenticide Act, is acceptable provided that you:

Submit five (5) copies of your final printed labeling before you release the product for shipment.

If these conditions are not complied with, the registration will be subject to cancellation in accordance with FIFRA sec 6 (e). Your release for shipment of the product bearing the amended labeling constitutes acceptance of these conditions.

A stamp copy of the labeling is enclosed for your records.

Sincerely yours,

DHE

Dennis H. Edwards, Jr. Product Manager (19) Insecticide Rodenticide Branch Registration Division (7505C)

Enclosure

U.S. LABEL

Base Pre-Reg. (8003)

2918

Reason to Issue: To delete the use on cranberries, almonds, artichokes, eggplant, and peppers; and to delete trunk spray applications on plums and prunes.

Date of Draft: 10/25/93(Pre-Reg)(Cf

RESTRICTED USE PESTICIDE

Due to Acute Toxicity

For retail sale to and use only by Certified Applicators or persons under their direct supervision and only for those uses covered by the Certified Applicator's certification.

GUTHION 2S Emulsifiable Insecticide

FOR EFFECTIVE ECONOMICAL INSECT CONTROL

ACTIVE INGREDIENT:

Contains 2 iii O,O-Dimethyl S-[(4-oxo-1,2,3-benzotriazin-3(4H)-yl)methyl] phosphorodithioate per gallon.

DO NOT STORE BELOW 25°F. PROTECT FROM HEAT. KEEP AWAY FROM OPEN JAME. DO NOT HEAT.

EPA Reg. No. 3125-123

NET CONTENTS: ___

GALLONS

KEEP OUT OF REACH OF CHILDREN

STOP - READ THE LABEL BEFORE USE.

DANGER PELIGRO



POISON

(See rear panel for Statements of Practical Treatment and Additional Precautionary Statements)

Si usted no entiende la etiqueta, busque a alguien para que de la explique a usted en detalle.

(If you do not understand the label, find someone to explain it to you in detail.)

ACCEPTED
with COMMENTS
in EPA Letter Dated

JUL - 6 1994

Profer the Federal Insecticide.
Largelite, and Rodenticide Act
Largelited, for the positivide
registered under EPA Reg. No.

MILES M





Emulsifiable Insecticide GUTHION

1

PRECAUTIONARY STATEMENTS

HAZARDS TO HUMANS AND DOMESTIC ANIMALS

DANGER



Fatal if swallowed, inhaled, or absorbed through the skin. Do not get in eyes, on skin or on clothing. Do not breathe vapor or spray mist. Spray operator should work to windward to stay out of drift or mist.

Do not contaminate feed or foodstuffs. Keep out of reach of children and domestic animals.

Personal Protective Equipment: Some materials that are chemical-resistant to this product are listed below. If you want more options, follow the instructions for category G on an EPA chemical-resistance category selection chart.

Handlers who may be exposed to the dilute through application, or other tasks must wear:

- · Coveralls over short-sleeved shirt and short pants
- Chemical-resistant gloves, such as barrier laminate or viton
- Chemical-resistant footwear plus socks
- Chemical-resistant headgear for overhead exposure
- Chemical-resistant apron when cleaning equipment
- Dust/mist filtering respirator (MSHA/NIOSH approval) number prefix TC-21C)

Handlers who may be exposed to the concentrate through mixing, loading, application of, or other tasks must wear:

- · Coveralls over short-sleeved shirt and short pants
- Chemical-resistant gloves, such as barrier laminate or viton
- Chemical-resistant footwear plus socks.
- Protective evewear
- Chemical-resistant headgear
- Chemical-resistant apron when mixing or loading
- For exposures in enclosed areas, a respirator with either an organic vapor-removing cartridge with a prefilter approved for pesticides(MSHA/NIOSH) approval number prefix TC-23C), or a canister approved for pesticides (MSHA/NIOSH approval number prefix TC-14G)

 For exposures outdoors, dust/mist filtering respirator (MSHA/NIOSH approval number prefix TC-21C)

Discard clothing and other absorbent materials that have been drenched or heavily contaminated with this products concentrate. Do not reuse them. Follow manufacturer's instructions for cleaning/maintaining PPE If no such instructions for washables, use detergent and hot water. Keep and wash PPE separately from other laundry.

Engineering controls statements:

- Human flaggers must be in enclosed cabs
- When handlers use closed systems, enclosed cabs, or aircraft in a manner that meets the requirements listed in the Worker Protection Standard (WPS) for agricultural pesticides [40 CFR 170.240(d)(4-6)], the handler PPE requirements may be reduced or modified as specified in the WPS.
- Enclosed cabs must be used in a manner that meets the requirements listed in the Worker Protection Standard (WPS) for agricultural pesticides [40 CFR 170.240(d)(4-6)]. The handler PPE requirements may be reduced or modified as specified in the WPS.

User Safety Recommendations:

User should:

- Wash hands before eating, drinking, chewing gum, using tobacco or using the toilet.
- Remove clothing immediately if pesticide gets inside. Then wash thoroughly and put on clean clothing.
- Remove PPE immediately after handling this product. Wash the outside of gloves before removing. As soon as possible, wash thoroughly and change into clean clothing.

SYMPTOMS OF POISONING: A sense of "tightness" in the chest. Sweating. Contracted pupils. Stomach pains. Vomiting and diarrhea



STATEMENTS OF PRACTICAL TREATMENT

Organophosphate

4418

In case of poisoning call a physician immediately. Have patient lie down and keep quiet. If swallowed, vomiting should be induced. Administer water freely and induce vomiting by giving one dose (1/2 oz or 15 ml) of syrup of ipecac. If vorniting does not occur within 10 to 20 minutes, administer second dose. If syrup of ipecac is not available, induce vomiting by sticking finger down throat. Repeat until vomit fluid is clear. Never give anything by mouth to an unconscious person. Professional medical assistance should be secured immediately. If on skin, remove contaminated clothing and wash skin immediately with soap and warm water. If eyes are contaminated, wash with flowing water for at least 15 minutes.

TO PHYSICIAN: ANTIDOTE - Administer atropine sulfate in large therapeutic doses. Repeat as necessary to the point of tolerance. 2-PAM is also antidotal and may be administered in conjunction with atropine.

Compound inhibits cholinesterase resulting in stimulation of the central nervous system, the parasympathetic nervous system, and the somatic motor nerves. Do not give morphine. Watch for pulmonary edema, which may develop in serious cases of poisoning even after 12 hours. At first sign of pulmonary edema, the patient should be placed in an oxygen tent and treated symptomatically.

ENVIRONMENTAL HAZARDS

This pesticide is extremely toxic to fish and wild

1

j

For terrestrial uses, do not apply directly to water or to areas where surface water is present or to intertidal areas below the mean high water mark. Do not contaminate water when disposing of equipment wastewater. Drift and runoff from treated areas may be hazardous to aquatic organisms in neighboring areas.

This product is highly toxic to bees exposed to direct treatment or residues on blooming crops or weeds. Do not apply this product or allow it to drift to blooming crops or weeds if bees are visiting the treatment area. Protective information may be obtained from your Cooperative Agricultural Extension Service.

PHYSICAL AND CHEMICAL HAZARDS

Keep away from open flame. Do not heat.

ROTATIONAL CROPS

Do not plant root crops other than those with registered azinphos-methyl uses in azinphos-methyl treated soil sooner than 6 months after the last application. Do not

plant any other crop other than those with registered azinphos-methyl uses in treated soil sooner than 30 days after last application.





DIRECTIONS FOR USE

It is a violation of federal law to use this product in a manner inconsistent with its labeling. Do not apply this product in a way that will contact workers or other persons, either directly or through drift. Only protected handlers may be in the area during application. For any requirements specific to your State or Tribe, consult the agency responsible for pesticide regulation.

AGRICULTURAL USE REQUIREMENTS

Use this product only in accordance with its labeling and with the Worker Protection Standard, 40 CFR part 170. This Standard contains requirements for the protection of agricultural workers on farms, forests, nurseries, and greenhouses, and handlers of agricultural pesticides. It contains requirements for training, decontamination, notification, and emergency assistance. It also contains specific instructions and exceptions pertaining to the statements on this label about personal protective equipment (PPE), and restricted-entry interval. The requirements in this box only apply to uses of this product that are covered by the Worker Protection Standard.

Do not enter or allow worker entry into treated areas during the restricted entry interval (REI) of 48 hours.

The REI is 72 hours in outdoor areas where average rainfall is less than 25 inches a year.

PPE required for early entry to treated areas that is permitted under the Worker Protection Standard and that involves contact with anything that has been treated, such as plants, soil, or water, is:

- Coveralls over short-sleeved shirt and short pants
- Chemical-resistant gloves, such as barrier laminate or viton
- · Chemical-resistant footwear plus socks
- Chemical-resistant headgear for overhead exposure

IMPORTANT: Read these entire Directions and Conditions of Sale before using GUTHION 2S emulsifiable insecticide.

CONDITIONS OF SALE: THE DIRECTIONS ON THIS LABEL WEPF DETERMINED THROUGH RESEARCH TO BE THE DIRECTIONS FOR CORRECT USE OF THIS PRODUCT. THIS PRODUCT HAS BEEN TESTED FOR A RANGE OF WEATHER CONDITIONS SIMILAR TO THOSE WEATHER CONDITIONS THAT ARE ORDINARY AND CUSTOMARY IN THE GEOGRAPHIC AREA WHERE THE PRODUCT IS USED. INSUFFICIENT CONTROL OF PESTS AND/OR INJURY TO THE CROP TO WHICH THE PRODUCT IS APPLIED MAY RESULT FROM THE OCCURRENCE OF EXTRAORDINARY OR UNUSUAL WEATHER, OF FROM FAILURE TO FOLLOW LABEL DIRECTIONS. IN ADDITION, FAILURE TO FOLLOW LABEL

DIRECTIONS MAY CAUSE INJURY TO OTHER CROPS, ANIMALS, MAN, OR THE ENVIRONMENT. MILES OFFERS, AND THE BUYER ACCEPTS AND USES, THIS & PRODUCT SUBJECT TO THE CONDITIONS THAT EXTRAORDINARY OR UNUSUAL WEATHER, OR FAILURE TO FOLLOW LABEL DIRECTIONS ARE BEYOND THE CONTROL OF MILES AND ARE, THEREFORE, THE RESPONSIBILITY OF THE BUYER.

MIXING: GUTHION 2S emulsifiable insecticide forms an emulsion when diluted with water and is suitable for use in all power-operated ground sprayers and aircraft sprayers. To mix with water, pour the required amount of GUTHION 2S into full amount of water and then agitate. If cold water is to be used and nozzle or screen plugging is experienced, 16 mesh slotted screens (from Spraying Systems Co.) are recommended.

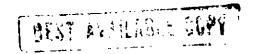
COMPATIBILITY: GUTHION 2S is physically compatible with many registered pesticides and liquid fertilizers. When considering mixing GUTHION 2S with other pesticides or with liquid fertilizers, first contact your supplier. For further information, contact your local Miles representative. If your supplier and Miles representative have no experience with the combination you are considering, you should conduct tests to determine physical compatibility.

To determine physical compatibility, pour the recommended proportions of each chemical with the same proportion of water as will be present in the chemical ! supply tank into a suitable container, mix thoroughly and allow to stand for five minutes. If the combination remains mixed, or can be remixed readily, the mixture is considered physically compatible. When mixing wettable powder or dry flowable formulations, add and disperse these first, then add liquid pesticides. Conduct another compatibility test at concentrations which will be present ! in the irrigation lines. If there is any separation which cannot be remixed readily, Miles recommends that the combination not be used.

Combinations should be kept agitated and should be applied immediately. Do not allow combinations to sit for prolonged periods in the chemical supply tank or irrigation lines.

DOSAGE: Use specified dosage of GUTHION 2S in the amount of water necessary to give complete coverage of foliage. The type of equipment used will determine the concentration required.

SPRAYING: Work to windward. Protect sprayer operators from drift or mist. When low volumes of spray are applied, complete coverage and thorough application are essential for most effective results. Schedule applications in accordance with local conditions. Consult your State Agricultural Experiment Station or Extension Service for specific use information in your area.



CHEMIGATION

GUTHION 2S may be applied through recommended types of irrigation systems to many crops. The REMARKS section for each crop list the types of applications allowed. If application through irrigation systems is not listed in the REMARKS section for a crop, GUTHION 2S may not be applied to that crop through irrigation systems.

Types of Irrigation Systems: Apply GUTHION 2S only through sprinkler, including center pivot, lateral move, side roll, overhead solid set, or low pressure sprinkler irrigation systems. Do not apply GUTHION 2S through any other type of irrigation systems.

GENERAL DIRECTIONS FOR ALL RECOMMENDED TYPES OF IRRIGATION SYSTEMS

Uniform Water Distribution and System Calibration: The irrigation system must provide uniform distribution of treated water. Crop injury, lack of effectiveness, or illegal pesticide residues in the crop can result from nonuniform distribution of treated water.

The system must be calibrated to uniformly apply the rates specified for chemigation application for specific crops. If you have questions about calibration, you should contact State Extension Service specialists, equipment manufacturers or other experts.

Chemigation Monitoring: A person knowledgeable of the chemigation system and responsible for its operations, or under the supervision of the responsible person, shall shut the system down and make necessary adjustments should the need arise.

Drift: Do not apply when wind speed favors drift beyond the area intended for treatment.

Required System Safety Devices: The system must contain a functional check valve, vacuum relief valve, and low pressure drain appropriately located on the irrigation pipeline to prevent water source contamination from backflow

The pest cide injection pipeline must contain a functional, automatic, quick-closing check valve to prevent the flow of fluid back toward the injection pump.

The pesticide injection pipeline must also contain a functional, normally closed, solenoid-operated valve located on the intake side of the injection pump and connected to the system interlock to prevent fluid from being withdrawn from the supply tank when the irrigation system is either automatically or manually shut down.

The system must contain functional interlocking controls to automatically shut off the pesticide injection pump when the water pump motor stops.

The irrigation line or water pump must include a functional pressure switch which will stop the water pump moter when the water pressure decreases to the point when pesticide distribution is adversely affected.

Systems must use a metering pump, such as a positive displacement injection pump (e.g., diaphragm pump) effectively designed and constructed of materials that are compatible with pesticides and capable of being fitted with a system interlock.

Using Water from Public Water Systems: DO NOT APPLY GUTHION 2S THROUGH ANY IRRIGATION SYSTEM PHYSICALLY CONNECTED TO A PUBLIC WATER SYSTEM. Public water system means a system for the provision to the public of piped water for human consumption if such system has at least 15 service connections or regularly services an average of at least 25 individuals daily at least 60 days out of the year.

GUTHION 2S may be applied through any of the recommended types of irrigation systems which may be supplied by a public water system only if the water from the public water system is discharged into a reservoir tank prior to pesticide introduction. There shall be a complete physical break (air gap) between the outlet end of the fill pipe and the top or overflow rim of the reservoir tank of at least twice the inside diameter of the fill pipe. Before beginning chemigation, always make sure that the air gap exists and that there is no blockage of the overflow or the reservoir tank.

Any irrigation system using water supplied from a public water system must also meet the following requirements:

The pesticide injection pipeline must contain a functional, automatic quick-closing check valve to prevent the flow of fluid back toward the injection pump.

The pesticide injection pipeline must contain a functional, normally closed, solenoid-operated valve located on the intake side of the injection pump and connected to the system interlock to prevent fluid from being withdrawn from the supply tank when the irrigation system is eitner automatically or manually shut down.

The system must contain functional interlocking controls to automatically shut off the pesticide injection pump when the water pump motor stops or in cases where there is no water pump, when the water pressure decreases to the point where pesticide distribution is adversely affected.

Systems must use a metering pump, such as a positive displacement injection pump (e.g., diaphragm pump) effectively designed and constructed of materials that are compatible with pesticides and capable of being fitted with a system interlock.

Do not apply when wind speed tavors drift beyond the area intended for treatment.



7) 18

Posting Requirements: This sign is in addition to any sign posted to comply with the Worker Protection Standard. Posting of areas to be chamigated is required when 1) any part of a created area is within 300 feet of sensitive areas such as residential areas, labor camps, businesses, day care centers, hospitals, in-patient clinics, nursing homes or any public areas such as schools, parks, playgrounds, or other public facilities not including public roads, or 2) when the chemigated area is open to the public such as golf courses or retail greenhouses.

Posting must conform to the following requirements: Treated areas shall be posted with signs at all usual points of entry and along likely routes of approach from the listed sensitive areas. When there are no usual points of entry, signs must be posted in the corners of the treated areas and in any other location affording maximum visibility to sensitive areas. The printed side of the sign should face away from the treated area towards the sensitive areas. The signs shall be printed in English. Signs must be posted prior to application and must remain posted until foliage has dried and soil surface water has disappeared. Signs may remain in place indefinitely as long as they are composed of materials to prevent deterioration and maintain legibility for the duration of the posting period.

All words shall consist of letters at least 2-1/2 inches tall, and all letters and the symbol shall be a color which sharply contrasts with their immediate background. At the top of the sign shall be the words KEEP OUT, followed by an octagonal stop sign symbol at least 8 inches in diameter containing the word STOP. Below the symbol shall be the words PESTICIDES IN IRRIGATION WATER.

Posting required for chemigation does not replace other posting and reentry interval requirements for farm-worker safety.

Compatibility: When mixing with other chemicals refer to Compatibility section elsewhere on this label.

Agitation: For application of GUTHION 2S alone, a chemical supply tank is not necessary for premixing since GUTHION 2S mixes well with water in the irrigation line. If a chemical supply tank is used, for application of GUTHION 2S alone or in combination with liquid fertilizer or other chemicals, constant strong mechanical or hydraulic agitation must be maintained in the chemical supply tank during the entire period of application.

Chemical Supply Tank Dilution: If a chemical supply tank is used, you must determine the required amounts of GUTHION 2S to mix in the cank.

The amount of GUTHION 25 needed equals the number of pints of GUTHION 25 to be applied per acre multiplied by the number of acres to be chemigated.

The amount of emulsion needed equals the gallons of emulsion delivered per hour by the injection pump multiplied by the number of hours chemigation will take place.

The amount of water needed equals the amount of emulsion needed minus the amount of GUTHION 2S needed.

For example, if you want to apply 3 pints of GUTHION 2S per acre to 130 acres in 20 hours and your injection pump delivers 15 yallons per hour, you need: 3 pints GUTHION 2S per acre X 130 acres - 390 pints or 48.75 gallons of GUTHION 2S. And, you need: 15 gallons per hour X 20 hours = 300 gallons of emulsion, minus 48.75 gallons of GUTHION 2S = 251.25 gallons of water.

Cleaning the Chemical Injection System. In order to accurately apply pesticides, the chemical injection system must be kept clean; free of chemical or fertilizer residues and sediments. Refer to your owners manual or ask your equipment supplier for cleaning procedure for your injection system.

Flushing the Irrigation System: At the end of the application period, allow time for all lines to flush the pesticide through all nozzles or emitters before turning off irrigation water. To ensure the lines are flushed and free of pesticides, a dye indicator may be injected into the lines to mark the end of the application period.

SPRINKLER IRRIGATION SYSTEMS

All directions and requirements under the GENERAL DIRECTIONS AND REQUIREMENTS FOR ALL RECOMMENDED TYPES OF IRRIGATION SYSTEMS section of this label must be followed for sprinkler irrigation systems.

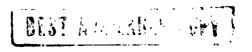
In addition, the following directions apply to sprinkler irrigation systems:

Do not apply when wind speed favors drift beyond the area intended for treatment.

It is recommended that nozzles in the immediate area of control panels, chemical supply tanks, pumps and system safety devices be plugged to prevent chemical contamination of these areas.

Center-Pivot and Automatic-Move Linear Systems: Inject the specified dosage per acre continuously for one complete revolution or move of the system. DO NOT USE END GUNS. For a foliar application, the system should be run at maximum speed. For a soil application, the system should be run at a slower speed with application in at least 1/4 inch of water.

Solid Set and Manually Controlled Linear Systems: For foliar application, injection should be during the last 30 to 60 minutes of regular irrigation period or as a separate 30 to 60 minute application not associated with a regular irrigation. For soil treatment, application should be in at least 1/4 inch of water. DO NOT USE END GUNS.



	RECOMMENDED APPLICATIONS					
CROP	INSECT	PT GUTHION 2S	REMARKS			
FIELD CROPS Cotton	Boll Weevil	1/2 to 1	Apply specified dosage per acre by air or ground equipment in sufficient water for complete coverage but not less than 1 gallon per acre. For application by irrigation systems: Apply specified dosage per acre. Follow all			
	Brown cotton leafworm Cotton fleahopper Cotton leafworm	1	directions given under the CHEMIGATION section of this label. No more than a total of 12 applications or 24 pints per acre per crop season may be used			
	Pink bollworrn (Arizona and California only)	2 to 3	regardless of rate, formulation or method of application used. Applications mat be made up to 1 day before hand picking for rates up to 2 pints per acre or within 17 days of picking at rates above 2			
Rapid plant bug Tarnished plant bug (Lygus) Thrips	pints per acre Cotton may be machine harvested any time after application. For control of the larval stages of resistant and non-resistant bollworm and/or tobacco budworm, BOLSTAR 6 insecticide may be					
	Stink bug	2	included in GUTHION 2S tank mixes. See NOTE below. Do not graze treated fields.			

)

NOTE: GUTHION 2S may be tank-mixed in one application with DEF 6 defoliant. Refer to label for DEF 6 for recommended rates, precautions and restrictions. Preceding the use of this tank mix, GUTHION 2S may be applied in a maximum of 9 times at 1 pint per acre. The maximum rate of DEF 6 in a tank-mix combination is 2 pints per acre.



	RECOMMENDED APPLICATIONS				
CROP	INSECT	PT GUTHION 2S	REMARKS		
FIELD CROPS (Continued) Cotton (Ultra Low Volume Spray)*	Boll weevil	1/2 to 1	GUTHION 2S may be used undiluted in any ground or aerial spray equipment that has been adapted and calibrated for ultra-low volume spraying. Spray machines must be equipped with accepted low volume devices that will produce droplets within the range of 30 to 100 microns in size. ULV aerial applications should be made at altitudes of 10 to 20 feet.		
			A total of 12 applications may be made per crop season regardless of rate, formulation or method of application used.		
			Application may be made up to 2 days before hand picking. Cotton may be machine harvested any time after application.		
			Early and Mid-season Control: Apply specified dosage per acre in accordance with local recommendations.		
			Diapause Weevil Control: The one pint per acre rate only is recommended for control of diapausing boll weevils. Schedule applications in accordance with local recommendations.		
			Do not graze treated fields.		
			NOTE* This formulation, when used undiluted, may cause spotting of automobile finishes if prolonged exposure is permitted. Do not spray directly over automobiles. If accidental exposure does occur, automobiles should be washed immediately.		
rates, precaution	GUTHION 2S may be tank-mixed in one application with DEF 6 Defoliant. Refer to label for DEF 6 recommended rates, precautions, and restrictions. Preceding the use of this tank mix, GUTHION 2S may be applied as a maximum of 9 times at 1 pint per acre. The maximum rate of DEF 6 in a tank-mix combination is 2 pints per acre.				
Rye	Cereal leaf beetle	1-1/2 to 2	Apply specified dosage per acre by air or ground equipment in sufficient water for complete coverage but not less than 1 gallon per acre. Do not apply more than once per season. Do not harvest for food, feed, forage or graze within 30 days of treatment.		



FRUIT NOTE:

It is suggested that when treating fruit during the bloom period, bee keepers should be warned well in advance to remove hives a safe distance from orchards to be treated.

	R	ECOMMENDED APP	LICATIONS
CROP	INSEC'T	PT GUTHION 2S	REMARKS
FRUIT Apples Crabapples Quinces (Washington, Oregon, Idaho & Utah)	Apple maggot Codling moth European apple sawfly Eye-spotted bud moth Fruittree leaf roller Green fruitworm Orange tortrix Plum curculio Red-banded leaf roller	2 to 4	Apply specified dosage per acre by helicopter or fixed wing aircraft using equipment capable of applying ultra-low-volume sprays. Use Beecomist nozzles with 20 micron sleeves. A total of 4 applications of GUTHION insecticide may be made per crop season regardless of rate, formulation or method of application used. No more than 2 of the 4 applications may be made by aircraft. Allow at least 7 days between applications, and 7 days between last application and harvest. NOTE: This formulation, when used undiluted, may cause spotting of automobile finishes if prolonged exposure is permitted. Do not spray directly over automobiles. If accidental exposure does occur, automobiles should be washed immediately.
Nectarines Peaches (Eastern US)	Aphids* Cottony peach scale European fruit lecanium scale Forbes scale Lesser peach tree borer Oriental fruit moth Peach twig borer Peach tree borer Platynota flavidana leaf roller Plum curculio Redbanded leaf roller San Jose scale* Stink bug Thrips Tarnished plant bug Terrapin scale Walnut scale White peach scale	3 1/2 to 4 1/2	Apply specified dosage per acre as a full coverage spray. Allow at least 14 days between applications. A total of 13-1/2 pints per acre per crop season may be applied to nectarines. A total of 18 pints per acre per crop season may be applied to peaches. Allow at least 21 days between last application and harvest. For control of peach tree borer, apply 2 or 3 sprays to trunk from ground to scaffold limbs, timed with moth flight. For control of scale, apply when crawlers are present. GUTHION 2S is compatible with dormant and summer oils which may be added to peach sprays in accordance with local recommendations.
Nectarines Peaches (West of the Bocky untains)	Lesser peach tree borer Oriental fruit moth Peach twig borer Peach tree borer Platynota flavidana leaf roller Plum curculio Redbanded leaf roller Stink bug Thrios Tarnished plant bug	6 to 8	Apply specified dosage per acre. Allow at least 14 days between applications. A total of 13-1/2 pints per acre per crop season may be applied to nectarines. A total of 13 pints per acre per crop season may be applied to nectarines. A total of 13 pints per acre per crop season may be applied to neaches. Allow at least 21 days between last application and harvest. For control of peach tree borer, apply 2 or 3 sprays to trunk from ground to scaffeld limbs, timed with moth flight.

	RE	COMMENDED APPLICA	ATIONS
CROP	INSECT	PT GUTHION 2S	REMARKS
FRUIT (Continued) Plums Prunes (Eastern U.S.)	Aphids* Codling moth Eye-spotted bud moth Forbes scale Fruitfree leaf roller Lesser peach tree borer Orange tertrix Peach tree borer Peach twig borer	3-1/2 to 4-1/2 [1 to 1-1/2 pints per 100 gal]	Apply specified dosage per acre as a full coverage spray. A total of 13-1/2 pints per acre per crop season may be applied to plums and prunes. Allow at least 10 days between applications. Allow at least 15 days between last application and harvest. For control of scale, apply when crawlers are present.
	Plum curculio Redbanded leaf roller San Jose scale* Stink bug Tarnished plant bug* Tussock moth		GUTHION 2S is compatible with dormant and summer oils which may be added to prune sprays in accordance with local recommendations.
	American plum borer	6	
Plums Prunes (West of the Rocky Mountains)	Codling moth Eye-spotted bud moth Fruittree leaf roller Lesser peach tree borer Orange tortrix Peach tree borer F'each twig borer Plum curculio Redbanded leaf roller Stink bug Tarnished plant bug* Tussock moth American plum borer	4 to 8	Apply specified dosage per acre as a full coverage spray. A total of 13-1/2 pints per acre per crop season may be applied to plums and prunes. Allow at least 10 days between applications. Allow at least 15 days between last application and harvest.



		RECOMMENDED A	PPLICATIONS
CROP	INSECT	PT GUTHION 2S	REMARKS
FRUIT (Continued)	Leafhoppers Leafrollers	1	Apply specified dosage per acre to foliage using approximately 200 gallons of water for good coverage.
Blackberries Boysenberries	Leafminers	1-1/4	Where ground conditions dictate an air application of GUTHION 2S, use specified rate in a minimum of 1 gallon of water per acre.
Loganberries Raspberries	Aphids*	1-1/4 to 2	Do not apply within 14 days of harvest.
	Obscure root weevil	2	Do not apply more than twice per season.
	Obscure root weevil	2	For control of root weevils prior to harvest, apply specified dosage per acre to lower portion of canes and to the soil beneath the plants using approximately 200 gallons of water. Do not apply more than twice per season. Do not make applications within 3 days of harvest.
Blueberries (Eastern and North Central	Blueberry maggot Fruitworms	2 to 3	Apply specified dosage per acre with aerial or ground equipment using sufficient water for good coverage.
States only)	Lecanium scale Plum curculio		A total of 3 applications may be made per crop season regardless of rate or formulation used.
			Allow at least 10 days between applications and at least 7 days between last application and harvest.
Citrus Fruit	Aphids* Black scale Brown soft scale Chaff scale Citricola scale Citrus mealybug Citrus root weevil complex Citrus Thrips Cottony-cushion scale European brown snail Florida red scale Fruitiree leaf roller Fuller rose beetile Glove scale Orange tortrix Purple scale Snow scale Western tussock moth Whiteflies California red scale Yellow scale	5 to 8	Apply specified dosage per acre as a full coverage spray. A single application per year may be applied up to within 7 days of harvest. Where 2 applications are required, allow at least 28 days between the second application and harvest. A total of two applications may be applied per fruit year regardless of rate or formulation used. Do not pick fruit or do other work involving contact with the tree (such as pruning) within 7 days after treatment. Citrus root weevil complex includes sugarcane rootstalk borer (apopka weevil), fuller rose beetle, little leaf notcher, and two species of blue green citrus root weevil.




	RECOMMENDED APPLICATIONS				
CROP	INSECT	PT GUTHION 25	REMARKS		
Grapes	Grape berry moth Grape cane girdlers Grape mealybug Leathoppers* Redbanded leaf roller Thrips Grape leaf skeletonizer	3 to 4	Apply specified dosage per acre as a full coverage spray. A total of 3 applications may be made per crop season regardless of rate or formulation used. Allow at least 14 days between applications. Minimum dosage specified may be applied up to harvest. For higher rates allow at least 10 days between last application and harvest.		
Strawberries	Aphids* Meadow spittlebug Oblique-banded leaf roller Obscure root weevil Omnivorous leaf tier Pea leaf weevil Small black (grass) weevil Strawberry leaf roller Whitefly	2	Apply specified dosage per acre as a full coverage spray using sufficient water for good coverage. For application by irrigation systems: Apply specified dosage per acre. Follow all directions given under the CHEMIGATION section of this label. A total of 4 applications may be made per crop season regardless of rate or formulation used. Allow at least 5 days between applications and at least 5 days between last application and harvest.		
NUTS Filberts (Pacific Northwest only)	Apple mealybug Filbert worm Filbert aphid Filbert leaf roller	6 to 8	Apply specified desage per acre as a full coverage spray. A total of 3 applications may be made per crop season regardless of rate or formulation used. Allow at least 14 days between applications and at least 30 days between last application and harvest. Do not graze livestock in treated groves for 21 days		
Pecans	Aphids* Fall webworm Hickory shuckworm Leaf miners May beetles Pecan casebearer Southern green stink bug Snittlebugs Twig girdlers Walnut caterpillars	6 to 8	Apply specified dosage per acre as a full coverage spray. A total of 3 applications may be made per crop season regardless of rate or formulation used. Allow at least 7 days between applications. Do not apply after shuck split. Livestock may be grazed in treated groves after a 21-day post-treatment interval.		
Walnuts	Codling moth Filbertworm Navel orangeworm Walnut husk fly Red-humped caterpillar	5 to 8	Apply specified dosage per acre as a full coverage spray by air or ground. A total of 3 applications may be made per crop season regardless of dosage or formulation used. Allow at least 14 days between applications. Allow at least 21 days between last application and harvest. Do not graze livestock in treated groves for 21 days after treatment.		

^{*} In some areas, these species may have developed resistance to organophosphate insecticides. GUTHION insecticide used aforte may not provide satisfactory control in those areas. Consult your local agricultural advisor or cooperative extension service for recommendations.

	RECO	MMENDED APPLICA	ATIONS
CROP	INSECT	PT GUTHION 2S	REMARKS
VEGETABLES Broccoli Brussels sprouts Cabbage (includes tight heading varieties of Chinese cabbage)	Aphids* Cabbage looper Diamond-back moth Imported cabbage worm	2 to 3	Apply specified dosage per acre in sufficient water for complete coverage but not less than 1 gallon per acre. Do not apply within 7 days of harvest for Brussels sprouts, 15 days of harvest for broccoli and cauliflower, nor within 21 days of harvest for cabbage. Do not exceed more than 3 applications per season.
Cauliflower	Cabbage maggot	1/2	Mix specified dosage in 50 gallons of water. Apply 4 to 6 ounces of this emulsion per plant immediately after transplanting.
	Cabbage maggot (Transplant Fields in California only)	3	Apply specified dosage in 300 to 400 gallons of water per acre as a soil drench in the rows when damage first appears. Additional applications may be necessary. Do not apply within 21 days of harvest.
			Do not exceed more than 3 applications par season.
	Cabbage maggot (Direct Seeded Fields in California only)	3	Apply specified dosage per acre in sufficient water for uniform distribution. Mix in the upper 2 inches of soil prior to seeding or spray in the seed row at planting time. Usually 2 additional sprays are necessary during the growing season depending upon time of year and maggat population. Do not apply within 21 days of harvest.
			Do not exceed more than 3 applications per season.
Celery	Aphids* Leaf miners Leafhoppers Spittlebugs Tarnished plant bug	2	Apply specified dosage in 100 gallons of water as a full coverage spray** using not more than 200 gallons of finished spray per acre. Do not apply within 14 days of harvest.
	Tarrisrico piarit cag		Do not exceed more than 3 applications per season.
Cucumbers	Spotted cucumber beetle Striped cucumber beetle Western-striped cucumber beetle	2	Apply specified dosage per acre in sufficient water for complete coverage. For application by irrigation systems: Apply specified dosage per acre. Follow all directions given under the CHEMIGATION section of this label. A total of 3 applications may be made per crop season regardless of rate, formulation of method of application used. Allow at least 7 days between applications and
			at least 1 day between last application and harvest.



	RECOMMENDED APPLICATIONS				
CROP	INSECT	PT GUTHION 2S	REMARKS		
VEGETABLES (Continued) Onions (Green and Dry)	Thrips	2 to 3	Apply specified dosage per acre by air or ground equipment in sufficient witer for complete coverage. For application by irrigation systems: Apply specified dosage per acre. Follow all directions given under the CHEMIGATION section of this label. A total of 3 applications may be made per crop season regardless of rate, formulation or method of application used.		
			Allow at least 7 days between applications for dry bulb onions. Allow at least 10 days between applications for green onions.		
			For dry onions, allow at least 28 days between last application and harvest.		
			For green onions, allow at least 14 days between last application and harvest.		
Potatoes	Colorado potato beetle	1-1/2	Apply specified dosage per acre in sufficient water for complete coverage. For application by irrigation systems: Apply specified dosage per acre. Follow		
	Banded cucumber beetle Leaf miners	1-1/2 to 2	all directions given under the CHEMIGATION section of this label. A total of 3 applications may be made per crop season regardless of rate, formulation or method of application used.		
	Flea beetle Leafhoppers Spittlebugs days between last apple of NOTE: Resistance of	Allow at least 7 days between applications and 7 days between last application and harvest. NOTE: Resistance of Colorado potato beetle has occurred in some areas. Consult your local			
	Tuberworms	2-1/4 to 3	Extension Service or MILES Sales Representative for details.		



RECOMMENDED APPLICATIONS						
CROP	INSECT	PT GUTHION 2S	REMARKS			
VEGETABLES (Continued) Tomatoes	Colorado patato beetle	1-1/2	Apply specified dosage per acre by air or ground equipment in sufficient water for complete coverage. For application by irrigation systems: Apply specified dosage per acre. Follow all directions given under the CHEMIGATION section of this label. A total of 4 applications may be made			
	Banded cucumber beetle Drosophila Green stink bug Leaf miners Whitefly	1-1/2 to 2	per crop season regardless of rate, formulation or method of application used. The high rates should be used where heavy infestations of late instar lepidopterous larvae (large worms) and pinworms are present. Allow at least 7 days between applications.			
	Aphids* European corn borer Flea beetles Grasshoppers Leafhoppers Thrips	2 to 3	Rates of 3 pints per acre or less may be applied up to day of harvest. Rates above 3 pints require an interval of 14 days between last application and harvest. NOTE: Resistance of Colorado potato beetle has			
	Tuberworm	2-1/4 to 3	occurred in some areas. Consult your local Extension Service or MILES Sales Representative for details.			
	Fruitworm Hornworm Pinworm Yellow-striped armyworm	3 to 6				
insecticide usua	*In some areas, these species may have developed resistance to organophosphate insecticides. GUTHION insecticide used alone may not provide satisfactory control in those areas. Consult your local agricultural advisor of cooperative extension service for recommendations.					
MELONS Honeydew melons Muskmelon (Cantaloupe) Watermelons Other Melons	Leafhoppers Leaf miners	1-1/2 to 2	Apply specified dosage per acre in sufficient wate to give complete coverage. For application by irrigation systems: Apply specified dosage per acre. Follow all directions given under the CHEMIGATION section of this label. A total of applications may be made per crop season			
	Rindworms Spotted cucumber beetle Striped cucumber beetle Western-striped cucumber beetle	2	regardless of rate, formulation or method o application used. Allow at least 5 days between applications and a least 7 days between last application and harvest			

BEST AVAILABLE COPY

RECOMMENDED APPLICATIONS				
CROPS	INSECTS	PT GUTHION 2S	REMARKS	
ORNAMENTALS Ornamentals Nursery Plants	Aphids* Black vine weevil Cerococcus scale Euonymus scale Juniper scale Lace bugs Leafhoppers Olive scale Oystershell scale Pulvinaria scale Thrips	1-1/2 to 2	Apply specified dosage per 100 gallons of water. Spray all foliage surfaces including the underside of leaves for complete coverage. Repeat applications may be made as necessary.	
	Brown soft scale Putnam scale	4		
	Black pine leaf scale European elm scale	3 to 4		
	European pine shoot moth Nantucket pine tip moth	1-1/2 to 3	Apply specified dosage per acre in sufficient water for good coverage. Time applications to coincide with moth flights.	
Christmas Trees	Scale spp. Sawtly spp. European pine shoot moth Easterri pine shoot borer Nantucket pine tip moth	1-1/2 to 3	Apply specified dosage per acre by air or ground equipment in sufficient water to give complete coverage but not less than 1 gallon per acre. Time applications to coincide with susceptible pest development.	
Southern Pine Seed Orchards	Coneworm Seedworm	See Remarks	Use 6 pints per 100 gallons of water (0.2% dilution) as a full coverage spray**. Use 3 pints per 10 gallons of water (1% dilution) for low volume sprayers. Apply first application within 30 days following conelet closure, followed by 3 to 5 applications (at least 30 days apart). Apply approximately 5 to 10 gallons of the 0.2% dilution with high volume sprayers or approximately 1 to 2 gallons of the 1% dilution with low volume sprayers per tree. Thorough coverage of cones is necessary for maximum control. Apply no more than 6 applications per season.	

Injury to Havydiorn or American linden may occur under some conditions.

*In some areas, these species may have developed resistance to organophosphate insecticides. GUTHION insecticide used alone may not provide satisfactory control in those areas. Consult your local agricultural advisor or cooperative extension service for recommendations.

**This concentration is calculated for conventional hydraulic type sprayers. When lower volumes of spray are applied per acre with concentrate sprayers, increase the concentration of GUTHION 2S insecticide in the spray

mixture in order to apply amount of GUTHION 2S insecticide per acre equivalent to a full coverage spray. In Southern Pine Seed Orchards where conditions dictate an air application, apply dosage per acre equivalent to a full coverage ground spray in not less than one gallon of water per acre.

Do not use on other crops used for food or forage. Use only according to label directions. Application at rates above those shown may result in illegal crop residues. Do not graze livestock in treated orchards or groves for 21 days after treatment. Do not treat food crops grown in the greenhouse. Do not apply when weather conditions favor drift from areas treated.



STORAGE AND DISPOSAL

Pesticide Disposal: Do not contaminate water, food or feed by storage or disposal.

Pesticide wastes are acutely hazardous. Improper disposal of excess pesticide, spray mixture, or rinsate is a violation of Federal Law. If these wastes cannot be disposed of by use according to label instructions, contact your State Pesticide or Environmental Control Agency, or the Hazardous Waste representative at the nearest EPA Regional Office for guidance.

Container Disposal: Triple rinse (or equivalent). Then offer for recycling or reconditioning, or puncture and dispose of in a sanitary landfill, or by other procedures approved by state and local authorities.

Store in a cool, dry place and in such a manner as to prevent cross contamination with other pesticides, fertilizers, food, and feet. Do not store below 25°F. Keep away from open flame and extreme heat. Store in original container and out of the reach of children, preferably in a locked storage area.

Handle and open container in a manner as to prevent spillage. If container is leaking invert to prevent leakage. If the container is leaking or material spilled for any reason or cause, carefully dam up spilled material to prevent runoff. Refer to Precautionary Statements on label for hazards associated with the handling of this material. Do not walk through spilled material. Absorb spilled material with absorbing type compounds and dispose of as directed for pesticides above. In spill or leak incidents, keep unauthorized people away. You may contact the Miles Emergency Response Team for decontamination procedures or any other assistance that may be necessary. The Miles Kansas City Emergency Response Telephone No. is 816-242-2582, or contact Chemtrec at 800-424-9300.



Miles Inc. Crop Protection Products Box 4913, Kansas City, MO 64120-0013