UNITED STATES ENVIRONMENTAL PROTECTION AGENCY

JAN 22 2002

Mr. Jay E. Sweatland Environmental, Health and Safety Manager Warsaw Chemical Co., Inc. 390 Argonne Road P.O. Box 858 Warsaw, IN 46581

Subject

Revised Label - Response to Mineral Acids (RED)

Poly-Ortho

EPA Registration Number 2230-58 Letter Dated November 8, 2001

Dear Mr. Sweatland:

The following amendment, submitted in connection with registration under the Federal Insecticide, Fungicide, and Rodenticide Act (FIFRA), as amended is acceptable.

You must confirm the correct product brand name. The subject product was initially registered in 1991 with the brand name of Poly O. However, the amended label submitted in response to the Mineral Acids RED list the product brand name as "POLY ORTHO". Please explain.

A stamped copy of the accepted labeling is enclosed.

Should you have any questions or comments concerning this letter, please contact me at (703) 308-6422 or Drusilla Copeland at (703) 308-6224.


Sincerely yours,

dam Heyward

Product Manager (34)

Regulatory Management Branch II Antimicrobials Division (7510C)

swiger N	
SYMBOL	
SURNAME	
DATE)	



POLY ORTHO

TOILET BOWL CLEANER

ACTIVE INGREDIENTS Didecyl Dimethyl Ammonium Chloride ... 0.45% OTHER INGREDIENTS 75.65%

DANGER POISON

(See side panel for additional precautionary

EPA REG. NO. 2230-58-EPA EST. NO. 2230-IN-1

> **KEEP OUT** OF REACH OF CHILDREN

NET CONTENT: 1 Quart (.95 liters)



100.00°

Deodorizes • Cleans • Disinfects FOR USE IN SCHOOLS, COLLEGES, OFFICES, INDUSTRIES, HOSPITALS

DIRECTIONS

It is a violation of Federal Law to use this product in a manner inconsistent with its labeling.

TO CLEAN AND DISINFECT TOILET BOWLS: To clean. stream around the bowl and up under the rim. Swab, then flush. Stubborn stains may require brushing.

To disinfect, swab to remove heavy soil and flush. Expel as much water as possible over this inner tra.). Add 2 fl. oz. directly to water in toilet bowl or urinal. Brush to cover all interior surfaces of the bowl including under the rim. Allow disinfectant solution to remain at least 10 minutes. Flush. For badly stained bowls, repeat above treatment using 2 to 4 fl. oz. NOTE: Do not use on sinks, bathtubs or any surface except toilets and urinals. Use of this material on other vitreous ware is done at user's own

FIRST AID

IF IN EYES: Hold eye open and rinse slowly and gently with water for 15-20 minutes. Remove contact lenses, if present, after the first 5 minutes, then continue rinsing. Call a Poison. Do not contaminate water food or feed by storage or Control Center or doctor for treatment advice.

IF ON SKIN: Take off contaminated clothing. Rinse skin immediately with plenty of water or 15-20 minutes. Call a Poison Control Center or doctor treatmen : advice.

IF SWALLOWED: Call a Poison Control Center or doctor immediately for treatment advice. Have person sip a class of water if able to swallow. Do not induce violniting unless told to by a Poison Control Center or doctor.

JF INHALED: Move person to fresh air. If person is not breathing, call 911 or an ambulance, then give artificial respiration, preferably mouth-to-mouth if cossible

In case of emergency, for additional information call 1 (800) 535-5053. Have the product container with you when calling a Poison Control Center or doctor or going for treatment.



PRECAUTIONARY STATEMENTS HAZARDS TO HUMANS AND DOMESTIC ANIMALS DANGER

Corrosive, Causes irreversible eye damage or skin burns. Harmful if swallowed or adsorbed through skin or inhaled. Do not get in eyes, on skin or on clothing. Avoid breathing spray mist, Wear goggles or face shield. Wear protective clothing and rubber gloves. Wash thoroughly with soap and water after handling. Remove contaminated clothing and wash clothing before reuse.

User Safety Recommendation3

User should wash hands before eating, drinking, chewing gum. using tobacco or using the toilet. User should remove clothing immediately if pesticide gets inside. Then wash thoroughly and put on clean clothing. User should remove personal protective equipment immediately after handling this product. Wash the outside of gloves before removing. As soon as possible wash thoroughly.

General Information

Do not mix with chlorine type bleaches or houseoldchemicals.

STORAGE AND DISPOSAL

disposal.

PESTICIDE STORAGE: Wastes resulting from the use of this product may be disposed of on site or at an approved waste disposal facility.

PESTICIDE DISPOSAL: Pesticide wastes are acutely hazardous. Improper disposal of excess pesticide, spray mixture or rinsate is a violation of Federal Law. If these wastes cannot be disposed of by use according to label Instructions, contact your State Pesticide or Environmental Control Agency, or the Hazardous Waste representative at the nearest EPA Regional Office for guidance.

CONTAINER DISPOSAL: Triple rinse (or equivalent). Then offer for recycling or reconditioning, or puncture and dispose of in a sanitary landfill, or by incineration, or if allowed by state and local authorities, by burning. If burned, stay out of smoke.

Seller makes no warranty of fitness or merchantability. Buyer agrees that seller's maximum liability shall not exceed the purchase price of this product.

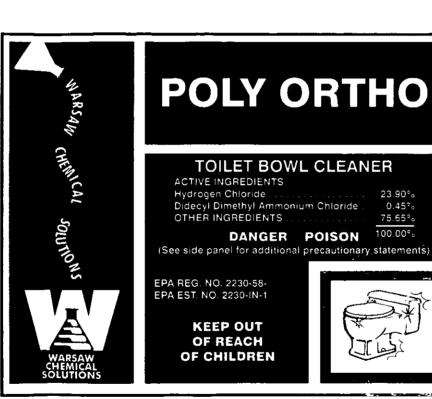


JA: 222002

Under the Reduced Insections. Fungicide, and Rodentiable Art as emercial for the postcode.

1. Targeted under EPA Reg. No. 2230-58





Deodorizes • Cleans • Disinfects FOR USE IN SCHOOLS, COLLEGES, OFFICES, INDUSTRIES, HOSPITALS

DIRECTIONS

It is a violation of Federal Law to use this product in a manner inconsistent with its labeling.

TO CLEAN AND DISINFECT TOILET BOWLS: To clean, stream around the bowl and up under the rim. Swab, then flush. Stubburn stains may require

brushing.

To disinfect, swab to remove heavy soil and flush. Expel as much water as possible over the inner trap. Add 2 fl. oz. directly to water in toilet bowl or unsat. Brush to cover all interior surfaces of the bowl including under the rim. Allow disinfectant solution to remain at least 10 minutes. Flush. For badly stained bowls, repeat above treatment using 2 to 4 fl. oz. NOTE: Do not use on sinks, bathtubs or any surface except toilets and urinals. Use of this material on other vitreous ware is done at user's own risk.

FIRST AID

IF IM EYES: Hold eye open and rinse slowly and gently with water for 15-20 rainutes. Remove contact lenses, if present, after the first 5 minutes, then continue rinsing, Call a Poison Control Center or doctor for treatment advice. IF ON SKIN: Take off contaminated cicthing. Brisse skin immediately with plenty of water or 15-20 minutes. Call a Poison Control Center or doctor treatment advice.

IF SWALLDWED: Call a Poison Control Center or doctor immediately for treatment advice. Have person sip a glass of water ii able to swallow. Do not induce vomitting unless told to by a Poison Control Center or doctor.

IF INHALED: Move person to fesh air, if person is not br≥athing, call 911 or an ambulance, then give artificial respiration, preicrably mouth-to-mouth if possible.

In case of emergency, for additional information call 1 (300) 535-5053. Have the product container with you when calling a Poison Control Center or doctor or going for treatment.



HAZARI

Corrosive. Cau swallowed or ac on clothing. Av protective clothing feurse.

User should was or using the toile inside. Then was personal protect the outside of glo

Do not mix with

Do not contamino not store on terms of the person of the p

or reconditionir incineration, or i stay out of smok


Seller makes no maximum liability

ACCEPTED with COMPLENTS in EPA Letter Dated:

JAN 22 2002

Under the Federal Insection Free strike, and Recommend for model, for the person that they do not be

2230-58



Deodorizes • Cleans • Disinfects FOR USE IN SCHOOLS, COLLEGES, OFFICES, INDUSTRIES, HOSPITALS

DIRECTIONS

It is a violation of Federal Law to use this product in a manner inconsistent with its labeling.

TO CLEAN AND DISINFECT TOILET BOWLS: To clean, stream around the bowl and up under the rim. Swab, then flush. Stubborn stains may require brushing.

To disinfect, swab to remove heavy soil and flush, Expel as much water as possible over the inner trap. Add 2 fl. oz. directly to water in toilet bowl or urinal. Brush to cover all interior surfaces of the bowl including under the rim. Allow disinfectant solution to remain at least 10 minutes. Flush, For badly stained bowls, repeat above treatment using 2 to 4 fl. oz. NOTE: Do not use on sinks, bathtubs or any surface except toilets and urinals. Use of this material on other vitreous ware is done at user's own risk.

IF IN EYES: Hold eye open and rinse slowly and gently with water for 15-20 minutes. Remove contact lenses, if present, after the first 5 minutes, then continue rinsing. Call a Poison Control Center or doctor for treatment

IF ON SKIN: Take off contaminated clothing. Rinse skin immediately with plenty of water or 15-20 minutes. Call a Poison Control Center or doctor treatment advice.

IF SWALLOWED: Call a Poison Control Center or doctor immediately for treatment advice. Have person sip a glass of water if able to swallow. Do not induce vomiting unless told to by a Poison Control Center or doctor.

IF INHALED: Move person to fresh air. If person is not breathing, call 911 or an ambulance, then give artificial respiration, preferably mouth-to-mouth if possible.

In case of emergency, for additional information call 1 (800) 535-5053. Have the product container with you when calling a Poison Control Center or doctor or going for treatment.



PRECAUTIONARY STATEMENTS HAZARDS TO HUMANS AND DOMESTIC ANIMALS DANGER

Corrosive. Causes irreversible eye damage or skin burns. Harmful if swallowed or adsorbed through skin or inhaled. Do not get in eyes, on skin or on clothing. Avoid breathing spray mist. Wear googles or face shield. Wear protective clothing and rubber gloves. Wash thoroughly with soap and water after handling. Remove contaminated clothing and wash clothing before reuse.

User Safety Recommendations

User should wash hands before eating, drinking, chewing gum, using tobacco or using the toilet. User should remove clothing immediately if pesticide gets inside. Then wash thoroughly and put on clean clothing. User should remove personal protective equipment immediately after handling this product. Wash the outside of gloves before removing. As soon as possible wash thoroughly.

General Information

Do not mix with chlorine type bleaches or houseold chemicals.

STORAGE AND DISPOSAL

Do not contaminate water, food or feed by storage or disposal.

PESTICIDE STORAGE: Wastes resulting from the use of this product may be disposed of on site or at an approved waste disposal facility.

PESTICIDE DISPOSAL: Pesticide wastes are acutely hazardous, Improper disposal of excess pesticide, spray mixture or rinsate is a violation of Federal Law, if these wastes cannot be disposed of by use according to label instructions, contact your State Pesticide or Environmental Control Agency, or the Hazardous Waste representative at the nearest EPA Regional Office for guidance.

CONTAINED DISPOSAL: Triple rinse (or equivalent). Then offer for recycling or reconditioning, or puncture and discase of in a sanitary landfill, or by incineration, or if allowed by state and local authorities, by burning. If burned, stay out of smoke.

Seller makes no vierrantly of fitness or merchantability. Buyer agrees that seller's maximum liability shall not exceed the purchase price of this product.

NET CONTENT: 1 Gallon (3.78 liters)

ACCEPTED.

WITH CONDUCTORS

Contact the Patient Lose of the Contact of the Cont

23.90°s

0.45%

75.65°°

100.00° a

