6.55-456 12/15/98

Page 1425

Front Panel

# RESTRICTED USE PESTICIDE **DUE TO AVIAN AND AQUATIC TOXICITY**

FOR RETAIL SALE TO AND USE ONLY BY CERTIFIED APPLICATORS OR PERSONS UNDER THEIR DIRECT SUPERVISION AND ONLY FOR THOSE USES COVERED BY THE CERTIFIED APPLICATOR'S CERTIFICATION.

# PRENTOX® DIAZINON 50W INSECTICIDE

For control of certain insects and mites on fruits, nuts, vegetables, field crops, lawns, and ornamentals. For specific pests, refer to use directions.

This product must not be used on golf courses and sod farms.

**ACTIVE INGREDIENT:** 

INERT INGREDIENTS: ......

50% 100%

PRENTOX® Diazinon 50W Insecticide is a wettable powder.

PRENTOX® — Registered Trademark of Prentiss Incorporated

# KEEP OUT OF REACH OF CHILDREN CAUTION

See additional precautionary statements and directions for use inside booklet.

FOR WATER SOLUBLE PACKAGING:

This outer protective packaging contains Diazinon 50W in 8 water-soluble pouches which are designed to dissolve in water. After opening the outer bag, immediately drop the unopened water-soluble pouches into the partially filled sprayer or mixing tank. Do not handle the soluble pouches or expose them to moisture, since this may cause rupturing.

EPA Reg. No. 655-456

EPA Est. No. 655-GA-1

Manufactured by:

PRENTISS INCORPORATED

Plant:

TOTAL.

Kaolin Road, Sandersville, GA 31082

Office:

C.B. 2000, Floral Park, NY 11002-2000

8/98

ACCEPTED

DEC 1 5 1998

Under the Federal knowtickie. Fungicide, and Redenticide Act as mesended, for the pesticide 655-456

Page - 1

# 2 725

### DIRECTIONS FOR USE AND CONDITIONS OF SALE AND WARRANTY

IMPORTANT: Read the entire Directions for Use and the Conditions of Sale and Warranty before using this product. If terms are not acceptable, return the unopened product container at once.

# Conditions of Sale and Warranty:

The Directions for Use of this product reflect the opinion of experts based on field use and tests. The directions are believed to be reliable and should be followed carefully. However, it is impossible to eliminate all risks inherently associated with use of this product. Crop injury, ineffectiveness, or other unintended consequences may result because of such factors as weather conditions, presence of other materials, or the manner of use or application all of which are beyond the control of Prentiss Incorporated or the Seller. All such risks shall be assumed by the Buyer.

Prentiss Incorporated warrants that this product conforms to the chemical description on the label and is reasonably fit for the purposes referred to in the Directions for Use subject to the inherent risks referred to above. Prentiss Incorporated makes no other express or implied warranty of Fitness or Merchantability or any other express or implied warranty. In no case shall Prentiss Incorporated or the Seller be liable for consequential, special, or indirect damages resulting from the use or handling of this product. Prentiss Incorporated and the Seller offer this product, and the Buyer and user accept it, subject to the foregoing Conditions of Sale and Warranty, which may be varied only by agreement in writing signed by a duly authorized representative of Prentiss Incorporated.

# **DIRECTIONS FOR USE**

It is a violation of Federal law to use this product in a manner inconsistent with its labeling.

Do not apply this product in a way that will contact workers or other persons, either directly or through drift. Only protected handlers may be in the area during application. For any requirements specific to your State or Tribe, consult the agency responsible for pesticide regulation.

# AGRICULTURAL USE REQUIREMENTS

Use this product only in accordance with its labeling and with the Worker Protection Standard, 40 CFR Part 170. This Standard contains requirements for the protection of agricultural workers on farms, forests, nurseries, and greenhouses, and handlers of agricultural pesticides. It contains requirements for training, decontamination, notification, and emergency assistance. It also contains specific instructions and exceptions pertaining to the statements on this label about personal protective equipment (PPE) and restricted-entry interval. The requirements in this box only apply to uses of this product that are covered by the Worker Protection Standard.

Do not enter or allow worker entry into treated areas during the restricted entry interval. Exception: If the product is soil-incorporated, the Worker Protection Standard, under certain circumstances, allows workers to enter the treated area if there will be no contact with anything that has been treated.

PPE required for early entry to treated areas that is permitted under the Worker Protection Standard and that involves contact with anything that has been treated, such as plants, soil, or water is: coveralls, waterproof gloves and shoes plus socks.

# NON-AGRICULTURAL USE REQUIREMENTS

The requirements in this box apply to uses of this product that are NOT within the scope of the Worker Protection Standard for agricultural pesticides (40 CFR Part 170). The WPS applies when this product is used to produce plants on farms, forests, nurseries, or greenhouses.

Do not enter or allow entry into treated areas until sprays have dried. Do not permit children or pets to go onto sprayed grass until spray has completely dried.

FAILURE TO FOLLOW THE DIRECTIONS FOR USE AND PRECAUTIONS ON THIS LABEL MAY RESULT IN POOR INSECT CONTROL, CROP INJURY, OR ILLEGAL RESIDUES.

# **GENERAL INFORMATION:**

Prentox Diazinon 50W is a wettable powder which should be mixed with sufficient water to assure thorough coverage unless otherwise noted in the Directions for Use. Best control is obtained when application is made at first sign of pests. Application should be repeated only as directed to maintain control. Since Prentox Diazinon 50W is a wettable powder formulation, constant agitation is necessary during application.

To avoid spray drift, do not apply under windy conditions. Avoid spray overlap, since crop or plant injury may result.

# Mixing Instructions For Water Soluble Packaging

Precautions: (1) Water-Soluble pouches of Diazinon 50W must be completely dissolved and dispersed completely in water, before any other tank mix partner, including micronutrients or any other liquid or dry fertilizers, or any adjuvant is added to the spray solution. (2) When more than one product is packaged in water soluble pouches, add all of those products at once to the mix or spray tank. Apply any other products after the soluble pouches have completely dissolved, and the material has completely dispersed into the mix water.

11111

Diazinon 50W Alone: Add <sup>2</sup>/3 of the required amount of water to the spray or mixing tank. With the agitator running, drop the required number of unopened soluble pouches of Diazinon 50W into the tank all at once. Continue agitation while adding the remainder of the water. Begin application of the spray solution after the pouches have dissolved and the material has completely dispersed into the mix water. Maintain agitation until all of the mixture has been applied.

Diazinon 50W + Tank Mixtures: Consult your Prentiss representative for information concerning compatibility of Diazinon 50W with tank mix partners.

Add <sup>2</sup>/3 of the required amount of water to the spray or mixing tank. With the agitator running, drop the required number of unopened soluble pouches of Diazinon 50W into the spray tank all at once. Continue agitation while adding the remainder of the water. Allow the pouches of Diazinon 50W to dissolve and the product to completely disperse into the water. Then add the desired amount of other products recommended for tank mixture and allow them to become completely dispersed. Continue agitation to maintain uniform suspension while adding the tank mix partners and until all of the spray solution has been applied.

If using Diazinon 50W in a tank mixture, observe all directions for use, crops/sites, use rates, dilution ratios, precautions, and limitations which appear on the tank mix partner label. No label dosage rate should be exceeded, and the most restrictive label precautions and limitations should be followed. This product should not be mixed with any product which prohibits such mixing on its label.

Tank mixtures are permitted only in those states where the tank mix partner is registered.

### Work Safety Rules

REPEATED EXPOSURES TO CHOLINESTERASE INHIBITORS SUCH AS ARE CONTAINED IN THIS PRODUCT MAY, WITHOUT WARNING, CAUSE PROLONGED SUSCEPTIBILITY TO VERY SMALL DOSES OF ANY CHOLINESTERASE INHIBITOR.

When handling Prentox Diazinon 50W, do not rub eyes or mouth with hands. If you feel sick in any way, STOP work and get help right away. See Practical Treatment section of this label.

Note: The California Department of Agriculture has set a 5-day reentry period for diazinon on grapes, peaches, and nectarines.

Five days should elapse between the time of application and the time a worker may enter the field to engage in any activity requiring substantial contact with treated foliage. When a mixture of two or more organophosphate pesticides are applied in combination, the interval should be prolonged by adding to the largest applicable interval an additional 50% of that interval.

# CHEMIGATION

# APPLICATION THROUGH AN IRRIGATION SYSTEM (CHEMIGATION) - CRANBERRIES ONLY

Prentox Diazinon 50W may be applied alone or in combination with other pesticides registered for application through sprinkler irrigation systems to cranberries. To insure compatibility, pour the products into a small container of water in the correct proportions. After thorough mixing, let stand for five minutes. If the combination remains mixed, or can be remixed readily, the mixture is compatible.

Do not apply this product through any type of irrigation system to other crops. Do not use water from irrigated or flooded cranberry beds for drinking purposes or to irrigate crops other than those appearing on EPA approved diazinon labels. For chemigation, apply this product to cranberries only through sprinkler irrigation systems. Do not apply this product to cranberries through any other type of irrigation system.

Crop injury, lack of effectiveness, or illegal pesticide residues in the crop can result from non-uniform distribution of treated water. If you have questions about calibration, you should contact State Extension Service specialists, equipment manufacturers or other experts.

Do not connect the irrigation system used for pesticide application to a public water system unless the pesticide label-prescribed safety devices for public water systems are in place. A person knowledgeable of the chemigation system and responsible for its operation, or under the supervision of the responsible person, shall shut the system down and make necessary adjustments, if the need arises.

# Chemigation System Connected to Public Water Systems

- 1. Public water system means a system for the provision to the public of piped water for human consumption if such system has at least 15 service connections or regularly serves an average of at least 25 individuals daily at least 60 days of the year.
- 2. Chemigation systems connected to public water systems must contain a functional, reduced-pressure zone, backflow preventer (RPZ) or the functional equivalent in the water supply line upstream from the point of pesticide introduction. As an option to the RPZ, the water from the public water system should be discharged into a reservoir tank prior to pesticide introduction. There shall be a complete physical break (air gap) between the outlet end of the fill pipe and the top or overflow rim of the reservoir tank of at least twice the inside diameter of the fill pipe.

# **Sprinkler Chemigation**

- 1. The system must contain a functional check-valve, a vacuum relief valve, and low pressure drain appropriately located on the irrigation pipeline to prevent water source contamination from backflow.
- 2. The pesticide injection pipeline must contain a functional, automatic, quick-closing check-valve to prevent the flow of fully back toward the injection pump.

3. The pesticide injection pipeline must also contain a functional, normally closed, solenoid-operated valve located on the intake side of the injection pump and connected to the system interlock to prevent fluid from being withdrawn from the supply tank when the irrigation system is either automatically or manually shut down.

4 4 25

- 4. The system must contain functional interlocking controls to automatically shut off the pesticide injection pump when the water pump motor stops.
- 5. The irrigation line or water pump must include a functional pressure switch which will stop the water pump motor when the water pressure decreases to the point where pesticide distribution is adversely affected.
- 6. Systems must use a metering pump, such as a positive displacement injection pump (e.g., diaphragm pump) effectively designed and constructed of materials that are compatible with pesticides and capable of being litted with a system interlock.
- 7. Do not apply when wind speed favors drift beyond the area intended for treatment.

# **Operating Instructions**

- 1. Determine the acreage to be treated by the sprinkler system.
- 2. Measure the appropriate amount of Prentox Diazinon 50W needed to treat the acreage to be treated. Refer to the specific directions for use for cranberries for the application rate and the amount of water per acre.
- 3. Add the pre-measured Prentox Diazinon 50W to the chemigation system supply tank and dilute with water if needed. Constant agitation is required to keep the product in solution when Prentox Diazinon 50W is used alone or tank mixed with other pesticides registered for sprinkler chemigation application to cranberries.
- 4. Start the irrigation system and bring the system up to full pressure, making certain that all sprinkler heads are functioning properly.
- 5. Engage the chemigation injection or venturi system to add the diazinon to the irrigation lines.
- 6. Continue to run irrigation system for a few minutes after supply tank is empty to allow material in the irrigation lines to reach the sprinkler heads furthest from the chemigation injection point.

#### Fruit and Nut Crops

REI - 24 hours.

Prentox Diazinon 50W may be applied using ground or aerial application equipment as specified in the table below. This table also indicates the minimum amount of water that can be used for the various methods of application. The rate of Prentox Diazinon 50W for aerial spray or concentrated spray applied by ground equipment is based on a dilute full cover spray applied to fruit or nut trees with conventional ground equipment at a rate of 300-400 gallons of water per acre. The specific amount of product to be used appears under the separate directions for use for each crop. (Note: "lbs." or "lbs. of product" in the directions means pounds of this product, not pounds of active ingredient.) If the "Rate" calls for 1 ib. of Prentox Diazinon 50W per 100 gallons of water, this amounts to 3-4 lbs. of product per acre when applied to fruit trees at usual dilute ground spray volumes of 300-400 gallons of water per acre. In no case should the amount of product used per acre exceed the maximum amount per acre per application that is specified in the directions for use for individual crops.

	Aerial Application	Ground Ap Minimum (	
Сгор	Minimum Gala/Acre	Dilute	Concentrate
Almonds*	20	100	20
Apples	20	100	20
Apricots	20	100	20
Blackberries**	20	100	20
Boysenberries**	20	100	20
Cherries	20	100	20
Cranberries	20 .	] 15	-
Dewberries**	20	100	20
Grapes	20	100	20
Loganberries**	20	100	25
Nectarines	20	100	20
Peaches	20	100	23
Pears	20	100	22
Pineapple	20	200	<b>-</b> ,
Plums	20	100	20
Prunes	20	100	, , , 20
Raspberries**	20	] 100	1 1 1 20
Strawberries	20	100	20, * ; ' ,
Walnuts*	20	100	, , , , , 20 , , ,

<sup>\*</sup>CA only

<sup>\*\*</sup>CA, OR, or WA only

Observe stated time intervals between last application and harvest, as well as intervals between applications and total number of applications that can be made per season.

CROP	PRI*
Almonds	**
Apples	21
Apricots	21
Blackberries	7
Boysenberries	7
Cherries	21
Cranberries	7
Dewberries	7
Grapes	28
Loganberries	7
Nectarines	21
Peaches	21
Pears	21
Pineapple	7
Plums, Prunes	21
Raspberries	7
Strawberries	5
Walnuts	45

<sup>\*</sup>PHI = Pre-Harvest Interval or the number of days to wait between the last application and harvest.

Note: To protect bees, do not apply this product to fruit trees when the trees or substantial numbers of weeds in the orchard are in bloom.

Pest	Rate	Timing/Special Directions
San Jose Scale Parlatoria Scale Black Scale Brown Scale Apricot Scale European Red Mite Eggs Brown Mite Eggs Twig Borers Apple Aphid Eggs Black Cherry Aphid Eggs Mealy Plum Aphid Eggs Mealy Bugs	1-1½ lbs. + 2-3 gals. dormant oil or 1½ gals. superior type oil in 100 gals, of water.	Apply as a single dormant spray. Do not apply more than 6 lbs. of product or 9 gals. of oil per acre.
San Jose Scale Parlatoria Scale Black Scale Brown Scale Apricot Scale European Red Mite Eggs Brown Mite Eggs Twig Borers Apple Aphid Eggs Black Cherry Aphid Eggs Mealy Plum Aphid Eggs Mealybugs	1 lb. + 2 gals. dormant oil or ½ gal. superior type oil in 100 gals. of water.	Apply as a dormant or delayed dormant spray. Do not apply more than 4 lbs. of product or 6 gals. of oil per acre.
Leafhoppers	1 lb. in 100 gals. of water.	Apply, beginning at petal fall, as infestations develop. Repeat application in 14 days, if necessary.
Eyespotted Bud Moths Fruit Tree Leafrollers Mealybug	1 lb. in 100 gals. of water.	Make 3 cover sprays, beginning at pin≰ stage. Do not repeat application closes than 14 days.
-	San Jose Scale Parlatoria Scale Black Scale Brown Scale Apricot Scale European Red Mite Eggs Brown Mite Eggs Twig Borers Apple Aphid Eggs Black Cherry Aphid Eggs Mealy Plum Aphid Eggs Mealy Bugs San Jose Scale Parlatoria Scale Black Scale Brown Scale Apricot Scale European Red Mite Eggs Brown Mite Eggs Twig Borers Apple Aphid Eggs Black Cherry Aphid Eggs Mealy Plum Aphid Eggs Mealybugs  Leafhoppers  Eyespotted Bud Moths Fruit Tree Leafrollers	San Jose Scale Parlatoria Scale Black Scale Brown Scale Apricot Scale European Red Mite Eggs Brown Mite Eggs Twig Borers Apple Aphid Eggs Mealy Plum Aphid Eggs Mealy Plum Aphid Eggs Brown Scale Brown Scale Brown Scale Parlatoria Scale Brown Scale Brown Scale European Red Mite Eggs Brown Scale Apricot Scale European Red Mite Eggs Twig Borers Apple Aphid Eggs Twig Borers Apple Aphid Eggs Twig Borers Apple Aphid Eggs Mealy Plum Aphid Eggs


<sup>\*\* =</sup> Dormant spray only

Стор	Pest	Rate	Timing/Special Directions
Apples cont'd.	Codling Moths Rosy Apple Aphids Green Apple Aphids Wooly Apple Aphids	I lb. in 100 gals, of water.	Make 3 cover sprays, beginning when infesta- tions occur. Do not repeat application closer than 14 days.
	Spider Mites		Note: Mites will be suppressed if diazinon is used in the regular cover spray program.  Slight russeting may occur on some varieties of apples such as Golden Delicious.
	Apple Maggots	1 lb. in 100 gals, of water.	Make 3 cover sprays when flies are active and laying eggs. Do not repeat applications closer than 14 days.
			Note: Diazinon may not control organophos- phate-resistant apple maggots.
	San Jose Scale Crawlers Forbes Scale Crawlers	1 lb. in 100 gals. of water.	Apply early in the season when crawlers first appear. If infestation warrants, make a second application 14 days later.
Notes: (1) Do no illegal residues, al	t apply more than 4 lbs. of product per acre low a minimum of 21 days between the last	per application and no more than 12 ll application and harvest.	bs. of product per acre per season. (2) To avoid
Apricots	San Jose Scale Parlatoria Scale Black Scale Brown Scale Apricot Scale European Red Mite Eggs Brown Mite Eggs Twig Borers Apple Aphid Eggs Black Cherry Aphid Eggs Mealy Plum Aphid Eggs Mealybugs	1 lb. + 2 gals. dormant oil or 1½ gals. superior oil in 100 gals. of water.	Apply as a dormant spray. Do not apply more than 4 lbs. of product or 6 gals. of oil per acre.
	Aphids Brown Mites (Clover Mites) Two-Spotted Spider Mites Olive Scale Crawlers San Jose Scale Crawlers	1 lb. in 100 gals. of water.	Apply as infestations occur. Repeat application after 14 days, if necessary.
	Olive Scale Crawlers	½ lb. +1½ gals, of light medium horticultural oil in 100 gals, of water.	Apply when scale crawlers are present. Do no apply more than 4 lbs. of product or 6 gals. of oil per acre per application.
	Apricot Mealybugs	1 lb. in 100 gais. of water.	Apply as a cover spray from petal fall to June Allow 14 days between applications.
	t apply more than 4 lbs. of product per acre llow a minimum of 21 days between the las		bs, of product per acre per season. (2) To avoid
Caneberries CA, OR, and WA only	Leafhoppers, Thrips, Aphids, Two-Spotted Spider Mites, Raspberry Fruitworms	2 lbs. per acre in a mini- mum of 100 gals. of water (200 gals. of water	Apply as insects occur. Repeat application after 14 days, if necessary.
(Blackberries, Boysenberries, Dewberries, Loganberries, Raspberries)		Maximum).	For raspberry fruitworm make one application when blossom buds separate. Make a second application immediately before blossoms open.
	Dryberry Mites	2-4 lbs, per acre in a minimum of 100 gals. of water.	Apply as a dormant spray in the carly Spring, when canes are still on the ground and buds are closed. Mckr 2 2 cond application when buds are well developed but still closed.
:	Raspberry Crown Borers (Raspberry Root Borers)	4 lbs. per acre in a mini- mum of 100 gals. of	Apply as a drench to the crown and lower canes in the Spring before buds break

,,,,,

Crop	Pest	Rate	Timing/Special Directions
Cherries	San Jose Scale, Parlatoria Scale, Black Scale, Brown Scale, Apricot Scale, European Red Mite Eggs, Brown Mite Eggs, Twig Borers, Apple Aphid Eggs, Black Cherry Aphid Eggs, MealyPlum Aphid Eggs, Mealybugs	11/4 lbs. + 3 gals. dormant oil or 11/2 gals. superior type oil in 100 gals. of water.	Apply as a dormant spray. Do not apply more than 4 lbs. of product or 6 gals. of oil per acre.
	Eyespotted Bud Moths, Fruit Tree Leafrollers	1 lb. in 100 gals. of water.	Apply as infestations occur beginning at petal fall. Repeat application after 7 days, if necessary.
	Leafhoppers	1 lb. in 100 gals. of water.	Make 3-4 applications beginning at petal fall and continuing through the growing season as infestations occur. Allow 7 days between applications.
	Cherry Fruitflies	1/4-1 lb. in 100 gals. of water.	Make 3-4 applications beginning when adult flies begin to emerge and repeating at 10 day intervals.
	Black Cherry Aphids	1 lb. in 100 gals, of water.	Apply as a cover spray when aphids appear. Repeat application after 10 days, if necessary
	San Jose Crawlers	1 lb. in 100 gals. of water.	Apply during the pre-pink stage or when crawlers first appear.
	Cherry Rust Mites	1/2-1 lb. in 100 gals. of water.	Apply as a single supplemental spray to trees after harvest.
	ot apply more than 4 lbs. of product per acre pe allow a minimum of 21 days between the last ap		s. of product per acre per year. (2) To avoid
Cranberries	Blackheaded Fireworms	4 lbs. in a minimum of 15 gals. of water per acre for ground application and up to 400 gals. of water per acre for chemigation.	Apply to larval stage. Pheromone trap captures and sweep monitoring may be used to optimize treatment timing.  Repeat application after 14 days, if necessary. A maximum of 6 applications per season is permitted.
	Cranberry Fruitworms	4 - 6 lbs. in a minimum of 15 gals. of water per acre for ground application and up to 400 gals. of water per acre for chemigation.	Cranberry growth stage and/or berry inspection for eggs may be used to optimize treatment timing; consult your local extension agent or pest management adviser. Repeat application every 14 days, as needed. A maximum of 4 applications per season is permitted for the 3 qt. rate. A maximum of 6 applications is permitted for the 2 qt. rate.

Notes: (1) Do not apply more than 24 lbs. of product per acre per season. (2) This product may be applied to cranberries through sprinkler irrigation. Refer to the <u>Chemigation</u> section for specific chemigation directions for use. (3) Do not use water from irrigated or flooded cranberry beds for drinking purposes or to irrigate crops other than those appearing on EPA approved diazinon labels. (4) To avoid illegal residues, allow a minimum of 7 days between the last application and harvest.



Стор	Pest	Rate	Timing/Special Directions
Grapes	Pacific Spider Mites, Leafhoppers, Grape Berry Moths, Grape Leaf- folders, Omnivorous Leafrollers, Aphids, Spider Mites	1-2 lbs. per acre in a minimum of 100 gals. of water (300 gals. of water maximum).	Apply as a thorough cover spray when pest appears. Repeat application after 7 days, if necessary.
	Drosophila spp.	6 oz. per acre in a mini- mum of 100 gals. of water (300 gals. of water maximum).	Apply as a thorough cover spray at 7 day intervals.
	not apply more than 2 lbs. product per acre per ap a minimum of 28 days between the last application		product per acre per season. (2) To avoid illegal
Nectarines	San Jose Scale, Parlatoria Scale, Black Scale, Brown Scale, European Red Mite Eggs, Twig Borers, Apple Aphid Eggs, Black Cherry Aphid Eggs, Mealy Plum Aphid Eggs, Mealybugs	1 lb. + 2-3 gals. of dor- mant oil or 1-1½ gals. superior type oil in 100 gals. of water.	Apply as a dormant spray. Do not apply more than 4 lbs. of product or 6 gals, of oil per acre
	Aphids, Brown Mites (Clover Mites), Two-Spotted Spider Mites, Olive Scale Crawlers, San Jose Scale Crawlers	1 lb. in 100 gals. of water.	Apply as infestations occur. Repeat application after 7 days, if necessary.
	Peach Twig Borers, Parlatoria Scale	1 lb. + 1 gal. light medium summer horticultural oil in 100 gals. of water.	Apply at petal fall. Do not apply more than 4 lbs. of product or 4 gals. of summer oil per acre.
	Olive Scale Crawlers	1/2 lb. + 11/2 gals. light medium horticultural oil in 100 gals. of water.	Apply as insects occur. Do not apply more than 4 lbs. of product or 4 gals. of summer of per acre per application. Allow 7 days between applications.
	Oriental Fruitmoths	1 lb. in 100 gals. of water.	Apply at 100% petal fall. Make 2 additional applications at 10-15 day intervals. Time the last application to peak adult flight.
	not apply more than 4 lbs. of product per acre per allow a minimum of 21 days between the last ap		os, of product per acre per season. (2) To avoid
Peaches	San Jose Scale, Parlatoria Scale, Black Scale, Brown Scale, Apricot Scale, European Red Mite Eggs, Brown Mite Eggs, Twig Borers, Apple Aphid Eggs, Black Cherry Aphid Eggs, Mealy Plum Aphid Eggs, Mealybugs	1 lb. + 2-3 gals. of dor- mant oil or 1-1½ gals. superior type oil in 100 gals. of water.	Apply as a dormant spray. Do not apply mor than 4 lbs. of product or 6 gals. of oil per acre.
	Aphids, Brown Mites (Clover Mites), Two-Spotted Spider Mites, Olive Scale Crawlers, San Jose Scale Crawlers	1 lb. in 100 gals. of water.	Apply as infestations occur. Repeat application after 14 days.
	Peach Twig Borers, Parlatoria Scale	1 lb. + l gal. light medium summer horticultural oil in 100 gals. of water.	Apply at petal fail. Do not apply more than 4 lbs. of product or 4 gals. of oil per acre.
	Olive Scale Crawlers	1/2 lb. + 1/2 gals. light medium horticultural oil in 100 gals. of water.	Apply as insects occur. Do not apply more than 4 lbs. of product or 4 gals of number o per acre per application. Allow 7 days between applications.
	Oriental Fruit Moths	1 lb. in 100 gals. of water.	Apply at 100% petal fall. Make 2 additional applications at 10-25 day intervals. Time the last application to peak adult flight.
I	Peach Twig Borers	1 lb. in 100 gals. of water.	Apply as insects occur in May and June.

Стор	Pest	Rate	Timing/Special Directions
Peaches cont'd.	Leafhoppers	1 lb. in 100 gals. of water.	Make 3-4 applications beginning at petal fall and continuing through the growing season.  Allow at least 7 days between applications.
	White Peach Scale	1½-2 lbs. in 100 gals. of water.	Apply post harvest timed to coincide with peak crawler and immature scale activity. Under conditions of heavy infestation, 2 applications (7 days apart) may be needed.
	not apply more than 4 ibs. of product per acre per allow a minimum of 21 days between the last ap		bs. of product per acre per season. (2) To avoid
Pears	San Jose Scale, Parlatoria Scale, Black Scale, Brown Scale, Apricot Scale, European Red Mite Eggs, Twig Borers, Apple Aphid Eggs, Black Cherry Aphid Eggs, Mealy Plum Aphid Eggs, Mealybugs	1 lb. + 2-3 gals. dormant oil or 1-1½ gals. superior type oil in 100 gals. of water.	Apply as a dormant spray. Do not apply more than 4 lbs. of product or 6 gals. of oil per acre
	Pear Psylla	14-1 lb. in 100 gals, of water.	Apply as a cover spray at pre-pink stage.  Make 1-2 additional applications during the first and second cover sprays, if necessary.  Allow at least 14 days between applications.
	Tentiform Leafminers, Mealy- bugs	1 lb. in 100 gals. of water.	Make 3 cover sprays, beginning in early April. Allow at least 14 days between applications.
	Codling Moths, Rosy Apple Aphids, Green Apple Aphids, Wooly Apple Aphids, Spider Mites	1 lb. in 100 gals. of water.	Make 3 cover sprays beginning as infestation occur. Allow at least 14 days between applications.
	,	,	Note: Mites will be suppressed if diazinon is used in this regular cover spray program.
	Apple Maggots	l lb. in 100 gals. of water.	Make 3 cover sprays when flies are active an laying eggs. Allow at least 14 days between applications.
			Note: Diazinon will not control organophos- phate-resistant apple maggots.
	San Jose Scale Crawlers, Forbes Scale Crawlers	l lb. in 100 gals. of water.	Apply early in the season when crawlers first appear. If infestation warrants, make a secon application 14 days later.
	not apply more than 4 lbs. of product per acre per allow a minimum of 21 days between the last at		bs. of product per acre per season. (2) To avoid
Pineapple	Pineapple Mealybugs	2 lbs. per acre in 200-500 gals. of water.	Repeat application, as necessary, every 28 days up to a maximum of 8 applications. Do not apply within 7 days of harvest or illegal residues may occur. Pineapple forage and refuse may not be fed to livestock.
Plums	San Jose Scale, Parlatoria Scale, Black Scale, Brown Scale, Apricot Scale, European Red Mite Egga, Twig Borers, Apple Aphid Eggs, Black Cherry Aphid Eggs, Mealy Plum Aphid Eggs, Mealybugs	1 lb. +2-3 gals. dormant oil or 1-1½ gals. superior type oil in 100 gals. of water.	Apply as a dormant spray. Do not apply more than 4 ibs. of product or 6 gals. of oil per acre. If applied in late April or May, mix diazinon with 1 gal. of light medium summer horticultural oil per 100 gals. of water.
	Brown Mites, Clover Mites, European Red Mites	1 lb. in 100 gals. of water.	Apply as needed every 7 days.
	Leafcurl Plum Aphids, Mealy Plum Aphids, Thistle Aphids	½-1 lb, in 100 gals. of water.	Apply as needed every 7 days.

10 7 25

Crop	Pest	Rate	Timing/Special Directions
Prunes	San Jose Scale, Parlatoria Scale, Black Scale, Brown Scale, Apricot Scale, European Red Mite Eggs, Brown Mite Eggs, Twig Borers, Apple Aphid Eggs, Black Cherry Aphid Eggs, Mealy Plum Aphid Eggs, Mealybuga	1 lb. + 2-3 gals. dormant oil or 1-1½ gals. superior type oil in 100 gals. of water.	Apply as a dormant spray. Do not apply more than 4 lbs. of product or 6 gals. of oil per acre. For late April or early May applications, mix diazinon with 1 gal. of light medium summer horticultural oil per 100 gals. of water.
	Brown Mites, Clover Mites, European Red Mites	1 lb. in 100 gals. of water.	Apply as needed every 7 days.
	Leafcurl Plum Aphids, Mealy Plum Aphids, Thistle Aphids	14-1 lb. in 100 gals. of water.	Apply as needed every 7 days.
	of apply more than 4 lbs. of product per acre; allow a minimum of 21 days between the last		os. of product per acre per season. (2) To avoid
Strawberries	Aphids, Two-Spotted Spider Mites	1 lb, in 100 gals, of water per acre.	Apply as pests occur. Repeat application, if necessary, after 7 days.
	Cyclamen Mites	2 lbs. in 100 gals, of water per acre.	Direct spray to the plant crowns. Plants should be sufficiently agitated to assure thorough coverage of the foliage. Repeat application after 7 days, if necessary.
	Mole Crickets	2 lbs. per acre.	Apply 1-2 days before transplanting and immediately incorporate into the top 1-2 inches of soil.
	Strawberry Leafrollers	74-1 lb. in 100 gals. of water.	Apply 200 gals. of spray per acre when blossoms show color.
	ot make more than 3 foliar applications per seduct per acre per season. (3) To avoid illegal		s, of product per acre per application and no more between the last application and harvest.
Walnuts (CA only)	Aphids, Spider Mites	2 lbs. in 100 gals, of water per acre.	Apply as a foliar spray as needed. Repeat application in 14 days, if necessary.
	Codling Moths, Scale Crawlers, Walnut Caterpillars	6 lbs. in 100 gals, of water per acre.	

Notes: (1) Do not apply more than 6 lbs. of product per acre per application. (2) Do not apply more than 18 lbs. of product per acre per season. (3) To avoid illegal residues, allow a minimum of 45 days between the last application and harvest and do not apply after husks open.

11 225

Prentox Diazinon 50W Insecticide EPA Registration No. 655-456

Vegetable Crops REI — 24 hours

For foliar or soil applications, Prentox Diazinon 50W should always be applied as a spray in sufficient water to assure thorough coverage of the foliage or soil. Prentox Diazinon 50W may be applied aerially or by ground application as specified in the following table. The specific amount of product to be used appears under the separate directions for use for each crop.

	Ground Appl	Aerial Application		
	Minimum	Minimum	_l l	
Стор	Gala/Acre OR	Gals./1000 Sq. Ft.	Minimum Gals/Acre	
Beans (Lima, Pole and Snap)(succulent only)	10	2	5	
Beets, Red (Table)	10	2	1 5	
Broccoli	10	2	5 }	
Brussels Sprouts	10	2	5	
Cabbage	10	2	5 1	
Cantaloupes	5	ı	5	
Carrots	10	2	5	
Casabas	5	1	5	
Cauliflower	10	2	) 5	
Chinese Broccoli	10	2	5	
Chinese Cabbage	10	2	) 5 }	
Chinese Mustard	10	2	5	
Collards	10	2	} 5 }	
Crenshaws	5	1	5	
Cucumbers	5	1	1 5	
Endive (Escarole)	10	2	5	
Honeydew Meions	5	ì	! 5	
Kale	10	2	5	
Lettuce (Head and Leaf)	10	2	5	
Muskmelons	5	1	. 5	
Mustard	. 10	2	1 5 1	
Onions (Bulb and Green)	10	2	5	
Parsley	10	2	1 5	
Parsnips	10	2 ,	5	
Peas (succulent only)	10	2	) 5 h	
Peppers	10	2	1 5 1	
Persian Melons	5	1	1 5 1	
Potatoes (Irish)*	10	2	5	
Radishes	10	2	1 5	
Spinach	10	2	5 1	
Squash, Summer	1 5 1	1	. 5	
Squash, Winter	3 1	1	5	
Sweet Com	20	4	5	
Sweet Potatoes	10	2	5	
Swiss Chard	10	2	5	
Tomatoes	10	2	1 5	
Turnips	10	2	1 5	
Watermelons	3	1	5	

\*Do not use on commercially-grown potatoes which will be hand-harvested.

Observe stated time intervals between last application and harvest, as well as intervals between applications and total number of applications that can be made per season.

Pre-Harvest Interv	als (PHI*) for Foliar Applications
Crop	PHI* (Days)
Beans (Lima, Pole and Snap)	7
Beets, Red (Table)	14
Broccoli	7
Brussels Sprouts	7
Cabbage	21
Cantaloupes	3
Carrots	14
Casabas	3
Cauliflower	· 7
Chinese Broccoli	10
Chinese Cabbage	10
Chinese Mustard	10
Collards	10
Crenshaws	3
Cucumbers	7
Endive (Escarole)	14
Honeydew Melons	3
Kale	10
Lettuce (Head and Leaf)	14
Muskmelons	3
Mustard	10
Onions (Bulb and Green)	14
Parsnips	14
Peas	7
Peppers	5
Persian Melon	3
Potatoes (Irish)	35
Radishes	1
Spinach	, 14
Squash, Summer	7
Squash, Winter	3
Sweet Corn	7
Swiss Chard	14
Tomatoes	ī
Turnips (Roots and Tops)	14
Watermelons	4

<sup>\*</sup>PHI = Pre-Harvest Interval or the number of days to wait between the last application and harvest.

Notes: (1) Soil Incorporation: Following application of this product to control vegetable soil insects, immediately incorporate the product into the soil to the recommended depth (see Timing/Special Directions) using a rotary hoe, cultivator, disk, harrow, or other suitable means. For control of surface cutworms, incorporate 2-3 inches, for subterranean cutworms incorporate 3-6 inches. (2) To Protect Bees: Foliar applications of this product should not be made to peas or beans if these crops or weeds in the treatment area are in bloom, or to corn during the pollen shed period.

Стор	Pest	Rate	Timing/Special Directions
Beans (Lima, Pole and Snap) (succulent only)	Cutworms	4-8 lbs. per acre or 1½ - 3 oz. per 1,000 sq. ft.	Broadcast just before planting and immediately incorporate into the soil. (See Soil Incorporation Note.)
	Wireworms	6-8 lbs. per acre or 21/4 - 3 oz. per 1,000 sq.ft.	Broadcast just before planting and immediately incorporate into the top 4-8 inches of soil.
	Black Bean Aphids, Mexican Bean Beetles, Dipterous Leafminers	1-11/4 lbs. per acre or <sup>2</sup> /5 - <sup>3</sup> /5 oz. per 1,000 sq. ft.	Apply as insects occur. Repeat application, as necessary, every 5 days. Do not make more than 3 applications per season. Do not apply within 7 days of har est or illegal residues may occur.  Bean forage or bean hay may be fed to dairy and beef cattle and sheep. Wait 4 days oblowing treatment if forage is to be cut for has
	Cucumber Beetles	14-14 ib. per acre or 1/5 - 3/10 oz. per 1,000 sq. ft.	Make cucumber beetle application in 100 gels, of water per acre.
	1		Note: Diazinon will not control organophosphate- resistant leafminers.

Стор	Pest	Rate	Timing/Special Directions
Beans (Lima, Pole, & Snap)(succulent only Cont'd.	Leafhoppers, Spider Mites	1 lb. per acre or <sup>2</sup> /s oz. per 1,000 sq. ft.	Apply as pests occur. Repeat application as necessary every 5 days. Do not make more than 3 applications per season. Do not apply within 7 days of harvest or illegal residues may occur.
			Bean forage or bean hay may be fed to dairy and beef cattle and sheep. Wait 4 days following treatment if forage is to be cut for hay.
Beets, Red (Table)	Cutworms	4-8 lbs. per acre or 1½ - 3 oz. per 1,000 sq. ft.	Broadcast just before planting and immediately incorporate into the soil. (See Soil Incorporation Note.)
	Mole Crickets	2 lbs. per acre or ¾ oz. per 1,000 sq. ft.	One to two days before planting, broadcast and immediately incorporate into the soil.
	Wireworms	6-8 lbs. per acre or 2¼ - 3 oz. per 1,000 sq. ft.	Broadcast just before planting and immediately incorporate into the top 4-8 inches of soil.
	Aphids, Dip- terous Leaf- miners	%-1 lb. per acre or <sup>1/5</sup> - <sup>2/5</sup> oz. per 1,000 sq. ft.	Apply as insects occur. Repeat application as necessary up to 5 times with a minimum of 7 days between applications. Do not apply within 14 days of harvest, or illegal residues may occur.
			Note: Diazinon will not control organophosphate- resistant leafminers.
Broccoli	Root Maggots	4-6 lbs. per acre or 1½ - 2½ oz. per 1,000 sq. ft.	Broadcast just before planting and immediately incorporate into the top 3-4 inches of soil.
		4-8 oz. in 50 gals. of water	In transplant water as a drench application when 200-300 gals, of water are used per acre. Apply ½ - 1 cup (4 to 8 oz.) per plant by hand or by tractor mounted sprayer equipped with drop nozzles to direct spray to the base of the plant.
			Note: Transplant water treatments may result in stand reduction due to plant stress at time of transplanting.
	Cutworms	4-8 lbs. per acre or 1½ - 3 oz. per 1,000 sq. ft.	Broadcast just before planting and immediately incorporate into the soil. (See Soil Incorporation Note.)
	Mole Crickets	2 lbs. per acre or ¾ oz. per 1,000 sq. ft.	One to two days before planting, broadcast and immediately incorporate into the soil.
	Wireworms	6-8 lbs. per acre or 21/4 - 3 oz. per 1,000 sq. ft.	Broadcast just before planting and immediately incorporate into the top 4-8 inches of soil.
	Aphids, Diamondback Moths,	1/2 - 1 lb. per acre or 1/3 - 2/5 oz. per 1,000 sq. ft.	Apply as insects occur. Repeat application, as necessary, up to 5 times, with a minimum of 7 days between applications.
	Imported Cab- bageworms, Dipterous Leafminers		Do not apply within 7 days of harvest, or illegal residues may occur.
	Loanning:		<u>Note</u> : Diazinon will not control organophosphate- resistant leafminers.

Стор	Pest	Rate	Timing/Special Directions
Brussels Sprouts	Root Maggots	4-6 lbs. per acre or 1½ - 2½ oz. per 1,000 sq. ft.	Broadcast just before planting and immediately incorporate into the top 3-4 inches of soil.
		4-8 oz. in 50 gals, of water	In transplant water as a drench application when 200-300 gals, of water are used per acre. Apply ½ - 1 cup (4 - 8 oz.) per plant by hand or by tractor mounted sprayer equipped with drop nozzles to direct spray to the base of the plant.
			Note: Transplant water treatments may result in stand reduction due to plant stress at time of transplanting.
	Cutworms	4-8 lbs. per acre or 1½ - 3 az. per 1,000 sq. ft.	Broadcast just before planting and incorporate into the soil. (See Soil Incorporation Note.)
	Mole Crickets	2 lbs. per acre or % oz. per 1,000 sq. ft.	One to two days before planting, broadcast and immediately incorporate into the soil.
	Wireworms	6-8 lbs. per acre or 2¼ - 3 oz. per 1,000 sq. ft.	Broadcast just before planting and immediately incorporate into the top 4-8 inches of soil.
	Aphids, Diamondback Moths,	1/2 - 1 lb. per acre or 1/5 - 2/5 oz. per 1,000 sq. ft.	Apply as insects occur. Repeat application, as necessary, up to 5 times, with a minimum of 7 days between applications.
	Imported Cab- bageworms	N.	Do not apply within 7 days of harvest or illegal residues may occur.
Cabbage	Root Maggots	4-6 lbs. per acre or 1½ - 2½ oz. per 1,000 sq. ft.	Broadcast just before planting and immediately incorporate into the top 3-4 inches of soil.
		4-8 oz. in 50 gals. of water	In transplant water as a drench application when 200-300 gals, of water are used per acre. Apply ½ - 1 cup (4-8 oz.) per plant by hand or by tractor mounted sprayer equipped with drop nozzles to direct spray to the base of the plant.
			Note: Transplant water treatments may result in stand reduction due to plant stress at time of transplanting.
	Cutworms	4-8 lbs. per acre or 1½ - 3 oz. per 1,000 sq. ft.	Broadcast just before planting and incorporate into the soil. (See Soil Incorporation Note.)
	Mole Crickets	2 lbs. per acre or ¾ oz. per 1,000 sq. ft.	One to two days before planting, broadcast and immediately incorporate into the soil.
	Wireworms	6-8 lbs. per acre or 21/4 - 3 oz. per 1,000 sq. ft.	Broadcast just before planting and immediately incorporate into the top 4-8 inches of soil.
	Aphids, Diamondback Moths,	1/2 - 1 lb. per acre or 1/3 - 2/3 oz. per 1,000 sq. ft.	Apply as insects occur. Repeat application, as necessary, up to 5 times, with a minimum of 7 days between applications.
	Imported Cab- bageworms, Dipterous Leaf- miners		Do not apply within 21 days of harvest or illegal residues may occur.
	rimina	,,	Note: Diazinon will not control organople sphase resistant leafminers.

Стор	Pest	Rate	Timing/Special Directions
Carrots	Cutworms	4-8 lbs. per acre or 1½ - 3 oz. per 1,000 sq. ft.	Broadcast just before planting and immediately incor- porate into the soil. (See Soil Incorporation Note.)
	Mole Crickets	2 lbs. per acre or ¾ oz. per 1,000 sq. ft.	One to two days before planting, broadcast and immediately incorporate into the soil.
	Wireworms	6-8 lbs. per acre or 2¼ - 3 oz. per 1,000 sq. ft.	Broadcast just before planting and immediately incorporate into the top 4-8 inches of soil.
	Carrot Rust Fly	4 lbs. per acre or 1½ oz. per 1,000 sq. ft.	Apply as a drench to the seed furrow at planting.
	Aphids	1 lb. per acre or <sup>2</sup> /5 oz. per 1,000 sq. ft.	Apply as insects occur. Repeat application, as necessary, up to 5 times, with a minimum of 7 days between applications.
			Do not apply within 14 days of harvest, or illegal residues may occur.
Cauliflower	Root Maggots	4-6 lbs. per acre or 1½ - 2¼ oz. per 1,000 sq. ft.	Broadcast just before planting and immediately incorporate into the top 3-4 inches of soil.
		4-8 oz. in 50 gais, of water	In transplant water as a drench application when 200-300 gals. of water are used per acre. Apply ½ - 1 cup (4-8 oz.) per plant by hand or by tractor mounted sprayer equipped with drop nozzles to direct spray to the base of the plant.
			Note: Transplant water treatments may result in stand reduction due to plant stress at time of transplanting.
	Cutworms	4-8 lbs. per acre or 1½ - 3 oz. per 1,000 sq. ft.	Broadcast just before planting and immediately incorporate into the soil. (See Soil Incorporation Note.)
	Mole Crickets	2 lbs. per acre or ¾ oz. per 1,000 sq. ft.	One to two days before planting, broadcast and immediately incorporate into the soil.
	Wireworms	6-8 lbs. per acre or 21/4 - 3 oz. per 1,000 sq. ft.	Broadcast just before planting and immediately incorporate into the top 4-8 inches of soil.
	Aphids, Diamondback Moths, Imported Cab-	½ - 1 lb. per acre or 1/5 - 2/5 oz. per 1,000 sq. ft.	Apply as insects occur. Repeat application, as necessary, up to 5 times, with a minimum of 7 days between applications.
	bageworms, Dipterous Leaf- miners		Do not apply within 7 days of harvest or illegal residues may occur.
	пансіз		Note: Diazinon will not control organophosphate- resistant leafminers.
Chinese Broccoli, Chinese Cabbage (Bok Choy and Napa), Chinese	Aphids, Diamondback Moths, Imported Cab-	1/2 - 1 lb. per acre or 1/5 - 2/5 oz. per 1,000 sq. ft.	Apply as insects occur. Repeat application, as necessary, up to 5 times, with a minimum of 7 days between applications.
Mustard (Gai Choy)	bageworms, Dipterous Leaf-	•	Do not apply within 10 days of harvest or illegal residues may occur.
	·		Note: Diazinon will not control organophosphate- resistant leafminers.


Стор	Pest	Rate	Timing/Special Directions
Collards	Cutworms	4-8 lbs. per acre or 1½ - 3 oz. per 1,000 sq. ft.	Broadcast just before planting and immediately incorporate into the soil. (See Soil Incorporation Note.)
	Mole Crickets	2 lbs. per acre or ¼ oz. per 1,000 sq. ft.	One to two days before planting, broadcast and immediately incorporate into the soil.
	Wireworms	6-8 lbs. per acre or 21/4 - 3 oz. per 1,000 sq. ft.	Broadcast just before planting and immediately incorporate into the top 4-8 inches of soil.
	Aphids, Diamondback Moths, Imported Cab-	<sup>1</sup> / <sub>2</sub> - 1 lb. per acre or <sup>1</sup> / <sub>5</sub> - <sup>2</sup> / <sub>5</sub> oz. per 1,000 sq. ft.	Apply as insects occur. Repeat application, as necessary, up to 5 times, with a minimum of 7 days between applications.
	bageworms, Harlequin Cab- bagebugs, Corn Earworms		Do not apply within 10 days of harvest or illegal residues may occur.
Cucumbers	Cutworms	4-8 lbs. per acre or 1½ - 3 oz. per 1,000 sq. ft.	Broadcast just before planting and immediately incorporate into the soil. (See Soil Incorporation Note.)
	Wireworms	6-8 lbs. per acre or 2¼ - 3 oz. per 1,000 sq. ft.	Broadcast just before planting and immediately incorporate into the top 4-8 inches of soil.
	Aphids, Serpentine Leafminers, Thrips, Striped Cucumber	1 lb. per acre or <sup>2</sup> /5 oz. per 1,000 sq. ft.	Apply as insects occur. Repeat application, as necessary, every 7 days. Do not make more than 5 applications per season. Do not apply within 7 days of harvest or illegal residues may occur.
	Beetles, Melonworms		Note: Diazinon will not control organophosphat- resistant leafminers.
Endive (Escarole)	Cutworms	4-8 lbs. per acre or 1½ - 3 oz. per 1,000 sq. ft.	Broadcast just before planting and immediately incor- porate into the soil. (See Soil Incorporation Note.)
	Mole Crickets	2 lbs. per acre or ¾ oz. per 1,000 sq. ft.	One to two days before planting, broadcast and immediately incorporate into the soil.
	Wireworms	6-8 lbs. per acre or 2 <sup>1</sup> / <sub>4</sub> - 3 oz. per 1,000 sq. ft.	Broadcast just before planting and immediately incorporate into the top 4-8 inches of soil.
	Aphids, Dipterous Leafminers	1/4 - 1 lb, per acte or 1/5 - 2/5 oz. per 1,000 sq. ft.	Apply as insects occur. Repeat application, as necessary, up to 5 times, with a minimum of 7 days between applications.
			Note: Diazinon will not control organophosphate- resistant leafminers.
Kale	Cutworms	4-8 lbs. per acre or 1½ - 3 oz. per 1,000 sq. ft.	Broadcast just before planting and immediately incorporate into the soil. (See Soil Incorporation Note.)
	Mole Crickets	2 lbs. per acre or ¾ oz. per 1,000 sq. ft.	One to two days before planting, broadcast and immediately incorporate into the soil.
}	Wireworms	6-8 lbs, per acre or 21/4 - 3 oz. per 1,000 sq. ft.	Broadcast just before planting and immediately incorporate into the top 4-8 inches of soil.
	Aphids, Diamondback Moths, Imported Cabbageworms,	1/2 -1 lb. per acre or 1/5 - 2/5 oz. per 1,000 sq. ft.	Apply as insects occur. Repeat application, as necessary, up to 5 times, a minimum of 7 days between applications.  Do not apply within 10 days of harvest or illegal residues may occur.
	Harlequin Cab- bagebugs Corn Earworms		may occur.

Стор	Pest	Rate	Timing/Special Directions
Lettuce (Head and Leaf)	Cutworms	4-8 lbs. per acre or 1½ - 3 oz. per 1,000 sq. ft.	Broadcast just before planting and immediately incor- porate into the soil. (See Soil Incorporation Note.)
	Mole Crickets	2 lbs. per acre or ¾ oz. per 1,000 sq. ft.	One to two days before planting, broadcast and immediately incorporate into the soil.
	Wireworms	6-8 lbs. per acre or 21/4 - 3 oz. per 1,000 sq. ft.	Broadcast just before planting and immediately incorporate into the top 4-8 inches of soil.
	Aphids, Dipterous Leafminers	14 - 1 lb. per acre or 1/5 - 2/5 oz. per 1,000 sq. ft.	Apply as insects occur. Repeat application, as necessary, up to 5 times, with a minimum of 7 days between applications. Do not apply within 14 days of harvest.
			Note: Diazinon will not control organophosphate- resistant leafminers.
Melons (Cantaloupes, Casabas, Crenshaws,	Cutworms	4-8 lbs. per acre or 1½ - 3 oz. per. 1,000 sq. ft.	Broadcast just before planting and immediately incor- porate into the soil. (See Soil Incorporation Note.)
Honeydew, Musk- melons, Persians, and Hybrids of	Wireworms	6-8 lbs. per acre or 2¼ - 3 oz. per 1,000 sq. ft.	Broadcast just before planting and immediately incorporate into the top 4-8 inches of soil.
these) and Watermelons	Aphids, Dip- terous Leaf- miners, Thrips, Striped Cucumber	1/2 - 11/2 lbs. per acre or 1/5 - 3/5 oz. per 1,000 sq. ft.	Apply as insects occur. Repeat application, as necessary, every 7 days. Do not make more than 5 applications per season. Do not apply within 3 days of harvest or illegal residues may occur.
·	Beetles, Melonworms, Leafhoppers, Spider Mites		Note: Diazinon will not control organophosphate- resistant leafminers.
Mustard	Mole Crickets	2 lbs. per acre or ¾ oz. per 1,000 sq. ft.	One to two days before planting, broadcast and immediately incorporate into the soil.
	Wireworms	6-8 lbs, per acre or 21/4 - 3 oz. per 1,000 sq. ft.	Broadcast just before planting and immediately incorporate into the top 4-8 inches of soil.
	Aphids, Dip- terous Leaf- miners, Diamondback	1/2 - 1 lb. per acre or 1/5 - 2/5 oz. per 1,000 sq. ft.	Apply as insects occur. Repeat application, as necessary, up to 5 times, with a minimum of 7 days between applications.
	Moths, Imported Cab-		Do not apply within 10 days of harvest.
	bageworms		Note: Diazinon will not control organophosphate- resistant leafminers.
Onions (Bulb and Green)	Onion Maggots	4-8 lbs, per acre or 1½ - 3 oz. per 1,000 sq. ft.	Broadcast just before planting and mix into the top 3-4 inches of soil. (See Soil Incorporation Note.)
			Note: Diazinon will not control organophosphate- resistant onion maggets.
	Onion Thrips	1 lb. per acre or <sup>2/5</sup> oz. per 1,000 sq. ft.	Apply as thrips appear. Repeat after 7 days, if necessary.  Do not make more than 3 applications per season.
		•	Do not apply within 14 days of harvest or illegal residues may occur.
	Wireworms	6-8 lbs, per acre or 2½ - 3 oz. per 1,000 sq. ft.	Broadcast just before planting and immediately incorporate into the top 4-8 inches of soil.
Parsley	Cutworms	4-8 lbs, per acre or 1½ - 3 oz. per 1,000 sq. ft.	Broadcast just before planting and immediately incorporate into the soil. (See Soil Incorporation Note.)
	Wireworms	6-8 lbs, per acre or 21/4 - 3 oz. per 1,000 sq. ft.	Broadcast just before planning and immediately incorporate into the top 4-8 inches of soil.

Crop	Pest	Rate	Timing/Special Directions
Parsnips	Aphids, Flea Beetles, Dipterous Leafminers	1/2 - 1 lb. per scre or 1/5 - 2/5 oz. per 1,000 sq. ft.	Apply as insects occur. Repeat application, as necessary, up to 5 times, with a minimum of 7 days between applications.
			Do not apply within 14 days of harvest or illegal residues may occur.
			Nate: Diazinon will not control organophosphate- resistant leafminers.
Peas (succulent)	Cutworms	4-8 lbs. per acre or 1½ - 3 oz. per 1,000 sq. ft.	Broadcast just before planting and immediately incor- porate into the soil. (See Soil Incorporation Note.)
	Wireworms	6-8 lbs. per acre or 21/4 - 3 oz. per 1,000 sq. ft.	Broadcast just before planting and immediately incorporate into the soil. (See Soil Incorporation Note.)
	Aphids, Serpentine Leafminers	<sup>3</sup> / <sub>4</sub> - 1 lb. per acre or <sup>3</sup> / <sub>10</sub> - <sup>2</sup> / <sub>5</sub> oz. per 1,000 sq. ft.	Apply as insects occur. Repeat application, as necessary, every 5 days. Do not make more than 3 applications per season. To avoid illegal residues, allow a minimum of 7 days between the last application and harvest.
			Vines and hay may be fed to dairy and beef cattle and sheep. To avoid illegal residues, wait 7 days following treatment if forage is to be cut for hay.  Note: Diazinon will not control organophosphateresistant leafminers.
Peppers	Cutworms	4-8 lbs, per acre or 1½ - 3 oz. per 1,000 sq. ft.	Broadcast just before planting and immediately incorporate into the soil (See Soil Incorporation Note.)
	Mole Crickets	2 lbs. per acre or ¾ oz. per 1,000 sq. ft.	One to two days before planting, broadcast and immediately incorporate into the soil.
	Wireworms	6-8 lbs. per acre or 21/4 - 3 oz. per 1,000 sq. ft.	Broadcast just before planting and immediately incorporate into the top 4-8 inches of soil.
	Aphids, Serpentine Leafminers	1/2 lb. per acre or 1/5 oz. per 1,000 sq. ft.	Apply as insects appear. Repeat application after 7 days if necessary. Do not make more than 5 applications per season. Do not apply within 5 days of harvest, or illegal residues may occur.
		•	Note: Diazinon will not control organophosphate- resistant leafminers.
Potatoes	Cutworms (Surface & Sub- terranean)	4-8 lbs. per acre or 1½-3 oz. per 1,000 sq. ft.	Broadcast just before planting and immediately incorporate into the soil. (See Soil Incorporation Note.)
	Southern Potato Wireworms (Southeastern U.S.)	4-8 lbs. per acre or 1½ - 3 oz. per 1,000 sq. ft.	For potatoes grown on mineral soils in the Southeast, apply prior to planting and immediately incorporate into the top 3-6 inches of soil depending on location of wireworms.
	Aphids, Flea Beetles, Colorado Potato Beetles, Dipterous Leaf-	1/2 - 3/4 lb. per acre or 1/5 - 3/10 oz. per 1,000 sq. ft.	Apply as insects occur. Repeat application, as necessary, up to 5 times, with a minimum of 7 days between applications. Do not apply within 35 days of harvest or illegal residues may occur.
	miners		Note: Diazinon will not control organophosphate- resistant leafminers.
Note: Do not use on com	mercially-grown potatoes wh	ich will be hand-harvested.	

4.1 - **4.**1 - 1

Crop	Pest	Rate	Timing/Special Directions
Radishes	Cutworms	4-8 lbs. per scre or 1½ - 3 ozs. per 1,000 sq. ft.	Broadcast just before planting and immediately incor- porate into the soil. (See Soil Incorporation Note.)
	Mole Crickets	2 lbs. per acre or ¾ oz. per 1,000 sq. ft.	One to two days before planting, broadcast and immediately incorporate into the soil
	Wireworms	6-8 lbs. per acre or 2½ - 3 oz. per 1,000 sq. ft.	Broadcast just before planting and immediately incorporate into the top 4-8 inches of soil.
	Aphids, Dipterous Leaf- miners	1/2 - 1 lb. per acre or 1/5 - 2/5 oz. per 1,000 sq. ft.	Apply as insects occur. Repeat application as necessary, up to 3 times with a minimum of 7 days between applications.
			Do not apply within 14 days of harvest or illegal residues may occur.
			Note: Diazinon will not control organophosphate- resistant leafminers.
Spinach	Aphids, Dipterous Leaf- miners	1/2 - 1 lb. per acre or 1/5 - 2/5 - oz. per 1,000 sq. ft.	Apply as insects occur. Repeat application, as necessary, up to 5 times, with a minimum of 7 days between applications.
	1		Do not apply within 14 days of harvest.
			Note: Diazinon will not control organophosphate- resistant leafminers.
Squash, Summer	Cutworms	4-8 lbs. per acre or 1½ - 3 oz. per 1,000 sq. ft.	Broadcast just before planting and immediately incorporate into the soil. (See Soil Incorporation Note.)
	Wireworms	6-8 lbs. per acre or 2% - 3 oz. per 1,000 sq. ft.	Broadcast just before planting and immediately incorporate into the top 4-8 inches of soil.
	Aphids, Leafminers, Thrips Striped Cucum- ber Beetles.	1/4 - 11/4 lbs. per acre or 1/5 - 3/5 oz. per 1,000 sq. ft.	Apply as insects occur. Repeat application, as necessary, every 7 days. Do not make more than 5 applications per season. Do not apply within 7 days of harvest or illegal residues may occur.
	Melonworms, Leafhoppers, Spider Mites	•	Note: Diazinon will not control organophosphate- resistant leafminers.
Squash, Winter	Cutworms	4-8 lbs. per acre or 1½ - 3 oz. per 1,000 sq. ft.	Broadcast just before planting and immediately incorporate into the soil. (See Soil Incorporation Note.)
	Wireworms	6-8 lbs. per acre or 2¼ - 3 oz. per 1,000 sq. ft.	Broadcast just before planting and immediately incorporate into the top 4-8 inches of soil.
	Aphids, Leafminers, Thrips, Striped Cucum- ber Beetles.	1/4 - 1 lb. per acre or 1/5 - 3/5 oz. per 1,000 sq. fl.	Apply as insects occur. Repeat application, as necessary, every 7 days. Do not make more than 5 applications per season. Do not apply within 3 days of harvest or illegal residues may occur.
	Melonworms, Leathoppers, Spider Mites	•	Note: Diazinon will not control organophosphate- resistant leafminers.



Стор	Pest	Rate	Timing/Special Directions	
Sweet Corn	Cutworms	4-8 lbs. per acre or 1½ - 3 oz. per 1,000 sq. ft.	Broadcast just before planting and immediately incorporate into the soil. (See Soil Incorporation Note.)	
	Seed Corn Maggots	4-8 lbs. per acre or 1½ - 3 oz. per 1,000 sq. ft.	Broadcast just before planting and immediately incorporate into the top 2 inches of soil.	
i	Wireworms	6-8 lbs. per acre or 21/4 - 3 oz. per 1,000 sq. ft.	Broadcast just before planting and immediately incorporate into the top 4-8 inches of soil.	
1	Com Earworms	2-2½ lbs. per acre or ½ - 1 oz. per 1,000 sq. ft.	Apply when silks first appear. Repeat application every 7 days up to a maximum of 5 applications, if necessary.	
	Corn Leaf Aphids	1-2 lbs. per acre or 2/5 - 3/4 oz. per 1,000 sq. ft.	Apply in sufficient water to provide complete coverage to the upper portions of the plants. Repeat in 7 days if necessary. Do not make more than 5 applications per season.	
	Grasshoppers, Spider Mites, Fleabecties	1 lb. per acre or 2/5 oz. per 1,000 sq. ft.	Apply as insects occur. Repeat as necessary, but do not make more than 5 applications per season.	
	Sap Beetles	2-2½ ibs. per acre or ¾ - 1 oz. per 1,000 sq. ft.	Consult local agricultural authorities for proper timing of application. Repeat application in 7 days, if necessary. Do not make more than 5 applications per season.	
Notes: (1) To protect bees, and grazing or cutting for fo	, do not apply foliarly to co orage. (3) Corn may be pic	rn during the pollen shed period. ( ked 7 days after the last applicatio	(2) Allow a minimum of 7 days between the last application in.	
Sweet Potatoes	Wireworms	6-8 lbs. per acre or 21/4 3 oz. per 1,000 sq. ft.	Broadcast just before planting and immediately incorporate into the top 4-8 inches of soil.	
Swiss Chard	Cutworms	4-8 lbs. per acre or 1½ - 3 oz. per 1,000 sq. ft.	Broadcast just before planting and immediately incorporate into the soil. (See Soil Incorporation Note.)	
	Wireworms	6-8 lbs. per acre or 2¼ - 3 oz. per 1,000 sq. ft.	Broadcast just before planting and immediately incorporate into the top 4-8 inches of soil.	
	Aphids, Corn Earworms, Imported Cab- bageworms, Diamondback Moths, Harlequin Cab- bagebugs	1/2 - 1 lb. per acre or 1/5 - 2/5 oz. per 1,000 sq. ft.	Apply as insects occur. Repeat application, as necessary, up to 5 times, with a minimum of 7 days between applications.  Do not apply within 14 days of harvest or illegal residue may occur.	
Tomatoes	Cutworms	4-8 ibs. per acre or 1½ - 3 oz. per 1,000 sq. ft.	Broadcast just before planting and immediately incorporate into the soil. (See Soil Incorporation Note.)	
	Mole Crickets	2 lbs. per acre or ¾ oz. per 1,000 sq. ft.	One to two days before planting, broadcast and immediately incorporate into the soil.	
	Wireworms	6-8 lbs. per acre or 2¼ - 3 oz. per 1,000 sq. ft.	Broadcast just before planting and immediately incorporate into the top 4-8 inches of soil.	
	Aphids, Dipterous Leaf- miners	1/4 lb. per acre or 1/5 oz. per 1,000 sq. ft.	Apply as insects appear. Repeat application after 7 days, if necessary. Do not make more than 5 applications per season. Do not apply within one day of harvest of illegal residues may occur.	
	Banded Cucumber Beetles, Fall Armyworms, Beet Armyworms	3/4 • 1 lb. per acre or 3/10 • 3/5 oz. per 1,000 sq. ft.	Note: Diazinon will not control organophosphate- resistant leafminers.	
	Vinegar Flies (Drosophila spp.)	1/2 - 1/2 lbs. per acre or 1/5 - 3/5 oz. per 1,000 sq. ft.		

Сгор	Pest	Rate	Timing/Special Directions
Turnips (Roots and Tops)	Cutworms	4-8 lbs. per acre or 1½ - 3 oz. per 1,000 sq. ft.	Broadcast just before planting and immediately incorporate into the soil. (See Soil Incorporation Note.)
	Mole Crickets	2 lbs. per acre or % oz. per 1,000 sq. ft.	One to two days before planting, broadcast and immediately incorporate into the soil.
	Wireworms	6-8 lbs. per acre or 2¼ - 3 oz. per 1,000 sq. ft.	Broadcast just before planting and immediately incorporate into the top 4-8 inches of soil.
	Aphids, Flea Beetles, Dipterous Leafminers	1/2 - 1 lb. per acre or 1/5 - 2/5 oz. per 1,000 sq. ft.	Apply as insects occur. Repeat application, as necessary, up to 5 times, with a minimum of 7 days between applications.
}			Do not apply within 14 days of harvest or illegal residues may occur.
			Note: Diazinon will not control organophosphate- resistant leafminers.

### Mushroom Houses

# Mushroom flies (Phorids and Sciarids)

Mix 4-5 lbs. of Prentox Diazinon 50W in 50 gallons of water and spray on outside and inside walls, floors and sideboards of mushroom houses after compost has been pasteurized by heating. Also spray over the plastic covering the beds and trays after spawning. Note: Do not spray the compost. To avoid illegal residues, do not apply more than 3 applications to mushroom houses per crop.

# Seed Treatment - Planter Box Treatment

In the planter box, mix with seed as a dry mixture. Stir slightly using a mixing stick. DO NOT MIX WITH BARE HANDS. Treat only those seeds needed for immediate use, minimizing the interval between treatment and planting. Do not store excess treated seed beyond planting time. Exposed treated seeds may be hazardous to birds and other wildlife. Dispose of excess treated seed by burial away from bodies of water.

Notes: (1) If seed has not been treated with a fungicide, use an EPA-registered fungicide in combination with Prentox Diazinon 50W at rates indicated on the fungicide package. Failure to use a fungicide may result in injury to the seed. (2) If the seed treatment increases the friction between seeds sufficiently to reduce the rate of delivery through the planter, 1/2 oz. of graphite per bushel seed should be added as a drill lubricant. Adjust the planter to give the required rate of seed delivery with the treated seed. (3) Treated seed must not be used for or mixed with food or animal feed or processed for oil.

# Corn

Seedcorn Beetle: Mix 3 0z. per bushel of seed.

Corn. Succulent Peas, and Succulent Beans Seedcorn Maggot: Mix 1/2 oz. per bushel of seed.


Field Crops REI — 24 hours.

Apply soil and foliar applications of Prentox Diazinon 50W in sufficient water to ensure thorough coverage for foliar applications. Observe stated time intervals between applications and total number of applications that can be made per season.

# Pre-Harvest Intervals (PHI\*) For Foliar Applications

Crop		<i>PHI</i> *
Hops		14
Sugar Beets	•	14

PHI\* = Pre-Harvest Interval or the number of days to wait between the last application and harvest.



. 00 7 05

Prentox Diazinon 50W Insecticide EPA Registration No. 655-456

Crop	Pest	Rate	Timing/Special Directions
Hops	Aphids Spider Mites	2 lbs. per acre	Apply as pests occur. Repeat applications, if necessary, in 14 days. Do not make more than 4 applications per season or apply within 14 days of harvest or illegal residues may occur.
Sugar Beets	Wireworms	6-8 lbs. per acre	Broadcast just before planting and immediately incor- porate into the top 4-6 inches of soil. Do not apply more than 8 lbs. of this product to the soil, per season.
	Beet Leaf- hoppers, Dipterous Leafminers, Aphics	3/4 - 1 lb. per acre	Apply as insects occur. Repeat application, as necessary up to 5 times per season with a minimum of 7 days between applications.  Do not apply within 14 days of harvest.  Note: Diazinon will not control organophosphate-resistant leafminers.
	Grasshoppers	1 lb. per acre	Apply as insects occur. Repeat application, as necessary, up to 5 times per season with a minimum of 7 days between applications.  Do not apply within 14 days of harvest.

Note: Sugar Beet tops may be fed to beef and dairy animals.

### Grassland Insects

Ditch Banks, Roadsides, Wasteland, Noncrop Areas, Barrier Strips

Grasshoppers: Apply % - 1 lb. per acre in sufficient water or oil to obtain thorough coverage when insects first appear, preferably in the nymphal stage.

Do not graze or use treated grass for food or feed.

#### Livestock Insects

Sheep "Ticks" (Keds). Lice

High gallonage, high pressure spray: Mix 1/2 lb. in 100 gals. of water, and apply at the rate of 1 gal. per animal.

Low gallonage, low pressure spray: Mix 1 lb. in 100 gals. of water. Apply at the rate of 1 qt. per animal.

Sprinkler Can: Mix 1 oz. in 6 gals. of water. Crowd sheep into a small pen and sprinkle 1 qt. of this mixture over the head, neck, top, and side of each sheep. Stir or agitate mixture frequently.

Note: Do not slaughter sheep within 14 days after treatment. Repeat applications as necessary.

# Fly Control in Livestock Structures

Fly control in barns and animal sleeping quarters (except dairy barns, milk rooms, and poultry houses.)

Residual Sprays: Remove animals from buildings or corrals prior to treatment and keep animals out for at least 4 hours. Mix 2 lbs. of Prentox Diazinon 50W in 25 gals. of water and apply as an overall spray to ceilings and walls of livestock sheds, calf barns, hog barns, loafing sheds, and other farm buildings except poultry houses, dairy barns, and milk rooms. Areas where flies congregate, such as garbage dumps and cyrrals, should be sprayed thoroughly. Longer residual control may be obtained by increasing the rate to 4 lbs. in 25 gals. of water. Applications should be made to point of runoff. One gal. of the above spray should cover from 350-750 sq. ft. of area, depending on the surface treated. Repeat applications as fly populations warrant.

Bait Sprays: Mix the appropriate amount of Prentox Diazinon 50W with 1 lb. of sugar (or 2 cups of syrup or molasses) for the desired application.

For knapsack or similar type sprayer, mix ½ lb. with the sugar in 2½ gals, of water and spot treat areas frequented by flies including cracks, crevices, doorways, around windows, or other areas where flies congregate. Repeat applications as fly populations warrant.

Do not contaminate milk, feed, drinking water, or apply to animals or poultry. Do not use in edible product areas of food processing plants or other areas where food is commercially prepared or processed. Do not use in dwellings.

# Insect Control on Ornamentals

REI -- 12 hours.

To control certain insects on ornamentals, such as Arborvitae, Azalea, Birch, Boxwood, Camellia, Carnation, Chrysartheinam, Douglas Fir, Elia, Gladioli, Hawthorn, Holly, Juniper, Lilac, Locust, Maple, Oak, Pine, Ornamental Plum, Poplar, Rhododendron, Rose, Spinyer, and Willow, apply the recommended rates indicated below. Try to spray underside of leaves and penetrate dense foliage. Repeat as necessary.

Insects	Amount of Prentox Diazinon 50W To Use	
	Rate per 3 gals. Water	Rate per 100 gals. Water
Aphids, Bagworms, Carnation Bud Mites, Carnation Shoot Mites, Clover Mites, Cyclamen Mites, Dipterous Leafminers, European Pine Shoot Moths, European Red Mites, Flea Beetles, Holly Bud Moths, Leafhoppers, Obscure Root Weevils, Omnivorous Leaftiers, Privet Mites, Scale crawlers (Cottonycushion, Lecanium, Pine Needle, San Jose, Soft), Thrips, Two-Spotted Spider Mites, Juniper Webworms, Whiteslies	½ oz.	1 lb.
Apple-and-Thorn Skeletonizers, Cotoneaster Webworms, Fall Webworms, Hemlock Chermes, Oak Loopers, Obliquebanded Leafrollers, Pear Slugs, Tent Caterpillars	1½ oz.	3 lbs.

NOTE: Do not use on Ferns, Poinsettia, Hibiscus, Papaya, Pilea, and Gardenia, since injury to the plants may occur.

Mimosa Webworms; Mix ½ oz. in 3 gals. of water (or 1 lb. in 100 gals. of water) and apply as a thorough foliar spray when adults first appear. Make a second and third application at 4-5 week intervals.

# Lawn Pest Control (Excluding Sod Farms and Golf Courses)

Precautions: Birds, especially waterfowl, feeding or drinking on treated areas may be killed. Apply this product only as specified on this label. Because of the migratory habits of certain waterfowl, do not apply in Nassau County, New York between November 1 and May 20. Do not exceed maximum permitted label rates, since rates above those recommended significantly increase potential hazards to birds, especially waterfowl. Avoid overlapping sprays. If waterfowl, (i.e. ducks or geese), can be expected to enter treated area after treatment (except spot treatments), water lawn with at least ½ inch of water immediately after application, however, stop irrigation before puddling occurs.

To control pests listed below, apply specified rates.

Pests	Rate/1,000 sq. 1 Prentox Diazinon 50W	t. Water	Remarks
Lawn Chinch Bugs	2 - 3 ozs.	3 gais.	Use higher rate for longer residual control and in turfgrass of dense growth, such as St. Augustine.
Ants, Armyworms, Bermudagrass Mites, Clover Mites, Springtails (Collembola), Crickets, Cutworms, Digger Wasps, Earwigs, Frit Flies, Lawn Billbugs, Leafhoppers, Sod Webworms (Lawn Moths), Sowbugs (Pillbugs), Brown Dog Ticks, Chiggers, Fleas	3 022.	3 gals.	Spot spray ant hills and wasp ground nest openings. For digger wasps, apply product at dusk when wasps are not active.  For frit flies, before treatment mow grass and water well, but delay application until grass is dry.  Do not apply to animals.  For brown dog ticks, spray grass and under shrubbery.
Hyperodes Weevils	3 ozs.	3 gals.	Treat problem areas in mid-April and again in mid-May.
Millipedes	3 ozs.	3 gals.	
Rhodesgrass Scales	3 oza,	3 gals.	Apply when crawlers first emerge.
White Grubs (Japanese Beetle Larvae, European Chafer, Southern Chafer)	3 oza.	3 gals.	Apply any time between late July and early October.
Ants, Boxelder Bugs, Brown Dog Ticks, Chiggers, Clover Mites, Cockroaches, Crickets, Earwigs, Fleas, Flies, Millipedes, Sowbugs (Pillbugs), Spiders, Springtails (Collembola)	3 ozs.	3 gals.	Spray window and door screens, sills, foundations, porch and patio walls, entranceways, walks, garbage cans, tree trunks, and into cracks and other places where insects can hide.  To prevent these pests from entering the house, spray a 5-foot band of ground around the house to a height of 2 to 3 ft. Repeat application as necessary.  NOTE: Do not apply to animals. Do not apply to plants (except tree trunks as no ed at ove) at this nuisance pest rate.

Pests	Rate/1,000 sq.	ft.	Remarks
	Prentox Diszinon 50W	Water	
Fire Ants	2 teaspoons	None	Evenly apply this product in its dry, undiluted state over each fire ant mound.
	l oz.	5 gals.	Apply 1 gal, of solution to each mound by sprinkling the mound and the immediate surrounding area until wet.  Apply gently to avoid distributing ants.
			NOTE: For best results, apply in cool weather (60-80°F) or in early morning or late afternoon when the ants are most active. Treat new mounds as they appear.

# STORAGE AND DISPOSAL

Do not contaminate water, food, or feed by storage or disposal. Open dumping is prohibited.

Storage For Water Soluble Packaging: Store in a cool, dry place. Do not store this product under wet conditions. Handle outer packaging carefully to avoid breakage of inner soluble pouches.

Pesticide: Pesticide wastes are toxic. Improper disposal of excess pesticide, spray mixture, or rinsate is a violation of Federal law. If pesticide, spray mixture or rinsate cannot be disposed of by use according to label instructions, contact your State Hazardous Waste representative at the nearest EPA Regional Office for guidance.

Container: Completely empty bag into application equipment. Then dispose of empty bag in a sanitary landfill or by incineration, or, if allowed by state and local authorities, by burning. Stay out of smoke.

For Water Soluble Packaging: Dispose of empty outer container in a sanitary landfill or by incineration, or, if allowed by state and local authorities, by burning. Stay out of smoke from burning container.

For minor spills, leaks, etc., follow all precautions indicated on this label and clean up immediately. Take special care to avoid contamination of equipment and facilities during cleanup and disposal of wastes.

# PRECAUTIONARY STATEMENTS HAZARDS TO HUMANS AND DOMESTIC ANIMALS CAUTION

Harmful if swallowed, inhaled, or absorbed through skin. Do not breathe dust or spray mist. Avoid contact with skin, eyes, and clothing. Avoid contamination of food and feed. Food utensils such as teaspoons must not be used for food purposes after use in measuring pesticides. Keep out of reach of domestic animals. Do not use on humans or pets. Do not contaminate ornamental fish ponds. Be sure to read and follow "Work Safety Rules" appearing in this booklet.

# Statement of Practical Treatment

This product is an organophosphate.

)

If swallowed: Call a physician or Poison Control Center immediately. Drink 1 or 2 glasses of water and induce vomiting by touching back of throat with finger. Repeat until vomit fluid is clear. Do not induce vomiting or give anything by mouth if person is unconscious or convulsing.

If inhaled: Remove victim to fresh air. Apply artificial respiration if indicated. Get medical attention.

If on skin: Remove contaminated clothing and wash affected areas thoroughly with soap and water. Get medical attention.

If in eyes: Flush eyes with plenty of water. Call a physician if irritation develops or persists.

Note to Physician: If symptoms of cholinesterase inhibition are present, atropine sulfate by injection is antidotal. 2-PAM is also antidotal and may be administered, but only in conjunction with atropine.

# Personal Protective Equipment

Applicators and other handlers must wear:

- Long-sleeved shirt and long pants
- Shoes plus socks
  - Waterproof gloves

Follow manufacturer's instructions for cleaning/maintaining PPE. If no such instructions for washables, use detergent and hot water. Keep and wash PPE separately from other laundry.

. . . . . . . . .

25 7 25

Prentox Diazinon 50W Insecticide EPA Registration No. 655-456

# Engineering Control Statements

When handlers use closed systems, enclosed cabs, or aircraft in a manner that meets the requirements listed in the Worker Protection Standard (WPS) for agricultural pesticides [40 CFR 170.240(d) (4-6)], the handler PPE requirements may be reduced or modified as specified in the WPS.

### User Safety Recommendations

# Users should:

- Wash hands before eating, drinking, chewing gum, using tobacco or using the toilet.
- Remove clothing immediately if pesticide gets inside. Then wash thoroughly and put on clean clothing.

# Environmental Hazards

This product is highly toxic to birds, fish, and other wildlife. Birds, especially waterfowl, feeding or drinking on treated areas may be killed. Because of the migratory habits of Atlantic Coast waterfowl, do not apply this product to lawns in Nassau County, New York, between November 1 and May 20. Do not exceed maximum permitted label rates. Rates above those recommended significantly increase potential hazards to birds and waterfowl. Avoid overlapping of sprays. On lawn, if waterfowl, (ducks or geese) can be expected in the treated area after treatment (except spot treatment), apply a minimum of ½ inch of water immediately after applying this product. Stop irrigation before puddling occurs. Keep out of lakes, streams, ponds, tidal marshes, and estuaries. Do not apply directly to water, to areas where surface water is present, or to intertidal areas below the mean high water mark. Drift and runoff may be hazardous to aquatic organisms in neighboring areas. Shrimp and crab may be killed at application rates recommended on this label. Do not apply where fish, shrimp, crab, and other aquatic life are important resources. Do not contaminate water by cleaning of equipment or disposal of equipment wash waters.

This pesticide is highly toxic to bees exposed to direct treatment or to residues on blooming crops or weeds. Do not apply this pesticide or allow it to drift to blooming crops or weeds if bees are visiting the treatment area.