# HOW TO USE PURINA POULTRY INSECTICIDE

#### AS A ROOST PAINT

To help control lice and Miles. Brush Poultry Insecticide on top of cleaned perches or roost poles before birds go to roost. Apply 1 pint per 150 feet. Fumes rise and kill lice and mites in feathers. If necessary, repeat in 8 to 10 days to kill lice that may hatch later.

#### FOR CAGED LAYERS

To help control Lice and Mites—Apply Poultry Insecticide with a paint roller or brush on the underside of floor wires of cages. Allow 3 to 5 days for the treatment to be fully effective. Repeat in 30 days if birds become reinfested.

CAUTION: Collect eggs before treatment to prevent possible contamination. Do not apply Poultry Insecticide to the wires of egg collection racks.

### AS A SPRAY FOR CHICKEN HOUSES

To help control Lice, Mites, Bedbugs, and Fleas—Mix 1 quart of Poultry Insecticide with 3 quarts of water. Spray walls, centings, roosts, nest boxes and dropping boards; apply 1 gallon of spray per 500 square feet. Provide clean nesting material after spraying.

#### FOR DIRECT APPLICATION ON BIRDS

To help control lice and Mites—As a spray: Mix 1 pint of Poultry Insecticide with enough water to make 1 gallon of spray solution. Spray birds at the rate of 1 gallon of mixed solution to 100-150 birds depending on size. Treat again when necessary.

To help control Northern Fowl Mites, Chicken Body Lice, and Shaft Lice—For tail dipping: Mix ½ pint of Poultry Insecticide with enough water to make 1 gallon of dipping solution. Hold bird by wings; dip 3 or 4 inches of tail with enough force to open the feathers; thoroughly wet the vent and surrounding areas. Treat again in seven to ten days as needed.

CAUTION: Vapor harmful. Harmful or fatal if swallowed. If swallowed, induce vomiting. Call physician immediately. Atropine and 2-PAM are antidotal.

CAUTION: Avoid contact with skin, eyes and clothing. Avoid breathing spray mist. Always use freshly mixed solutions. Wash thoroughly with soap and water after using. Avoid contamination of feed and foodstuffs. If product has been stored under cold conditions, shake before using.

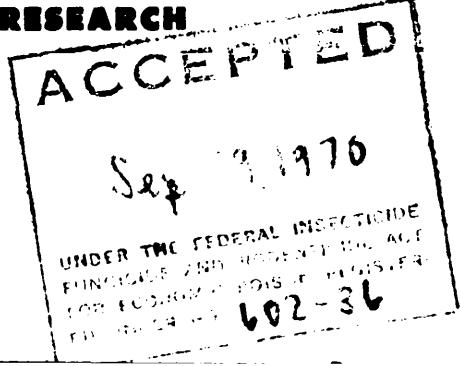
This product is toxic to fish. Keep out of any body of water. Do not reuse empty container. Destroy it by perforating or crushing. Bury or discard in safe place.

D-7263

705 B

Printed in U.S.A.







Active Ingredients
\*Malathion . .

Xylene . . .

Petroleum Oil
Inert Ingredients

\*O,O-dimethyl dit

RALSTO

# A POULTRY INSECTICIDE

#### ROOST PAINT

oultry Insecticide on top of cleaned perches or 1 pint per 150 feet. Fumes rise and kill lice and 8 to 10 days to kill lice that may hatch later.

#### AGED LAYERS

ultry Insecticide with a paint roller or brush on w 3 to 5 days for the treatment to be fully effeceinfested.

o prevent possible contamination. Do not apply dlection racks.

#### OR CHICKEN HOUSES

Flegs—Mix 1 quart of Poultry Insecticide with roosts, nest boxes and dropping boards; apply Provide clean nesting material after spraying.

#### PLICATION ON BIRDS

: Mix 1 pint of Poultry Insecticide with enough n. Spray birds at the rate of 1 gallon of mixed ze. Treat again when necessary.

n Body Lice, and Shaft Lice—For tail dipping: Mix gh water to make 1 gallon of dipping solution. of tail with enough force to open the feathers; areas. Treat again in seven to ten days as needed.

ital if swallowed. If swallowed, induce vomiting. d 2-PAM are antidotal.


es and clothing. Avoid breathing spray mist. sh thoroughly with soap and water after using. stuffs. If product has been stored under cold


any body of water. Do not reuse empty container, ary or discard in safe place.

63

Printed in U.S.A.


## RY PURINA RESEARCH





# POULTRY INSECTICIBE (ROOST PAINT)

U.S.D.A. REG. NO. 602-36



# Helps in Controlling Lice—Mites—Bedbugs—Fleas

Active Ingredients:

 \*Malathion
 4.00% ( .28 lbs/gal)

 Xylene
 25.00% (1.77 lbs/gal)

 Petroleum Oil
 65.75% (4.66 lbs/gal)

 Inert Ingredients
 5.25%

\*O,O-dimethyl dithiophosphate of diethyl mercaptosuccinate

CAUTION: KEEP OUT OF REACH OF CHILDREN SEE BACK PANEL FOR ADDITIONAL CAUTIONS

MANUFACTURED BY

RALSTON PURINA COMPANY
GENERAL OFFICES - CHECKERBOARD SQUARE - ST. LOUIS, MO. 63199