



#### UNITED STATES ENVIRONMENTAL PROTECTION AGENCY WASHINGTON, D.C. 20460

OFFICE OF PREVENTION, PESTICIDES AND TOXIC SUBSTANCES

January 26, 2010

Ms. Janelle Restum The Scotts Company 14111 Scottslawn Road Marysville, OH 43014

Subject:

Notification Revised Storage and Disposal Statements per PRN 98-10 and 2007-4

Rescinding Our Letter Dated November 6, 2009

Turf BuilderPlus 2® EPA Reg. No. 538-282

Your Application Dated September 24, 2009

Dear Ms. Janelle Restum:

The Agency is in receipt of your Application for Pesticide Notification under Pesticide Registration Notice (PRN) 98-10 and 2007-4 dated October 12, 2009 for the above mentioned product. The Registration Division (RD) has conducted a review of this request for its applicability under PRN 98-10 and 2007-4 and finds that the action requested falls within the scope of PRN 98-10 and 2007-4. The label submitted with the application has been stamped "Notification" and will be placed in our records.

If you have any questions, please call me directly at 703-305-6249.

Sincerely,

Linda Arrington

Notifications & Minor Formulations Team Leader

Registration Division (7505P)

Office of Pesticide Programs



## UNITED STATES ENVIRONMENTAL PROTECTION AGENCY WASHINGTON, D.C. 20460

OFFICE OF PREVENTION, PESTICIDES AND TOXIC SUBSTANCES

November 6, 2009

Ms. Janelle Restum The Scotts Company 14111 Scottslawn Road Marysville, OH 43014

Subject:

Notification of General Label Revisions per PRN 98-10; Storage and Disposal

Statements per 2007-4; and changes per EPA's September 24, 2008 Letter

Turf BuilderPlus 2® EPA Reg. No. 538-282

Your Application Dated September 24, 2009

Dear Ms. Restum:

The Agency is in receipt of your Application for Pesticide Notification under Pesticide Registration Notice (PRN) 98-10 and 2007-4 dated October 15, 2009 for the above mentioned product. The Registration Division (RD) has conducted a review of this request for its applicability under PRN 98-10 and 2007-4 and finds that the action requested does not clearly fall within the scope of PRN 98-10 and 2007-4 and will require additional administrative review of the related files. A summary of our findings include:

1. The revisions requested have been reviewed by Joanne Miller, PM 23 and cannot be added by notification but rather as an amendment.

Therefore, the RD has determined that this action is denied and will be further processed as an amendment and our records have been updated accordingly. The label submitted with the application is considered proposed drafts and has been forwarded to Joanne Miller, PM 23 for further processing.

If you have any questions, please call me directly at 703-305-6249.

Sincerely,

Linda Arrington
Notifications & Minor Formulations Team Leader
Registration Division (7505P)

Office of Pesticide Programs

Please read instructions on reverse before completing form. Form Approved. OMB No. 2070-0060. Approval expires 05-31-98								
United States  Environmental Protection Agency Washington, DC 20460			;y		Registra Amendr Other		OPP Identifier Number 538282LBL20090924	
		Application	for Pe				<u>-</u>	
1. Company/Product Number 538-282				2. EPA Produ Joanne	ict Manage e Miller	er 	3. Pr	oposed Classification
4. Company/Product (Name Turf Builder Plus 2®	3)			РМ# РМ-23	3		L	None Restricted
5. Name and Address of Appl	•	de)				In accordance w tical in composit		Section 3(c)(3)(b)(l), my
THE SCOTTS COMPAN		•	ï	product is siin	nai oi iden	ilicai ili composii	ion and lac	Jenny to.
14111 Scottslawn Road Marysville, Ohio				EPA Reg. No.				
43041			- 1	Product Name		<del></del>		
				Product Name	, <u> </u>		· _ ·	
Check if this	s is a new address		Sect	ion II				
	<del>/************************************</del>		3600		.,			
Amendment - Explain bel	iow.			Final prin	nted labels	in respons	THE!	TIONx-xx-xx
Resubmission in respons	e to Agency letter date	ed XX-XX-XX		"Me Too	" Application	on I	AN 2 B	2010
Notification - Explain belo	ow.			Other - E	xplain belo		MIN Z D	2010
Explanation: Use additional page	age(s) if necessary. (f	For section I and S	Section I	1.)				
LABEL NOTIFICATION:		inges per PR l	Notices	2007-4 and	98-10 a	s well as the		ng modified to Imped Label dated
	·		Sect	ion III				
1. Material This Product Will E	3e Packaged In:	•						
Child-Resistant Packaging	Unit Packaging		Water	Soluble Packag	ging		of Containe	er
Yes*	∐ Yes			Yes			Metal	
<b>⊠</b> 140	If "Yes"	No. per	If "Yes	∐ No	No. per .	— =	Plastic Blass	
*Certification must	Unit Packaging wgt.		Packa	age wgt. Container Paper				
be submitted				1	•			cify) Plastic Bag
3. Location of Net Contents In	formation	4. Size(s) Retai	il Contair	ner		5. Location of I		
∐Label	Container	14.29,	34.30, 4	2.87, 51.44 lbs		⊠On Bag	!:aa aaaa	annuine mandust
6. Manner in Which Label is A	Affixed to Product	Lithograph		On Labeling accompanying product  Other Flexographic (reverse print)				
		Paper glue			ricxograpi	no (roverse prim	<i>/</i>	
Stenciled		_						
Section IV								
1. Contact Point (Complete items directly below for identification of individual to be contacted, if necessary, to process this application.)								
Name Title				i	•	No. (Include Area Code)		
Janelle Restum Dir		Dire	ctor – Produ	ict Safety	у	(	937) 578-5029	
Certification  I certify that the statements I have made on this form and all attachments thereto are true, accurate and complete. I acknowledge that any knowingly false or misleading statement may be punishable by fine or imprisonment or both under applicable law.  6. Date Application Received  (Stamped)								
2. Signature The Scotts C	ompany	3. Т	itle					
BY: Ganell Re	• •			Director -	- Produc	t Safety		
4. Typed Name: 5. Date: Janelle Restum		Date:	24-SEP-2	009			]	



## The Scotts Company LLC

and Subsidiaries

September 24, 2009

Joanne Miller (PM-23)
Document Processing Desk (NOTIF)
Office of Pesticide Programs (7505P)
Environmental Protection Agency
Room S-4900, One Potomac Yard
2777 S. Crystal Drive
Arlington, VA 22202

Subject:

Notification of General Label Revisions per PR Notices 98-10 and 2007-4 also incorporating changes per EPA stamped label dated SEP 24, 2008

EPA Reg. No. 538-282 – Turf Builder Plus 2®

OPP Form 538282LBL20090924

Dear Ms. Miller:


The Scotts Company is submitting a label notification for EPA Reg. No. 538-282 (Turf Builder Plus 2®).

In support of this action, please find enclosed the following documents:

- Application form (EPA Form No. 8570-1)
- One (1) "highlighted" copy of the master label
- One (1) "clean" copy of the master label

The enclosed master label has been updated as follows:

- Addition, deletion, substitution of revised label language requested by EPA per EPA stamped label dated 09/24/2008
  - o Deletion of marketing claims
    - Pages 1, 2, 3, 8, and 9 of 22
  - Addition of acid equivalent per pound of product
    - Page 4 of 22
  - Addition of example to calculate application rate
    - Page 4 of 22
  - Changes to Directions for Use
    - Pages 10, 11, 12 and 13 of 22
  - o Changes to Precautionary Text
    - Page 16 and 17 of 22



- Addition of the Disposal Statements per PR Notice 2007-4
  - o Page 17 of 22: Addition of "Nonrefillable container."
  - o Page 17 of 22: Addition of "or refill"
- Minor label revisions per PR Notice 98-10.
  - o Page 1 of 22: Addition of product descriptors, "[Fall] Weed & Feed", [Fall] Lawn Fertilizer [with Weed Control]"
  - Page 2 of 22: Addition of packaging related labeling statement, "easy close"
  - o Page 2, 3, 4, 7, 9 of 22: Deletion of marketing claims no longer used on commercial packaging
  - O Page 3 of 22: Modified claim to delete comparison to non-Scotts products, "Every particle of Scotts weed-and-feed contains Scotts patented time-release nitrogen, plus phosphorus, potassium and weed control. (See back for details)."
  - Page 4 of 22: Change "INERT INGREDIENTS" to "OTHER INGREDIENTS"
  - o Page 9 of 22: Deletion of pests
    - Prickly lettuce
    - Punturevine
    - Shadflower (whitlowort)
    - Threeseeded mercury
    - Thymeleaved sandwort
  - O Page 14 of 22: Addition of optional state specific fertilizer text "This package applies 2.86 lbs. of product per 1,000 sq. ft."
  - Page 17 of 22: Addition of "To the extent consistent with applicable law" to the warranty statement
  - o Page 17 of 22: Change to the copyright statement

Due to several inconsistencies and redundancies between the master label and the CLI label (pages 19-22), the CLI label has been deleted. The only text from the CLI label that was incorporated into the body of master label is "Store in a cool, dry place". This text, which was added to the Storage and Disposal text found on page 17 of 22, is included on FPLs currently marketed by Scotts for this registration. No other language from the CLI label is used on a currently marketed FPL.

This notification is consistent with the provisions of PR Notice 98-10 and PR Notice 2007-4 and EPA regulations at 40 CFR § 152.46 and §§ 156.10, 156.140, 156.144, 156.146, and 156.156. No other changes have been made to the labeling or the confidential statement of formula of this product. I understand that it is a violation of 18 U.S.C. Sec. 1001 to willfully make any false statement to EPA. I further understand that if this notification is not consistent with the terms of PR Notice 98-10, PR Notice 2007-4 and 40 CFR §§ 152.46, 156.140, 156.144, 156.146, and 156.156, this product may be in violation of FIFRA and I may be subject to enforcement action and penalties under sections 12 and 14 of FIFRA.

Thank you for your attention to this matter. Please do not hesitate to contact me at 937-578-5029 if you have any questions or require additional information.

Sincerely,

Janelle Restum

Director - Product Safety

Bold, italized text is information for the reader and is not part of the label.

[Bracketed information is optional.] Text separated by / denotes and/or options.

Underlined text is new. Strike through text is being deleted.

#### **MASTER LABEL**

TURF BUILDER PLUS 2® Weed Control EPA Reg. No. 538-282

[FRONT Panel]

Alternate Brand Names:

Turf Builder® With Plus 2® Weed Control

Turf Builder® Winterguard® With Plus 2® Weed Control

**Optional Information:** 

[Fall] Weed & Feed

[Fall] Lawn Fertilizer [with Weed control]

[Coverage]

• Treats X,XXX sq ft (Bag)

• NET WEIGHT XX.X lbs (Bag)

NOTIFICATION

JAN 2 5 2010

• Treats X,XXX sq ft (Shaker Container)

NET WEIGHT X.X lbs (Shaker Container)

XXXXX

• TREATS (and fertilizes) XXXX SQ FT

• (Treats and feeds XXXX sq. ft.) (XX ft. x XXX ft.)

Covers X,XXX SQ FT

XX-X-X

#### [Graphics]

[art] Guaranteed!

[art] Weed

Won't Burn Lawn

[photo]

[photo]

This lawn is starving and has weeds

This lawn was fed with (Product Name)

[photo] Treated

[photo] Untreated

XX	X	X
NITROGEN	PHOSPHORUS	POTASSIUM
Essential for plant growth; makes grass	Stimulates root growth; helps grass	Makes plant strong; better able to resist
green.	multiply.	drought and extreme heat.

#### [APPLICATION]

How and When to Apply

Apply in late spring, summer, or fall. For use on bahia, bermuda, bluegrass, centipede, fescue, ryegrass, or zoysia lawns.

DO NOT USE ON ST. AUGUSTINEGRASS, FLORATAM, DICHONDRA, LIPPIA, CARPETGRASS OR BENTGRASS LAWNS.

Edit Date: 24-SEP-2009 Incorporating changes per EPA stamped label dated 09/24/2008, PR Notice 98-10 and PR Notice 2007-4 Bold, italized text is information for the reader and is not part of the label.

[Bracketed information is optional.] Text separated by / denotes and/or options.

Underlined text is new. Strike through text is being deleted.

#### How Much is Enough?

To determine the square footage of your lawn, walk the length and width of your lawn; one average pace equals about 3 feet. Multiply the length of the lawn by the width of the lawn. This equals the area of your lawn in square feet. NOTE: If your lawn has an irregular shape, measure square areas, then add the figures together to reach your total lawn size.

#### [CLAIMS...optional for front/back]

#### Note to PM: Claims, general

- Scotts No-Quibble Guarantee®
- Patented Particle TM Technology
- The Scotts Difference TM
- The Scotts Advantage®
- Easy-tear, recloseable pour spout
- Easy to Carry Package!
- Easy pour spout!
- Easy open, resealable bag, easy close
- SCOTTS POLICY No Quibble Guarantee SEE BACK FOR DETAILS
- One Easy Step/Application!
- Step<sup>™</sup> 2 of 4 Easy Steps to a Better Lawn
- Scotts Best Annual Program
- For best results, apply (as part of) a Scotts Annual Lawn Care Program<sup>TM</sup>
- For best results, apply to a wet lawn
- Backed by Scotts No-Quibble Guarantee®
- The Scotts Advantage® Available only at authorized Scotts® Lawn Pro® dealers
- Won't Burn\*\*, Can't Fail Guarantee
   \*\* When used according to manufacturer's directions
- For best results apply a Scotts annual program (see back panel for details)
- For best results, apply as a (the Scotts®) Turf Builder® Annual Program
- Exclusive Particle Technology [art]
- Sticks to weed leaves for better control
- For best results, apply a Turf Builder® product four times a year (see back for details).
- Available only at authorized Scotts® Lawn Pro® dealers
- Green meadow fragrance/scent (for use only with CSFs J, K, and L which contain the Green Meadows fragrance)
- [A] Fall feeding creates the best lawns!
- Apply in fall [for stronger roots/to build stronger roots] [and a stronger lawn] [next spring/next year/all year long]
- Fall is the best time to feed [and kill weeds ] [and seed]

#### Note to PM: Claims regarding Weed Control Properties

- 2-Way Control
- Patented formula kills weeds that ordinary weed & feeds miss
- Kills dandelions and other major lawn weeds\*
- Clears out dandelions and over/more than 50 (other) broadleaf weeds\*
- Kills dandelions, clover and most other broadleaf lawn weeds\*
- Small, lightweight granules provide complete uniform coverage and are quickly absorbed to help insure control of large and small weeds.
- Controls more than 50 common lawn weeds such as dandelion, clover and chickweed.
- Effective on both large and small weeds\* (see list below).
- Kills dandelions, chickweed, white clover and most other common broadleaf weeds\*.
- Kills most common lawn weeds\*!

Edit Date: 24-SEP-2009 Page 2 of 20

**Bold, italized text is information for the reader and is not part of the label.**[Bracketed information is optional.] Text separated by / denotes and/or options. Underlined text is new. Strike through text is being deleted.

#### Note to PM: Combination Claims

- Scotts' most effective weed and feed
- Weed control plus lawn fertilizer for use on bahia, bermuda, bluegrass, centipede, fescue, ryegrass or zoysia lawns
- All you need for a thicker, greener lawn without dandelions
- Clears out clover and other broadleaf weeds and helps prepare your lawn for winter
- Kills dandelions and more than 50 other broadleaf weeds after they sprout and helps make your lawn its thickest, greenest ever
- Kills dandelions, clover, chickweed and other non-grassy weeds while greening your lawn without rapid, extreme growth
- Every particle of Scotts weed-and-feed contains Scotts patented timed-release nitrogen plus phosphorus, potassium, and weed control. (See back for details).
- What to expect
  - o Dandelions and other weeds will be killed in 3 to 4 weeks and your lawn will be greener in 4 to 6 days
- Thickens lawn to crowd out weeds

#### Note to PM: Claims regarding Fertilizer Properties:

- [art] Builds strong, deep roots
- [art: Water Smart [Formula]] Improves lawn's ability to absorb water & nutrients
- Makes the most of every drop
- "We guarantee thick, green, turf without risk of surge growth."
- Timed-release nitrogen won't burn your lawn or cause surge growth
- Plus fertilizes with a feeding of Turf Builder® for developing thick, green lawns
- Builds thick, green turf from the roots up [without burning your lawn]
- Scotts Best Annual Program For A Picture-Perfect LawnBoost of nutrients to help your lawn survive/prepare for the summer/summer stress/heat, drought & wear and tear!
- Develops longer, deeper roots to help your lawn survive/prepare for the summer/summer stress/heat, drought, and wear and tear!
- Builds thick, green turf without burning
- Feeds lawn, helping turf to fill in where weeds once were
- Strengthens/protects your lawn
- Fast, long lasting greening power
- Won't burn lawns, guaranteed.
- No burning
- No surge growth
- Builds thick, green lawns.
- Quick greening, long lasting.
- Patented, timed-released nitrogen formula builds thick, green lawns from the roots up
- Each lawn fertilizer particle provides safe gradual release that won't burn or cause surge growth when applied as directed
- Delivers nutrients which enhance root growth and provide extended feeding
- All the nutrients your lawn needs in one application/bag/step
- Scotts All-in-One®\*\* particles combine essential nutrients into every particle (for even feeding)
- Total nutrient package helps repair thin and bare spots in your lawn
- Patented timed-release nitrogen formula builds thick, green lawns from the roots up.
- Miracle-Gro® nutrients help develop a thicker, greener lawn
- (Product Name) lawn fertilizer contains extra nitrogen, carefully blended with potassium and phosphorus, to make your lawn greener
- Your lawn will be greener in 4 to 6 days if weather conditions are good (warm soil, some moisture) and application instructions were followed.
- The greening will reach its peak 8 to 10 days after application. The color difference will be more noticeable if your lawn is hungry to begin with.
- (Product Name) works below the soil, too, helping to promote root and rhizome development; this strengthens the

Edit Date: 24-SEP-2009 Page 3 of 20

**Bold, italized text is information for the reader and is not part of the label.**[Bracketed information is optional.] Text separated by / denotes and/or options. Underlined text is new. Strike through text is being deleted.

grass plants and enables them to produce more blades of grass, and it thickens the lawn with the addition of new grass plants.

- Thin areas of turf will fill in over time (about 6 weeks), creating a more uniformly dense lawn.
- Patented timed-release Miracle® Capsules feed your lawn over an extended period of time.
- There's no overfeeding or underfeeding when you follow the fail-proof directions.
- The result is a beautiful, thicker, greener lawn.

\*As listed [Note to PM: Applies to weeds noted under claims]

[Note to PM: End of CLAIMS...optional for front/back]

#### **ACTIVE INGREDIENTS:**

2,4-D <sup>+</sup> *	1.21%
Mecoprop-p <sup>††**</sup>	0.61%
OTHER INGREDIENTS	
Total 100.	00%

<sup>\*0.0121</sup> lbs 2,4-D acid equivalent per pound of product

## KEEP OUT OF REACH OF CHILDREN CAUTION

See back for additional precautionary statements.

XX-X-X

Net Weight XX.XX lb (X.XX kg) ft.

Example application rate: 14.29 lbs (6.48 kg) covers 5,000 sq.

Edit Date: 24-SEP-2009 Page 4 of 20

<sup>\*\*0.0061</sup> lbs MCPP-p acid equivalent per pound of product

Note to PM: EPA Reg. No. 538-282

**Bold, italized text is information for the reader and is not part of the label.**[Bracketed information is optional.] Text separated by / denotes and/or options. Underlined text is new. Strike through text is being deleted.

# [BACK] [Optional Back Panel Statements]

FOR BEST RESULTS, APPLY TO A WET LAWN

#### Scotts & Your Environment >> [art-Scotts]

We care.

Scotts products are designed with care to grow thicker, greener lawns.

#### [Because] Green is good.TM

A healthy lawn cleans the air, produces oxygen and prevents runoff and soil erosion.

#### You can make a difference.

Help keep our water resources clean. Apply this product only to your lawn, and sweep any product that lands in the driveway, sidewalk or street back onto your lawn.

#### Tips for Lawncare Success:

Feed regularly for your best lawn. Regular feedings of Scotts Turf Builder will help build a lawn you and your family can enjoy. Scotts Turf Builder provides the nutrients your lawn needs to look its best and withstand the stresses of weeds, heat, drought and family activity.

Mow your lawn high. Mowing high allows the grass to develop a deep root system & helps your lawn use water more effectively.

Leave the grass clippings on your lawn. This recycles the plant nutrients back into the soil.

Conserve water. Your lawn will begin to wilt when water is needed. As much as possible, take advantage of nature's sprinkler and rely on the rain to water your lawn.

## Plan your feeding schedule. Choose the right product for your lawn.

Any Season. Apply any season if weeds or bugs are not a problem:

[Art: Bag] Scotts Turf Builder Lawn Fertilizer

**Early Spring.** February – April. To prevent crabgrass:

[Art: Bag] Scotts Turf Builder with Halts Crabgrass Preventer

Late Spring. April - June. To kill weeds:

[Art: Bag] Scotts Turf Builder with Plus 2 Weed Control

**Summer.** June – August. To kill bugs:

[Art: Bag] Scotts Turf Builder with SummerGuard

Fall. September - November.

[Art: Bag] Scotts Turf Builder WinterGuard. To kill fall weeds:

[Art: Bag] Scotts Turf Builder WinterGuard with Plus 2 Weed Control

-OR-

Edit Date: 24-SEP-2009 Page 5 of 20

Bold, italized text is information for the reader and is not part of the label.

[Bracketed information is optional.] Text separated by / denotes and/or options.

Underlined text is new. Strike through text is being deleted.

# Use Any of These Products Next to Keep Your Lawn Looking Great All Season! Anytime

[art-Turfbuilder] Use anytime if weeds or insects are not a problem

#### Summer

[art-Turf Builder with Summerguard] Use to kill insects and strengthen your lawn against heat and drought

#### Fall

[art-Turf Builder Winterguard] Use to build stronger, deeper roots for a thicker, greener lawn in spring

#### [Art: Water Smart [Formula]] Well-fed lawns are more efficient at using available water.

Feeding with Scotts [Water Smart [Formula]] helps build a thick lawn with more roots to better absorb water and nutrients. This helps protect your lawn against heat, drought and other stresses.

Optional header: Questions/Information

Get expert advice for your lawn NOW! Want information on what to use and when? Sign up today to get free expert advice specifically for your lawn.

[Art: mouse icon] Visit our website: www.scotts.com [Art: phone icon] Consumer Helpline: 1-8---543-TURF (8873)

-OR-

#### If you have questions

We designed this Program to make having a better lawn as simple and easy as possible. But you may still have some questions about your lawn during the year. If so, you can contact the Scotts Lawn Pro® retailer where you bought this Program. They are ready to answer your questions and provide any help or information that you may need.-OR-You can get the answers by talking directly with one of Scotts lawn counselors. Simply dial this toll-free number 1-800-543-TURF.

SCOTTS...the lawn people



For lawns in the shaded areas, phone 1-800-543-TURF or visit our website at <a href="https://www.scottslawn.com">www.scottslawn.com</a> for the Annual Lawn Care Program for your area.

[Note to PM: the shaded areas that would be referenced are in the southern US. This product is not recommended for use on warm season grasses as noted throughout the label. Consumers in these areas should contact Scotts for information on products in their areas].

[art] Particle with NPK

Edit Date: 24-SEP-2009 Page 6 of 20

**Bold, italized text is information for the reader and is not part of the label.**[Bracketed information is optional.] Text separated by / denotes and/or options. Underlined text is new. Strike through text is being deleted.

#### FOR BEST RESULTS, APPLY THE SCOTTS® TURF BUILDER® Annual Program

- No more guesswork . . . apply the right product at the right time for a thick, green lawn
- Start anytime . . . just check the month below and apply products at 2 month intervals

Turf Builder® With Halts® Crabgrass Preventer	Turf Builder® With Plus 2® Weed Control
<ul> <li>Apply in early spring (FebApril)</li> <li>Prevents crabgrass and other annual weeds while feeding your lawn. (In the Pacific Northwest, substitute Turf Builder® Moss Control Granules. For St. Augustine grass, substitute Bonus® S. For dormant bermudagrass, substitute Halts®.)</li> </ul>	<ul> <li>Apply in late spring (April-June)</li> <li>Kills dandelions and other broadleaf weeds while feeding your lawn. (For St. Augustinegrass substitute Turf Builder®.)</li> </ul>
Turf Builder® With Insect Control	Turf Builder®
Apply in summer (June-Aug.)	Apply in fall (AugNov.)
<ul> <li>Kills lawn damaging insects plus fleas while feeding your lawn.</li> <li>For grub control, apply Scotts® GrubEx® Season-Long Grub Killer anytime from April to mid-August.</li> </ul>	Important time to feed for a thicker, greener lawn.

#### **Optional Winterizer Feeding**

Late Fall

(Sept.-Nov.)

(4 to 6 weeks after Early Fall Turf Builder feeding)

Apply as a last feeding in fall to help prepare your lawn for winter.

## Super Winterizer

**Additional Super Winterizer Feeding** 

Late Fall

September - November

4-6 weeks after Early Fall fertilizer feeding. Apply as last feeding in fall to help prepare your lawn for winter.

#### Now it's easy for you to have a better lawn

## Save money

Why even consider a lawn care service? Scotts Annual Program will give you a beautiful lawn for less money. Or

Why even consider a lawn care service? Scotts Lawn Pro® Annual Program will give you a beautiful lawn for about one-third the cost.

## Simple and easy

No more guesswork. You simply apply the right product one Step at a time.

## Start anytime

You can start into the Annual Program anytime of the year. Just check the month and select the appropriate Step listed below.

## Guaranteed results

Each Step is designed to the specific season to help give you a greener lawn.

Edit Date: 24-SEP-2009 Page 7 of 20



**Bold, italized text is information for the reader and is not part of the label.**[Bracketed information is optional.] Text separated by / denotes and/or options. Underlined text is new. Strike through text is being deleted.

Step 1. Early Spring	Step 2. Late Spring April-	Step 3. Summer June-	Step 4. Fall
February-April	June	August	August-November
Crabgrass Preventer plus Fertilizer - prevents crabgrass, foxtail, spurge, oxalis, chickweed and other annual weeds while providing deep, thick greening for up to 2 months. This is Scotts best fertilizer plus crabgrass preventer. In the Pacific Northwest, Step™ 1 is "Moss Control plus Fertilizer".	Weed Control Plus Fertilizer - controls dandelions, clover, chickweed and other broadleaf weeds while greening your lawn for up to 2 more months. This is Scotts best weed and feed.	Insect Control plus Fertilizer - controls white grubs, chinch bugs, sod webworms and other lawn insects plus keeps your lawn green through the Summer.	Lawn Fertilizer - specially formulated for the Fall - the best time to develop a stronger root system for a more vigorous, thicker lawn. Helps your lawn green up even quicker next Spring. This is Scotts best fall fertilizer.

#### Scotts tiny, lightweight granules provide two advantages:

- 1) They stick to weed leaves
- 2) They spread evenly for better weed control and feeding. The better the product adheres to the weed leaves, the better the results!

#### The Scotts Advantage®:

Tiny, Lightweight Particles For Better Weed Control

Weed killers work by entering through the weeds' leaves. Therefore, its best to apply this product to a wet lawn, so the particles can stick better to the weeds. (Product Name) has tiny, lightweight granules that stick to weed leaves for better control of broadleaf weeds.

-OR-

### The Scotts Advantage®:

Each of Scotts exclusive All-in-One Particles®\* contains the guaranteed feeding nutrients and the weed control ingredients to provide consistent feeding and weed control to every treated square inch of your lawn. The result: A thick, green lawn without burning. GUARANTEED.

• All-in-One Particles® = nitrogen, phosphorus, potassium and the weed control ingredient contained in [on] every particle.

-OR-

• All-in-One Particles = nitrogen, potassium and the weed control ingredient contained in [on] every particle.

#### Advantages of (Product Name):

SMALL LIGHTWEIGHT GRANULES MEAN BETTER WEED CONTROL. Most lawn weed controls must be absorbed through the weed's leaves to be effective. (Product name) granules are small and lightweight so they will stay on even the smallest weed leaves. And each (product name) granule contains weed control and America's favorite lawn fertilizer.

SCOTTS TRIONIZED® II FORMULA PROVIDES A MORE EFFICIENT NITROGEN THAN EVER BEFORE to help promote quicker greening.

Edit Date: 24-SEP-2009 Page 8 of 20

THE NITROGEN IN (PRODUCT NAME) IS TIME-RELEASED to provide a supply of this essential nutrient to help your lawn stay thick and green for up to 6 to 8 weeks.

EACH (PRODUCT NAME) GRANULE CONTAINS NPK [NK] AND WEED CONTROL. We bond Scotts® unique controlled-release nitrogen (N) [with phosphorous (P)] and potassium (K) and a weed control, so your lawn receives a uniform feeding, and effective weed control.

[ILLUS.] Scotts (Product Name)	[ILLUS.] Competitive Simple Mixture	
EVERY GRANULE CONTAINS NPK [NK]	EACH GRANULE IS A	
AND WEED CONTROL	SEPARATE CHEMICAL.	
Provides uniform greening with effective weed control.	May cause uneven greening and spotty weed control	
(Product name) particles deliver the same ratio of nitrogen, phosphorus, potassium and weed control to every square inch of turf for even, consistent feeding plus better weed control.	Ordinary mixed weed & feeds: Granules contain different nutrients. Nutrients and weed control granules of different sizes and shapes can separate during application resulting in	
	uneven, inconsistent, feeding and weeding.	

#### WEEDS CONTROLLED

aster bindweed bittercress black medic

bristly oxtongue buckhorn bull thistle burclover buttonweed Canada thistle

carpetweed catsear (coast dandelion) centella

chickweed chicory cinquefoil clover (hop) clover (red) clover (white) cudweed curly dock dandelion dichondra dollarweed

filaree fleabane ground ivy hawkweed healall henbit horseweed

English daisy eveningprimrose

knotweed (seedling)

lambsquarter

lespedeza (seedling) lippia (matchweed)

mallow

Edit Date: 24-SEP-2009

moneywort morningglory

mustard pennywort pepperweed pigweed plantain purslane


pusley (Florida) pussytoes ragweed

red sorrel (sheep sorrel) scarlet pimpernel shepherdspurse smartweed sow thistle spurweed stitchwort vetch wild carrot yarrow

yellow rocket

Page 9 of 20

**Bold, italized text is information for the reader and is not part of the label.** [Bracketed information is optional.] Text separated by / denotes and/or options.



#### **How Weed Control Works**

Small, lightweight granules mean better weed control. Most lawn weed controls must be absorbed through the weed's leaves to be effective. The weed control in this product consists of granules that are small and lightweight, so they will stay on even the smallest weed leaves. The weed control in (Product Name) is absorbed by weed leaves (the weed's leaves), killing the plant.

#### Other Great Turf Builder® Products for Your Lawn:

To prevent crabgrass, use **Turf Builder® Plus Halts®**. No one else has a tougher crabgrass preventer. This problem solver forms a protective barrier to stop ugly crabgrass before it starts.

These great **Turf Builder®** products are developed specially by Scotts for the unique needs of your lawn - your satisfaction is unconditionally guaranteed.

[Note to PM: End of Optional Back Panel Statements]

Edit Date: 24-SEP-2009 Page 10 of 20

Bold, italized text is information for the reader and is not part of the label.
[Bracketed information is optional.] Text separated by / denotes and/or options.

EPA Reg. No. 538-282

**Directions for Use [Option 1]** 

It is a violation of federal law to use this product in a manner inconsistent with its labeling.

This product applies 1.5 pounds of 2,4-D per acre per application. The maximum number of broadcast applications per treatment site is two per year. A minimum of 30 days between applications is required.

#### General Precautions/Restrictions

- Do not allow product to contact people or pets directly or through drift. Keep people and pets off lawn during application. Do not allow people or pets to enter treated areas until dusts have settled.
- Do not use this product on flowers, shrubs, fruit or vegetable plants or on creeping bentgrass, St. Augustine, dichondra, floratam, carpetgrass or lippia lawns.
- Do not apply directly to or near water, storm drains, gutters, sewers, or drainage ditches. Do not apply within 25 feet of rivers, fish ponds, lakes, streams, reservoirs, marshes, estuaries, bays, and oceans. Do not apply when windy. Apply this product directly to your lawn or garden, and sweep any product landing on the driveway, sidewalk, gutter, or street, back onto the treated area. To prevent product run-off, do not over water the treated area to the point of runoff or apply when raining or when rain is expected that day.

#### Application

- Apply when weeds are actively growing (when daytime temperatures are consistently between 60°F and 90°F.).
- Grass wet with dew or thoroughly-watered grass helps particles stick to weed leaves.
- In Spring treat bahia and centipede lawns mid-March or later after the second mowing. In Fall, treat centipede lawns before October 1 and bahia lawns before November 1.

#### Watering or Rain

This product may be applied if rain is not expected in the next 24 hours.

Water your lawn no sooner than 24 hours after application. If watering sooner, water will wash the weed control off the weed's leaves and reduce the effectiveness of this product.

#### **IMPORTANT**

#### What to Expect

Weed stems and leaves will begin to twist and curl in a few days, but a month or more may be required for control. This product will not prevent weed seeds from producing new plants.

Under certain conditions, temporary discoloration may occur on bahia, centipede, bermudagrass, and zoysiagrass lawns.

#### Seeding/Sodding/Sprigging

Wait at least one month after you have applied this product before seeding, sodding or sprigging.

Mow new grass at least 4 times before applying.

### [Optional Florida Environmental statement. Note to PM: Label placement here is optional]:

Do not apply near water, storm drains or drainage ditches. Do not apply if heavy rain is expected. Apply this product only to your lawn, and sweep any product that lands on the driveway, sidewalk or street, back onto your lawn.

[Note to PM: End of Option 1]

Edit Date: 24-SEP-2009 Page 11 of 20

15

**Bold, italized text is information for the reader and is not part of the label.** [Bracketed information is optional.] Text separated by / denotes and/or options.

Directions for Use [Option 2]

It is a violation of federal law to use this product in a manner inconsistent with its labeling. This product applies 1.5 pounds of 2,4-D per acre per application.

#### **Application**

- Apply on a calm day.
- Make sure that the grass is wet from dew or sprinkling before applying. (This helps particles adhere to weed leaves to produce best results.)
- Set spreader to the setting indicated by the chart below [before applying].

#### What to Avoid

- Do not allow product to contact people or pets directly or through drift. Keep people and pets off lawn during application. Do not allow people or pets to enter treated areas until dusts have settled.
- Do not apply directly to or near water, storm drains, gutters, sewers, or drainage ditches. Do not apply within 25 feet of rivers, fish ponds, lakes, streams, reservoirs, marshes, estuaries, bays, and oceans. Do not apply when windy. Apply this product directly to your lawn or garden, and sweep any product landing on the driveway, sidewalk, gutter, or street, back onto the treated area. To prevent product run-off, do not over water the treated area to the point of runoff or apply when raining or when rain is expected that day.
- Do not apply more than twice per year. A minimum of 30 days between applications is required.
- Do not water or mow lawn for at least 24 hours after application. (Granules must remain on weed leaves for 24 hours to be effective.)
- Do not apply if rain is expected within 24 hours.
- Do not apply if day temperatures are regularly below 60° F or above 90° F.
- Apply only to grass. Do not allow granules or dust to drift onto flowers, shrubs, fruit or vegetables.
- Grass should not touch the bottom of a drop spreader. Tall grass should be moved a day or two before application.
- Delay application on newly seeded, sodded or sprigged areas until new grass has been mowed four times.
- Do not seed, sod or plant grass sprigs until at least one month after using this product.
- Do not apply on St. Augustinegrass, Floratam, dichondra, lippia, carpetgrass or bentgrass.
- On bahia or centipedegrass lawns, wait until after the second mowing of the year, but not before mid-March.
- In fall, <u>DO NOT</u> treat centipedegrass after Oct. 1, nor bahiagrass after Nov. 1.

#### [Optional Florida Environmental statement. Note to PM: Label placement here is optional]:

Do not apply near water, storm drains or drainage ditches. Do not apply if heavy rain is expected. Apply this product only to your lawn, and sweep any product that lands on the driveway, sidewalk or street, back onto your lawn.

#### [Note to PM: End of Option 2]

#### Directions for Use [Option 3]

It is a violation of federal law to use this product in a manner inconsistent with its labeling.

- This product applies 1.5 pounds of 2,4-D per acre per application.
- Apply no more than twice per year.
- A minimum of 30 days between applications is required.

#### Application

- Make sure that the grass is wet from dew or watering before applying. (This helps particles adhere to weed leaves to produce best results.)
- Set spreader to the setting indicated by the chart below before applying. Fill spreader over bare ground or hard surface.
- Apply one or two header strips, then apply in longest direction of lawn. Shut off spreader each time you
  reach the header strip, or stop.
- Sweep or blow stray particles from hard surfaces back onto lawn area. Clean spreader away from hard

Edit Date: 24-SEP-2009 Page 12 of 20

**Bold, italized text is information for the reader and is not part of the label.**[Bracketed information is optional.] Text separated by / denotes and/or options.

EPA Reg. No. 538-282

Page 13 of 20

surfaces or storm drains.

- One month after using this product, it is okay to seed, sod or plant grass sprigs.
- Mow grass 4X before applying on newly seeded, sodded or sprigged areas.

#### What to Avoid

- Do not allow product to contact people or pets directly or through drift. Keep people and pets off lawn during application. Do not allow people or pets to enter treated areas until dusts have settled.
- Do not apply directly to or near water, storm drains, gutters, sewers, or drainage ditches. Do not apply within 25 feet of rivers, fish ponds, lakes, streams, reservoirs, marshes, estuaries, bays, and oceans. Do not apply when windy. Apply this product directly to your lawn or garden, and sweep any product landing on the driveway, sidewalk, gutter, or street, back onto the treated area. To prevent product run-off, do not over water the treated area to the point of runoff or apply when raining or when rain is expected that day.
- Application of this product if rain is expected within 24 hours.
- Day temperatures that are regularly below 60° F or above 90° F.
- Mowing or watering lawn for at least 24 hours after application. (Granules must remain on weed leaves for 24 hours to be effective.)
- Allowing granules or dust to drift onto flowers, shrubs, fruit or vegetables.
- Application of this product on St. Augustinegrass, Floratam, dichondra, lippia, carpetgrass or bentgrass.
- Application before the second mowing of the year and before mid-March on bahia or centipedegrass lawns.
- Treating centipedegrass after Oct. 1 and bahiagrass after Nov. 1.
- Applying to hard surfaces like driveways or streets.

#### [Optional Florida Environmental statement. Note to PM: Label placement here is optional]:

Do not apply near water, storm drains or drainage ditches. Do not apply if heavy rain is expected. Apply this product only to your lawn, and sweep any product that lands on the driveway, sidewalk or street, back onto your lawn.

#### [Note to PM: End of Option 3]

#### **Directions for Use [Option 4]**

It is a violation of federal law to use this product in a manner inconsistent with its labeling.

This product applies 1.5 pounds of 2,4-D per acre per application. The maximum number of broadcast applications per treatment site is two per year. Allow a minimum of 30 days between applications.

#### Application

- Apply when weeds are actively growing (when daytime temperatures are consistently above 60° F).
- Apply on a calm day.
- Apply to moist grass. To help particles stick to weed leaves, the grass should be thoroughly watered or wet from dew before applying this product.
- On bahia and centipede lawns, wait until after the second mowing of the year but NOT before mid-March.
   In the fall, DO NOT treat centipede after the first of October and DO NOT treat bahia after the first of November.
- Do not use this product on flowers, shrubs, fruit or vegetable plants or on creeping bentgrass, St. Augustine
  and dichondra lawns. On Bermudagrass, bahia, centipedegrass, zoysia lawns, under certain conditions,
  some temporary discoloration may result.

#### **Precautions**

Do not allow product to contact people or pets directly or through drift. Keep people and pets off lawn during application. Do not allow people or pets to enter treated areas until dusts have settled. Do not apply directly to or near water, storm drains, gutters, sewers, or drainage ditches. Do not apply within 25 feet of rivers, fish ponds, lakes, streams, reservoirs, marshes, estuaries, bays, and oceans. Do not apply when windy. Apply this product directly to your lawn or garden, and sweep any product landing on the driveway, sidewalk, gutter, or street, back onto the treated area. To prevent product run-off, do not over water the treated area to the point of runoff or apply when raining or when rain is expected that day.

Edit Date: 24-SEP-2009

EPA Reg. No. 538-2

Bold, italized text is information for the reader and is not part of the label. [Bracketed information is optional.] Text separated by / denotes and/or options.

#### Watering or Rain

- Do not water your lawn for 24 hours after application. Water will wash the weed control off the weed's leaves and reduce the effectiveness of this product.
- This product should not be applied if rain is expected within the next 24 hours.

#### **Important**

#### What to Expect

- Weed stems and leaves will begin to twist and curl in a few days, but a month or more may be required for
- This product will not prevent weed seeds from producing new plants.

#### **Extreme Temperatures**

Avoid applying when temperatures are constently above 90° F.

#### Seeding/Sodding/Sprigging

- Wait until the new grass has been moved at least four times before applying (Product Name).
- If you are planning to seed, sod or sprig, you should wait at least one month after you have applied (Product Name).

#### [Optional Florida Environmental statement. Note to PM: Label placement here is optional]:

Do not apply near water, storm drains or drainage ditches. Do not apply if heavy rain is expected. Apply this product only to your lawn, and sweep any product that lands on the driveway, sidewalk or street, back onto your lawn.

#### [Note to PM: End of Option 4]

#### Directions for Use [Option 5]

Read and follow package and instructions for use.

It is a violation of federal law to use this product in a manner inconsistent with its labeling.

- This product applies 1.5 pounds of 2,4-D per acre per application.
- Do not apply more than twice per year.
- A minimum of 30 days between applications is required.

#### **Application**

- Apply only when daytime temperatures are regularly between 60° and 90° F.
- Do not allow product to contact people or pets directly or through drift. Keep people and pets off lawn during application. Do not allow people or pets to enter treated areas until dusts have settled.
- Do not apply directly to or near water, storm drains, gutters, sewers, or drainage ditches. Do not apply within 25 feet of rivers, fish ponds, lakes, streams, reservoirs, marshes, estuaries, bays, and oceans. Do not apply when windy. Apply this product directly to your lawn or garden, and sweep any product landing on the driveway, sidewalk, gutter, or street, back onto the treated area. To prevent product run-off, do not over water the treated area to the point of runoff or apply when raining or when rain is expected that day.
- Apply only to grass. Do not allow granules or dust to drift onto flowers, shrubs, fruit or vegetables.
- Grass should not touch the bottom of a drop spreader. Tall grass should be mowed a day or two before application.
- Delay application on newly seeded, sodded or sprigged areas until new grass has been mowed 4 times.
- Do not seed, sod or plant grass sprigs until at least one month after using this product.
- Do not apply on St. Augustinegrass, Floratam, dichondra, lippia, carpetgrass or bentgrass.
- On bahia or centipedegrass lawns, wait until after the second mowing of the year, but NOT before mid-
- In fall, DO NOT treat centipedegrass after Oct. 1, nor bahiagrass after Nov. 1.

#### Easy to Follow Instructions

Edit Date: 24-SEP-2009 Page 14 of 20

Note to PM:

Bold, italized text is information for the reader and is not part of the label. [Bracketed information is optional.] Text separated by / denotes and/or options.

Apply with a drop or rotary spreader. For best results, use a Scotts spreader.

#### Step 1 Make sure that the grass is wet from dew or sprinkling before applying.

This helps particles adhere to weed leaves to produce best results.

#### Step 2 Set and fill spreader.

Set spreader to the setting indicated by the chart below.

#### Step 3 Apply product.

- Apply on a calm day.
- Do not water or mow lawn for at least 24 hours after application. Granules must remain on weed leaves for 24 hours to be effective.
- Delay application if rain is expected within 24 hours.
- Do not apply near water, storm drains or drainage ditches. Do not apply if heavy rain is expected. Apply this product only to your lawn. [Optional Florida Environmental statements. Note to PM: Label placement here is optional

#### Step 4 Clean-up.

- Return unused product to original container and store out of reach of children and pets.
- Sweep any product that lands on the driveway, sidewalk or street, back onto your lawn. [Optional Florida Environmental statement. Note to PM: Label placement here is optional]
- To keep lawn products from reaching storm sewers, sweep or blow any stray particles from hard surfaces back onto lawn area. Do not clean spreader over hard surfaces or near storm drains. [Optional]

#### Step 5 Enjoy your lawn.

[Note to PM: End of Option 5]

### [Optional Florida Environmental statement. Note to PM: Label placement in front of [within]any spreader settings section is optional]:

Do not apply near water, storm drains or drainage ditches. Do not apply if heavy rain is expected. Apply this product only to your lawn, and sweep any product that lands on the driveway, sidewalk or street, back onto your lawn.

[This package applies 2.86 lbs of product per 1,000 sq. ft.]

#### [Option 1] Tips on Spreading **Scotts Drop:**

- Do not apply during windy days.
- First apply 2 header strips.
- Overlap spreader application area to avoid strips of untreated lawn.
- Shut off spreader when you reach the header strip or any time you stop.

#### EasyGreen® Rotary:

- Slide shut-off lever to the right, application automatically starts and stops when you do
- Avoid misses by making each pass about 30 inches from the previous one so some overlapping occurs **Scotts Spreader Settings**

	Spreader Setting (covers X,XXX sq ft)
Scotts Drop Spreaders	XX
Scotts EasyGreen™ Rotary	XX
Scotts SpeedyGreenTM Rotary	XX

Edit Date: 24-SEP-2009 Page 15 of 20

Note to PM: Bold, italized text is information for the reader and is not part of the label.
[Bracketed information is optional.] Text separated by / denotes and/or options.


## **Additional Spreader Settings**

(Non-Scotts spreader settings are approximate. You may need to adjust for proper coverage).

C-2	C
Cyclone Rotary (Model B)	3
Central Drop (#205)	6
Sears Drop (Model #19810)	
Ortho Drop (#5000	5
Greenview Drop (Spread II)	1
Precision Drop (Red Devil)	

Page 16 of 20 Edit Date: 24-SEP-2009

**Bold, italized text is information for the reader and is not part of the label.**[Bracketed information is optional.] Text separated by / denotes and/or options.



#### (The following instructions to be used on 1,000 sq ft shaker container only)

APPLICATION RATE (Actual Size)	contents of this package covers a 25 ft. by 40 ft. area (1,000 sq ft)	
[Picture of	Use lightweight shaker	[Picture of dime]
shaker carton]	carton to sprinkle evenly	
	over lawn as shown.	

#### If you have questions

We designed this program to make having a better lawn as simple and easy as possible. But you may still have some questions about your lawn during the year. If so, you can contact the Scotts Lawn Pro retailer where you bought this program. They are ready to answer your questions and provide any help or information that you may need - **OR**-You can get the answer by talking directly with one of Scotts lawn counselors. Simply dial this toll-free number 1-800-543-TURF (in Ohio 1-800-762-4010).

#### [Option 2] Spreading Tips

#### For best results, use a Scotts spreader

	Spreader Setting REGULAR RATE covers 5,000 sq.ft.	DIRECTIONS
Scotts Drop Spreaders	X	Mow lawn first; apply 2 longest direction of lawn, overlapping wheel marks.
Scotts EasyGreen® Rotary	X	Make each pass about XX header strips; apply inches from previous pass to overlap spread width.
Scotts SpeedyGreen® Rotary	X	Make each pass about X feet from previous pass to overlap spread width.

SETTINGS FOR DROP SPREADERS			
	NORMAL		
Scotts - all models	XXX		
Republic EZ Drop	XXX		
Ortho	XXX		
Sears, K Gro	XXX		
Red Devil	XXX		

SETTINGS FOR ROTARY SPREADERS			
	NORMAL		
Scotts EasyGreen® (30" spread width)	XXX		
Scotts SpeedyGreen® (5' spread width)	XXX		
Republic EZ Rotary	XXX		
Ortho, Sears, K Gro	XXX		
Red Devil	XXX		

When Using A Drop Spreader: Mow lawn first if grass is tall enough to touch the bottom of the spreader. First apply two header strips. Then operate spreader the longest way of the lawn. Overlap wheel marks to insure uniform feeding. Shut off spreader when you have reached the header strips or when you have stopped.

Edit Date: 24-SEP-2009 Page 17 of 20

**Bold, italized text is information for the reader and is not part of the label.** [Bracketed information is optional.] Text separated by / denotes and/or options.

EPA Reg. No. 538-282

25

When Using A Rotary Spreader: Shut-off spreader any time you stop. For complete coverage make each pass according to spreader manufacturer's directions so some overlapping occurs.

Edit Date: 24-SEP-2009

**Bold, italized text is information for the reader and is not part of the label.**[Bracketed information is optional.] Text separated by / denotes and/or options.

EPA Reg. No. 538-282

[Option 3] Spreader Settings Spreading Tips

Apply header strips. Then apply product in longest direction of lawn. For best results, use a Scotts® spreader.

[art-Broadcast/Rotary spreaders] [art-Drop Spreaders]

Scotts Broadcast/Rotary Spreaders

Each pass should be within 5 feet of each other to ensure an overlap.

Scotts Basic®, StandardTM, DeluxeTM, Edgeguard®, Lawn Pro® or SpeedyGreen®

Scotts EasyGreen® Each pass should be within 30" of each other to ensure an overlap.

Scotts Drop Spreaders

Make sure spreader wheel completely overlaps previous wheel marks.

Scotts AccuGreen®

[Settings] X,X,X For additional spreader settings, please call 1-800-543-TURF (8873). Covers X,XXX sq. ft

#### [Option 4]

Spreader Settings Cove

Covers XXXX sq. ft.

[Art: Broadcast/Rotary spreader] Scotts Broadcast/Rotary Spreaders

Apply header strips. Then apply product in longest direction of lawn. For best results, use a Scotts spreader. Shut off spreader or stop each time you reach a header strip. Each pass should be within 5 feet of each other to ensure an overlap.

Scotts Basic, Standard, Deluxe, Edgeguard, Lawn Pro or SpeedyGreen X
Scotts EasyGreen X

Scotts Drop Spreaders X

Make sure spreader wheel completely overlaps previous wheel marks.

Scotts AccuGreen

For additional spreader settings, please call 1-800-543-TURF (8873).

[FIRST AID AND ENVIRONMENTAL INFORMATION]

KEEP OUT OF REACH OF CHILDREN CAUTION PRECAUTIONARY STATEMENTS

#### Hazards to Humans and Domestic Animals

CAUTION. Causes moderate eye irritation. Avoid contact with eyes or clothing. Wear long-sleeved shirt, long pants, shoes and socks. Prolonged or frequently repeated skin contact may cause allergic reactions in some individuals.

#### First Aid

If in eyes: Hold eye open and rinse slowly and gently with water for 15-20 minutes. Remove contact lenses, if present, after first 5 minutes, then continue rinsing eye.

Call a poison control center or doctor for treatment advice. Have the product container or label with you when calling poison control center or doctor, or going for treatment.

Edit Date: 24-SEP-2009 Page 19 of 20

Bold, italized text is information for the reader and is not part of the label. [Bracketed information is optional.] Text separated by / denotes and/or options.



#### **Environmental Hazards**

This pesticide is toxic to fish and aquatic invertebrates and may adversely affect non-target plants. Do not apply directly to water, to areas where surface water is present, or to intertidal areas below the mean high water mark. Drift and runoff may be hazardous to aquatic organisms in water adjacent to treated areas. Do not contaminate water when disposing of equipment washwaters.

This chemical has properties and characteristics associated with chemicals detected in groundwater. The use of this chemical in areas where soils are permeable, particularly where the water table is shallow, may result in groundwater contamination. Application around a cistern or well may result in contamination of drinking water or groundwater.

#### Storage and Disposal

PESTICIDE STORAGE: Store in a cool, dry place. Reseal opened bag by folding top down and securing. PESTICIDE CONTAINER DISPOSAL: If Empty: Nonrefillable container. Do not reuse or refill this container. Place in trash or offer for recycling if available. If partly filled: Call your local solid waste agency for disposal instructions. Never place unused product down any indoor or outdoor drain.

### [Back Panel]

#### \*GUARANTEED ANALYSIS

(Product Name)

XX-X-X

F643

Total nitrogen(N)......XX%

XX% ammoniacal nitrogen

XX% urea nitrogen

XX% other water soluble nitrogen\*

XX% water insoluble nitrogen

Available phosphate  $(P_2O_5)$ ..... X% Soluble potash (K<sub>2</sub>O)..... X% XX%

XX% combined sulfur (S)

Derived from: methylene urea, ammonium sulfate, ammoniated phosphate, and potassium sulfate \*Contains X.X% slowly available methylenediurea and dimethylenetriurea nitrogen.

U.S. Patent No. 5,102,440

(or U.S. Patent Nos. 4,378,238 and 5,102,440 or This product and/or its manufacture is covered by one or more of the following U.S. patents and foreign counterparts thereof: U.S. patent numbers 5,219,415; 5,405,426; 5,300,135; 5,466,274; 4,378,238; 5,102,440)

Information regarding the contents and levels of metals in this product is available on the internet at http://www.regulatory-info-sc.com

NOTICE: [To the extent consistent with applicable law,] buyer assumes all risks of use, storage, or handling of this product not in accordance with directions.

#### Scotts No-Quibble Guarantee®

If for any reason you, the consumer, are not satisfied after using this product, you are entitled to get your money back. Simply send us evidence of purchase and we will mail you a refund check promptly.

[Art: SMG/NYSE icon]

The Scotts Company

14111 Scottslawn Rd. Marysville, OH 43041

© 2007 Licensed by The Scotts Company LLC.

World rights reserved. Made in U.S.A. (or Product of U.S.A.)

EPA Reg. No. 538-282

†CAS # 94-75-7

††CAS #16484-77-8

EPA Est. No. 538-OH-1

Edit Date: 24-SEP-2009 Page 20 of 20