538-202



I

UNITED STATES ENVIRONMENTAL PROTECTION AGENCY WASHINGTON, D.C. 20460

> OFFICE OF PREVENTION, PESTICIDES AND TOXIC SUBSTANCES

Ms. Lisa R. McClellan Senior Regulatory Scientist The Scotts Company 14111 Scottslawn Road Marysville, OH 43041

NOV 9 2007

RE: Notification for General Label Revisions per PR Notice 2007-1 EPA Reg. No.: 538-202 Date of Submission: October 5, 2007

Dear Ms. McClellan:

The Agency is in receipt of your Application for Pesticide Notification under Pesticide Registration Notice (PRN) 98-10 dated October 5, 2007, for the product Crabgrass Preventer Plus Lawn Food. The Registration Division (RD) has conducted a review of this request for its applicability under PRN 98-10 and finds that the action(s) requested fall within the scope of PRN 98-10. The label submitted with the application has been stamped "Notification" and will be placed in our records.

If you have any questions, please call me directly at 703-305-6249 or Joyce Edwards of my staff at 703-308-5479.

Sincerely,

Linda Arrington

Notifications & Minor Formulations Team Leader Registration Division (7505P) Office of Pesticide Programs

| United States EPA Environmental Protect Washington, DC 20 | • • | Registration Amendment Other | OPP Identifier Numbe | |
|---|--|---|--|--|
| Applica | ation for Pesticide - Sec | ction I | ······································ | |
| Company/Product Number | 2. EPA Product | | oposed Classification | |
| 538-202 4. Company/Product (Name) | Jim Tomk PM# | | None | |
| Crabgrass Preventer Plus Lawn Food | PM-25 | Restr | | |
| Name and Address of Applicant (Include ZIP Code) | | eview. In accordance with FIFRA or identical in composition and la | | |
| The Scotts Company | | | | |
| 4111 Scottslawn Road | 1 | | | |
| /larysville, Ohio | EPA Reg. No. | · · · · · · · · · · · · · · · · · · · | | |
| 13041 | Product Name | : | · · · | |
| Check if this is a new address | | · · · | | |
| | Section II | | · · · · · · · · · · · · · · · · · · · | |
| | | | OTIFICATION | |
| Amendment - Explain below. | Final printed | l labels in response to Agency lett | | |
| Resubmission in response to Agency letter dated XX-XX- | XX Me Too" Ar | "Me Too" Application NOV - 9 2007 | | |
| Notification - Explain below. | Other - Expl | lain below. | | |
| Explanation: Use additional page(s) if necessary. (For section | | · · · · · · · · · · · · · · · · · · · | · · · · · · · · · · · · · · · · · · · | |
| _abeling revisions per PR Notice 98-10 | | | | |
| | Section III | | | |
| . Material This Product Will Be Packaged In: | | | | |
| Child-Resistant Packaging Unit Packaging | Water Soluble Packaging | g 2. Type of Contain | er | |
| ☐ Yes* ☐ Yes | Yes | Metal | | |
| | No | Plastic | | |
| If "Yes" No. per | lf "Yes" No | o. per Glass | | |
| Certification must Unit Packaging wgt. Contain | er Package wgt. Co | ontainer Paper | | |
| be submitted | | | cify) Plastic Bag | |
| 3. Location of Net Contents Information 4. Size(s | s) Retail Container | 5. Location of Label Direct | | |
| Label Container | TBD | On Bag | | |
| | | On Labeling accom | panying product | |
| 6. Manner in Which Label is Affixed to Product | ograph Other | | | |
| | er glued | | | |
| Ster | nciled | | <u> </u> | |
| | Section IV | | | |
| . Contact Point (Complete items directly below for identification | | | | |
| Lisa R. McClellan | itle Telephon Senior Regulatory Scientist | | No. (Include Area Code) (937) ∕∂44-7691 | |
| | | | <u> </u> | |
| Cart | | | 6. Date Application Received | |
| I certify that the statements I have made on this form and acknowledge that any knowingly false or misleading state | ement may be punishable by fine o | | | |
| I certify that the statements I have made on this form and acknowledge that any knowingly false or misleading state under applicable law. | ······································ | | | |
| I certify that the statements I have made on this form and acknowledge that any knowingly false or misleading state | 3. Title | latory Scientist | | |

í.





Value-Priced **Annual Program***

To improve your lawn, apply the Scotts Lawn Pro[®] Value-Priced Annual Program. Start anytime, just check the month and apply products at two month intervals.

*For an even better lawn...consider Scotts Best Annual Program, which provides more feeding and weed control. Your Lawn Pro retailer can help you with this selection.

Directions for use

It is a violation of Federal law to use this product in a manner inconsistent with its labeling.

Application

Apply to dry foliage. It is not necessary to water in after application. However, for best results the lawn should receive 1/4 to 1/2 inch of water from rainfall or



- watering within 2.3 days after application. Apply this product in early Spring before the 4th mowing or before temperatures are regularly in the 80's (See Map). Rain, snow or freezing weather after application
 will not affect the performance of this product.
 Do not seed or sod for four growing months following application. This product
- can prevent seeds from germinating. On newly seeded or sodded areas, wait until grass has been mowed at least 4 times.
- Do not use on dichondra, St. Augustinegrass or bentgrass lawns.
- Do not apply to shrubs, flower or garden seed beds or plants.
- Allow at least 46 weeks between applications of any other product in this Program. Do not apply material to cement, stone, metallic surfaces (such as automobiles and garden furniture), clothing or shoes. If contact occurs, brush off particles to prevent staining and unwanted tracking into the house. If necessary, rinse off with water. This product applies 1.5 lbs of pendimethalin per acre. Do not apply more than
- wice a year.
- Do not enter or allow others to enter the treated area until dust has settled. Do
 not apply this product in a way that will contact any person or pet, either directly or through drift. Keep people and pets out of the area during application.

Raking

You may rake your lawn lightly to remove grass clippings or debris. But avoid breaking the soil surface in your lawn for 4 months after application. Heavy raking will disturb the crabgrass barrier and reduce the effectiveness of this product.

| Spreade | r Settings | |
|-------------|--|-------------------------|
| | Spreading Tips Apply header strips. Then apply product in longest direction of lawn. For best results, use a Scotts*spreader. Spreader Settings | Covers 5,000 sq. ft. |
| | Scotts BroadcasURotary Spreaders Each pass should be within 5 feet of each other to ensure an overlap. Scotts Baste TM , Standard TM , Debugs TM EdgeGuard [®] , LawmTro [®] of SpeedyGreen [®] | 31/4 |
| | Scotts EasyGreen® | 27 |
| Ľ | Scotts Drop Spreaders Make sure speader wheel completely overlaps previous wheel marks. Scotts AccuGreen® | 6 |
| Corrector . | For additional spreader settings, please call 1-800-543 TURF (8873) | |

Dedicated To A Beautiful World®

......

ū

Trusted by generations of homeowners, Scotts is dedicated to helping you enhance and protect the natural beauty of your home environment. Scotts

Early Spring

PRECAUTIONARY STATEMENTS

Hazards to Humans and Domestic Animals: CAUTION. Harmful if absorbed through the skin. Causes moderate eye irritation. Avoid contact with eyes, skin or clothing. **User Safety Recommendations**

User should wash hands before eating, drinking, chewing gum, using tobacco or using the toilet. User should remove clothing immediately if pesticide gets inside. Then wash thoroughly and put on clean clothing.

FIRST AID

If on skin or clothing: Take off contaminated clothing. Rinse skin immediately with plenty of water for 15-20 minutes. If in eyes: Hold eye open and rinse slowly and gently with water for 15-20

minutes. Remove contact lenses, if present, after first 5 minutes, then continue rinsing eye.

Call a poison control center or doctor for treatment advice. Have the product container or label with you when calling poison control center or doctor, or going for treatment.

Environmental Hazards: This pesticide is toxic to fish. Do not apply directly to water. Runoff from treated areas may be hazardous to aquatic organisms in neighboring areas. Do not contaminate water when disposing of equipment washwaters. In case of spills, either collect for use or dispose of properly.

STORAGE AND DISPOSAL

STORAGE: Store in a clean, dry place. Reseal opened bag by folding top down and securing.

DISPOSAL: [f Empty: Do not reuse this container. Place in trash or offer for recycling if available.

If Partly Filled: Call your local solid waste agency for disposal instructions. Never place unused product down any indoor or outdoor drain.

| Crabgrass Preventer Plus Lawn Fertilizer Guaranteed An | 26-0-3 atvsis | F 643 |
|---|---|-------------|
| Total nitrogen (N). | | 26% |
| 11.8% ammoniacal nitrogen | ••••••••••••••••••••••••••••••••••••••• | |
| 7.8% urea nitrogen | | |
| 5.9% other water soluble nitrogen* | | |
| 0.5% water insoluble nitrogen | | |
| | | 30/ |
| Soluble potash (K ₂ O) | | |
| Sulfur (S) | | 15% |
| 15% combined sulfur (S) | | |
| Derived from: methyleneurea, potassium sulfate | . ammonium sulfate. | |
| *Contains 4.3% slowly available methylenediurea | | |
| | | neu muogen. |
| U.S. Pat. Nos. 5,219,465, 5,300,135, 5,405,426 | , and 5,406,274 | |
| Product of USA | | |

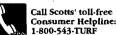
Information regarding the contents and levels of metals in this product is available on the internet at http://www.regulatory-info-sc.com

Scotts No-Quibble Guarantee®

If for any reason you, the consumer, are not satisfied after using this product, you are entitled to get your money back. Simply send us evidence of purchase, and we will mail you a refund check promptly.

> Scotts. the lawn people Marysville, Ohio 43041

For Additional Questions, Comments and Information, contact the Scotts Lawn Pro retailer where you bought this Product or you can...






Lawn Success Made Easy*" Visit Scotts' website at www.scotts.com

© 2007 Licensed by The Scotts Company LLC. World rights reserved. Made in U.S.A.



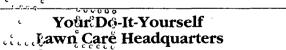
The Scotts Company 14111 Scottslawn Rd

100907 ACC Marysville, OH 43041



Scotts[®] Lawn Pro[®] retailers can provide you with the do-it-yourself expertise and product: to here a beautiful Scotts lawn simply and easily...for less money than hiring[®] lawn service. That's why we call them Lawn Pro[®] retailers! ιι ([

> твелтя **5,000** square feet





.

6666

000 ι ι ιι

The Scotts Company

and Subsidiaries

October 5, 2007

Sherada Hobgood Document Processing Desk (NOTIF) Office of Pesticide Programs (7504P) U.S. Environmental Protection Agency Room S-4900, One Potomac Yard 2777 South Crystal Drive Arlington, VA 22202-4501

SUBJECT: Crabgrass Preventer Plus Lawn Food, EPA Reg. No. 538-202 Labeling revisions and submittal of Final Printed Label

Dear Ms. Hobgood:

Enclosed are the following materials in support of this notification under PR Notices 98-10 and 2007-1:

Scotts

- (1) Registration application, Form 8570-1
- (2) Two (2) copies of the final printed label

General labeling revisions for Crabgrass Preventer Plus Lawn Fertilizer are as follows:

- 1. Alternate brand name: Crabgrass Preventer Plus Lawn Fertilizer
- 2. Marketing information/claims:
 - a. Lawn Pro. "Available only at authorized Scotts Lawn Pro retailers."
 - b. [Art: Scotts logo and picture of crabgrass]
 - c. Thicker, greener turf satisfaction guaranteed
 - d. Scotts Lawn Pro retailers can provide you with the do-it-yourself expertise and products to have a beautiful Scotts lawn simply and easily...for less money than hiring a lawn service. That's why we call them Lawn Pro retailers!
- 3. Consumer access information:
 - a. For additional questions, comments and information, contact the Scotts Lawn Pro retailer where you bought this product or you can...
 - i. [Art: phone]
 - ii. [Art: mouse] "Lawn Success Made Easy". Visit Scotts' website at 222.scotts.com
- 4. Fertilizer ratio: 26-0-3
- 5. [Art: US Map]
- 6. Combined redundant statement from below Environmental Hazards with statement in Directions for Use to read: "Do not apply material to cement, stone, metallic surfaces (such as automobiles and garden furniture), clothing or shoes. If contact occurs, brush off particles to prevent staining and unwanted tracking into the house. If necessary, rinse off with water."

7. Disposal Information: Removed 1-800 number for the "If Partly Filled" section under PR. Notice 2007-1.

14111 Scottslawn Road Marysville, Ohio 43041 937-644-0011

www.scotts.com

- 8. Application information:
 - a. Treats 5,000 Square Feet
 - b. Added St. Augustinegrass as an intolerant species on front panel and in Directions for Use.
 - i. Front panel statement now reads: "Not for use on dichondra, St. Augustinegrass or bentgrass lawns"
 - ii. Back panel statement now reads: "Do not use on dichondra, St. Augustinegrass or bentgrass lawns."
 - c. For best results, apply a Scotts Annual Program (see back for details)
 - i. Value-Priced Annual Program* *For an even better lawn...consider Scotts Best Annual Program, which provides more feeding and weed control. Your Lawn Pro retailer can help you with this selection.
 - ii. To improve your lawn, apply the Scotts Lawn Pro Value-Priced Annual Program. Start anytime, just check the month and apply products at two month intervals.
 - iii. [Art: Individual product bags for each application timing]
 - Early Spring. February-April. Prevents crabgrass and other weeds while feeding your lawn. (In the Pacific Northwest, substitute Turf Builder with Moss Control. For St. Augustinegrass, substitute Super Bonus S Weed & Feed. For dormant burmudagrass, substitute Halts Crabgrass Preventer.)
 - 2. Late Spring. April-June. Kills dandelions and other broadleaf weeds while feeding your lawn. (For St. Augustinegrass, substitute Super Turf Builder.)
 - 3. Summer. June-August. Kills lawn damaging insects, fleas and Brown Dog ticks while feeding your lawn. For grub control, apply Scotts GrubEx Season Long Grub Control anytime from April to mid-August..
 - 4. Early Fall. August-November. The best time to feed for a greener, thicker lawn.
 - 5. Late Fall. September-November. 4 to 6 weeks after early Fall Lawn Fertilizer feeding. Apply as last feeding in fall to help prepare your lawn for winter.
- 9. Heavy metal information: Information regarding the contents and levels of metals in this product is available on the internet at http://www.regulatory-info-sc.com.
- 10. Spreader Information:
 - a. Spreading Tips.
 - [Art: Broadcast/rotary spreader pattern] Apply header strips. Then apply product in longest direction of lawn. For best results, use a Scotts spreader. Covers 5,000 sq. ft.
 - c. Spreader Settings. Scotts Broadcast/Rotary spreaders. Each pass should be within 5 feet of each other to ensure an overlap.
 - i. Scotts Basic, Standard, Deluxe Edgeguard, LawnPro or
 - SpeedyGreen......3 1/4
 - ii. Scotts EasyGreen.....27
 - d. [Art: Scotts Drop Spreaders] Make sure spreader wheel completely overlaps previous wheel marks.
 - i. Scotts AccuGreen.....6
 - e. For additional spreader settings, please call 1-800-543 TURF (8873) .

If you have any questions regarding this submission, please contact me at 937-644-7691.

Respectfully, The Scotts Company

BY

Lisa R. McClellan Senior Regulatory Scientist