# RESTRICTED USE PESTICIDE

due to oncogenicity. For retail sale to and use only by Certified Applicators or persons under their direct supervision and only for those uses covered by the Certified Applicator's certification.

# MICRO-TECH® HERBICIDE BY MONSANTO

Herbicide for weed control in corn, soybeans and crops listed.

The use of this product may be hazardous to your health. This product contains alachlor, which has been determined to cause tumors in laboratory animals.

In case of an emergency involving this product or for user safety information on this product, Call Collect day or night (314) 694-4000.

Micro-Tech is a registered trademark of Monsanto Company.

## Complete Directions for Use

This product has been approved for use in California except as stated otherwise on page 129.

EPA Reg. No. 524-344

<del>1996 1</del>

Read each of these sections of this label for essential product performance information:

PRECAUTIONARY STATEMENTS

GENERAL INFORMATION

MIXING, SPRAYING AND HANDLING INSTRUCTIONS

APPLICATION INFORMATION

CROPS

Read the entire label before using this product.

Use only according to label instructions.

Read "LIMIT OF WARRANTY AND LIABILITY" before buying or using. If terms are not acceptable, return at once unopened.

Reformulation is prohibited. SEE CONTAINER LABEL FOR REPACKAGING LIMITATIONS.

09/17/96

20f110

## LIMIT OF WARRANTY AND LIABILITY

This Company warrants that this product conforms to the chemical description on the label and is reasonably fit for the purposes set forth in the Complete Directions for Use label booklet ("Directions") when used in accordance with those Directions under the conditions described therein. NO OTHER EXPRESS WARRANTY OR IMPLIED WARRANTY OF FITNESS FOR PARTICULAR PURPOSE OF MERCHANTABILITY IS MADE. This warranty is also subject to the conditions and limitations stated herein.

Buyer and all users shall promptly notify this Company of any claims whether based in contract, negligence, strict liability, other tort or otherwise.

Buyer and all users are responsible for all loss or damage from use or handling which results from conditions beyond the control of this Company, including, but not limited to, incompatibility with products other than those set forth in the Directions, unusual weather, weather conditions which are outside the range considered normal at the application site and for the time period when the product is applied, as well as weather conditions which are outside the application ranges set forth in the Directions, application in any manner not explicitly set forth in the Directions, moisture conditions outside the moisture range specified in the Directions, or the presence of products other than those set forth in the Directions in or on the soil, crop or treated vegetation.

THE EXCLUSIVE REMEDY OF THE USER OR BUYER, AND THE LIMIT OF THE LIABILITY OF THIS COMPANY OR ANY OTHER SELLER FOR ANY AND ALL LOSSES, INJURIES OR DAMAGES RESULTING FROM THE USE OR HANDLING OF THIS PRODUCT (INCLUDING CLAIMS BASED IN CONTRACT, NEGLIGENCE, STRICT LIABILITY, OTHER TORT OR OTHERWISE) SHALL BE THE PURCHASE PRICE PAID BY THE USER OR BUYER FOR THE QUANTITY OF THIS PRODUCT INVOLVED, OR, AT THE ELECTION OF THIS COMPANY OR ANY OTHER SELLER, THE REPLACEMENT OF SUCH QUANTITY OR, IF NOT ACQUIRED BY PURCHASE, REPLACEMENT OF SUCH QUANTITY. IN NO EVENT SHALL THIS COMPANY OR ANY OTHER SELLER BE LIABLE FOR ANY INCIDENTAL, CONSEQUENTIAL OR SPECIAL DAMAGES.

Buyer and all users are deemed to have accepted the terms of this LIMIT OF WARRANTY AND LIABILITY which may not be varied by any verbal or written agreement.

## PRECAUTIONARY STATEMENTS

Hazards to Humans and Domestic Animals

Keep out of reach of children.

CAUTION!

MAY CAUSE ALLERGIC SKIN REACTION.

Avoid contact with eyes, skin and clothing.

معطا للممراف أوالا للجافها والمراج المتا

ACCEPTED

30 I998 NUL

Under the Federal Insorticido. Fungicide. and Redenticide Act. as amended, for the posticide registered under EPA Reg. No. 524-344

FIRST AID: IF ON SKIN, immediately flush with plenty of water. Sensitized persons should avoid further contact and reuse of contaminated clothing. Get medical attention.

# Personal Protective Equipment (PPE)

Applicators and other handlers must wear: long-sleeved shirt and long pants; waterproof gloves; chemical-resistant footwear plus socks; and protective eyewear.

Discard clothing and other absorbent materials that have been drenched or heavily contaminated with this product's concentrate. Do not reuse them. Follow manufacturer's instructions for cleaning/maintaining PPE. If no such instructions for washables, use detergent and hot water. Keep and wash PPE separately from other laundry.

# User Safety Recommendations

#### User should:

- Wash hands before eating, drinking, chewing gum, using tobacco, or using the toilet.
- Remove clothing immediately if pesticide gets inside. Then wash thoroughly and put on clean clothing.
- Remove PPE immediately after handling this product. Wash the outside of gloves before removing. As soon as possible, wash thoroughly and change into clean clothing.

In case of an emergency involving this product, Call Collect, day or night, (314) 694-4000.

# Environmental Hazards

This chemical has been identified in limited ground water sampling and there is the possibility that it can leach through the soil to ground water, especially where soils are coarse and ground water is near the surface. Following application, and during rainfall events that cause runoff, this chemical may reach surface water bodies including streams, rivers and reservoirs.

Care must be taken when using this product to prevent back-siphoning into wells, spills or improper disposal of excess pesticide, spray mixtures or rinsates.

Check valves or anti-siphoning devices must be used on all mixing and/or irrigation equipment. Disposal of excess pesticide, spray mixtures or rinsate should be according to label use instructions or according to the State Pesticide or Environmental Control Agency or the Hazardous Waste representative at the nearest EPA regional office.

Do not apply directly to water, to areas where surface water is present or to intertidal areas below the mean high water mark. Do not contaminate water when disposing of equipment washwaters.

## Physical or Chemical Hazards

In case of: SPILL or LEAK, soak up, remove and keep away from humans and domestic animals.

# ACTIVE INGREDIENT\*

Alachlor, 2-chloro-2',6'-diethyl-N-

100.01

\*Contains 480 grams/liter or 4 pounds/gallon of alachlor.

Product protected by U.S. Patent No. 4,280,833 and 4,417,916.

#### DIRECTIONS FOR USE

It is a violation of Federal law to use this product in any manner inconsistent with its labeling. Do not apply this product in a way that will contact workers or other persons, either directly or through drift. Only protected handlers may be in the area during application.

For any requirement specific to your state or Tribe, consult the agency responsible for pesticide regulation.

# .Agricultural Use Requirements

Use this product only in accordance with its labeling and with the Worker Protection Standard, 40 CFR part 170. This Standard contains requirements for the protection of agricultural workers on farms, forests, nurseries, and greenhouses, and handlers of agricultural pesticides. It contains requirements for training, decontamination, notification and emergency assistance. It also contains specific instructions and exceptions pertaining to the statements on this label about personal protective equipment (PPE) and restricted-entry interval. The requirements in this box only apply to uses of this product that are covered by the Worker Protection Standard.

Do not enter or allow worker entry into treated areas during the restricted entry interval (REI) of 12 hours. Exception: if the product is soil-injected or soil-incorporated, the Worker Protection Standard, under certain circumstances, allows workers to enter the treated area if there will be no contact with anything that has been treated.

PPE required for early entry to treated areas that is permitted under the Worker Protection Standard and that involves contact with anything that has been treated, such as plants, soil or water, is: coveralls; waterproof\_gloves; chemical-resistant footwear plus socks; and protective eyewear.

09/17/96

For more product information, call toll-free 1-800-332-3111.

# Storage and Disposal

Do not contaminate water, foodstuffs, feed or seed by storage or disposal.

#### STORAGE:

STORE ABOVE -4°F. TO KEEP PRODUCT FROM FREEZING. If frozen, thaw before use.

#### DISPOSAL:

Wastes resulting from the use of this product that cannot be used or chemically reprocessed should be disposed of in a landfill approved for pesticide disposal or in accordance with applicable Federal, state or local procedures.

Emptied container retains product residue. Observe all labeled safeguards until container is cleaned, reconditioned or destroyed.

(See individual container label for disposal information.)

#### GENERAL INFORMATION

Micro-Tech herbicide is recommended for control of yellow nutsedge and the annual grasses and broadleaf weeds listed in the "WEEDS CONTROLLED" section of this label. This product may be applied either as a surface application before or after planting or shallowly incorporated prior to planting to blend the herbicide treatment into the upper 1 to 2 inches of soil. The seedbed should be fine, firm and free of clods when tillage is performed.

Read and carefully observe precautionary statements and all other information appearing on the labeling of all products used in mixtures and sequential treatments.

Do not flood irrigate following application of this product or tank mixtures. This product will not control emerged seedlings.

Do not apply when conditions favor drift.

Use of this product not consistent with this label may result in injury to persons, animals or crops, or other unintended consequences. Keep container closed to prevent spills and contamination.

Flush sprayer with clean water after use.

# SOIL TEXTURE

Applicators should evaluate soil and weed conditions carefully to ensure that they choose the lowest effective label rate.

The recommended use rates of this product and the other herbicides labeled for use in tank mixtures with this product generally vary with soil texture. Unless soil texture is specifically named, rate tables throughout this label refer to only three soil textural groups: coarse, medium and fine. The following is a complete listing of soil textures included in each of these three soil textural groups:

SOIL TEXTURAL GROUP	SOIL TEXTURE
COARSE:	sand, loamy sand, sandy loam
MEDIUM:	loam, silt loam, silt, sandy clay loam
FINE:	silty clay loam, clay loam, sandy clay, silty clay, clay

Refer to the above table to determine the corresponding soil textural group for the soil to be treated.

# MIXING, SPRAYING AND HANDLING INSTRUCTIONS

#### NOTE

The use of a mechanical transfer system is required to be used by all mixers/loaders and/or applicators who treat 300 acres or more annually with pesticides containing alachlor as an active ingredient.

Direct contact or exposure to Micro-Tech or spray mixtures of Micro-Tech should be minimized. The following instructions for transfer, mixing, cleaning or repairing equipment should be followed in order to minimize this exposure. Review the protective clothing requirements as listed in the "PRECAUTIONARY STATEMENTS" section of this label (front panel) and do not use this product until you have the necessary protective clothing.

# 2.5 Gallon Containers

Open pouring from these containers can result in exposure from splashing or spilling. Special care in lifting and pouring is strong) recommended.

## 55 Gallon and Bulk Containers

Open pouring from these containers can result in exposure from splashing or spilling and is not recommended. This product should be transferred from these containers to the mix or spray tank using pumps or transfer probes. The probe or pump should not be removed from the container or disconnected until the container is emptied and rinsed. Use the pump or probe system to rinse the empty container and transfer the rinsate directly to the mix or spray tank.

09/17/96

LINE CONTRACTOR IN THE CONTRACTOR OF THE SECOND

## Equipment Cleaning & Repair

Cleaning and repair of transfer systems and application equipment is a source of exposure to this product. Care should be taken to minimize exposure during cleaning and repair of transfer systems and application equipment. Whenever possible, these systems or equipment should be rinsed before being cleaned or repaired. When repairs must be made during transfer or application, the equipment should be shutdown and special care taken to avoid contact with the pesticide.

Always predetermine the compatibility of Micro-Tech or labeled tank mixtures of Micro-Tech with water carrier or sprayable fluid fertilizer carrier by mixing small proportional quantities in advance. See the "STANDARD SPRAYABLE FLUID FERTILIZER COMPATIBILITY TEST" section in this label to determine the compatibility of this product and the labeled tank mixtures recommended for use with sprayable fluid fertilizer carrier.

NOTE: Micro-Tech and all tank mixtures listed for corn, sorghum and soybeans in the "DIRECTIONS FOR USE" section may be applied in sprayable fluid fertilizers. DO NOT apply Micro-Tech or labeled tank mixtures of Micro-Tech in sprayable fluid fertilizers on any other crops.

Mix Micro-Tech or labeled tank mixture of Micro-Tech, EXCEPT Micro-Tech plus  $\mathtt{TREFLAN}^{\mathtt{TM}}$ , with the appropriate carrier as follows:

- Place: a 20 to 35 mesh screen or wetting basket over filling port.
- 2. Through the screen, fill the sprayer tank one-half full with the appropriate carrier.
- 3. If a compatibility agent is necessary to improve mixing or to prevent the formation of undesirable and unsprayable gels or precipitates, while agitating add it to the carrier already in the tank. Use only compatibility agents, cleared by FDA for this use. Read and follow all directions for use, cautionary statements and all other information appearing on the selected compatibility agent label. Check for adequate agitation.
- 4. If a wettable powder or dry flowable formulation is used, make a slurry with water and add it slowly through the screen into the tank. Continue agitation.
- 5. If a flowable formulation is used, add slowly through the screen into the tank. Mixing and compatibility may be improved when flowable is premixed one part flowable with one part water and added to the tank in diluted form.
- 6. Add Micro-Tech slowly through the screen into the tank. Mixing and compatibility may be improved when this product is prediluted with two parts of water and added to the tank in diluted form.

7. Complete filling the sprayer tank with carrier. If Gramoxone Extra is used, add the required amount near the end of the filling process. Remove hose from tank immediately after filling to avoid siphoning back into the carrier source.

Mix Micro-Tech plus Treflan with water as follows:

- 1. Place a 20 to 35 mesh screen or wetting basket over filling port.
- Through the screen, fill the sprayer tank one-half full with the appropriate carrier.
- 3. Add the Treflan while continuing agitation.
- 4. Add the Micro-Tech next while continuing agitation.
- 5. Complete filling the tank with water.

Maintain good agitation at all times until the contents of the tank are sprayed. NOTE: If the spray mixture is expected to set unagitated for 8 hours or more (overnight), add a resuspendability agent prior to shutdown, i.e., Hold-Tp at 8 ounces per 100 gallons of spray solution or nitrogen fertilizer solution (i.e. 28 percent N) at 4 gallons per 100 gallons of spray solution. Allow resuspendability agent to mix with spray mixture before shutting off agitation. Agitate the spray mixture thoroughly to resuspend settled product before resuming spraying.

Keep by-pass line on or near bottom of tank to minimize foaming. Screen size in nozzle or line strainers should be 50 mesh. Carefully select proper nozzle to avoid spraying a fine mist. Check for even distribution of spray droplets. To reduce loss of the chemical due to drift of a fine mist, apply at nozzle pressures below 40 psi.

TM Gramoxone is a trademark of a ZENECA Group Company.

 $^{
m TM}$ Treflan is a trademark of DowElanco Chemical Company.

TM Hold-Up is a trademark of Rigo Company.

# STANDARD SPRAYABLE FLUID FERTILIZER COMPATIBILITY TEST

Herbicides may not always mix evenly throughout a sprayable fluid fertilizer or the components may separate too quickly to make their combined use of practical value. This may be due to certain characteristics of the different fluid fertilizers. A simple test using small quantities of the components is suggested to provide compatibility potential.

#### The test follows:

- A. Materials Required For A Compatibility Test
- 1. Two one-quart jars with lid or stopper (marked "with" and "without").
- 2. TEAspoons (for a more exacting test, a five to ten milliliter (ml.) pipette or graduated cylinder is desirable).
- 3. Sprayable fluid fertilizer to be tested.
- 4. The herbicides to be mixed.
- 5. A compatibility agent (the purpose of the adjuvant is to help keep the fertilizer and crop protection chemical in suspension, if this assistance is needed).
- B. Procedure
- 1. Add one pint of the sprayable fluid fertilizer that will be used or other herbicide carrier to each jar marked "with" and "without".

Add One Pint Liquid Fertilizer To Two Quart Jars.

WITH

WITHOUT

2. To the jar marked "with", add 1/4 TEAspoon or 1.2 milliliters of a suitable compatibility agent; shake gently for five to ten seconds to mix. (1/4 TEAspoon in one pint is the equivalent of two pints per 100 gallons of liquid fertilizer.)

To Jar Marked "With"

Add Compatibility Agent

And Shake To Mix.

WITH

WITHOUT

3. To each jar add the appropriate amount of herbicide(s) listed in the following tables. If more than one is used, add them separately with the wettable powders or dry flowables added first, flowables second and liquid last. Shake gently five to ten seconds after each addition.

Add Herbicide(s) To Both Jars
And Shake To Mix.

HTIW

WITHOUT

Amount To Be
Added Per Pint Of
Sprayable Fluid Fertilizer
(Assuming Volume is 25 gal/A)

09/17/96

9 apo1096ry.doc

HERBICIDE	RATE/A	Level TEAspoons	
Wettable	1 lb =	. 1.5	
Powders or	2 lb =	3	
Dry Flowables	3 lb =	4.5	
-	4 lb =	6 · .	•
	. 5 lb =	7.5	
		•	

HERBICIDE	RATE/A		Level TEAspo	ons	Milliliters	
Emulsifiable	1 pint	<u> </u>	0.5	or	2.4	,
Concentrates or			1	or	4.7	•
Flowables or	2 quarts	=	2	or	9.5	
Liquids or	3 quarts	=	3	or	14.2	
Solutions	1 gallon	=	4	or	19.0	
	5 quarts	=	5	or	23.8	

This compatibility test is designed for 25 gallons of spray per acre. For changes in spray volume or herbicide concentration, make appropriate changes in the ingredients of the test. Regardless of spray volume, the amount of compatibility agent should be equal to two or three pints (two pints = 1/4 TEAspoon or 1.2 milliliters, three pints = 3/8 TEAspoon or 1.8 milliliters per pint of sprayable fluid fertilizer) per 100 gallons of liquid fertilizer.

- C. Observations and Decisions
- 1. If the herbicide(s) and the sprayable fluid fertilizer are compatible.
- 2. If a compatibility agent is necessary.

Five minutes after the final addition and mixing, observe both jars for the formation of large flakes, sludge, gels or other precipitates. Observe if the herbicide(s) cannot be physically mixed with the liquid fertilizer but remains as small oily particles in the solution.

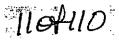
If incompatibility in any form described above occurs in the jar "with" the compatibility agent added, the liquid fertilizer and the herbicide(s) should not be used together in the same spray tank.

If incompatibility as described above occurs in the jar "without" the adjuvant but not in the jar "with" adjuvant, the use of a compatibility adjuvant is recommended.

Both jars should be allowed to stand and be observed periodically for one-half hour. If the separate layers of liquid fertilizer and additives can be resuspended by shaking, commercial application is possible. An emulsifiable

09/17/96

The state of the s



concentrate normally will go to the top after standing; wettable powders will either settle to the bottom of the tank or jar, or float to the top, depending upon the density of the fertilizers.

If the herbicide(s) is compatible with fluid fertilizer in the foregoing test without having to use a compatibility agent, fluid fertilizer may be used for the premixing. If it is not compatible without the compatibility agent, the herbicide(s) should be premixed with water before adding to the spray tank.

## APPLICATION INFORMATION

#### APPLICATION SYSTEMS

Ground Broadcast Treatment—Apply this product and the labeled tank mixtures in 15 or more gallons of solution per acre using broadcast boom equipment. The carrier may be either water or sprayable fluid fertilizer as specified for the crop to be treated in the "DIRECTIONS FOR USE" section of this label. Do not apply during periods of gusty winds, when winds are in excess of 15 mph or when other conditions favoring drift exist.

Band Treatment—Apply a broadcast equivalent rate and volume per acre. To determine these:

Band width

in inches Broadcast

Row width x RATE = Band RATE in inches per acre per acre

Band width

<u>in inches</u> Broadcast

Row width x VOLUME = Band VOLUME in inches per acre per acre

# CHEMIGATION

Apply this product and labeled tank mixtures only through center pivot irrigation systems. Do not apply this product through any other type of irrigation system.

Crop injury, lack of effectiveness or illegal pesticide residues in the crop can result from non-niform distribution of treated water. Use only in systems that apply uniformly.

If you have questions about calibration, you should contact State Extension Service specialists; equipment manufacturers or other experts.

Do not chemigate through systems connected to a public water system.

A person knowledgeable of the chemigation system and responsible for its operation, or under the supervision of the responsible person, shall shut the

system down and make necessary adjustments should the need arise. Do not apply when system connections or fittings leak, when nozzles do not provide uniform distribution or when the line containing the product must be dismantled and drained.

The system must contain a functional check valve, vacuum relief valve and low pressure drain appropriately located on the irrigation pipeline to prevent water source contamination from back flow.

The pesticide injection pipeline must contain a functional, automatic, quickclosing check valve to prevent the flow of fluid back toward the injection pump.

The pesticide injection pipeline must also contain a functional, normally closed, solenoid operated valve located on the intake side of the injection pump and connected to the system interlock to prevent fluid from being withdrawn from the supply tank when the irrigation system is either automatically or manually shutdown.

The system must contain functional interlocking controls to automatically shut off the pesticide injection pump when the water pump motor stops.

The irrigation line or water pump must include a functional pressure switch which will stop the water pump motor when the water pressure decreases to the point where pesticide distribution is adversely affected.

Systems must use a metering pump, such as a positive displacement injection pump (e.g., diaphragm pump) effectively designed and constructed of materials that are compatible with pesticides and capable of being fitted with a systems interlock. Pumps, injection equipment, agitation equipment, hoses and connections between supply tank and the point of injection must be constructed of materials which are resistant to Micro-Tech.

Do not apply when wind speed favors drift beyond the area intended for treatment.

Meter Micro-Tech herbicide or a labeled tank mixture of Micro-Tech into the center pivot irrigation system after planting and before crop emergence. Herbicide application should be made in 1/3 and 3/4 inch of water per acre. Do not apply in more than 3/4 inch of water per acre under any conditions or reduced performance may occur. On very sandy soils (more than 60 percent sand and less than 1 percent organic matter), apply these herbicides in a maximum of 1/2 inch of water per acre. Good agitation must be maintained during the entire application period. Flush the system with water when application is complete. Refer to the "MIXING, SPRAYING AND HANDLING INSTRUCTIONS" section of the label for mixing procedures.

NOTE: Applications can be made by injection through center pivot irrigation equipment only when specified for the crop to be treated in the "DIRECTIONS FOR USE" section of this label. Do not apply this product or any labeled tank mixture through center pivot irrigation unless the treatment is specifically recommended in this label for the crop to be treated.

Aerial—Fixed wing; helicopter—Apply the recommended rates of this product or approved tank mixtures in 3 to 10 gallons of water per acre. AVOID DRIFT—DO NOT APPLY DURING INVERSION CONDITIONS, WHEN WINDS ARE GUSTY OR UNDER ANY OTHER CONDITION WHICH WILL ALLOW DRIFT. Coarse sprays are less likely to drift; therefore, do not use nozzles or nozzle configurations which dispense spray or fine spray droplets. Do not angle nozzles forward into the airstream and do not increase spray volume by increasing nozzle pressure. Ensure uniform application. To avoid streaked, uneven or overlapped application, use mechanical marking systems only. HUMAN FLAGGERS PROHIBITED!

Application with Dry Bulk Fertilizer—The herbicide-dry fertilizer impregnation process (In-Plant and On-Board systems) must be completed only by commercial fertilizer or chemical dealerships properly equipped for this procedure. Contact Monsanto Company for additional information regarding recommended equipment and methods for herbicide-fertilizer impregnation applications.

Dry bulk fertilizer may be impregnated with Micro-Tech or the tank mixtures of Micro-Tech plus atrazine on corn and sorghum or Micro-Tech plus Bladex TM on corn, and Micro-Tech or the tank mixtures of Micro-Tech plus Lexone TM or Sencor TM on soybeans. Micro-Tech and these tank mixtures must be applied with 200 to 450 pounds of dry bulk fertilizer per acre and shallowly incorporated within 7 days prior to planting. On medium and fine-textured soils in areas where soil incorporation is not planned (i.e., reduced tillage situations or in some conventional till situations) applications can be made up to 30 days before planting to allow moisture to move the herbicide-fertilizer mixture into the soil. On coarse-textured soils, applications can be made up to 14 days prior to planting. The herbicide must be applied as recommended in this label for the crop, weed and soil type treated. Refer to the table for broadcast rate per acre in the appropriate crop section of this label to determine the recommended rate per acre for the herbicide treatment to be applied.

The following table provides a reference to determine the amount of LIQUID herbicide to be mixed per ton of dry bulk fertilizer for a range of herbicide recommendations for fertilizer rates per acre:

RECOMMENDED QUARTS

Fertilizer		1.5	2 .	2.5	3	
Rate (lbs/acre)	_covered (per ton	-		herbicide/ lk fertili:		
200	10	15	20	25	30	
2 <b>50</b>	8	12	16	20	24	
300	6.7	10	13.3	16.7	20	
350	5.7	8.6	11.4	14.3	17.1	
400	5	7.5	10	12:	15	
450	4.5	. 6.7	8.9	. 11.1		• •

To determine the amount of herbicide needed for rates not included in the preceding table, use the following formula:

Recommended herbicide rate (lbs or qts)/acre x 2000 pounds fertilizer/acre

pounds or quarts of herbicide per ton of dry bulk fertilizer

With the In-Plant system, mix and blend the dry fertilizer and herbicide mixture in a closed rotary-drum type mixer allowing sufficient time to ensure uniform coverage. Use at least one ton of dry fertilizer per mixing operation. Inject the herbicide into the drum over a minimum of a 2-minute period and allow at least 2 additional minutes mixing time to ensure uniformity. The nozzle used to spray the herbicide treatment must be placed inside the mixer to provide uniform spray coverage of the tumbling fertilizer.

If the fertilizer used has inadequate adsorptive capacity, a highly adsorptive material such as Agsorb<sup>TM</sup>, MP-79<sup>TM</sup>, Microcel<sup>TM</sup> E, CropStar<sup>®</sup> or Lasso<sup>®</sup> II granules can be added to provide a free-flowing mixture. Contact Monsanto Company for specific guidelines with regard to the sequence of addition for the various components and the amount of drying agent to add to provide a free-flowing mixture.

When using CropStar or Lasso II granules as an adsorptive material, refer to the table below for the correct rates. The CropStar rate is the same as the Lasso II rate. If the total amount of Micro-Tech liquid herbicide in the tank mixture to be impregnated exceeds 3.25 quarts per acre, additional nonherbicidal adsorptive material may be necessary to ensure a free-flowing mixture.

# POUNDS PLUS QUARTS OF HERBICIDE/ACRE TO IMPREGNATE ON DRY BULK FERTILIZER.

Recommended Total Micro-Tech Broadcast Rate/Acre										
	3		(Quarts)	-	4					
Lasso®II (Lbs)	Micro-Tech (Quarts)	Lasso®II (Lbs)	Micro-Tech (Quarts)	Lasso <sup>©</sup> II (Lbs)	Micro-Tech (Quarts)					
5	2.25	5	2.75	5	3.25					

The following table provides a partial list of dry fertilizers which may be impregnated with Micro-Tech or tank mixtures of Micro-Tech with other herbicides.

09/17/96

			• •	•		
	•				Micro-Tech	
	Fertilizer	Micro-Tech <sup>®</sup>	Micro-Tech + atrazine	Micro-Tech + Bladex	Lexone or Sencor	
	Amexonium sulfate		,		:	_
	(21-0-0)	Yes	Yes	Yes	Yes	
1	Ammonium phosphate-sulfate (16-20-0)	e Yes	Yes	Yes	Yes	
•	Diammonium phosphate (18-46-0)	Yes	Yes	Yes	· Yes	
	Pozassium chloride (0-0-60)	Yes	Yes	Yes .	Yes	
	Potassium sulfate (0-0-52)	Yes	Yes	Yes	Yes	
ř	Sirgle super- phosphate (0-20-0)	Yes	ИО	, No	Yes	
	Treble super- phosphate (0-46-0)	Yes	No	No	Yes	
	*Urea (46-0-0)	Yes	Yes	Yes	Yes	

<sup>\*</sup>Some ureas may be phytotoxic when applied on corn. Use only ureas known to be safe to corn.

NOTE: DO NOT impregnate Micro-Tech or tank mixtures of Micro-Tech with other herbicides on fertilizers containing ammonium nitrate, potassium nitrate or sodium nitrate.

Spread the herbicide-dry fertilizer mixture uniformly with a properly calibrated applicator: dribble, pneumatic (air flow) or spin. When using spin applicators, the herbicide-dry fertilizer mixture must be spread at half-rate and overlapped 100 percent to obtain full rate and uniform distribution. Nonuniform spreading of the fertilizer-herbicide mixture may result in unsatisfactory weed control or crop injury.

09/17/96

TM Agsorb is a trademark of Oil Dri Corporation.

TMBladex and Lexone are trademarks of E. I. du Pont de Nemours and Company.

<sup>®</sup>CropStar and <sup>®</sup>Lasso are registered trademarks of Monsanto Company.

 $^{
m TM}$ Microcel is a trademark of Manville Products Corporation.

 $^{ extsf{TM}}$ MP-79 is a trademark of Eagle-Picher Industries, Inc.

<sup>TM</sup>Sencor is a trademark of the parent company of Farbenfabricken Bayer GmbH.

#### APPLICATION TIMING AND METHODS

Early Preplant Surface—This product and some labeled tank mixtures of this product may be applied in no-till and other conservation tillage systems before weeds emerge and up to 45 days before planting certain crops. Split applications can be made 30 to 45 days prior to planting, with 60 percent of the recommended broadcast rate applied initially and the remaining 40 percent applied at planting. Applications made less than 30 days prior to planting can be made either as a split or as a single application. Refer to the individual crop to determine if early preplant application is recommended. If weeds are present at the time of application, apply this product in tank mixture with an appropriate contact herbicide. Observe direction for use, precautions and restrictions on the label of the contact herbicide. During the planting operation, be careful not to move untreated soil to the surface or move treated soil out of the row, as weed control may be reduced.

Preplant Incorporation-This product and many of the labeled tank mixtures may be mixed into the soil, using shallow incorporation equipment, any time within 7 days prior to planting. Refer to the crop to be treated in the "DIRECTIONS FOR USE" section of this label to determine if preplant incorporation is recommended. Apply the recommended treatment rate to the soil surface as a broadcast application. Precipitation or irrigation is required to bring incorporated herbicide treatments into contact with germinating weed seedlings. The amount of precipitation or irrigation required depends on existing soil moisture, soil type and percent organic matter content, but 1/3 to 3/4 inch is normally adequate. If weeds emerge after treatment, rotary hoe or shallowly cultivate immediately to improve performance.

NOTE: Do not incorporate unless specifically recommended in this label for the crop and herbicide treatment selected. Incorporation of this product and its labeled tank mixtures on coarse soil types may reduce length of weed control due to leaching with rainfall or irrigation.

1-Pass Incorporation (Surface Blend TM): Shallowly incorporate (Surface Blend) the treatment into the upper 1 to 2 inches of the soil. Equipment should be perated at manufacturer's designed speed for incorporation to ensure adequate mixing and distribution of the herbicide treatment in the soil. Equipment design, including any drag attachments, must be adequate to avoid soil ridging the state of the s

\* 1.444

711 Jes

which may result in streaked or reduced weed control. Soil conditions, including moisture content and crop residue levels, must be suitable to allow thorough and uniform mixing with the equipment used for 1-pass incorporation.

Contact Monsanto Company for additional information regarding recommended equipment and methods for Surface Blend application.

2-Pass Incorporation: When 2-pass incorporation is used, shallowly incorporate the herbicide treatment into the upper 1 to 2 inches of the soil with equipment set to work the soil NO DEEPER THAN 4 INCHES. The second pass must be made at an angle to and no deeper than the first pass to ensure proper distribution of the herbicide treatment in the soil.

Preemergence Surface Application—This product and all labeled tank mixtures except Micro-Tech plus Command TM, Micro-Tech plus Eptam and Micro-Tech plus Treflan may be applied to the soil surface after planting and prior to either crop or weed emergence. Apply within 5 days of last preplant tillage. If weeds emerge after treatment, or if treatment is applied more than 5 days after last preplant tillage, rotary hoe or shallowly cultivate immediately to improve performance.

Precipitation or overhead sprinkler irrigation is required after application to move the herbicide treatment into the weed germination zone. The amount of precipitation or overhead sprinkler irrigation required depends on existing soil moisture, soil type and percent organic matter content, but 1/3 to 3/4 inch is normally adequate. Performance is improved when moisture is received within 7 days after application and prior to weed emergence. High intensity or excessive rainfall or excessive irrigation after application may reduce control.

Postemergence Surface Application—This product and certain tank mixtures may be applied to specific crops at the ground cracking stage of the crop or after crop emergence. Refer to the specific treatment and crop intended in the "DIRECTIONS FOR USE" section of this label to determine if postemergence applications to the crop are recommended and to determine the proper weed and crop growth stage limitations. Precipitation or overhead sprinkler irrigation is required after application to move the herbicide treatment into the weed germination zone to control unemerged weeds. The amount of precipitation or irrigation required depends on existing soil moisture, soil type and percent organic matter content, but 1/3 to 3/4 inch is normally adequate. If weeds emerge after treatment, rotary hoe or shallowly cultivate immediately to improve performance.

NOTE: Do not apply this product postemergence to corn in Texas.

Cultivation Information—Delay cultivation after application for as long as possible unless weeds or grasses emerge. Shallowly cultivate or rotary hoe immediately if weeds or grasses emerge. If cultivation is necessary because of soil crusting or compaction, set equipment shallow and minimize lateral soil movement to avoid dilution or displacement of the herbicide treatment. If a band application is used and weeds have emerged in the treated band, set cultivator to throw soil into the row, covering the band.

TM Surface Blend is a trademark of Monsanto Company.

TM Command is a trademark of FMC Corporation.

TM Eptam is a trademark of ZENECA Group Company.

#### WREDS CONTROLLED

Applicators should evaluate soil and weed conditions carefully to ensure that they choose the lowest effective label rate.

When applied as directed under the conditions described, this product and tank mixtures of this product will control or reduce competition from the weeds listed. Refer to the crop on which treatment is intended to determine the rates and tank mixtures recommended.

For the scientific names of the weeds listed below, refer to the appendix at the end of this booklet.

The tank mixtures of Micro-Tech plus atrazine, Micro-Tech plus Bladex, Micro-Tech plus Extrazine $^{\mathrm{TM}}$  and Micro-Tech plus Princep $^{\mathrm{TM}}$  may not control triazine-resistant weeds as indicated in the tables below for these mixtures.

NOTE: C = Control R = Reduced Competition

## ANNUAL GRASSES

			Mic	ro-Te	ch p	lus		
a Micro-Tech			<del></del>		<del></del>	·		
b atrazine								
c Banvel <sup>TM</sup>								
d Bladex								
e Canopy <sup>TM</sup>								
f Command								
g Gemini <sup>TM</sup>	a	b	c	ď	e	£	9	
Barnyardgrass	С	С	С	C	С	С	C	
Crabgrass	С	C	С	C.	C	C	С	
Cupgrass, woolly 1	R	R	•	R	R	R	•	
Foxtail: grant, green, robust purple, robust white,								
yellow	С	С	C	С	С	С	С	
Goosegrass	С	C .	C	- <b>c</b> c	C	C	G_	
Johnsongrass, seedling <sup>2</sup>	R II	_ R	R.	R	. R	R.	R	
							•	
Millet, proso <sup>3</sup> Panicum: browntop, fall		<u> </u>	ص	: :	C	C	С	

Panicum, Texas <sup>4</sup>	R	R.	R	R-	R	R	R
Rice, red <sup>5</sup>	<b>C</b>	С	•	C	C	C	•
Sandbur, Grassbur <sup>2,6</sup>	R	С	•	•	•	•	•
Shattercane, wild cane	R.	R	•	R .	R	R	•
Signalgrass, broadleaf	.C	C,	C	C	C	C	C
Sprangletop, red	C	С	· c	C	C	C	С
Witchgrass	С	С	С	C.	C	C	C

# 'ANNUAL BROADLEAVES

atrazine Banvel Bladex Canopy Command Gemini  eggarweed, Florida <sup>2</sup> arpetweed ocklebur offeeweed, Hemp sesbania opperleaf, hophornbeam alinsoga roundcherry, annual roundcherry, cutleaf <sup>7</sup> imsonweed ochia ambsquarters <sup>2</sup> orningglory: tall <sup>8</sup> ,		Mic					
a Micro-Tech* b atrazine c Banvel d Bladex e Canopy f Command	·						
g Gemini	a	ъ	С	<u>·</u>	e	£	g
Beggarweed, Florida <sup>2</sup>	R	С	•	c	С	•	c .
Carpetweed	C	C	C	С	C	C	c
Cocklebur	•	R	R	R	C	•	C
Coffeeweed, Hemp sesbania	•	•	.•	•	C	•	С
Copperleaf, hophornbeam	•	•	•	•	C	•	•
Galinsoga	С	С	Ċ	C.	.C	C	С
Groundcherry, annual	•	С	•	•	C	•	С
Groundcherry, cutleaf <sup>7</sup>	С	C	С	C.	c	C	С
Jimsonweed	•	C	•	•	C	С	С
Kochia	•	С	•	•	•	•	•
Lambsquarters <sup>2</sup>	R	<b>C</b>	С	С	C	C	<b>C</b> .
Morningglory: tall <sup>8</sup> ,	•	R	R	R	С	•	С
pitted, ivyleaf <sup>8</sup> , entireleaf <sup>8</sup> ,	•	•	•	•	С	•	<b>c</b> .,
smallflower	R	C	•	C	C	•	С
Mustard	•	C	C	.C	. C	. •	C
Nightshade: black <sup>7</sup> , hairy <sup>7</sup>	c	С	С	С	С	С	С
Pigweed, Carelessweed	С	С	C	C _	С	С	С
Purslane	С	С	C	C	С	С	C .
Pusley, Florida	С	C	C	С	С	C.	C
Ragweed, common <sup>2</sup>	R	С	С	С	С	С	С
Ragweed, giant	•	•	•	•	R	•	R
Sicklepod	•	С	• ,	C	C	•	R
Sida, prickly; Teaweed <sup>2</sup>	R	•		•	c	" C	<b>c</b>
Smartweed <sup>2</sup>	, R :	_	·	C			C
Starbur, bristly	R	٠.				#15 <b>(</b> 0	
Sunflower, common	•	• .		,C ; ,_	P -		n k <del>apa</del> n n a tabu mili. N ∎

apo1096ry.doc

Velvetleaf, Buttonweed <sup>8</sup> Waterhemp	 c	R C	R C	R C	C	C	c c	-
SEDGE	 • • • • • •		,					
Nutsedge, yellow <sup>5</sup>	. c	C	•	· c	C	C	•	

NOTE: C = Control R = Reduced Competition

# ANNUAL GRASSES

			Mic	ro-Te	ech p	lus		
a linuron					<u> </u>			
b Lorox <sup>TM</sup> Plus							•	
c Preview <sup>TM</sup>								
d Pursuit <sup>TM</sup>				•				
e Scepter <sup>TM</sup>								
f Sencor								
g Treflan	a	b	c	đ	e	f	9	
Barnyardgrass	С	C .	С.	<b>C</b>	. с	С	С	
Crabgrass	С	C	.C	. <b>C</b>	C	С	. C	
Cupgrass, woolly 1 Foxtail: giant, green, robust purple, robust white;	-	•	R	R	R	R	R	
yellow	С	C	С	C	С	С	C	
Goosegrass	C	C	C	C	C	C	C '	
Johnsongrass, seedling <sup>2</sup>	R	R	R	С.	С	. R	R	
Millet, proso <sup>3</sup>	•	•	•	•	•	•	•	
Panicum: browntop, fall	C	С	C	C	<b>C</b>	C	C	
Panicum, Texas <sup>4</sup>	R	R	R	R	R	R	R	
Rice, red <sup>5</sup>	•	•	C	С	C	c	С	
Sandbur, Grassbur <sup>2,6</sup>	•	•	•	•	•	•	•	
Shattercane, wild cane	•	•	R	R	R	R	R	
Signalgrass, broadleaf	C	С	C	C.	C	C	C	
Sprangletop, red	С	<b>C</b>	C	C	C	С	C	
Witchgrass	С	C	·C	C	С	С	C,	

# ANNUAL BROADLRAVES

			·		Mic	ro-Te	ch p	lus	
a linuron		· :				<del></del>			
Lorox Plus	•		•.	٠.					
2 Preview									
i Pursuit	·				,				
e Scepter		-							
E Sencor									
g Treflan		a	b	c	ď	е	f	g	
Beggarweed, Florida <sup>2</sup>		•	•	R	•	•	R	•	
Carpetweed .		С	Ç	c	C	С	Ĉ	C	
Cocklebur		•	ċ	ď	č	c	· R	•	
Coffeeweed		•	•	C	•	•	•	•	
Copperleaf, hopbornbeam		•	•	C	•	•	•	•	
Galinsoga		C	С	c	С	٠C	С	С	
Froundcherry, annual		Ċ	<b>C</b>	C	Ç	ď	Č	•	
		_			_	•			
Froundcherry, cutleaf		C	C	- C	C	C	C	C	
Jimsonweed		•	C	C	C	C	R.	•	
Kochia 2		•			-	_		C .	
Cambsquarters <sup>2</sup>		C	C.	C -	C	С	С	•	
Morningglory: tall <sup>8</sup>		•	R	· R	R	R	•	•	
pitted,		•	$\mathcal{R}$	R	R	C	•	•	
ivyleaf <sup>8</sup> , entireleaf <sup>8</sup> ,		•	R	·R	R	R	•	•	
smallflower		•	•	•	c	c		•	
fustard	,	С	С	C	С	C	• .	•	
		-			~		~	~	
Nightshade: black, hairy		C C	C C.	c c	С С.	C	С	c c	
Pigweed, Carelessweed Purslane		c .	C.	c	c.	c	C	c	
	-	C.	C	c	C	C	c	c	
Pusley, Florida		C			. •			C	
Ragweed, common <sup>2</sup>		C	C		R	C	C	•	
Ragweed, giant		•	R	R	R	R	•	•	
Sicklepod		•	•	•	•	R	R	•	
Sida, prickly; Teaweed <sup>2</sup>	•	C	С	Ç	- C	- C	C	•	
Smartweed <sup>2</sup>		С	С	С	С	. C	С	•	
Starbur, bristly		•	•	•	•	Ċ	c	•	
Sunflower, common		•	•	R	С		•	•	
Velvetleaf, Buttonweed <sup>8</sup>		R	C	С	С	С	R	•	
Vaterhemp		C.	c		C			C	
Action of the state of the stat		· ·	<u>.                                    </u>	· ·		- C			
					general contracts	And a ser so the			ن برغه را در مرغه را
EDGE	The second section is a second				E)+'			SECULAR S	· CAN

- Use 4 quarts per acre of this product applied alone or in tank-mix combinations. Preplant incorporate only to reduce competition from this weed.—In areas of heavy weed infestation on corn only, apply an additional 2 quarts per acre of Micro Tech-any time from planting until corn is 5 inches tall for control of this weed. This sequential treatment must be made prior to emergence of the weed.
- For reduced competition from this weed with Micro-Tech alone, use 2.5 to 4 quarts of Micro-Tech per acre.
- Plant corn into freshly prepared seedbed. Apply 4 quarts of Micro-Tech per acre preemergence surface immediately after corn planting to reduce competition from this weed. Apply an additional 2 quarts of Micro-Tech per acre delayed preemergence 6 to 10 days after planting, but before wild proso-millet and corn-emerge. If weather conditions prevent the timely application of the delayed preemergence application, apply a labeled postemergence herbicide.
- Use a minimum of 3 to 4 quarts of Micro-Tech per acre and apply through center pivot irrigation or under sprinkler irrigation systems. DO NOT apply Micro-Tech plus atrazine tank mixture through center pivot irrigation systems.
- Use 3 to 4 quarts of Micro-Tech per acre applied alone or in tank mixture and apply preplant incorporated only for control on medium and fine-textured soils. When tank-mixed with Pursuit or Scepter, use 2 to 3 quarts of Micro-Tech per acre and preplant incorporate only. On coarse-textured soils with less than 3 percent organic matter, use 3 to 4 quarts of Micro-Tech per acre as a preemergence surface application to reduce competition from yellow nutsedge.
- Apply 2.5 to 3 quarts of Micro-Tech plus 1 to 2 quarts of atrazine 4L per acre. Preplant incorporated applications should be made immediately before planting. Preemergence surface applications should be applied to a freshly prepared seedbed. For best control, rotary hoe or initiate overhead irrigation (0.33 to 0.5 inch) within 24 hours of application.
- Use a minimum of 2.5 quarts of Micro-Tech per acre on coarse soils, or 3 to 4 quarts of Micro-Tech per acre on medium and fine soils when used alone or in tank mixture with Banvel, Canopy, Command, Preview, Sencor/Lexone or Treflan for control of this weed.
- For best results on these species when using Micro-Tech plus Scepter tank mixture, use preplant incorporated treatments.

NOTE: The 3-way tank mixture of Micro-Tech plus atrazine plus Bladex controls or reduces competition as specified for the respective weeds listed under the Micro-Tech plus atrazine and Micro-Tech plus Bladex recommendations.

Certain tank mixtures of Micro-Tech and broadleaf herbicides may be combined with applications of Roundup or Gramoxone Extra for control of many emerged weeds prior to corn, sorghum or soybean emergence. Refer to the Roundup or Gramoxone Extra label for a list of emerged weeds controlled by tank mixtures with these products.

TM Banvel is a trademark of Sandoz, Inc.

TM Canopy, Extrazine, Gemini, Lorox and Preview are trademarks of E.I. du Pont de Nemours and Company.

 $^{ extsf{TM}}$ Princep is a trademark of Ciba-Geigy Corporation.

TM Pursuit and TM Scepter are trademarks of American Cyanamid Company.

<sup>®</sup>Roundup is a registered trademark of Monsanto Company.

Read each of these sections of this label for essential product performance information.

USE THESE CONVENIENT SECTION MARKERS.

#### CROPS

CORN
SORGHUM
SOYBEANS
PEANUTS
BEANS
WOODY ORNAMENTALS

# CORN

# (All Types)

When making applications on corn, do not make more than two applications per year or exceed a total of 46 quarts of Micro-Tech per acre per year. Do not make more than one application or exceed 4 quarts of this product per acre per year on sweet corn.

NOTE: Postemergence sequential treatments may not exceed 2 quarts per agre.

# MICRO-TECH

Apply this product in water or sprayable fluid fertilizer solution for control of yellow nutsedge and the annual grasses and broadleaf weeds listed in the "WEEDS CONTROLLED" section of this label.

# APPROVED APPLICATION SYSTEMS

والمؤوولية وأواله فيتعربوا أساأسوارا والمهار

Ground—Broadcast boom; banded

ALL STATE OF THE S

09/17/96

23

apo 1096ry.doc

Aerial-Fixed wing; helicopter

Center Pivot Irrigation

Dry Bulk Fertilizer Impregnation

Reference: The "APPLICATION SYSTEMS" section of this label provides detailed information on the application of this product using the system selected.

# APPROVED APPLICATION METHODS

Preplant Incorporated—Apply this product within 7 days prior to planting and shallowly incorporate or Surface Blend into the upper 1 to 2 inches of soil. Irrigation within 10 days following planting may improve weed control.

Preemergence Surface—Apply this product after planting, before crop and weed emergence and within 5 days after last preplant tillage operation.

Postemergence Surface—This product may be applied after crop emergence to reduce competition from weeds listed as controlled on this label. Apply before corn exceeds 5 inches in height. Do not exceed 4 quarts per acre or make postemergence applications to sweet corn.

Minimize herbicide contact with the corn foliage since leaf burn may occur. Subsequent growth or yield should not be affected.

Weeds which are emerged at time of application are not controlled by this product. If weeds are emerged at application, shallowly cultivate or rotary hoe immediately to improve performance. Postemergence applications with sprayable fluid fertilizer are not recommended because severe crop injury may occur.

NOTE: The highest levels of weed control will be obtained when applications are made prior to the emergence of the crop and weeds.

Reference: The "APPLICATION TIMING AND METHODS" section of this label provides detailed information and procedures for the application timing and method selected.

Sequential Treatment—This product may be applied as two sequential treatments for improved control of hard-to-control weeds. The combined total application rate for the two treatments must not exceed 46 quarts per acre per year. The second treatment must be applied before the corn exceeds 5 inches in height. In a sequential program, no more than 2 quarts per acre may be applied after corn emerges.

RECOMMENDED RATES: Refer to the following tables for the recommended broadcast treatment rates for this product. Applications which are not consistent with recommendations in this label may result in unsatisfactory weed control or crop injury.

# Preplant Incorporated Application Rates

	BROADCAST RATE PER AC	RE (QUARTS) **
SOIL TEXTURAL GROUP*	Less than 3% organic matter	3% or more organic matter
	<del></del>	
Coarse	2.5	2.5
Medium	2.5 to 3	2.5 to 3
Fine	2.5 to 3	3 to 3.5
		•

- \*Refer to the "SOIL TEXTURE" section of this label to determine the corresponding soil textural group for the soil to be treated.
- \*\*Use the higher rate in the recommended range in areas of heavy weed infestation. Use 2.5 to 3.5 quarts per acre where furrow irrigation is used. Use a minimum of 3 quarts on coarse-textured soils for control of yellow nutsedge or red rice. Rates may be increased to a maximum of 4 quarts on any soil type when heavy infestations of yellow nutsedge or red rice are present.

# Preemergence Surface and Postemergence Surface Application Rates

SOIL	BROADCAST RATE PR	ER ACRE (QUARTS) **
TEXTURAL GROUP*	Less than 3% organic matter	3% or more organic matter
Coarse***	2 to 2.25	2 to 2.25
Medium	2 to 2.75	2 to 2.75
Fine	2 to 2.75	2.5 to 3.25

- \*Refer to the "SOIL TEXTURE" section of this label to determine the corresponding soil textural group for the soil to be treated.
- \*\*Use the higher rate in the recommended range in areas of heavy weed infestation. Use a minimum of 2.5 quarts of this product per acre on coarse soils and 3 to 4 quarts on medium or fine-textured soils to control black or hairy nightshade.
- \*\*\*When applied through center pivot irrigation or under sprinkler irrigation systems on coarse soils, use a minimum of 3 quarts per acre of this product.

NOTE: For postemergence surface treatment— When applied <u>sequentially</u> following <u>preemergence applications of Micro-Tech</u> or tank <u>mixtures</u> of Micro-Tech, the total amount of Micro-Tech applied alone or in combination must not exceed <u>46</u> quarts per acre per year <u>and no more than 2 quarts per acre may be applied sequentially after corn emerges</u>.

# MICRO-TECHT plus ATRAZINE (TANK MIXTURE)

Apply this tank mixture in water or sprayable fluid fertilizer solutions for control of yellow nutsedge and the annual grasses and broadleaf weeds listed in the "WEEDS CONTROLLED" section of this label.

DO NOT graze treated area or feed treated forage to livestock for 21 days following application of this mixture.

NOTE: The total amount of atrazine 4L must not exceed 3 quarts per acre per year.

# APPROVED APPLICATION SYSTEMS

Ground—Broadcast boom; banded

Aerial-Fixed wing; helicopter

Dry Bulk Fertilizer Impregnation

Reference: The "APPLICATION SYSTEMS" section of this label provides detailed information on the application of this tank mixture using the system selected.

#### APPROVED APPLICATION METHODS

Preplant Incorporated Apply this tank mixture within 7 days prior to planting and shallowly incorporate or Surface Blend into the upper 1 to 2 inches of soil.

Preemergence Surface—Apply this tank mixture after planting, before crop and weed emergence and within 5 days after last preplant tillage operation.

Postemergence Surface Apply this tank mixture after crop emergence until weeds reach the 2-leaf stage and the crop is no more than 5 inches tall. Applications made beyond the 2-leaf stage will not provide satisfactory weed control. Some leaf burn may occasionally occur when applied early postemergence to corn, but subsequent growth or yield should not be affected. Do not exceed 4 quarts per acre or make postemergence applications to sweet corn.

Postemergence applications with sprayable fluid fertilizer are not recommended because severe crop injury may occur.

When applied following Micro-Tech or tank mixtures of Micro-Tech, the total amount of Micro-Tech applied alone or in combination must not exceed 46 quarts per acre per year and no more than 2 quarts per acre may be applied sequentially after corn emerges.

Reference: The "APPLICATION TIMING AND METHODS" section of this label provides detailed information and procedures for the application timing and method selected.

. . . . .

NOTE: CORN, PEANUTS, SORGHUM OR SOYBEANS\* can be planted the year following use of this mixture.

\*There is a possibility of crop injury due to carryover of atrazine if soybeans or other nonlabeled crops are planted the following year. DO NOT plant soybeans the year following use of this tank mixture on furrow irrigated corn.

RECOMMENDED RATES: Refer to the following tables for the recommended broadcast treatment rates for this tank mixture. Applications which are not consistent with recommendations in this label may result in unsatisfactory weed control or crop injury.

## Preplant Incorporated Application Rates

SOIL	Less than 3% 3% or more organic matter organic matter		r	
TEXTURAL GROUP*	Micro-Tech +	atrazine 4L***	Micro-Tech +	atrazine 4L***
•				
Coarse	1.75 to 2.25	1.25 to 2	1.75 to 2.25	1.25 to 2
Medium	1.75 to 2.25	1.25 to 2	2.25 to 2.5	1.5 to 2
Fine	2.25 to 2.5	1.5 to 2	2.25 to 2.75	1.5 to 2

<sup>\*</sup>Refer to the "SOIL TEXTURE" section of this label to determine the corresponding soil textural group for the soil to be treated.

# Preemergence Surface and Postemergence Surface Application Rates

	BROADCAS	T RATE PER ACRE	(QUARTS) **	
SOIL	Less than 3% organic matter		3% or more organic matter	
TEXTURAL. GROUP*	Micro-Tech +	atrazine 4L***	Micro-Tech +	atrazine 4L***
Coarse Medium Fine	1.5 to 2 1.5 to 2 2 to 2.25	0.75 to 2 1 to 2 1.25 to 2	1.5 to 2 2 to 2.25 2 to 2.75	1 to 2 1.25 to 2 1.25 to 2

<sup>\*\*</sup>Use the higher rates in the recommended ranges in areas of heavy weed infestation.

<sup>\*\*\*</sup>Use rates listed in this label when using atrazine 4L. Use equivalent rates when using atrazine 80W or 90% dry flowable formulations. One quart of atrazine 4L equals 1.25 pounds of atrazine 80W or 1.1 pounds of atrazine 90% dry flowable.

- \*Refer to the "SOIL TEXTURE" section of this label to determine the corresponding soil textural group for the soil to be treated.
- \*\*Use the higher rates in the recommended ranges in areas of heavy weed infestation.
- \*\*\*Use rates listed in this label when using atrazine 4L. Use equivalent rates when using atrazine 80W or 90% dry flowable formulations. One quart of atrazine 4L equals 1.25 pounds of atrazine 80W or 1.1 pounds of atrazine 90% dry flowable.

NOTE: When applied under sprinkler irrigation systems on coarse soils, use 1 quart per acre of atrazine 4L and a minimum of 2 quarts per acre of Micro-Tech in this tank mixture.

# MICRO-TECH plus BANVEL (TANK MIXTURE)

# Field and Silage Corn Only

For use in ILLINOIS, IOWA, MINNESOTA and WISCONSIN on level or flat-planted field corn on fine-textured (silty clay loam, clay loam, sandy clay, silty clay or clay) soils with more than 4 percent organic matter.

Apply in water or sprayable fluid fertilizer solutions for control of the annual grasses and broadleaf weeds listed in the "WEEDS CONTROLLED" section of this label.

NOTE: Use on coarse or medium-textured soils or on fine-textured soils with 4 percent or less organic matter may result in crop injury and/or destruction.

#### APPROVED APPLICATION SYSTEMS

Ground—Broadcast boom; banded

NOTE: DO NOT apply by air or injection through center pivot irrigation systems.

Reference: The "APPLICATION SYSTEMS" section of this label provides detailed information on the application of this tank mixture using ground spray equipment.

# APPROVED APPLICATION METHODS

Preemergence Surface—Apply this tank mixture after planting, before crop and weeds emerge and within 5 days of last preplant tillage operation. Corn seeds must be planted 1-I/2 inches or deeper beneath the soil surface. Direct chemical contact with corn seed must be avoided since crop injury may result. Apply far enough behind planter equipment to avoid any incorporation by the planter wheel or other covering device. If corn seeds are planted less than 1-1/2 inches beneath the soil surface, delay application until corn has spiked.

09/17/96 apo1096ry.doc

Postemergence Surface—This tank mixture may be applied after crop emergence until weeds reach the 2-leaf stage and the crop is no more than 3 inches tall. Applications made beyond the 2-leaf stage will not provide satisfactory grass control. If rain does not occur within 3 days after application, rotary hoe immediately to control emerged weeds.

Some leaf burn may occasionally occur when applied early postemergence to corn, but this should not affect subsequent growth or yield. Postemergence applications with sprayable fluid fertilizer are not recommended because severe crop injury may occur.

Reference: The "APPLICATION TIMING AND METHODS" section of this label provides detailed information and procedures for the application timing and method selected.

NOTE: PREVENT DRIFT TO SOYBEANS OR OTHER DESIRABLE PLANTS. Do not use on furrow irrigated corn, or when corn is planted at the bottom of a furrow, utilizing lister, till or other similar planting methods. DO NOT incorporate prior to planting or corn emergence. If it is necessary to drag for leveling or rotary hoe to break soil crust, DO NOT disturb the soil more than 1/2 inch deep.

RECOMMENDED RATES: Refer to the following table for the recommended broadcast treatment rates for this tank mixture. Applications which are not consistent with recommendations in this label may result in unsatisfactory weed control or crop injury and/or destruction.

SOIL	BROADCAST RAT	E PER ACRE (QUARTS)	
TEXTURAL GROUP	More than 4% Micro-Tech	organic matter + Banvel	· · · · · · · · · · · · · · · · · · ·
Fine—silty clay loam through clay	2.5 to 3	0.5	

# MICRO-TECH<sup>2</sup> plus BLADEX (TANK MIXTURE)

Apply this tank mixture in water or sprayable fluid fertilizer solutions for control of yellow nutsedge and the annual grasses and broadleaf weeds listed in the "WEEDS CONTROLLED" section of this label.

# APPROVED APPLICATION SYSTEMS

Ground-Broadcast boom; banded

Dry Bulk Fertilizer Impregnation

n ng ting sanggagasang a diaga egip di

Reference: The "APPLICATION SYSTEMS" section of this label provides information on the application of this tank mixture using the system selected.

09/17/96

20

#### APPROVED APPLICATION METHODS

Preplant Incorporated—Apply this tank mixture within 7 days prior to planting and shallowly incorporate or Surface Blend into the upper 1 to 2 inches of soil.

Preemergence Surface—Apply this tank mixture after planting, before crop and weed emergence and within 5 days after last preplant tillage operation.

Reference: The "APPLICATION TIMING AND METHODS" section of this label provides detailed information and procedures for the application timing and method selected.

RECOMMENDED RATES: Refer to the following tables for the recommended broadcast treatment rates for this tank mixture. Applications which are not consistent with recommendations in this label may result in unsatisfactory weed control or crop injury.

# Preplant Incorporated Application Rates

	BROADO	CAST RATE PER ACRE	(QUARTS)	
SOIL	1% to 3% organic matter		3% or more organic matter	
	Micro-Tech <sup>®</sup> +	Bladex 4L***	Micro-Tech +	Bladex 4L***
Coarse**	1.75 to 2.25	1.2 to 1.4	1.75 to 2.25	1.4 to 1.8
Medium Fine	1.75 to 2.25 2.25 to 2.5	1.4 to 1.6 1.6 to 2	2.25 to 2.5 2.25 to 2.75	1.8 to 2.2 2 to 2.4

NOTE: See "INCORPORATION" instructions.

- \*Refer to the "SOIL TEXTURE" section of this label to determine the corresponding soil textural group for the soil to be treated.
- \*\*On coarse-textured soils containing less than 2% organic matter, use Micro-Tech plus Bladex only on sandy loam. Do not use on sand and loamy sand with less than 2% organic matter.
- \*\*\*Use equivalent rates listed in this label when using Bladex 80W or Bladex 90DF. One quart of Bladex 4L equals 1.25 pounds of Bladex 80W or 1.1 pounds of Bladex 90DF.

الأستناد فاستكواله المستحرين

#### BROADCAST RATE PER ACRE (QUARTS)

SOIL	1% to 3% organic matte	1% to 3% 3% or more organic matter	
TEXTURAL	Micro-Tech <sup>®</sup> +	Bladex	Bladex
GROUP*		4L***	Micro-Tech + 4L***
Coarse**	1.5 to 2	1 to 1.2	1.5 to 2 1.2 to 1.6
Medium	1.5 to 2	1.2 to 1.4	2 to 2.25 1.6 to 2
Fine	2 to 2.25	1.4 to 1.8	2 to 2.75 1.8 to 2.2

<sup>\*</sup>Refer to the "SOIL TEXTURE" section of this label to determine the corresponding soil textural group for the soil to be treated.

\*\*\*Use equivalent rates when using Bladex 80W or Bladex 90DF. One quart of Bladex 4L equals 1.25 lbs of Bladex 80W or 1.1 pounds of Bladex 90DF.

# MICRO-TECH<sup>a</sup> plus EXTRAZINE II (TANK MIXTURE)

Apply this tank mixture in water or sprayable fluid fertilizer solutions for control of yellow nutsedge and the annual grasses and broadleaf weeds listed for Micro-Tech plus Bladex in the "WEEDS CONTROLLED" section of this label.

DO NOT graze treated area or feed treated forage to livestock for 21 days following application of this tank mixture.

#### APPROVED APPLICATION SYSTEMS

Ground-Broadcast boom; banded

Reference: The "APPLICATION SYSTEMS" section of this label provides detailed information on the application of this tank mixture using the system selected.

# APPROVED APPLICATION METHODS

Preemergence Surface—Apply this tank mixture after planting, before crop and weed emergence and within 5 days after last preplant tillage operation.

Preplant Incorporated Apply this tank mixture within 7 days prior to planting and shallowly incorporate or Surface Blend into the upper 1 to 2 inches of soil.

<sup>\*\*</sup>On coarse-textured soils containing less than 2% organic matter, use Micro-Tech plus Bladex only on sandy loam. Do not use on sand and loamy sand with less than 2% organic matter.

Reference: The "APPLICATION TIMING AND METHODS" section of this label provides detailed information and procedures for the application timing and method selected.

NOTE: CORN, PEANUTS, SORGHUM OR SOYBEANS\* can be planted the year following use of this mixture.

\*There is a possiblity of crop injury due to carryover of atrazine if soybeans or other nonlabeled crops are planted the following year. DO NOT plant soybeans the year following use of this tank mixture on furrow irrigated corn.

RECOMMENDED RATES: Refer to the following tables for the recommended broadcast treatment rates for this tank mixture. Applications which are not consistent with recommendations in this label may result in unsatisfactory weed control or crop injury.

# Preplant Incorporated Application Rates

SOIL	1% to 3% organic matte	r	3% or more organic matte	r
TEXTURAL	Micro-Tech®+	ExtrazineII 4L***	Micro-Tech +	ExtrazineII 4L***
- 1	1.75 to 2.25 1.75 to 2.25	1.5 to 2	1.75 to 2.25 2.25 to 2.5	
	2.25 to 2.5	•	2.25 to 2.75	

NOTE: See "INCORPORATION" instructions.

- \*Refer to the "SOIL TEXTURE" section of this label to determine the corresponding soil textural group for the soil to be treated.
- \*\*On coarse-textured soils containing less than 2% organic matter, use Micro-Tech plus Extrazine II only on sandy loam. Do not use on sand and loamy sand with less than 2% organic matter.
- \*\*\*Use equivalent rates when using Extrazine II DF. One quart of Extrazine II 4L equals 1.1 pounds of Extrazine II DF.

09/17/96

# Surface Application Rates

		BROADCAST RATE	PER ACRE (QUARTS)	
SOIL	1% to 3% organic matter	<b>-</b>	3% or more organic matter	r
TEXTURAL GROUP*	Micro-Tech® +	Extrazine II 4L***	Micro-Tech +	Extrazine II 4L***
Coarse**	1.5 to 2	1.25 to 1.5	1.5 to 2	1.5 to 2
Medium	1.5 to 2	1.5 to 2	2 to 2.25	2 to 2.75
Fine	2 to 2.25	2 to 2.5	2 to 2.75	2.5 to 3

- \*Refer to the "SOIL TEXTURE" section of this label to determine the corresponding soil textural group for the soil to be treated.
- \*\*On coarse-textured soils containing less than 2% organic matter, use Micro-Tech plus Extrazine II only on sandy loam. Do not use on sand and loamy sand with less than 2% organic matter.
- \*\*\*Use equivalent rates when using Extrazine II DF. One quart of Extrazine II 4L equals 1.1 pounds of Extrazine II DF.

# MICRO-TECH plus MARKSMAN TM (TANK MIXTURE)

# Field and Silage Corn Only

For use in ILLINOIS, IOWA, MINNESOTA and WISCONSIN on level or flat-planted field corn on fine-textured (silty clay loam, clay loam, sandy clay, silty clay or clay) soils with more than 4 percent organic matter.

DO NOT graze treated area or feed treated forage to livestock for 21 days following application of this tank mixture.

Apply in water or sprayable fluid fertilizer solutions for control of the annual grasses and broadleaf weeds for Micro-Tech plus atrazine listed in the "WEEDS CONTROLLED" section of this label.

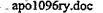
COTE: Use on coarse or medium-textured soils or on fine textured soils with 4 percent or less organic matter may result in crop injury and/or destruction.

#### APPROVED APPLICATION SYSTEMS

Ground—Broadcast boom; banded

NOTE: DO NOT apply by air or injection through center pivot irrigation systems.

09/17/96



Reference: The "APPLICATION SYSTEMS" section of this label provides detailed information on the application of this tank mixture using ground spray equipment.

#### APPROVED APPLICATION METHODS

Preemergence Surface—Apply this tank mixture after planting, before crop and weeds emerge and within 5 days of last preplant tillage operation. Corn seeds must be planted 1-1/2 inches or deeper beneath the soil surface. Direct chemical contact with corn seed must be avoided since crop injury may result. Apply far enough behind planter equipment to avoid any incorporation by the planter wheel or other covering device. If corn seeds are planted less than 1-1/2 inches beneath the soil surface, delay application until corn has spiked.

Postemergence Surface—This tank mixture may be applied after crop emergence until weeds reach the 2-leaf stage and the crop is no more than 5 inches tall. Applications made beyond the 2-leaf stage will not provide satisfactory grass control. If rain does not occur within 3 days after application, rotary hoe immediately to control emerged weeds.

Some leaf burn may occasionally occur when applied early postemergence to corn, but this should not affect subsequent growth or yield. Postemergence applications with sprayable fluid fertilizer are not recommended because severe crop injury may occur.

Reference: The "APPLICATION TIMING AND METHODS" section of this label provides detailed information and procedures for the application timing and method selected.

NOTE: CORN, PEANUTS, SORGHUM OR SOYBEANS\* can be planted the year following use of this mixture.

\*There is a possibility of crop injury due to carryover of atrazine if soybeans or other nonlabeled crops are planted the following year. DO NOT plant soybeans the year following use of this tank mixture on furrow irrigated corn.

NOTE: PREVENT DRIFT TO SOYBEANS OR OTHER DESIRABLE PLANTS. Do not use on furrow irrigated corn, or when corn is planted at the bottom of a furrow, utilizing lister, till or other similar planting methods. DO NOT incorporate prior to planting or corn emergence. If it is necessary to drag for leveling or rotary hoe to break soil crust, DO NOT disturb the soil more than 1/2 inch deep.

RECOMMENDED RATES: Refer to the following table for the recommended broadcast treatment rates for this tank mixture. Applications which are not consistent with recommendations in this label may result in unsatisfactory weed control or crop injury and/or destruction.

09/17/96 34 34 34 34 34 34 apo 1096ry.doc

1 5 1 5 A 25 T T ...

SOIL	BROADCAST RATE	PER ACRE
TEXTURAL GROUP	More than 4% o Micro-Tech <sup>®</sup> (quarts)	
Fine—silty clay loam through clay	2.5 to 3	3.5

TM Marksman is a trademark of Sandoz Ltd.

# MICRO-TECH plus PRINCEP . (TANK MIXTURE)

Apply this tank mixture in water or sprayable fluid fertilizer solutions for control of yellow nutsedge and the annual grasses and broadleaf weeds listed in the "WEEDS CONTROLLED" section of this label.

## APPROVED APPLICATION SYSTEMS

Ground-Broadcast boom, banded

Aerial-Fixed wing; helicopter

Dry Bulk Fertilizer Impregnation

Reference: The "APPLICATION SYSTEMS" section of this label provides information on the application of this tank mixture using the system selected.

## APPROVED APPLICATION METHODS

Preplant Incorporated Apply this tank mixture within 7 days prior to planting and shallowly incorporate or Surface Blend into the upper 1 to 2 inches of soil.

Preemergence Surface—Apply this tank mixture after planting, before crop emergence and within 5 days after last preplant tillage operation.

Reference: The "APPLICATION TIMING AND METHODS" section of this label provides detailed information and procedures for the application timing and method selected.

NOTE: LAND TREATED WITH PRINCEP SHOULD NOT BE PLANTED TO ANY CROP EXCEPT CORN FOR ONE YEAR FOLLOWING TREATMENT AS CROP INJURY MAY OCCUR. AFTER HARVEST OF TREATED CROP, PLOW AND THOROUGHLY TILL THE SOIL IN THE FALL OR SPRING TO MINIMIZE POSSIBLE INJURY TO SPRING SEEDED ROTATIONAL CROPS.

RECOMMENDED RATES: Refer to the following tables for the recommended broadcast treatment rates for this tank mixture. Applications which are not consistent with recommendations in this label may result in unsatisfactory weed control or crop injury.



# Preplant Incorporated Application Rates

	BROADCAST RATE PER	ACRE (QUARTS) **	
SOIL .	Less than 3% organic matter	3% or more organic matter	
TEXTURAL GROUP*	Princep Micro-Tech + 4L***	Micro-Tech +	Princep 4L***
Coarse—sandy	•	•	
loam only	1.75 to 2.25 1.25 to 2	1.75 to 2.25	1.25 to 2
Medium	1.75 to 2.25 1.25 to 2	2.25 to 2.5	1.5 to 2
Fine	2.25 to 2.5 1.5 to 2	2.25 to 2.75 ·	1.5 to 2

- \*Refer to the "SOIL TEXTURE" section of this label to determine the corresponding soil textural group for the soil to be treated.
- \*\* Use the higher rates in the recommended ranges in areas of heavy weed infestation.
- \*\*\* Use rates listed in this label when using Princep 4L. Use equivalent rates when using Princep 80W or 90% dry flowable formulations. One quart of the 4L formulation equals 1.25 pounds of the 80W formulation and 1.1 pounds of the 90% dry flowable formulations.

# Surface Application Rates

	BROA	DCAST RATE PER	ACRE (QUARTS) **	
SOIL	Less than 3% organic matter	-	3% or more organic matter	
TEXTURAL . GROUP*	Micro-Tech +	Princep 4L***	Micro-Tech +	Princep 4L***
Coarse sandy		· · ·		
loam only	1.5 to 2	0.75 to 2	1.5 to 2	1 to 2
Medium	1.5 to 2	1. to 2	2 to 2.25	1.25 to 2
Fine	2 to 2.25	1.25 to 2	2 to 2.75	1.25 to 2

<sup>\*</sup>Refer to the "SOIL TEXTURE" section of this label to determine the corresponding soil textural group for the soil to be treated.

<sup>\*\*</sup>Use the higher rates in the recommended ranges in areas of heavy weed infestation.

<sup>\*\*\*</sup>Use rates listed in this label using Princep 4L. Use equivalent rates when using Princep 80W or 90% dry flowable formulations. One quart of the 4L

formulation equals 1.25 pounds of the 80% formulation and 1.1 pounds of the 90% dry flowable formulations.

# MICRO-TECH plus ATRAZINE plus BLADEX (TANK MIXTURE)

Apply this tank mixture in water or sprayable fluid fertilizer solutions for control of yellow nutsedge and the annual grasses and broadleaf weeds listed for Micro-Tech plus Atrazine in the "WEEDS CONTROLLED" section of this label.

DO NOT graze treated area or feed treated forage to livestock for 21 days following application of this tank mixture.

#### APPROVED APPLICATION SYSTEMS

Ground Broadcast boom; banded

Reference: The "APPLICATION SYSTEMS" section of this label provides detailed information on the application of this tank mixture using the system selected.

# APPROVED APPLICATION METHODS

Preemergence Surface—Apply this tank mixture after planting, before crop and weed emergence and within 5 days after last preplant tillage operation.

Preplant Incorporated—Apply this tank mixture within 7 days prior to planting and shallowly incorporate or Surface Blend into the upper 1 to 2 inches of soil.

Reference: The "APPLICATION TIMING AND WITHOUS" section of this label provides detailed information and procedures for the application timing and method selected

NOTE: CORN, PEANUTS, SORGHUM OR SOYBEANS\* can be planted the year following use of this mixture.

\*There is a possiblity of crop injury due to carryover of atrazine if soybeans or other nonlabeled crops are planted the following year. DO NOT plant soybeans the year following use of this tank mixture on furrow irrigated corn.

RECOMMENDED RATES: Refer to the following tables for the recommended broadcast treatment rates for this tank mixture. Applications which are not consistent with recommendations in this label may result in unsatisfactory weed control or crop injury.

and the street with the street of the street

# Preplant Incorporated Application Rates

2.25 to 2.5

2.25 to 2.75

	BROADCAS	ST RATE PER ACRE (	QUARTS)			
	Less than 3% organic matter					
SOIL TEXTURAL GROUP*	Micro-Tech +	atrazine 4L** +	Bladex 4L***	,		
Coarse***	1.75 to 2.25 .	1	0.5 to 1			
Medium	1.75 to 2.25	1 to 1.25	1 to 1.25			
Fine	2.25 to 2.5	1.25 to 1.5	1 to 1.5			
	BROADCAS	ST RATE PER ACRE (	QUARTS)			
SOIL	3% or mo	ore organic matter				
TEXTURAL		atrazine	Bladex			
GROUP*	Micro-Tech +	4L** +	4L***			
Coarse***	1.75 to 2.25	1 to 1.25	1 to 1.25			

- \*Refer to the "SOIL TEXTURE" section of this label to determine the corresponding soil textural group for the soil to be treated.
- \*\*Use rates listed in this label when using atrazine 4L. Use equivalent rates when using atrazine 80W or 90% dry flowable formulations. One quart of atrazine 4L equals 1.25 pounds of atrazine 80W or 1.1 pounds of atrazine 90% dry flowable.

1.25 to 1.5

1.5 to 1.75

1 to 2

- \*\*\*Use equivalent rates when using Bladex 80W or Bladex 90DF. One quart of Bladex 4L equals 1.25 pounds of Bladex 80W or 1.1 pounds of Bladex 90DF.
- \*\*\*\*Do not use this mixture on sand or loamy sand soils with less than 2% organic matter.

NOTE: Use the higher rates in the recommended ranges in areas of heavy weed infestation.

Medium Fine

#### Surface Application Rates

	BROADCA	ST RATE PER ACRE (Q	UARTS)				
	Less th	Less than 3% organic matter					
SOIL TEXTURAL		atrazine .	. Bladex				
GROUP*	Micro-Tech +		4L***				
	<del></del>	,					
Coarse***	1.5 to 2	0.75	0.5 to 1				
Medium	1.5 to 2	0.75 to 1	· 1 to 1.25				
Fine	2 to 2.25	1 to 1.25	1 to 1.5				
	BROADCA	ST RATE PER ACRE (Q	UARTS)				
SOIL	. 3% or me	ore organic matter					
TEXTURAL		atrazine	Bladex				
GROUP*	Micro-Tech +	4L** +	4L***				
Coarse***	1.5 to 2	0.75 to 1	1 to 1.25				

\*Refer to the "SOIL TEXTURE" section of this label to determine the corresponding soil textural group for the soil to be treated.

0 2.25

to 2.75

\*\*Use rates listed in this label when using atrazine 4L. Use equivalent rates when using atrazine 80W or 90% dry flowable formulations. One quart of atrazine 4L equals 1.25 pounds of atrazine 80W or 1.1 pounds of atrazine 90% dry flowable.

1 to 1.25

1.25 to 1.5

1 to 2

1 to 2

- \*\*\*Use equivalent rates when using Bladex 80W or Bladex 90DF. One quart of Bladex 4L equals 1.25 pounds of Bladex 80W or 1.1 pounds of Bladex 90 DF.
- \*\*\*\*Do not use this mixture on sand or loamy sand soils with less than 2% organic matter.

NOTE: Use the higher rates in the recommended ranges in areas of heavy weed infestation.

# MICRO-TECH<sup>a</sup> plus ATRAZINE plus PROWL<sup>TM</sup> (TANK MIXTURE)

Apply this tank mixture in water or sprayable fluid fertilizer solutions for control of triazine-resistant lambsquarters and pigweed in addition to yellow nutsedge and the annual grasses and broadleaf weeds listed for Micro-Tech plus atrazine in the "WEEDS CONTROLLED" section of this label.

09/17/96

Medium Fine

Text to the second second

DO NOT graze treated area or feed treated forage to livestock for 21 days following application of this tank mixture.

#### APPROVED APPLICATION SYSTEMS

Ground—Broadcast boom; banded. Aerial—Fixed wing; helicopter.

Reference: The "APPLICATION SYSTEMS" section of this label provides information on the application of this tank mixture using the system selected.

## APPROVED APPLICATION METHOD

Preemergence Surface—Apply this tank mixture after planting, before crop and weed emergence and within 5 days after last preplant tillage operation.

DO NOT preplant incorporate this tank mixture as serious crop injury can result.

Reference: The "APPLICATION TIMING AND METHODS" section of this label provides detailed information and procedures for the application timing and method selected.

NOTE: CORN, PEANUTS, SORGHUM OR SOYBEANS\* can be planted the year following use of this mixture.

\*Thera is a possibility of crop injury due to carryover of atrazine if soybeans or other nonlabeled crops are planted the following year. DO NOT plant soybeans the year following use of this tank mixture on furrow irrigated corn.

RECOMMENDED RATES: Refer to the following tables for the recommended broadcast treatment rates for this tank mixture. Applications which are not consistent with recommendations in this label may result in unsatisfactory weed control or crop injury.

		ST RATE PER ACR		
SOIL	Less ch	an 3% organic m	accer	
TEXTURAL GROUP*	Micro-Tech +	atrazine 4L** +	Prowl	
Coars <del>e</del>	1.5 to 2	0.75 to 2	0.75	
Medium	1.5 to 2	1 to 2	0.75 to 1	
Fine	2 to 2.25	1.25 to 2	1	

Paragraphic Committee of the committee o

BROADCA	ST RATE PER ACE	E (QUARTS)	
3% or m	ore organic mat	ter	
Micro-Tech +	atrazine 4L** +	Prowl	
1.5 to 2	1 to 2	0.75 to 1	
2 to 2.25	1.25 to 2	<b>1</b>	•
2 to 2.75	1.25 to 2	1 ·	
	3% or m  Micro-Tech* +  1.5 to 2 2 to 2.25	3% or more organic mat  atrazine Micro-Tech* + 4L** +  1.5 to 2	Micro-Tech* + 4L** + Prowl  1.5 to 2

<sup>\*</sup>Refer to the "SOIL TEXTURE" section of this label to determine the corresponding soil textural group for the soil to be treated.

\*\*Use rates listed in this label when using atrazine 4L. Use equivalent rates when using atrazine 80W or 90% dry flowable formulations. One quart of atrazine 4L equals 1.25 pounds of atrazine 80W or 1.1 pounds of atrazine 90% dry flowable.

NOTE: Use the higher rates in the recommended ranges in areas of heavy weed infestation.

TM Prowl is a trademark of American Cyanamid Corporation.

# MICRO-TECH<sup>®</sup> plus BLADEX plus PROWL (TANK MIXTURE)

Apply this tank mixture in water or sprayable fluid fertilizer solutions for control of triazine-resistant lambsquarters and pigweed in addition to yellow nutsedge and the annual grasses and broadleaf weeds listed for Micro-Tech plus Bladex in the "WEEDS CONTROLLED" section of this label.

#### APPROVED APPLICATION SYSTEMS

Ground—Broadcast boom; banded

Reference: The "APPLICATION SYSTEMS" section of this label provides information on the application of this tank mixture using the system selected.

# APPROVED APPLICATION METHOD

Preemergence Surface Apply this tank mixture after planting, before crop and weed emergence and within 5 days after last preplant tillage operation.

DO NOT preplant incorporate this tank mixture as serious crop injury can result.

Reference: The "APPLICATION TIMING AND METHODS" section of this label provides detailed information and procedures for the application timing and method selected.

RECOMMENDED RATES: Refer to the following tables for the recommended broadcast treatment rates for this tank mixture. Applications which are not consistent with recommendations in this label may result in unsatisfactory weed control or crop injury.

	BROADCAS	T RATE PER ACRE	(QUARTS)	
	1% to 3%	organic matter		
SOIL TEXTURAL		Bladex	<u> </u>	
GROUP*	Micro-Tech + ·	4L***	+ Prowl .	
Coarse**	1.5 to 2	1 to 1.2	0.75 to 1	
Medium	1.5 to 2	1.2 to 1.4	0.75 to 1	
Fine	2 to 2.25	1.4 to 1.8	<b>1</b>	

# BROADCAST RATE PER ACRE (QUARTS)

TEXTURAL GROUP*	Micro	-Tech +	Bladex 4L***	+	Prowl	
Coarse**	1.5 to	0 2	1.2 to 1.6	·····•	0.75 to 1	
Medium	2 to	o 2.25 ·	1.6 to 2		1	
Fine	2 to	0 2.75	1.8 to 2.2	-	1	

<sup>\*</sup>Refer to the "SOIL TEXTURE" section of this label to determine the corresponding soil textural group for the soil to be treated.

NOTE: Use the higher rates in the recommended ranges in areas of heavy weed infestation.

# MICRO-TECH<sup>2</sup> plus ATRAZINE plus LINURON (TANK MIXTURE)

FOR USE ONLY EAST OF THE ROCKY MOUNTAINS.

Apply this tank mixture in water or sprayable fluid fertilizer solutions for control of triazine-resistant lambsquarters and pigweed in addition to the

<sup>\*\*</sup>Do not use this tank mixture on sand or loamy sand soils with less than 2% organic matter.

<sup>\*\*\*</sup>Use equivalent rates when using Bladex 80W or Bladex 90DF. One quart of Bladex 4L equals 1.25 pounds of Bladex 80W or 1.1 pounds of Bladex 90DF.

annual grasses and broadleaf weeds listed for Micro-Tech plus atrazine in the "WEEDS CONTROLLED" section of this label.

DO NOT graze treated area or feed treated forage to livestock for 21 days following application of this mixture.

#### APPROVED APPLICATION SYSTEMS

Ground-Broadcast boom; banded

Reference: The "APPLICATION SYSTEMS" section of this label provides information on the application of this tank mixture using the system selected.

# APPROVED APPLICATION METHOD

Preemergence Surface—Apply this tank mixture after planting, before crop and weed emergence and within 5 days after last preplant tillage operation.

Reference: The "APPLICATION TIMING AND METHODS" section of this label provides detailed information and procedures for the application timing and method selected.

NOTE: CORN, PEANUTS, SORGHUM OR SOYBEANS\* can be planted the year following use of this mixture.

\*There is a possibility of crop injury due to carryover of atrazine if soybeans or other nonlabeled crops are planted the following year. DO NOT plant soybeans the year following use of this tank mixture on furrow irrigated corn.

RECOMMENDED RATES: Refer to the following tables for the recommended broadcast treatment rates for this tank mixture. Applications which are not consistent with recommendations in this label may result in unsatisfactory weed control or crop injury.

•	BROADCAS	T RAT	E PER ACRE (Q	(UARTS)	
	Less tha	n 3%	organic matte	r	
SOIL TEXTURAL GROUP*	Micro-Tech	+	atrazine 4L** +	Linuron 4L***	
Coarse—sandy					1
loam only	1.5 to 2		0.75 to 2	0.33	
Medium	1.5 to 2		1 to 2	0.5	•
Fine	2 to 2.25	-	1.25 to 2	0.5	

	BROADCAST R	ATE PER ACRE (QU	JARTS)
SOIL	3% or more	organic matter	
TEXTURAL GROUP*	Micro-Tech +	atrazine 4L** +	Linuron 4L***
Coarse—sandy			
loam only	1.5 to 2	1 to 2	0.5
Medium	2 to 2.25	1.25 to 2	0.5
Fine	2 to 2.75	1.25 to 2	0.5

- \*Refer to the "SOIL TEXTURE" section of this label to determine the corresponding soil textural group for the soil to be treated.
- \*\* Use rates listed in this label when using atrazine 4L. Use equivalent rates when using atrazine 80W or 90% dry flowable formulations. One quart of atrazine 4L equals 1.25 pounds of atrazine 80W or 1.1 pounds of atrazine 90% dry flowable.
- \*\*\* Use the rates listed in this label when using linuron 4L. Use equivalent rates when using linuron 50WP or 50% dry flowable formulations. One quart of linuron 4L equals 2 pounds of linuron 50WP or 2 pounds of linuron 50% dry flowable.

NOTE: Use the higher rates in the recommended ranges in areas of heavy weed infestation.

# Conservation or Minimum Tillage Systems TANK MIXTURES

#### AT-PLANTING APPLICATIONS

When applied as directed under the conditions described, these tank mixtures control many emerged annual weeds, suppress many emerged perennial weeds and give preemergence control of many annual grasses and weeds when corn will be planted directly into a cover crop, established sod or in previous crop residues. These tank mixtures will not control regrowth from perennial weeds.

#### DO NOT APPLY BY AIP

Refer to specific product labels for crop rotation restrictions and cautionary statements of all products used in these tank mixtures.

For mixing instructions, see the "MIXING, SPRAYING AND HANDLING INSTRUCTIONS" section of this label.

Micro-Tech and the following tank mixtures can be tank mixed with Roundup, Gramoxone Extra and/or 2,4-D.

09/17/96.

	MICRO-TECH®
	MICRO-TECH plus ATRAZINE
=	MICRO-TECH plus BLADEX
=	MICRO-TECH plus EXTRAZINE II
	MICRO-TECH plus PRINCEP
=	MICRO-TECH plus ATRAZINE plus BLADEX
•	MICRO-TECH plus ATRAZINE plus PRINCEP

Apply these tank mixtures with Roundup or 2,4-D (amine or low-volatile ester) in 10 to 20 gallons of water or 10 to 60 gallons of nitrogen solution per acre, or these tank mixtures with Gramoxone Extra in 20 to 60 gallons of water or tlear liquid fertilizer per acre immediately before, during or after planting, but BEFORE CROP EMERGENCE. As density of stubble, crop residue or weeds increases, spray volume and rate should be increased within the recommended ranges to ensure complete coverage. In the absence of emerged vegetation, delete the Roundup, Gramoxone Extra or 2,4-D portion of these tank mixtures.

# APPROVED APPLICATION SYSTEMS

Ground - Broadcast boom

Reference: The "APPLICATION SYSTEMS" section of this label provides detailed information on the application of these products using the system selected.

# CONTROL OR SUPPRESSION OF EMERGED WEEDS

#### ATTENTION

AVCID DRIFT - EXTREME CARE MUST BE USED WHEN APPLYING THESE TANK MIXTURES TO PREVENT INJURY TO DESIRABLE PLANTS AND CROPS. Do not allow spray mist to drift since even minute quantites of spray can cause severe damage or destruction to nearby crops, plants or other areas on which treatment is not intended. Do not apply when winds are gusty or in excess of 5 mph or when other conditions, including lesser wind velocities, will allow drift to occur. When spraying avoid combinations of pressure and nozzle type that will result in fine particles (mist) which are more likely to drift.

#### ROUNDUP

Annual Weeds-Apply 1 to 1.5 pints of Roundup per acre in these tank mixtures when weeds are less than 6 inches tall. Use 2 pints of Roundup per acre for control of fall panicum, barnyardgrass, crabgrass and shattercane up to 2

inches tall; Pennsylvania smartweed up to 6 inches tall; other annual weeds 6 to 12 inches tall. For emerged annual weeds controlled, see the "WEEDS CONTROLLED" section of the label for Roundup.

Perennial Weeds—At normal application dates in minimum tillage systems, perennial weeds may not be at the proper stage of growth for control. See the "GENERAL INFORMATION" section of the label for Roundup for the proper stage of growth for perennial weeds. Use of 2 to 4 quarts of Roundup per acre in the above mixtures under these conditions provides top kill and reduces competition from many emerged perennial grasses and broadleaf weeds.

For emerged perennial weeds controlled see the "WEEDS CONTROLLED" section of the label for Roundup. To obtain control of perennial weeds, follow recommendations on the label for Roundup for stage of growth and rate of application.

USE OF THIS MIXTURE FOR BERMUDAGRASS OR JOHNSONGRASS CONTROL IS NOT RECOMMENDED.

NOTE: When using these tank mixtures, do not exceed 4 quarts of Roundup herbicide per acre.

Ammonium Sulfate-The addition of ammonium sulfate in the spray solution may increase the performance of Roundup tank mixtures on emerged annual weeds under adverse growing conditions. When using ammonium sulfate, add 2 percent dry ammonium sulfate by weight or 17 pounds per 100 gallons of water. Ammonium sulfate should be added to the water in the spray tank and completely dissolved prior to adding the herbicide or surfactant. Do not mix ammonium sulfate in fluid fertilizer solutions.

If ammonium sulfate is added directly to the spray tank, add slowly with agitation. Adding too quickly may clog outlet lines. Nozzle tip plugging may result from the use of low-quality ammonium sulfate. To determine quality, perform a jar test by adding 1/3 cup of ammonium sulfate to 1 gallon of water and agitate for one minute. If undissolved sediment is observed, predissolve the ammonium sulfate in water and filter prior to adding to the spray tank.

Following use of ammonium sulfate, thoroughly rinse the spray system with clean water to reduce corrosion.

Surfactants-Nonionic surfactants which are labeled for use with herbicides may be used with Roundup. Do not reduce rates of Roundup when adding surfactant. Use 0.5 percent surfactant concentration (2 quarts per 100 gallons of spray solution) when using surfactants which contain at least 50 percent active ingredient or a 1 percent surfactant concentration (4 quarts per 100 gallons of spray solution) for those surfactants containing less than 50 percent active ingredient. Read and carefully observe surfactant cautionary statements and other information appearing on the surfactant label.

#### GRAMOXONE EXTRA

When used as directed, Gramoxone Extra in labeled tank mixtures controls many emerged annual weeds and suppresses many emerged perennial weeds.

9/17/96

apo1096ry.doc

Broadcast Treatment—Apply 1.5 to 3 pints of Gramoxone Extra in these tank mixtures immediately before, during or after planting but BEFORE CROP EMERGENCE. Use 1.5 to 2 pints when weeds are 1 to 3 inches tall; 2 to 2.5 pints when weeds are 3 to 6 inches tall and 2.5 to 3 pints when weeds are 6 inches tall. This mixture may not control weeds taller than 6 inches. As density of stubble, crop residue or weeds increases, spray volume should be increased within the recommended range for complete coverage. Add a nonionic spreader surfactant (approved for use on crops) containing at least 75 percent surfactant active agent at 8 ounces per 100 gallons of diluted spray. REFER TO THE GRAMOXONE EXTRA LABEL FOR PRECAUTIONARY STATEMENTS.

2.4-D

When used as directed, 2,4-D in labeled tank mixtures controls many emerged annual and perennial broadleaf weeds. For emerged weeds controlled, see the "WEEDS CONTROLLED" section of the label for 2,4-D.

Broadcast Treatment-Apply 1 to 2 pints of 2,4-D (amine or low-volatile ester) in these tank mixtures. Applications should be made 7 to 14 days before planting or 3 to 5 days after planting but BEFORE CORN EMERGES. As density of stubble, crop residue or weeds increases, spray gallonage should be increased within the recommended range for complete coverage.

DO NOT use 2,4-D on light, sandy soils, or where soil moisture is inadequate for normal weed growth. Observe all precautions and limitations on the 2,4-D label booklet.

#### PREEMERGENCE WEED CONTROL

# MICRO-TECH®

For weeds controlled preemergence, see the "WEEDS CONTROLLED" section of this label on Micro-Tech. See the following table for recommended rates of Micro-Tech in this tank mixture on various soil types:

•	BROADCAST RATE PER ACRE (QUARTS)
SOIL TEXTURAL GROUP*	Micro-Tech <sup>®</sup>
Coarse	2.5
Medium	3
Fine	3 to 3.5

<sup>\*</sup>Refer to the "SOIL TEXTURE" section of this label to determine the corresponding soil textural group for the soil to be treated.

Use the higher rate of Micro-Tech in the recommended ranges in areas of heavy grass infestation, or when organic matter content is 3 percent or more.

# MICRO-TECH plus ATRAZINE

For weeds controlled preemergence, see the "WEEDS CONTROLLED" section of this label for Micro-Tech plus atrazine.

DO NOT graze treated area or feed treated forage to livestock for 21 days following application of this tank mixture.

See the following table for recommended rates of Micro-Tech plus atrazine in this tank mixture on various soil types.

Micro-Tech*		
	+ atrazine 4L**	
1.75 to 2	1 to 2	
2 to 2.5	1.2 to 2	
2.5 to 3	1.6 to 2	
•	1.75 to 2 2 to 2.5	1.75 to 2 1 to 2 2 to 2.5 1.2 to 2

<sup>\*</sup>Refer to the "SOIL TEXTURE" section of this label to determine the corresponding soil textural group for the soil to be treated.

Use the higher rate of Micro-Tech in the recommended ranges in areas of heavy grass infestation or when fall panicum or crabgrass will be present.

Use the higher rate of atrazine in the recommended ranges on soils with greater than 3% organic matter.

NOTE: CORN, PEANUTS, SORGHUM OR SOYBEANS\* can be planted the year following use of this mixture.

\*There is a possibility of crop injury due to carryover of atrazine if soybeans or other nonlabeled crops are planted the following year. DO NOT plant soybeans the year following use of this tank mixture on furrow irrigated corn.

# MICRO-TECH plus BLADEX

For weeds controlled preemergence, see the "WEEDS CONTROLLED" section of this label for this tank mixture.

See the following table for recommended rates of Micro-Tech plus Bladex in this tank mixture on various soil types.

<sup>\*\*</sup>Use rates listed in this label when using atrazine 4L. Use equivalent rates when using atrazine 80W or 90% dry flowable formulations. One quart of atrazine 4L equals 1.25 pounds of atrazine 80W or 1.1 pounds of atrazine 90% dry flowable.

	BROADCAST RATE I	ER ACRE (QUARTS)	
SOIL TEXTURAL GROUP*	Micro-Tech +	Bladex 4L**	-
Coarse—sandy	, 1		
loam only	1.75 to 2	1 to 1.6	
Medium	2 to 2.5	1.2 to 1.6	
Fine	2.5 'to 3	1.6 to 2.2	

<sup>\*</sup>Refer to the "SOIL TEXTURE" section of this label to determine the corresponding soil textural group for the soil to be treated.

Use the higher rate of Micro-Tech in the recommended ranges in areas of heavy grass infestation or when fall panicum or crabgrass will be present.

Use the higher rate of Bladex in the recommended ranges on soils with greater than 3% organic matter.

NOTE: Do not use this mixture on sand or loamy sand soils with less than 2% organic matter.

# MICRO-TECH" plus EXTRAZINE II

For weeds controlled preemergence, see the "WEEDS CONTROLLED" section of this label for Micro-Tech plus Bladex.

See the following table for recommended rates of Micro-Tech plus Extrazine II in this tank mixture on various soil types.

	BROADCAST RATE I	PER ACRE (QUARTS)	
SOIL TEXTURAL GROUP*	Micro-Tech®+	Extrazine II 4L***	
Coarse** Medium Fine	1.75 to 2.25 2 to 2.5 2.5 to 3	1.25 to 2 1.5 to 2.75 2 to 3	

<sup>\*</sup>Refer to the "SOIL TEXTURE" section of this label to determine the corresponding soil textural group for the soil to be treated.

<sup>\*\*</sup>Use equivalent rates when using Bladex 80W or Bladex 90DF. One quart of Bladex 4L equals 1.25 pounds of Bladex 80W or 1.1 pounds of Bladex 90 DF.

<sup>\*\*</sup>On coarse-textured soils containing less than 2% organic matter, use Micro-Tech plus Extrazine II only on sandy loam. Do not use on sand and loamy sand with less than 2% organic matter.

\*\*\*Use equivalent rates when using Extrazine II DF. One quart of Extrazine II 4L equals 1.1 pounds of Extrazine II DF.

Use the higher rate of Micro-Tech in the recommended ranges in areas of heavy grass infestation or when fall panicum or crabgrass will be present.

Use the higher rate of Extrazine II in the recommended ranges on soils with greater than 3% organic matter.

# MICRO-TECH plus PRINCEP

For weeds controlled preemergence see the "WEEDS CONTROLLED" section of the labels for Micro-Tech and Princep herbicides.

See the following table for recommended rates of Micro-Tech plus Princep in this tank mixture on various soil types.

BROADCAST RATE	PER ACRE (QUARTS)	
Micro-Tech <sup>®</sup>	+ Princep 4L**	
1.75 to 2	1 to 1.2	
2 to 2.5	1.2 to 1.6	
2.5 to 3	1.6 to 2.2	
	1.75 to 2 2 to 2.5	### BROADCAST RATE PER ACRE (QUARTS)  Micro-Tech* + Princep 4L**  1.75 to 2

<sup>\*</sup>Refer to the "SOIL TEXTURE" section of this label to determine the corresponding soil textural group for the soil to be treated.

Use the higher rate of Micro-Tech in the recommended ranges in areas of heavy grass infestation or when fall panicum or crabgrass will be present.

Use the higher rate of Princep in the recommended ranges on soils with greater than 3% organic matter.

NOTE: LAND TREATED WITH PRINCEP SHOULD NOT BE PLANTED TO ANY CROP EXCEPT CORN FOR ONE YEAR FOLLOWING TREATMENT AS CROP INJURY MAY OCCUR. AFTER HARVEST OF TREATED CROP, PLOW AND THOROUGHLY TILL THE SOIL IN THE FALL OR SPRING TO MINIMIZE POSSIBLE INJURY TO SPRING SEEDED ROTATIONAL CROPS.

# MICRO-TECH plus ATRAZINE plus BLADEX

This tank mixture may be applied for additional preemergence control of heavy weed infestations and/or hard-to-control weeds listed for Micro-Tech plus atrazine in the "WEEDS CONTROLLED" section of this label.

<sup>\*\*</sup>When using Princep 80W use equivalent rates. One quart of Princep 4L equals 1.25 pounds of Princep 80W.

DO NOT graze treated area or feed treated forage to livestock for 21 days following application of this tank mixture.

Refer to the following rate table to determine the recommended rates for this tank mixture on various soil types.

	BROADCAST	RATI	PER	ACRÌ	E (QUART	s)		
SOIL TEXTURAL GROUP*	Micro-Tech	+	atraz 4L**	ine	÷ ·		ladex L***	
Coarse***	1.75 to 2		0.75	to	1	. 1	to 1.25	
Medium	2 to 2.5		1	to	1.25	ı	to 2	
Fine	2.25 to 3		I	to	1.25	1	to 2	

- \*Refer to the "SOIL TEXTURE" section of this label to determine the corresponding soil textural group for the soil to be treated.
- \*\*Use rates listed in this label when using atrazine 4L. Use equivalent rates when using atrazine 80W or 90% dry flowable formulations. One quart of atrazine 4L equals 1.25 pounds of atrazine 80W or 1.1 pounds of atrazine 90% dry flowable.
- \*\*\*Use equivalent rates when using Bladex 80W or Bladex 90DF. One quart of Bladex 4L equals 1.25 pounds of Bladex 80W or 1.1 pounds of Bladex 90DF.
- \*\*\*\*DO NOT use this mixture on sand or loamy sand soils with less than 2% organic matter.

Use the higher rates in the recommended ranges in areas of heavy weed infestation.

NOTE: CORN, PEANUTS, SORGHUM OR SOYBEANS\* can be planted the year following use of this mixture.

\*There is a possibility of crop injury due to carryover of atrazine if soybeans or other nonlabeled crops are planted the following year. DO NOT plant soybeans the year following use of this tank mixture on furrow irrigated corn.

# MICRO-TECH® plus ATRAZINE plus PRINCEP

For additional preemergence control of heavy weed infestations and/or hard-to-control weeds, a three-way tank mixture of Micro-Tech herbicide plus atrazine plus Princep may be applied.

DO NOT graze treated area or feed treated forage to livestock for 21 days following application of this tank mixture.

Refer to the following rate table to determine the recommended rates for this tank mixture on various soil types.

SOIL	BROADCAST RA	TE PER ACRE. (QUA	ARTS)
TEXTURAL GROUP*	Micro-Tech +	atrazine 4L** +	Princep 4L**
Coarse	1.75 to 2	0.75 to 1	0.75 to 1
Medium	2 to 2.5	1 to 1.25	1 to 1.5
Fine	2.5 to 3	1 to 1.25	1 to 1.5

<sup>\*</sup>Refer to the "SOIL TEXTURE" section of this label to determine the corresponding soil textural group for the soil to be treated.

\*\*When using 4L formulations use the rates listed. Use equivalent rates when using 80W or 90% dry flowable formulations. One quart of the 4L formulation of these products equals 1.25 pounds of the 80W formulation. One quart of atrazine 4L or Princep 4L equals 1.1 pounds of the 90% dry flowable formulations of these products.

Use the higher rates of atrazine and Princep in the recommended ranges on soils with greater than 3% organic matter.

In areas of heavy grass infestation, use the higher rate of Micro-Tech in the recommended ranges when fall panicum, crabgrass or soils with greater than 3% organic matter will be present.

NOTE: LAND TREATED WITH PRINCEP SHOULD NOT BE PLANTED TO ANY CROP EXCEPT CORN FOR ONE YEAR FOLLOWING TREATMENT AS CROP INJURY MAY OCCUR. AFTER HARVEST OF TREATED CROP, PLOW AND THOROUGHLY TILL THE SOIL IN THE FALL OR SPRING TO MINIMIZE POSSIBLE INJURY TO SPRING SEEDED ROTATIONAL CROPS. CORN, PEANUTS, SORGHUM OR SOYBEANS\* CAN BE PLANTED THE YEAR FOLLOWING USE OF THIS MIXTURE.

\*There is a possibility of crop injury due to carryover of atrazine if soybeans or other nonlabeled crops are planted the following year.

DO NOT plant soybeans the year following use of this tank mixture on furrow irrigated corn.

#### EARLY PREPLANT APPLICATION

For use in no-till and other conservation tillage systems in CONNECTICUT, DELAWARE, ILLINOIS, INDIANA, IOWA, KANSAS, KENTUCKY, MARYLAND, MASSACHUSETTS, MICHIGAN, MINNESOTA, MISSOURI, NEBRASKA, NEW JERSEY, NEW YORK, NORTH CAROLINA, OHIO, PENNSYLVANIA, SOUTH DAKOTA, VERMONT, VIRGINIA AND WISCONSIN.

If emerged weeds are present at the time of treatment, Roundup, Gramoxone

Extra or 2,4-D should be added to the product according to the directions for use on their respective product labels. If unsatisfactory weed control occurs (due to excessively dry or excessively wet conditions) following the earlier application, a postemergence application of an appropriate labeled grass

09/17/96 52 apo1096ry.doc

and/or broadleaf weed herbicide may be msem. If a postemergence treatment includes the herbicide used early preplant, do not exceed the labeled rate for corn on a given soil texture. Observe all precautions and limitations on the labels for Micro-Tech, Roundup, and Gramoxome Extra, 2,4-D and other postemergence herbicides before use of these products.

DO NOT apply tank mixtures containing Roundup, Gramoxone Extra or other contact herbicides by air.

# MICRO-TECE

This product, when applied in a single application or split application, will provide preemergence control or reduced competition of the annual grasses and broadleaf weeds listed in the "WEEDS CONTROLLED" section of this label.

#### APPROVED APPLICATION SYSTEMS

Ground - Broadcast boom

Aerial - Fixed wing; helicopter

Center Pivot Irrigation

Dry Bulk Fertilizer Impregnation

Reference: The "APPLICATION SYSTEMS" section of this label provides detailed information on the application of this product using the system selected.

#### RECOMMENDED RATE AND TIMING OF APPLICATION

Single application Application of this product should be made less than 30 days before planting but prior to weed emergence.

NOTE: Application on coarse soils should NOT be tade more than two weeks prior to planting.

Split application—Apply 60 percent of the recommended rate as a split application prior to weed emergence and no more than 45 days prior to planting and the remaining 40 percent at or immediately following planting but before crop emergence.

NOTE: For corn, a maximum seasonal application of 4 quarts per acre per year is allowed.

See the following table for recommended broadcast rates per acre for single and split applications.

SOIL	BROADCAST RATE PER ACRE (QUARTS)	
TEXTURAL GROUP*	Micro-Tech•	,
Coarse Medium	<b>2.5</b> The Third Th	
Fine	$(1, \dots, 1, 2, \dots, 2, 3, 5, \dots, 2, 2, \dots, 2, $	∵ .

\*Refer to the "SOIL TEXTURE" section of this label to determine the corresponding soil textural group for the soil to be treated.

In order-to provide broad spectrum weed control, both single and split applications of this product must be followed with a planned postemergence application of a labeled broadleaf and/or grass herbicide. Observe the directions for use, precautions and restrictions on the label of the postemergence herbicide before use of the product.

If emerged weeds exist at planting, the application of a contact herbicide or tillage is recommended when possible to eliminate existing weeds.

# MICRO-TECH<sup>\*</sup> plus ATRAZINE (TANK MIXTURE)

This tank mixture, when applied in a single application (alone or in a 3-way combination with Bladex or Princep), split application or as a sequential application to Bladex or Princep in early preplant programs, will provide preemergence control or reduced competition of the annual grasses and broadleaf weeds listed in the "WEEDS CONTROLLED" section of this label.

DO NOT graze treated area or feed treated forage to livestock for 21 days following application of this tank mixture.

#### APPROVED APPLICATION SYSTEMS

Ground - Broadcast boom

Aerial - Fixed wing; helicopter

Dry Bulk Fertilizer Impregnation

Reference: The "APPLICATION SYSTEMS" section of this label provides detailed information on the application of this product using the system selected.

# RECOMMENDED RATE AND TIMING OF APPLICATION

Single application—Application of this tank mixture should be made less than 30 days before planting but prior to weed emergence.

See the following table for recommended rates.

SOIL	BROADCAST RATE	ER ACRE	(QUARTS) **
TEXTURAL GROUP*	Micro-Tech <sup>®</sup>	. +	atrazine 4L
Coarse*	2 25 +0 2 5		2 25 to 3 5
	2.25.00 2.5		1.25 to 1.5 1.5 to 2
riedium .	.2.5 LO 3		1.5 to 2
Fine .	- 3 to 3.5	•	1.75 to 2.25

- \*Refer to the "SOIL TEXTURE" section of this label to determine the corresponding soil textural group for the soil to be treated.
- \*\*Use the lower rate where light weed infestation is expected and the higher rate where heavy weed infestation is expected.

If emerged weeds exist at planting, the application of a contact herbicide or tillage is recommended when possible to eliminate existing weeds.

This tank mixture may also be mixed in a 3-way combination with 1 to 1.25 quarts per acre of Princep or 1.5 to 2 quarts per acre of Bladex to provide improved control of fall panicum and crabgrass.

\*Applications on coarse soils should not be made more than 2 weeks prior to planting.

Split Application—Apply 60 percent of the recommended rate as a split treatment prior to weed energence and no more than 45 days prior to planting and the remaining 40 percent at or immediately following planting but before crop emergence.

FOR CONTROL OF FALL PANICUM, CRABGRASS OR BROADLEAF SIGNALGRASS, USE THE SEQUENTIAL APPLICATION OF THIS TANK MIXTURE FOLLOWING BLADEX OR PRINCEP.

See the following table for recommended rates.

SOIL	BROADCAST RATE	PER ACRE	(QUARTS) **	
TEXTURAL GROUP*	Micro-Tech*	+	atrazine 4L	
Coarse	2.25 to 2.5		1.25 to 1.5	
Medium	2.5 to 3		1.5 to 2	

- \*Refer to the "SOIL TEXTURE" section of this label to determine the corresponding soil textural group for the soil to be treated.
- \*\*Use the lower rate where light weed infestation is expected and the higher rate where heavy weed infestation is expected.

If emerged weeds exist at planting, the application of a contact herbicide or tillage is recommended when possible to eliminate existing weeds.

Sequential application—Application of this tank mixture following Bladex or Princep should be utilized for the control of fall panicum, crabgrass or broadleaf signalgrass. Apply 1.5 to 2 quarts per acre of Bladex or 1 to 1.25 quarts per acre of Princep prior to weed emergence and no more than 45 days prior to planting. At or immediately following planting, but before crop emergence, apply the recommended rate of this tank mixture.

Following applications of Bladex or Princep, see the following table for recommended rates.

SOIL	BROADCAST RATE	PER ACRE (QUARTS) **	
TEXTURAL GROUP*	Micro-Tech*	+ atrazine 4L	
Coarse	1.75 to 2.5	1 to 1.5	
Medium	2.25 to 2.75	1.25 to 1.75	
Fine	2.5 to 3	1.5 to 2	

<sup>\*</sup>Refer to the "SOIL TEXTURE" section of this label to determine the corresponding soil textural group for the soil to be treated.

If emerged weeds exist at planting, the application of a contact herbicide or tillage is recommended when possible to eliminate existing weeds.

Use rates listed in this label when using the 4L formulation of atrazine, Bladex or Princep. Use equivalent rates of the 80W or 90% dry flowable formulations of atrazine, Bladex or Princep. One quart of the 4L formulation of atrazine, Bladex or Princep equals 1.25 pounds of the 80W and 1.1 pounds of the 90% dry flowable formulations of atrazine, Bladex or Princep.

DO NOT use Bladex on coarse-textured soils or soils with less than 1 percent organic matter.

CORN, PEANUTS, SORGHUM (MILO) OR SOYBEANS can be planted the year following the use of this program. There is a possibility of crop injury due to carryover of atrazine if soybeans or other nonlabeled crops are planted the following year.

NOTE: Soil treated with Princep should not be planted to any crop except corn for one year following treatment as crop injury may occur. After harvest of the treated crop, plow and thoroughly till the soil in the fall or spring to minimize possible injury to spring seeded rotational crops.

# GRAIN SORGHUM (MILO)

When making applications on grain sorghum, do not make more than two applications per year or exceed a total of 4 quarts of Micro-Tech per acre per year.

Do not graze or harvest forage for 70 days following application of this product or tank mixtures of this product.

<sup>\*\*</sup>Use the lower rate where light weed infestation is exected and the higher rate where heavy weed infestation is expected.

#### MICRO-TECH®

Apply this product in water or sprayable fluid fertilizer solution for control of yellow nutsedge and the annual grasses and broadleaf weeds listed in the "WEEDS CONTROLLED" section of this label.

Preplant incorporated and preemergence surface applications must be made ONLY to grain sorghum planted with seed that has been properly treated with Screen® seed protectant or safener containing the active ingredient, flurazole.

Screen is a registered trademark of Monsanto Company.

APPROVED APPLICATION SYSTEMS

Center Pivot Irrigation

Aerial-Fixed wing; helicopter

Ground-Broadcast boom; banded

Dry Bulk Fertilizer Impregnation

Reference: The "APPLICATION SYSTEMS" section of this label provides detailed information on the application of this product using the system selected.

# APPROVED APPLICATION METHODS

Preplant Incorporated-Apply this product within 7 days prior to planting and shallowly incorporate or Surface Blend<sup>TM</sup> into the upper 1 to 2 inches of soil. Irrigation within 10 days following planting may improve weed control.

Preemergence Surface-Apply this product after planting, before crop and weed emergence, and within 5 days after last preplant tillage operation.

Reference: The "APPLICATION TIMING AND METHODS" sections of this label provides detailed information and procedures for the application timing and method selected.

RECOMMENDED RATES: Refer to the following table for the recommended broadcast treatment rates for this product. Applications which are not consistent with recommendations in this label may result in unsatisfactory weed control or crop injury.

# Preplant Incorporated Application Rates

SOIL	BROADCAST RATE PER ACRE (QUARTS)**
TEXTURAL GROUP*	Micro-Tech®
Coarse	2 to 2.5
Medium	2.5 to 2.75
Fine	2.5 to 3

- \*Refer to the "SOIL TEXTURE" section of this label to determine the corresponding soil textural group for the soil to be treated.
- \*\*Rates may be increased to a maximum of 4 quarts on any soil type when heavy infestation of yellow nutsedge is present.

# Preemergence Surface Application Rates

A TO THE STATE OF THE CONTROL OF THE STATE O

SOIL TEXTURAL GROUP*	BROADCAST RATE PER ACRE (QUARTS)**
	Micro-Tech <sup>®</sup>
Coarse	1.5 to 2
Medium	2 to 2.25
Fine	2 to 2.5

- \*Refer to the "SOIL TEXTURE" section of this label to determine the corresponding soil textural group for the soil to be treated.
- \*\*Use the higher rates in the recommended ranges in areas of heavy weed infestation.

NOTE: When applied through center pivot irrigation or under sprinkler irrigation systems, use a minimum of 3 quarts per acre of this product on coarse soils.

# MICRO-TECH® plus ATRAZINE (TANK MIXTURE)

Apply this tank mixture in water or sprayable fluid fertilizer solutions for control of yellow nutsedge and the annual grasses and broadleaf weeds listed in the "WEEDS CONTROLLED" section of this label.

Early preplant surface, preplant incorporated and preemergence surface applications must be made <u>ONLY</u> to grain sorghum planted with seed that has been properly treated with Screen seed protectant or a safener containing the active ingredient, flurazole.

NOTE: In Texas, use only in the Panhandle area and the fine textured soils of the Gulf Coast and Blacklands. In the Texas Panhandle and Oklahoma Panhandle,

apply this tank mixture as a preemergence surface application only. In the Texas Panhandle, Oklahoma Panhandle and the fine textured soils of the Gulf Coast and Blacklands of Texas, do not exceed 1.25 quarts of atrazine 4L per acre as crop injury may result due to atrazine.

Applications made to grain sorghum (milo) growing on alkali soils or where cuts, fills or erosion have exposed calcareous or alkali subsoils may result in crop injury.

#### APPROVED APPLICATION SYSTEMS

Aerial-Fixed wing; helicopter

Ground-Broadcast boom; banded

Dry Bulk Fertilizer Impregnation

Reference: The "APPLICATION SYSTEMS" section of this label provides detailed information on the application of this tank mixture using the system selected.

#### APPROVED APPLICATION METHODS '

Preplant Incorporated-Apply this tank mixture within 7 days prior to planting and shallowly incorporate or Surface Blend into the upper 1 to 2 inches of soil.

Preemergence Surface-Apply this tank mixture after planting, before crop and weed emergence and within 5 days after last preplant tillage operation.

Reference: The "APPLICATION TIMING AND METHODS" section of this label provides detailed information and procedures for the application timing and method selected.

NOTE: CORN, PEANUTS, SORGHUM OR SOYBEANS\* can be planted the year following use of this mixture.

\*There is a possibility of crop injury due to carry-over of atrazine if soybeans or other nonlabeled crops are planted the following year. DO NOT plant soybeans the year following use of this tank mixture on furrow irrigated milo.

RECOMMENDED RATES: Refer to the following tables for the recommended broadcast treatment rates for this tank mixture. Applications which are not consistent with recommendations in this label may result in unsatisfactory weed control or crop injury.

# Preplant Incorporated Application Rates

		BROADCAST RATE PER ACRE (QU	JARTS) **	
SOIL		Less than 1.5% organic matter	1.5% or more organic matter	
TEXTURAL GROUP*		Micro-Tech <sup>®</sup> +atrazine 4L***	Micro-Tech + atrazin 4L***	ie
Medium Fine 1.75	<del>-</del>	1.5 to 2 1 to 1.25 1.75 to 2 1 to 1.5	1.75 to 2 1 to 1.5 2 to 2.5 1.25 to	<b>,</b>

- \*Refer to the "SOIL TEXTURE" section of this label to determine the corresponding soil textural group for the soil to be treated.
- \*\*Use the higher rates in the recommended ranges in areas of heavy weed infestations, or for fields under irrigation.
- \*\*\*Use rates listed in this label when using atrazine 4L. Use equivalent rates when using atrazine 80W or 90% dry flowable formulations. One quart of atrazine 4L equals 1.25 pounds of atrazine 80W or 1.1 pounds of atrazine 90% dry flowable.

NOTE: Use 3 to 4 quarts of Micro-Tech per acre for control of yellow nutsedge or to reduce competition from the hard-to-control weeds listed on this label.

# Preemergence Surface Application Rates

SOIL TEXTURAL GROUP*		BROADCAST RATE PER ACRE  Less than 1.5%  organic matter					R ACRE (Ç	(QUARTS) **  1.5% or more  organic matter			
		Mic	ro-Te	ch®	+	atrazir 4L***	ne	Micro-Tech	+	atrazine 4L***	
Coarse (ex	xcept 1.9	5		0.75	to	1	1.5	to 1.75	0.75	to 1	
Medium Fine	1.5		1.75 2		to	1.25 1.5	1.5	to 2.25	ı	to 1.5 to 1.75	

- \*Refer to the "SOIL TEXTURE" section of this label to determine the corresponding soil textural group for the soil to be treated.
- \*\*Use the higher rates in the recommended ranges in areas of heavy weed infestations, or for fields under irrigation.
- \*\*\*Use rates listed in this label when using atrazine 4L. Use equivalent rates when using atrazine 80W or 90% dry flowable formulations. One

quart of atrazine 4L equals 1.25 pounds of atrazine 80W or 1.1 pounds of atrazine 90% dry flowable.

NOTE: When applied under sprinkler irrigation systems use a minimum of 2 quarts per acre of Micro-Tech and 1 quart per acre of atrazine 4L in this tank mixture on coarse soils.

In the Texas Panhandle, Oklahoma Panhandle and the fine textured soils of the Gulf Coast and Blacklands of Texas, do not exceed 1.25 quarts of atrazine 4L per acre as crop injury may result due to atrazine.

# Conservation or Minimum Tillage Systems TANK MIXTURES

# AT-PLANTING APPLICATIONS

Preemergence surface applications must be made ONLY to grain sorghum planted with seed that has been properly treated with Screen $^{\underline{0}}$  seed protectant or safener containing the active ingredient, flurazole.

When applied as directed under the conditions described, these tank mixtures control many emerged annual weeds, suppress many emerged perennial weeds and give preemergence control of many annual grasses and weeds when grain sorghum (milo) will be planted directly into a cover crop, established sod or in previous crop residues. These tank mixtures will not control regrowth from perennial weeds.

DO NOT APPLY BY AIR.

Refer to specific labels for crop rotation restriction and cautionary statements of all products used in the tank mixture.

For mixing instructions, see the "MIXING, SPRAYING AND HANDLING INSTRUCTIONS" section of this label.

Micro-Tech and the following tank mixtures can be tank mixed with Roundup or Gramoxone Extra.

MICRO-TECH®

#### MICRO-TECH plus ATRAZINE

Apply the tank mixtures with Roundup in 10 to 20 gallons of water or 10 to 60 gallons of nitrogen solution per acre, or the tank mixtures with Gramoxone Extra in 20 to 60 gallons of water or clear liquid fertilizer per acre immediately before, during or after planting, but BEFORE CROP EMERGENCE. As density of stubble, crop residue or weeds increases, spray gallonage and rate should be increased within the recommended ranges to insure complete coverage. In the absence of emerged vegetation, delete the Roundup or Gramoxone Extra portion of these tank mixtures.

M. T. CALLA

wegging a secret free open the law

#### APPROVED APPLICATION SYSTEMS

Ground-Broadcast boom

Reference: The "APPLICATION SYSTEMS" section of this label provides detailed information on the application of this product using the system selected.

# CONTROL OR SUPPRESSION OF EMERGED WEEDS

#### ATTENTION

AVOID DRIFT - EXTREME CARE MUST BE USED WHEN APPLYING THESE TANK MIXTURES TO PREVENT INJURY TO DESIRABLE PLANTS AND CROPS. Do not allow spray mist to drift since even minute quantities of spray can cause severe damage or destruction to nearby crops, plants or other areas on which treatment is not intended. Do not apply when winds are gusty or in excess of 5 miles per hour or when other conditions, including lesser wind velocities, will allow drift to occur. When spraying avoid combinations of pressure and nozzle type that will result in fine particles (mist) which are more likely to drift.

#### ROUNDUP®

Annual Weeds-Apply 1 to 1.5 pints of Roundup per acre in these tank mixtures when weeds are less the 6 inches tall. Use 2 pints of Roundup per acre for control of fall panicum, barnyardgrass, crabgrass and shattercane up to 2 inches tall; Pennsylvania smartweed up to 6 inches tall; other annual weeds 6 to 12 inches tall. For emerged annual weeds controlled, see the "WEEDS CONTROLLED" section of the label for Roundup.

Perennial Weeds-At normal application dates in minimum tillage systems, perennial weeds may not be at the proper stage of growth for control. See the "GENERAL INFORMATION" section of the label for Roundup for the proper stage of growth for perennial weeds. Use of 2 to 4 quarts of Roundup per acre in the above mixtures under these conditions provides top kill and reduces competition from many emerged perennial grasses and broadleaf weeds.

For emerged perennial weeds controlled, see the "WEEDS CONTROLLED" section of the label for Roundup. To obtain control of perennial weeds, follow the recommendations on the label for Roundup for stage of growth and rate of application.

USE OF THIS MIXTURE FOR BERMUDAGRASS OR JOHNSONGRASS CONTROL IS NOT RECOMMENDED.

NOTE: When using these tank mixtures, do not exceed 4 quarts of Roundup herbicide per acre.

Ammonium Sulfate-The addition of ammonium sulfate in the spray solution may increase the performance of Roundup tank mixtures on emerged annual weeds under adverse growing conditions. When using ammonium sulfate, add 2 percent dry ammonium sulfate by weight or 17 pounds per 100 gallons of water. Ammonium sulfate should be added to the water in the spray tank and completely

dissolved prior to adding the herbicide or surfactant. Do not mix ammonium sulfate in fluid fertilizer solutions.

If ammonium sulfate is added directly the spray tank, add slowly with agitation. Adding too quickly may clog outlet lines. Nozzle tip plugging may result from the use of low-quality ammonium sulfate. To determine quality, perform a jar test by adding 1/3 cup of ammonium sulfate to 1 gallon of water and agitate for one minute. If undissolved sediment is observed, predissolve the ammonium sulfate in water and filter prior to adding to the spray tank.

Following use of ammonium sulfate, thoroughly rinse the spray system with clean water to reduce corrosion.

Surfactants-Nonionic surfactants which are labeled for use with herbicides may be used with Roundup. Do not reduce rates of Roundup when adding surfactant. Use 0.5 percent surfactant concentrate (2 quarts per 100 gallons of spray solution) when using surfactants which contain at least 70 percent active ingredient or a 1 percent surfactant concentration (4 quarts per 100 gallons of spray solution) for those surfactants containing less than 70 percent active ingredient. Read and carefully observe surfactant cautionary statements and other information appearing on the surfactant label.

# GRAMOXONE EXTRATM

When used as directed, Gramoxone Extra in these tank mixtures controls many emerged annual weeds and suppresses many emerged perennial weeds.

Broadcast Treatment-Apply 1.5 to 3 pints of Gramoxone Extra per acre in these tank mixtures immediately before, during or after planting, but BEFORE CROP EMERGENCE. Use 1.5 to 2 pints when weeds are 1 to 3 inches tall, 2 to 2.5 pints when weeds are 3 to 6 inches tall and 2.5 to 3 pints when weeds are 6 inches tall. These mixtures may not control weeds taller than 6 inches. As density of stubble, crop residue or weeds increases, spray gallonage should be increased within the recommended range for complete coverage. Add a nonionic spreader surfactant (approved for use on crops) containing at least 75 percent surfactant active agent at 8 fluid ounces per 100 gallons of diluted spray. REFER TO THE GRAMOXONE EXTRA LABEL FOR PRECAUTIONARY STATEMENTS.

# PREEMERGENCE WEED CONTROL

#### MICRO-TECHS

For weeds controlled preemergence, see the "WEEDS CONTROLLED" section of this label. See the following table for recommended rates of Micro-Tech in this tank mixture on various soil types:

SOIL	BROADCAST	RATE PER ACRE	(QUARTS)	•	
TEXTURAL GROUP*	- ·. ·	Micro-Tech®		·	
Coarse		2 to 2.5			
Medium		2.5 to 2.75		-	
Fine		2.5 to 3			

<sup>\*</sup>Refer to the "SOIL TEXTURE" section of the label to determine the corresponding soil textural group for the soil to be treated.

Use the higher rate of Micro-Tech in the recommended ranges in areas of heavy grass infestation, or when organic matter content is 3 percent or more.

# MICRO-TECH® plus ATRAZINE

For weeds controlled preemergence, see the "WEEDS CONTROLLED" section of this label.

See the following table for recommended rates of Micro-Tech plus atrazine in this tark mixture on various soil types.

SOIL -	BROADCAST RATE PER	ACRE (QUARTS)
TEXTURAL GROUP*	Micro-Tech®	+ atrazine 4L**
Coarse—sandy		
loam only	1.5 to 2	0.75 to 1
Medium	1.75 to 2.25	1 to 1.25
Fine	2 to 2.5	1.25 to 1.5

<sup>\*</sup>Refer to the "SOIL TEXTURE" section of this label to determine the corresponding soil textural group for the soil to be treated.

Use the higher rate of Micro-Tech in the recommended ranges in areas of heavy grass infestation or when fall panicum or crabgrass will be present.

<sup>\*\*</sup>Use rates listed in this label when using atrazine 4L. Use equivalent rates when using atrazine 80W or 90% dry flowable formulations. One quart of atrazine 4L equals 1.25 pounds of atrazine 80W or 1.1 pounds of atrazine 90% dry flowable.

Use the higher rate of atrazine in the recommended ranges on soils with greater than 3 percent organic matter.

NOTE: CORN, PEANUTS, SORGHUM OR SOYBEANS\* can be planted the year following use of this mixture.

\*There is a possibility of crop injury due to carryover of atrazine if soybeans or other nonlabeled crops are planted the following year. DO NOT plant soybeans the year following use of this tank mixture on furrow irrigated corn.

# EARLY PREPLANT APPLICATIONS

Apply this tank mixture in water or sprayable fluid fertilizer as a single application within 30 days prior to planting. When making split applications, apply this tank mixture within 45 days prior to planting, followed by an additional application of Micro-Tech at planting. If emerged weeds are present at the time of the early preplant application or at-planting application, a labeled contact herbicide or tillage should be used. The at-planting application should be made before crop or weeds emerge. Minimize movement of treated soil out of the row or untreated soil to the surface during planting or weed control may be reduced. Do not use in coarse or fine textured soils.

RECOMMENDED RATES: Refer to the following tables for the recommended broadcast treatment rates for this tank mixture. Applications which are not consistent with recommendations in this label may result in unsatisfactory weed control or crop injury.

#### Early Preplant Application Rates

	. I	BROADCAST RATE PER ACE	RE (QUARTS)**	
,		Early application	At-planting application	
SOIL				
TEXTURAL			- <del>-</del>	
GROUP*	Micro-Tech	• + atrazine 4L	Micro-Tech	
SINGLE APPLICATION	,			
Coarse "		-		
(except sand)	2.25 to 3	1 to 1.25	•	
Medium	2.75 to 3	1.5 to 2	•	
SPLIT APPLICATION				
Coarse		•		
(except sand) .	1.75 to 2	1 to 1.5	0.75 to 1	
Medium	1.75 to 2	1.5 to 2	0.75 to 1	

<sup>\*</sup>Refer to the "SOIL TEXTURE" section of this label to determine the corresponding soil textural group for the soil to be treated.

\*\*Use the higher rate in the recommended range in areas of heavy weed infestation.

# SOYBRANS

When making applications on soybeans, do not make more than one application per year or exceed a total of 3 quarts of Micro-Tech per acre per year.

# MICRO-TECH

Apply one treatment of this product in water or sprayable fluid fertilizer solution for control of yellow nutsedge and the annual grasses and broadleaf weeds listed in the "WEEDS CONTROLLED" section of this label.

DO NOT feed forage, hay or straw from soybeans treated with this product or tank mixtures of this product. Do not ensile soybeans treated with this product.

#### APPROVED APPLICATION SYSTEMS

Ground-Broadcast boom; banded

Aerial-Fixed wing; helicopter

Center Pivot Irrigation

Dry Bulk Fertilizer Impregnation

Reference: The "APPLICATION SYSTEMS" section of this label provides detailed information on the application of this product using the system selected.

# APPROVED APPLICATION METHODS

Preplant Incorporated Apply this product within 7 days prior to planting and shallowly incorporate or Surface Blend into the upper 1 to 2 inches of soil.

Preemergence Surface—Apply this product after planting, before crop and weed emergence and within 5 days after last preplant tillage operation.

Reference: The "APPLICATION TIMING AND METHODS" section of this label provides detailed information and procedures for the application timing and method selected.

RECOMMENDED RATES: Refer to the following tables for the recommended broadcast treatment rates for this product. Applications which are not consistent with recommendations in this label may result in unsatisfactory weed control or crop injury.

# Preplant Incorporated Application Rates

SOIL	BROADCAST RATE PER ACRE	(QUARTS)**
TEXTURAL GROUP*	Less than 3% organic matter	3% or more organic matter
Coarse	2.5	2.5
Medium	2.5 to 3	2.5 to 3
Fine	2.5 to 3	3

<sup>\*</sup>Refer to the "SOIL TEXTURE" section of this label to determine the corresponding soil textural group for the soil to be treated.

#### Surface Application Rates

SOIL	BROADCAST RATE PER A	CRE (QUARTS) ** '	
TEXTURAL GROUP*	Less than 3% organic matter	3% or more organic matter	•
Coarse***	2 to 2.25	2 to 2.25	
Medium	2 to 2.75	2 to 2.75	
Fine	2 to 2.75 '	2.5 to 3	

<sup>\*</sup>Refer to the "SOIL TEXTURE" section of this label to determine the corresponding soil textural group for the soil to be treated.

# MICRO-TECH plus CANOPY (TANK MIXTURE)

Apply this tank mixture in water or sprayable fluid fertilizer solution for control of the annual grasses and broadleaf weeds in the "WEEDS CONTROLLED" section of this label.

NOTE: Observe all precautions and limitations on the Micro-Tech and Canopy labels, including precautions on soil pH, sensitive soybean varieties, minimum recropping interval and rotational guidelines.

09/17/96

<sup>\*\*</sup>Use the higher rate in the recommended range in areas of heavy weed infestation. Use a minimum of 3 quarts per acre on coarse-textured soils for control of yellow nutsedge or red rice.

<sup>\*\*</sup>Use the higher rate in the recommended range in areas of heavy weed infestation. Use a minimum of 2.5 quarts of this product per acre on coarse soils and 3 quarts on medium or fine-textured soils to control black or hairy nightshade.

<sup>\*\*\*</sup>When applied through center pivot irrigation or under sprinkler irrigation systems on coarse soils, use 3 quarts per acre of this product.

DO NOT plant rice or peanuts within 18 months after application of this tank mixture.

#### APPROVED APPLICATION SYSTEMS

#### Ground-Broadcast boom

Reference: The "APPLICATION SYSTEMS" section of this label provides detailed information on the application of this tank mixture using the system selected.

#### APPROVED APPLICATION METHODS

Preplant Incorporated—Apply this tank mixture within 7 days prior to planting and shallowly incorporate or Surface Blend into the upper 1 to 2 inches of soil. Preplant incorporation may cause slight soybean injury early, but soybeans should recover with no subsequent effect on growth or yield.

Preemergence Surface—Apply this tank mixture after planting, before crop and weed emergence and within 5 days after last preplant tillage operation.

Reference: The "APPLICATION TIMING AND METHODS" section of this label provides detailed information and procedures for application timing and method selected.

RECOMMENDED RATES: Refer to the following tables for the recommended broadcast treatment rates for this tank mixture. Applications which are not consistent with recommendations in this label may result in unsatisfactory weed control or crop injury.

# Preplant Incorporated Application Rates

			BRO	ADCAST RATE I	PER ACRE**		
	•	to 3% ic matte	r		3% to 5% organic matte	er	,
SOIL TEXTURAL GROUP*	Micro (quar	-Tech <sup>*</sup> ts)	+	Canopy (ounces)	Micro-Tech (quarts)	+	Canopy (ounces)
Coarse—loam sandy loam	y sand,		•				
only	2	to 2.5		6	2 to 2.5		8
Mealum***	2	to 2.5		8	2.25 to 2.75		10
Fine	2.25	to 2.75	•	10	2.5 to 3		12

<sup>\*</sup>Refer to the "SOIL TEXTURE" section of this label to determine the corresponding soil textural group for the soil to be treated. DO NOT APPLY TO SOIL WITH LESS THAN 1/2% organic matter.

<sup>\*\*</sup>Use the higher rate of Micro-Tech in the recommended ranges in areas of heavy grass infestation, heavy crop residue or when broadleaf signalgrass is present. See the "WEEDS CONTROLLED" section of this label for specific

rate recommendations on seedling johnsongrass, red rice and yellow nutsedge.

\*\*\*In southeast KS, southwest MO and northeast OK on soils with 1/2 to 3% organic matter, use 5 to 6 ounces Canopy per acre. On silt loam soils in TN and KY, use 6 to 8 ounces of Canopy per acre.

NOTE: In the states of IA, IL, IN, KS, MI, MO, MN, NE, OK, OH and WI on soils with 1/2 to 4% organic matter, reduced rates of Canopy are recommended for broadleaf weed control. Use 5 ounces of Canopy per acre on coarse soils (loamy sand and sandy loam only); 6 ounces on medium soils; and 6 to 7 ounces of fine soils. Do not apply to soils with greater than 6.8 pH or to soils with less than 1/2% organic matter or greater than 4% organic matter.

For improved control of heavy velvetleaf infestations, add 1/2 pint of Command herbicide per acre to this tank mixture and preplant incorporate. Observe all precautions and limitations on the Canopy and Command labels before using this tank mixture.

# Surface Application Rates

	BROADCAS'	BROADCAST RATE PER ACRE**					
SOIL :	1/2% to 3% organic matte	r	3% to 5% organic matte	r			
TEXTURAL GROUP*	Micro-Tech + (quarts)	Canopy (ounces)	Micro-Tech + (quarts)	Canopy (ounces)			
Coarse—loamy sa	and,	-					
only	1.75 to 2.25	6	i.75 to 2.25	8			
Medium***	1.75 to 2.25	8	2 to 2.5	10			
Fine	2 to 2.5	10	2.25 to 2.75	12			

- \*Refer to the "SOIL TEXTURE" section of this label to determine the corresponding soil textural group for the soil to be treated. DO NOT APPLY TO SOIL WITH LESS THAN 1/2% organic matter.
- \*\*Use the higher rate of Micro-Tech in the recommended ranges in areas of heavy grass infestation, heavy crop residue or when broadleaf signalgrass is present.
- \*\*\*In southeast KS, southwest MO and northeast OK on soils with 1/2 to 3% organic matter, use 5 to 6 ounces of Canopy per acre. On silt loam soils in TN and KY, use 6 to 8 ounces of Canopy per acre.

NOTE: In the states of IA, IL, IN, KS, MI, MO, MN, NE, OK, OH and WI on soils with 1/2 to 4% organic matter, reduced rates of Canopy are recommended for broadleaf weed control. Use 5 ounces of Canopy per acre on coarse soils (loamy sand and sandy loam only); 6 ounces on medium soils, and 6 to 7 ounces on fine soils. Do not apply to soils with greater than 6.8 pH or to soils with less than 1/2% organic matter or greater than 4% organic matter.

# MICRO-TECH Plus COMMAND (TANK MIXTURE)

Apply this tank mixture in water or sprayable fluid fertilizer solution for control of yellow nutsedge and the annual grasses and broadleaf weeds listed in the "WEEDS CONTROLLED" section of this label.

NOTE: Observe all precautions and limitations on the Micro-Tech and Command labels before use of this tank mixture.

# APPROVED APPLICATION SYSTEMS

Ground-Broadcast boom; banded

Reference: The "APPLICATION SYSTEMS" section of this label provides detailed information on the application of this tank mixture using the system selected.

#### APPROVED APPLICATION METHODS

Preplant Incorporated Apply this tank mixture within 7 days prior to planting and shallowly incorporate or Surface Blend into the upper 1 to 2 inches of soil.

Reference: The "APPLICATION TIMING AND METHODS" section of this label provided detailed information and procedures for application timing and method selected.

RECOMMENDED RATES: Apply 2 to 2.5 quarts of Micro-Tech plus 1 pint of Command per acre. In areas of heavy pigweed and lambsquarter infestation, use 2.5 to 3 quarts of Micro-Tech per acre in this tank mixture.

# MICRO-TECH plus GEMINI (TANK MIXTURE)

Apply this tank mixture in water or sprayable fluid fertilizer solution for control of the annual grasses and broadleaf weeds listed in the "WEEDS CONTROLLED" section of this label.

NOTE: Observe all precautions and limitations on the Micro-Tech and Gemini labels, including precautions on soil pH, minimum recropping interval and rotational guidelines.

DO NOT plant rice or peanuts within 18 months after application of this tank mixture.

#### APPROVED APPLICATIONS SYSTEMS

Ground—Broadcast boom; banded

Reference: The "APPLICATION SYSTEMS" section of this label provides detailed information on the application of this tank mixture using the system selected.

# APPROVED APPLICATION METHODS

Preemergence Surface—Apply this tank mixture after planting, before crop and weed emergence and within 5 days after last preplant tillage operation.

Reference: The "APPLICATION TIMING AND METHODS" section of this label provides detailed information and procedures for application timing and methods selected.

RECOMMENDED RATES: Refer to the following table for the recommended broadcast treatment rates for this tank mixture. Applications which are not consistent with recommendations in this label may result in unsatisfactory weed control or crop injury.

# Surface Application Rates

	BROADCAST RATE PER ACRE**  1/2% to 3% organic matter					
Coarse—sandy						
loam only	1.75 to 2.25	12 to 16				
Medium	1.75 to 2.25	16 to 20				
Fine	2 to 2.5	20 to 24				

<sup>\*</sup>Refer to the "SOIL TEXTURE" section of this label to determine the corresponding soil textural group for the soil to be treated.

MICRO-TECH plus LEXONE or MICRO-TECH plus SENCOR (TANK MIXTURE)

Apply one treatment of this tank mixture in water or sprayable fluid fertilizer solution for control of yellow nutsedge and the annual grasses and broadleaf weeds listed in the "WEEDS CONTROLLED" section of this label.

NOTE: DO NOT use on muck soils or on alkaline soils with greater than 7.4 pH. Crop injury may result if atrazine was applied the year preceding use of this tank mixture.

<sup>\*\*</sup>Use the higher rate of Micro-Tech in the recommended ranges in areas of heavy grass infestation, heavy crop residue or when broadleaf signalgrass is present. Use the higher rate of Gemini in the recommended ranges on soils with higher organic matter or heavy pressure from large, deep germinating weed seeds.

DO NOT REPLANT CROPS OTHER THAN SOYBEANS FOR 120 DAYS AFTER APPLICATION OF THESE TANK MIXTURES.

#### APPROVED APPLICATION SYSTEMS

Ground-Broadcast boom; banded

Aerial-Fixed wing; helicopter

Dry Bulk Fertilizer Impregnation

Reference: The "APPLICATION SYSTEMS" section of this label provides detailed information on the application of this tank mixture using the system selected.

# APPROVED APPLICATION METHODS

Preplant Incorporated—Apply this tank mixture within 7 days prior to planting and shallowly incorporate or Surface Blend into the upper 1 to 2 inches of soil. Preplant incorporation may cause slight soybean injury early, but soybeans should recover with no subsequent effect on growth or yield.

Preemergence Surface—Apply this tank mixture after planting, before crop and weed emergence and within 5 days after last preplant tillage operation.

Reference: The "APPLICATION TIMING AND METHODS" section of this label provides detailed information and procedures for application timing and method selected.

RECOMMENDED RATES: Refer to the following tables for the recommended broadcast treatment rates for this tank mixture. Applications which are not consistent with recommendations in this label may result in unsatisfactory weed control or crop injury.

#### Preplant Incorporated Application Rates

	BROADCAS	T RATE PER ACRE		
	Less than 3% organic matter		3% or more organic matter	
	Micro-Tech + (quarts)	Lexone 4L**or Sencor 4F** (pint)	Micro-Tech + (quarts)	Lexone 4L**or Sencor 4F** (pint)
Coarse—sandy				. 4
loam only	2 to 2.5	0.5	2 to 2.5	0.75
Medium	2 to 2.5	0.5 to 0.75	2.25 to 2.75	0.75
Fine	2.25 to 2.75	0.75 to 1	2.5 to 3	1

- \*Refer to the "SOIL TEXTURE" section of this label to determine the corresponding soil textural group for the soil to be treated.
- \*\*Use the rates listed in this label when using Lexone 4L or Sencor 4F. Use the equivalent rates when using the 50 WP or DF formulations of these products. One pint of Lexone 4L or Sencor 4F equals one pound of the corresponding 50 WP formulation or 2/3 pound of the corresponding DF formulation.
- \*\*\*Use the 3 quart per acre rate of Micro-Tech in areas of heavy weed infestation. Use 3 quarts of Micro-Tech when black or hairy nightshade, yellow nutsedge or red rice is present.

For improved control of heavy velvetleaf infestations, add 1/2 pint of Command per acre to this tank mixture and preplant incorporate. Observe all precautions and limitations on the Lexone, Sencor and Command labels before using this tank mixture.

NOTE: Do not use on coarse-textured soils. Do not use on medium or fine-textured soils with less than 1% organic matter. These mixtures, preplant incorporated, may cause slight soybean injury early, but the soybeans should recover and subsequent growth or yield should not be affected.

#### Surface Application Rates

	BROAD	CAST RATE PER AC	RE	
	Less than 3% organic matter		3% or more organic matter	
SOIL TEXTURAL GROUP*	Micro-Tech* (quarts)	Lexone 4L**or Sencor 4F** (pints)	Micro-Tech + (quarts)	Lexone 4L**or Sencor 4F** (pints)
Coarse—sandy loam only Medium Fine	1.75 to 2.25 1.75 to 2.25 2 to 2.5	0.5 0.5 to 0.75 0.75 to 1	1.75 to 2.25 2 to 2.5 2.25 to 2.75	0.75 0.75 1

- \*Refer to the "SOIL TEXTURE" section of this label to determine the corresponding soil textural group for the soil to be treated.
- \*\*Use the rates listed in this label when using Lexone 4L or Sencor 4F. Use the equivalent rates when using the 50 WP or DF formulations of these products. One pint of Lexone 4L or Sencor 4F equals one pound of the corresponding 50 WP formulation or 2/3 pound of the corresponding DF formulation.

NOTE: DO NOT use on sand or loamy sand soil. Use 1.5 pints of Lexone 4L or Sencor 4F per acre in this tank mixture when applying on heavy clay soils of the Mississippi Delta. Use a minimum of 2.5 quarts of Micro-Tech on coarse

soils and 3 quarts in this tank mixture on medium or fine-textured soils to control black or hairy nightshade.

# MICRO-TECH plus LINURON (TANK MIXTURE)

Apply one treatment of this tank mixture in water or sprayable fluid fertilizer solution for control of the annual grasses and broadleaf weeds listed in the "WEEDS CONTROLLED" section of this label.

NOTE: Plant seed at least 1-3/4 inches deep and DO NOT use on sand or loamy sand, or on soils with less than 1% organic matter, as crop injury may occur. DO NOT spray over the top of emerged soybeans.

#### APPROVED APPLICATION SYSTEMS

Ground-Broadcast boom; banded

Reference: The "APPLICATION SYSTEMS" section of this label provides detailed information on the application of this tank mixture using the system selected.

#### APPROVED APPLICATION METHODS

Preemergence Surface—Apply after planting, before crop and weed emergence and within 5 days after last preplant tillage operation.

Reference: The "APPLICATION TIMING AND METHODS" section of this label provides detailed information and procedures for application timing and method selected.

RECOMMENDED RATES: Refer to the following table for the recommended broadcast treatment rates for this tank mixture. Applications which are not consistent with recommendations in this label may result in unsatisfactory weed control or crop injury.

#### Surface Application Rates

	BROADCAST	RATE PER ACRE	(QUARTS)	
SOIL TEXTURAL GROUP*	1% to 3% organic matter			
	Micro-Tech +	linuron 4L**	Micro-Tech +	linuron 4L**
Coarse— sandy loam only	1.75 to 2.25	0.5	1.75 to 2.25	0.5 to 0.75
Medium	1.75 to 2.25	0.5 to 0.75	2 to 2.5	0.75 to 1
Fine	2 to 2.5	1	2.25 to 2.75	1.25 to 1.5

- \*Refer to the "SOIL TEXTURE" section of this label to determine the corresponding soil textural group for the soil to be treated.
- \*\*Use the rates listed when using linuron 4L. Use equivalent rates when using linuron 50WP or 50% dry flowable formulations. One quart of linuron 4L equals 2 pounds of linuron 50WP or 2 pounds of linuron 50% dry flowable.

# MICRO-TECH plus LOROX PLUS (TANK MIXTURE)

Apply this tank mixture in water or sprayable fluid fertilizer solution for control of annual grasses and broadleaf weeds listed in the "WEEDS CONTROLLED" section of this label.

NOTE: Observe all precautions and limitations on the labels for Micro-Tech and Lorox Plus, including precautions on soil pH, minimum recropping interval and rotational guidelines.

#### APPROVED APPLICATION SYSTEMS

Ground Broadcast boom; banded

Aerial-Fixed wing; helicopter

Reference: The "APPLICATION SYSTEMS" section of this label provides detailed information on the application of this tank mixture using the system selected.

#### APPROVED APPLICATION METHODS

Preemergence Surface—Apply this tank mixture after planting, before crop and weed emergence and within 5 days after last preplant tillage operation.

Reference: The 'APPLICATION TIMING AND METHODS" section of this label provides detailed information and procedures for application timing and method selected.

RECOMMENDED RATES: Refer to the following tables for the recommended broadcast treatment rates for this tank mixture. Applications which are not consistent with recommendations in this label may result in unsatisfactory weed control or crop injury.

#### Surface Application Rates

	BROADCAST RA	ATE PER ACRE**
	1/2% to 3% o	organic matter
SOIL TEXTURAL GROUP*	Micro-Tech (quarts)	+ Lorox Plus (ounces)
Coarse sandy		
loam only	1.75 to 2.25	12 to 14
Medium -	1.75 to 2.25	14 to 16
Fine	2 to 2.5	16 to 18
	•	

- \*Refer to the "SOIL TEXTURE" section of this label to determine the corresponding soil textural group for the soil to be treated.
- \*\*Use the higher rate of Micro-Tech in the recommended ranges in areas of heavy grass infestation, heavy crop residue or when broadleaf signalgrass is present. Use the higher rate of Lorox Plus in the recommended ranges on soils with higher organic matter or heavy pressure from large, deep germinating weed seeds.

### MICRO-TECH plus PREVIEW (TANK MIXTURE)

Apply this tank mixture in water or sprayable fluid fertilizer solution for control of annual grasses and broadleaf weeds listed in the "WEEDS CONTROLLED" section of this label.

NOTE: Observe all precautions and limitations on the labels for Micro-Tech and Preview, including precautions on soil pH, sensitive soybean varieties, minimum recropping interval and rotational guidelines.

#### APPROVED APPLICATION SYSTEMS

#### Ground-Broadcast boom

Reference: The "APPLICATION SYSTEMS" section of this label provides detailed information on the application of this tank mixture using the system selected.

#### APPROVED APPLICATION METHODS

Preplant Incorporated—Apply this tank mixture within 7 days prior to planting and shallowly incorporate or Surface Blend into the upper 1 to 2 inches of soil. Preplant incorporation may cause slight soybean injury early, but soybeans should recover with no subsequent effect on growth or yield.

Preemergence Surface—Apply this tank mixture after planting, before crop and weed emergence and within 5 days after last preplant tillage operation.

Reference: The "APPLICATION TIMING AND METHODS" section of this label provides detailed information and procedures for application timing and method selected.

RECOMMENDED RATES: Refer to the following tables for the recommended broadcast treatment rates for this tank mixture. Applications which are not consistent with recommendations in this label may result in unsatisfactory weed control or crop injury.

#### Preplant Incorporated Application Rates

			BROADCAST R	ATE PER ACRE**		•
		to 3% nic matte	<del></del>	3% to 5% organic matte	æ	
SOIL TEXTURAL GROUP*		o-Tech +	Preview (ounces)	Micro-Tech + (quarts)	Preview (ounces)	
Coarse— sandy loam only	2	to 2.5	6 .	2 to 2.5	7	
Medium	2	to 2.5	7	2.25 to 2.75	8	
Fine	2.25	to 2.75	8	2.5 to 3	و.	

<sup>\*</sup>Refer to the "SOIL TEXTURE" section of this label to determine the corresponding soil textural group for the soil to be treated. DO NOT APPLY TO SOIL WITH LESS THAN 1/2% organic matter.

For improved control of heavy velvetleaf infestations, add 1/2 pint of Command herbicide per acre to this tank mixture and preplant incorporate. Observe all precautions and limitations on the Preview and Command labels before using this tank mixture.

<sup>\*\*</sup>Use the higher rate of Micro-Tech in the recommended ranges in areas of heavy grass infestation, heavy crop residue or when broadleaf signalgrass is present. See the "WEEDS CONTROLLED" section of this label for specific rate recommendations on seedling johnsongrass, red rice and yellow nutsedge.

#### Surface Application Rates

	BROADCAST RATE PER ACRE**					
	1/2% to 3% organic matter	-	•	3% to organi	5% c matter	•
SOIL TEXTURAL GROUP*	Micro-Tech + (quarts)	Preview (ounces)		Micro-		Preview (ounces)
Coarse— sandy loam only	1.75 to 2.25	6 .		1.75 t	0 2.25	7
Medium	1.75 to 2.25	7		2 t	o 2.5	8
Fine	2 to 2.5	8		2.25 t	0 2.75	9

<sup>\*</sup>Refer to the "SOIL TEXTURE" section of this label to determine the corresponding soil textural group for the soil to be treated. DO NOT APPLY TO SOIL WITH LESS THAN 1/2% organic matter.

## MICRO-TECH plus PREVIEW plus LOROX PLUS (TANK MIXTURE)

Apply this tank mixture in water or sprayable fluid fertilizer solution for control of annual grasses and broadleaf weeds listed for Micro-Tech plus Preview in the "WEEDS CONTROLLED" section of this label.

NOTE: Observe all precautions and limitations on the labels for Micro-Tech, Preview and Lorox Plus, including precautions on soil pH, sensitive soybean varieties, minimum recropping interval and rotational guidelines.

#### APPROVED APPLICATION SYSTEMS

#### Ground-Broadcast boom

Reference: The "APPLICATION SYSTEMS" section of this label provides detailed information on the application of this tank mixture using the system selected.

#### APPROVED APPLICATION METHODS

Preplant Incorporated—Apply this tank mixture within 7 days prior to planting and shallowly incorporate or Surface Blend into the upper 1 to 2 inches of soil. Preplant incorporation may cause slight soybean injury early, but soybeans should recover with no subsequent effect on growth or yield.

<sup>\*\*</sup>Use the higher rate of Micro-Tech in the recommended ranges in areas of heavy grass infestation, heavy crop residue or when broadleaf signalgrass is present.

Preemergence Surface—Apply this tank mixture after planting, before crop and weed emergence and within 5 days after last preplant tillage operation.

Reference: The "APPLICATION TIMING AND METHODS" section of this label provides detailed information and procedures for application timing and method selected.

RECOMMENDED RATES: Refer to the following tables for the recommended broadcast treatment rates for this tank mixture. Applications which are not consistent with recommendations in this label may result in unsatisfactory weed control or crop injury.

#### Preplant Incorporated Application Rates

			BROADCAST	RATE	PER ACRE	**	•	
			1/2% to 3	1/2%	organic	matte	er	
SOIL TEXTURAL GROUP*		Micro (quar	-Tech <sup>*</sup>	<del></del>	Preview (ounces)	+	Lorox Plus (ounces)	
Coarse- sandy loam only	- :	2	to 2.5		3	•	6	
Medium		2	to 2.5		3.5		7	
Fine		2.25	to 2.75		4	-	8	•

<sup>\*</sup>Refer to the "SOIL TEXTURE" section of this label to determine the corresponding soil textural group for the soil to be treated. DO NOT APPLY TO SOIL WITH LESS THAN 1/2% organic matter.

For improved control of heavy velvetleaf infestations, add 1/2 pint of Command herbicide per acre to this tank mixture and preplant incorporate. Observe all precautions and limitations on the Preview and Command labels before using this tank mixture.

<sup>\*\*</sup>Use the higher rate of Micro-Tech in the recommended ranges in areas of heavy grass infestation, heavy crop residue or when broadleaf signalgrass is present. See the "WEEDS CONTROLLED" section of this label for specific rate recommendations on seedling johnsongrass, red rice and yellow nutsedge.

#### Surface Application Rates

	BROA	DCAS:	I RATE PER ACR	3 <b>*</b> *		
SOIL	1/2%	to 3	3 1/2% organic	matț	er	
TEXTURAL GROUP*	Micro-Tech (quarts)	*	Preview (ounces)	+	Lorox Plus (ounces)	
Coarse— sandy loam only	1.75 to 2.25		3		. 6	
Medium	1.75 to 2.25		3.5		7	
Fine	2 to 2.5		4		8	

- \*Refer to the "SOIL TEXTURE" section of this label to determine the corresponding soil textural group for the soil to be treated. DO NOT APPLY TO SOIL WITH LESS THAN 1/2% organic matter.
- \*\*Use the higher rate of Micro-Tech in the recommended ranges in areas of heavy grass infestation, heavy crop residue or when broadleaf signalgrass is present.

# MICRO-TECE plus PURSUIT (TANK MIXTURE)

Apply this tank mixture in water or sprayable fluid fertilizer solution for control of yellow nutsedge and the annual grasses and broadleaf weeds listed in the "WEEDS CONTROLLED" section of this label.

NOTE: Observe all precautions and limitations on the Micro-Tech and Pursuit labels before use of this tank mixture, including precautions on minimum recropping interval and rotational guidelines.

#### APPROVED APPLICATION SYSTEMS

Ground-Broadcast boom; banded

Reference: The "APPLICATION SYSTEMS" section of this label provides detailed information on the application of this tank mixture using the system selected.

#### APPROVED APPLICATION METRODS

Preplant Incorporated—Apply this tank mixture within 7 days prior to planting and shallowly incorporate or Surface Blend into the upper 1 to 2 inches of soil.

Preemergence Surface—Apply this tank mixture after planting, before crop and weed emergence and within 5 days after last preplant tillage operation.

Reference: The "APPLICATION TIMING AND METHODS" section of this label provides detailed information and procedures for application timing and method selected.

The state of the s

1.33

09/17/96

mo 1006ry doc

RECOMMENDED RATES: Refer to the following table for the recommended broadcast treatment rates for this tank mixture. Applications which are not consistent with recommendations in this label may result in unsatisfactory weed control or crop injury. See the "WEEDS CONTROLLED" section of this label for recommended rates and application methods for control of certain weeds.

	BROADCAST RA	TE PER ACRE**	•	
SOIL	Less than 3% 3% or more organic matter organic matter			
TEXTURAL GROUP*	Micro-Tech (quarts)	Micro-Tech (quarts)	+ Pursuit . (ounces)	
Coarse	1.5 to 2	1.5 to 2	. 4	
Medium	1.5 to 2	1.75 to 2.25	4	
Fine	1.75 to 2.25	2 to 2.5	4	

<sup>\*</sup>Refer to the "SOIL TEXTURE" section of this label to determine the corresponding soil textural group for the soil to be treated.

NOTE: Preplant incorporate this tank mixture for more consistent control of common cocklebur, common lambsquarters, jimsonweed, prickly sida, velvetleaf and sunflower, for reduced competition of morningglory and giant ragweed.

## MICRO-TECH<sup>\*</sup> plus SCEPTER (TANK MIXTURE)

Apply this tank mixture in water or sprayable fluid fertilizer solution for control of yellow nutsedge and the annual grasses and broadleaf weeds listed in the "WEEDS CONTROLLED" section of this label.

NOTE: Observe all precautions and limitations on the Micro-Tech and Scepter labels before use of this tank mixture, including precautions on minimum recropping interval and rotational guidelines.

#### APPROVED APPLICATION SYSTEMS

Ground-Broadcast boom; banded

Reference: The "APPLICATION SYSTEMS" section of this label provides detailed information on the application of this tank mixture using the system selected.

्रार्थ के उस राजा महाला के भारताल अन्य के प्रार्थ

<sup>\*\*</sup>Use the higher rate of Micro-Tech in the recommended ranges in areas of heavy grass infestation, heavy crop residue or when the following weeds are present: fall panicum, barnyardgrass, broadleaf signalgrass, seedling johnsongrass, red rice or yellow nutsedge.

#### APPROVED APPLICATION METHODS

Preplant Incorporated—Apply this tank mixture within 7 days prior to planting and shallowly incorporate or Surface Blend into the upper 1 to 2 inches of soil.

Preemergence Surface—Apply this tank mixture after planting, before crop and weed emergence and within 5 days after last preplant tillage operation.

Reference: The "APPLICATION TIMING AND METHODS" section of this label provides detailed information and procedures for application timing and method selected.

RECOMMENDED RATES: Refer to the following table for the recommended broadcast treatment rates for this tank mixture. Applications which are not consistent with recommendations in this label may result in unsatisfactory weed control or crop injury. See the "WEEDS CONTROLLED" section of this label for recommended rates and application methods for control of certain weeds.

	BROADCAST RA	ATE PER ACRE**	•	
	Less than 3% organic matter	3% or more organic matter		
SOIL TEXTURAL GROUP*	Micro-Tech <sup>*</sup> (quarts)	Micro-Tech + (quarts)	Scepter*** (pints)	
Coarse	1.5 to 2	1.5 to 2 <sub>.</sub>	1/2 to 2/3	
Medium	1.5 to 2	1.75 to 2.25	- 1/2 to 2/3	
Fine	1.75 to 2.25	2 to 2.5	1/2 to 2/3	

- \*Refer to the "SOIL TEXTURE" section of this label to determine the corresponding soil textural group for the soil to be treated.
- \*\*Use the higher rate of Micro-Tech in the recommended ranges in areas of heavy grass infestation, heavy crop residue or when the following weeds are present: fall panicum, barnyardgrass, broadleaf signalgrass, seedling johnsongrass, red rice or yellow nutsedge.
- \*\*\*Use the higher rate of Scepter in the recommended ranges when red rice, sicklepod, beggarweed or velvetleaf are present.

For improved control of heavy velvetleaf infestations, add 1/2 pint of Command herbicide per acre to this tank mixture and preplant incorporate. Observe all precautions and limitations on the Scepter and Command labels before use of this tank mixture.

# MICRO-TECH plus TREFLAN (TANK MIXTURE)

Apply this tank mixture in water solution for control of the annual grasses and broadleaf weeds listed in the "WEEDS CONTROLLED" section of this label.



#### APPROVED APPLICATION SYSTEMS

Ground Broadcast boom; banded

Reference: The "APPLICATION SYSTEMS" section of this label provides detailed information on the application of this tank mixture using the system selected.

#### APPROVED APPLICATION METHODS

Preplant Incorporated—Apply this tank mixture within 7 days prior to planting and shallowly incorporate or Surface Blend into the upper 1 to 2 inches of soil within 8 hours after application.

Reference: The "APPLICATION TIMING AND METHODS" section of this label provides detailed information and procedures for the application timing and method selected.

#### RECOMMENDED RATES:

Preplant Incorporated—Apply 2.5 to 3 quarts of Micro-Tech plus 0.5 quarts of Treflan 4EC per acre. Applications which are not consistent with the recommendations in this label may result in unsatisfactory weed control or crop injury.

# Conservation or Minimum Tillage Systems. TANK MIXTURES

### SOYBEANS ONLY AT-PLANTING APPLICATIONS

When applied as directed under the conditions described, these tank mixtures control many emerged annual weeds, suppress many emerged perennial weeds and give preemergence control of many annual grasses and weeds when soybeans will be planted directly into a cover crop, stale seedbed or in previous crop residues such as wheat stubble.

These tank mixtures will not control regrowth from perennial weeds.

DO NOT APPLY BY AIR.

Refer to specific product labels for crop rotation restrictions and cautionary statements of all products used in the tank mixture.

For mixing instructions, see the "MIXING, SPRAYING AND HANDLING INSTRUCTIONS" section of this label.

Micro-Tech and the following tank mixtures can be tank-mixed with Roundup and Gramoxone Extra.

09/17/96

	MICRO-TECH <sup>®</sup>	=
•	MICRO-TECH plus CANOPY	*
•	MICRO-TECH plus GEMINI	=
×	MICRO-TECH plus LEXONE	=
H	MICRO-TECH plus LINURON	
	MICRO-TECH plus LOROX PLUS	
11	MICRO-TECH plus PREVIEW	
	MICRO-TECH plus PREVIEW plus LOROX PLUS	
•	MICRO-TECH plus PURSUIT	=
	MICRO-TECH plus SCEPTER	
×	MICRO-TECH plus SENCOR	=

Apply these tank mixture with Roundup in 10 to 20 gallons of water or 10 to 60 gallons of nitrogen solution per acre, or these tank mixture with Gramoxone Extra in 20 to 60 gallons of water or clear liquid fertilizer per acre immediately before, during or after planting, but BEFORE CROP EMERGENCE. As density of stubble, crop residue or weeds increases, spray volume and rate should be increased within the recommended ranges to ensure complete coverage. In the absence of emerged vegetation, delete the Roundup or Gramoxone Extra portion of these tank mixtures.

#### APPROVED APPLICATION SYSTEMS

Ground - Broadcast boom

and the state of t

Reference: The "APPLICATION SYSTEMS" section of this label provides detailed information on the application of these products using the system selected.

CONTROL OR SUPPRESSION
OF EMERGED WEEDS

#### ATTENTION

AVOID DRIFT - EXTREME CARE MUST BE USED WHEN APPLYING THESE TANK MIXTURES TO PREVENT INJURY TO DESIRABLE PLANTS AND CROPS. Do not allow spray mist to drift since even minute quantites of spray can cause severe damage or destruction to nearby crops, plants or other areas on which treatment is not intended. Do not apply when wind are gusty or in excess of 5 mph or when other conditions, including lesser wind velocities, will allow drift to occur. When spraying, avoid combinations of pressure and nozzle type that will result in fine particles (mist) which are more likely to drift.

09/17/96

24

apo1096ry.doc

#### ROUNDUP®

Annual Weeds-Apply 1 to 1.5 pints of Roundup per acre in these tank mixtures when weeds are less than 6 inches tall. Use 2 pints of Roundup per acre for control of fall panicum, barnyardgrass, crabgrass and shattercane up to 2 inches tall; Pennsylvania smartweed up to 6 inches tall; other annual weeds 6 to 12 inches tall. For emerged annual weeds controlled, see the "WEEDS CONTROLLED" section of the label for Roundup.

Perennial Weeds-At normal application dates in minimum tillage systems, perennial weeds may not be at the proper stage of growth for control. See the "GENERAL INFORMATION" section of the label for Roundup for the proper stage of growth for perennial weeds. Use of 2 to 4 quarts of Roundup per acre in the above mixtures under these conditions provides top kill and reduces competition from many emerged perennial grasses and broadleaf weeds.

For emerged perennial weeds controlled, see the "WEEDS CONTROLLED" section of the label for Roundup. To obtain control of perennial weeds, follow recommendations on the label for Roundup for stage of growth and rate of application.

USE OF THESE MIXTURE FOR BERMUDAGRASS OR JOHNSONGRASS CONTROL IS NOT RECOMMENDED.

NOTE: When using these tank mixtures, do not exceed 4 quarts of Roundup herbicide per acre.

Ammonium Sulfate-The addition of ammonium sulfate in the spray solution may increase the performance of Roundup tank mixtures on emerged annual weeds under adverse growing conditions. When using ammonium sulfate, add 2 percent dry ammonium sulfate by weight or 17 pounds per 100 gallons of water. Ammonium sulfate should be added to the water in the spray tank and completely dissolved prior to adding the herbicide or surfactant. Do not mix ammonium sulfate in fluid fertilizer solutions.

If ammonium sulfate is added directly to the spray tank, add slowly with agitation. Adding too quickly may clog outlet lines. Nozzle tip plugging may result from the use of low-quality ammonium sulfate. To determine quality, perform a jar test by adding 1/3 cup of ammonium sulfate to 1 gallon of water and agitate for one minute. If undissolved sediment is observed, predissolve the ammonium sulfate in water and filter prior to adding to the spray tank.

Following use of ammonium sulfate, thoroughly rinse the spray system with clean water to reduce corrosion.

Surfactants-Nonionic surfactants which are labeled for use with herbicides may be used with Roundup. Do not reduce rates of Roundup when adding surfactant. Use 0.5 percent surfactant concentration (2 quarts per 100 gallons of spray solution) when using surfactants which contain at least 50 percent active ingredient or a 1 percent surfactant concentration (4 quarts per 100 gallons of spray solution) for those surfactants containing less than 50 percent active ingredient. Read and carefully observe surfactant cautionary statements and other information appearing on the surfactant label.

LOUIS TERROR AND A

#### GRAMOXONE EXTRA

When used as directed, Gramoxone Extra in labeled tank mixtures controls many emerged annual weeds and suppresses many emerged perennial weeds.

Broadcast Treatment—Apply 1.5 to 3 pints of Gramoxone Extra in this tank mixture immediately before, during or after planting but BEFORE CROP EMERGENCE. Use 1.5 to 2 pints when weeds are 1 to 3 inches tall, 2 to 2.5 pints when weeds are 3 to 6 inches tall and 2.5 to 3 pints when weeds are 6 inches tall. This mixture may not control weeds taller than 6 inches. As density of stubble, crop residue or weeds increase, spray volume should be increased within the recommended range for complete coverage. Add a nonionic spreader surfactant (approved for use on crops) containing at least 75 percent surface active agent. REFER TO THE LABEL FOR GRAMOXONE EXTRA FOR PRECAUTIONARY STATEMENTS.

#### PREEMERGENCE WEED CONTROL

#### MICRO-TECH"

For weeds controlled preemergence, see the "WEEDS CONTROLLED" section of this label for Micro-Tech. See the following table for recommended rates of Micro-Tech in this tank mixture on various soil types:

	BROADCAST RATE PER ACRE (QUARTS)
SOIL TEXTURAL GROUP*	Micro-Tech <sup>®</sup>
Coarse	2.5
Medium	3
Fine	3

\*Refer to the "SOIL TEXTURE" section of this label to determine the corresponding soil textural group for the soil to be treated.

Use the higher rate of Micro-Tech in the recommended ranges in areas of heavy grass infestation, or when organic matter content is 3 percent or more.

#### MICRO-TECH plus CANOPY

For weeds controlled preemergence, see the "WEEDS CONTROLLED" section of this label for Micro-Tech plus Canopy.

NOTE: Observe all precautions and limitations on the Micro-Tech and Canopy labels, including precautions on soil pH, sensitive soybean varieties and rotational crop restrictions.

See the following table for recommended rates of Micro-Tech and Canopy in this tank mixture.

09/17/96

	BROADCAST I	RATE PER ACRE**	
SOIL TEXTURAL GROUP*	Micro-Tech <sup>®</sup> (quarts)	+ Canopy (ounces)	
Coarse sandy	· · · · · · · · · · · · · · · · · · ·		
loam only	1.75 to 2.25	6	
Medium	2 to 2.5	8	
Fine	2.5 to 3 .	10	

<sup>\*</sup>Refer to the "SOIL TEXTURE" section of this label to determine the corresponding soil textural group for the soil to be treated.

#### MICRO-TECH® plus GEMINI

For weeds controlled preemergence, see the "WEEDS CONTROLLED" section of this label for Micro-Tech plus Gemini.

NOTE: Observe all precautions and limitations on the Micro-Tech and Gemini labels, including precautions on soil pH and rotational crop restrictions.

See the following table for recommended rates of Micro-Tech and Gemini in this tank mixture.

	BROADCAST	rate per ?	CRE**	
SOIL TEXTURAL GROUP*	Micro-Tech <sup>®</sup> (quarts)	+	Gemini (ounces)	
Coarse— sandy loam only	1.75 to 2.25		12 to 16	
Medium	2 to 2.5		16 to 20	
Fine	2.5 to 3	•	20 to 24	

<sup>\*</sup>Refer to the "SOIL TEXTURE" section of this label to determine the corresponding soil textural group for the soil to be treated.

<sup>\*\*</sup>Use the higher rate of Micro-Tech in areas of heavy weed infestation.

<sup>\*\*</sup>Use the higher rate of Micro-Tech and Gemini in areas of heavy weed infestation.

MICRO-TECH plus LEXONE

or

MICRO-TECH plus SENCOR

For weeds controlled preemergence, see the "WEEDS CONTROLLED" section of this label for Micro-Tech plus Lexone 4L or Sencor 4F.

See the following table for recommended rates of Micro-Tech plus Lexone 4L, or Micro-Tech plus Sencor 4F in this tank mixture on various soil types.

			BROADCAST	RATE	PER	ACRE	
SOIL TEXTURAL GROUP*		Micro	o-Tech <sup>®</sup> cts)		+	Lexone or Sencor (pints)	4F**
Coarse sandy loam	: <u></u> -	1.75	to 2.25		···	0.5 to	0 0.75
Medium		2	to 2.5			0.75 to	01
Fine		2.5	to 3			1 to	0 1.5***

- \*Refer to the "SOIL TEXTURE" section of this label to determine the corresponding soil textural group for the soil to be treated.
- \*\*Use the rates listed in this label when using Lexone 4L or Sencor 4F. Use the equivalent rates when using the 50WP or DF formulations of these products. One pint of Lexone 4L or Sencor 4F equals one pound of the corresponding 50WP formulation or 2/3 pound of the corresponding DF formulation.
- \*\*\*On the heavy clay soils of the Mississippi Delta, use 1.5 pints of Lexone 4L or Sencor 4F per acre.

Use the higher rate of Micro-Tech in the recommended ranges in areas of heavy grass infestation, or when fall panicum or crabgrass will be present.

Use the higher rate of Lexone or Sencor in the recommended ranges on soils with greater than 3 percent organic matter.

DO NOT use this mixture on sand or loamy sand soils as crop injury from Lexone or Sencor may occur.

DO NOT use on muck soils.

A WALL CARRIED AND STREET THE TE

DO NOT apply on alkaline soils with a pH greater than 7.4.

Crop injury may occur if atrazine was applied the year before use of this tank

DO NOT REPLANT CROPS OTHER THAN SOYBEANS FOR 120 DAYS AFTER APPLICATION OF THESE TANK MIXTURES.

Control of the second of the s

#### PREEMERGENCE WEED CONTROL

#### MICRO-TECH plus LINURON

For weeds controlled preemergence, see the "WEEDS CONTROLLED" section of this label for Micro-Tech plus linuron.

See the following table for recommended rates of Micro-Tech and linuron 4L in this tank mixture.

	BROADCAST RATE PER	ACRE	(QUARTS)
SOIL TEXTURAL GROUP*	Micro-Tech*	+	linuron 4L**
Coarse sandy loam only	1.75 to 2.25		0.5 to 0.75
Medium	. 2 to 2.5		0.75 to 1
Fine	2.5 to 3		1 to 1.5

<sup>\*</sup>Refer to the "SOIL TEXTURE" section of this label to determine the corresponding soil textural group for the soil to be treated.

\*\*Use the rates listed when using linuron 4L. Use equivalent rates when using linuron 50WP or 50 percent dry flowable formulations. One quart of linuron 4L equals 2 pounds of linuron 50WP or 2 pounds of linuron 50 percent dry flowable.

Use the higher rate of Micro-Tech in the recommended ranges in areas of heavy grass infestation, or when fall panicum or crabgrass will be present.

Use the higher rate of linuron 4L in the recommended ranges on soils with greater than 3% organic matter.

DO NOT use this tank mixture on sand or loamy sand, or on soil with less than 1 percent organic matter, as crop injury from linuron may occur.

NOTE: Do not feed soybean hay from treated crop.

#### MICRO-TECH plus LOROX PLUS

For weeds controlled preemergence, see the "WEEDS CONTROLLED" section of this label for Micro-Tech plus Lorox Plus.

NOTE: Observe all precautions and limitations on the labels for Micro-Tech and Lorox Plus, including precautions on soil pH and rotational crop restrictions.

See the following table for recommended rates of Micro-Tech and Lorox Plus in this tank mixture.

#### EBROADCAST RATE PER ACRE\*\*

SOIL TEXTURAL GROUP*	Micr (qua	o-Tech	+ Lorox Plus (ounces)
Coarse— sandy loam only	1.75	to 2.25	12 to 14
Medium	2	to 2.5	14 to 16
Fine	2.5	to 3	16 to 18

<sup>\*</sup>Refer to the "SOIL TEXTURE" section of this label to determine the corresponding soil textural group for the soil to be treated.

#### MICRO-TECH plus PREVIEW

For weeds controlled preemergence, see the "WEEDS CONTROLLED" section of this label for Micro-Tech plus Preview.

NOTE: Observe all precautions and limitations on the labels for Micro-Tech and Preview, including precautions on soil pH, sensitive soybean varieties and rotational crop restrictions.

See the following table for recommended rates of Micro-Tech and Preview in this tank mixture.

	BROADCAST I	RATE PER ACR	E**	
SOIL TEXTURAL GROUP*	Micro-Tech* (quarts)	+	Preview (ounces)	-
Coarse—sandy			•	
loam only	1.75 to 2.25		б	
Medium	. 2 to 2.5		7	
Fine	2.5 to 3		8	

<sup>\*</sup>Refer to the "SOIL TEXTURE" section of this label to determine the corresponding soil textural group for the soil to be treated.

#### MICRO-TECH plus PREVIEW plus LOROX PLUS

For weeds controlled preemergence, see the "WEEDS CONTROLLED" section of this label for Micro-Tech plus Preview.

<sup>\*\*</sup>Use the higher rate of Micro-Tech and Lorox Plus in areas of heavy weed infestation.

<sup>\*\*</sup>Use the higher rate of Micro-Tech in areas of heavy weed infestation.

NOTE: Observe all precautions and limitations on the labels for Micro-Tech,
Preview and Lorox Plus, including precautions on soil pH, sensitive soybean
varieties and rotational crop restrictions.

See the following table for recommended rates of Micro-Tech, Preview and Lorox-Plus in this tank mixture.

	BROADO	AST RA	TE PER ACRE**	k		
SOIL TEXTURAL GROUP*	Micro-Tech <sup>®</sup> (quarts)	+	Preview +	-	Lorox Plus (ounces)	<u> </u>
Coarse sandy					·	
loam only	1.75 to 2.2	5	3	•	5 .	
Medium	2 to 2.5		3.5		7	
Fine	2.5 to 3		4	.8	3	

<sup>\*</sup>Refer to the "SOIL TEXTURE" section of this label to determine the corresponding soil textural group for the soil to be treated.

#### MICRO-TECH plus PURSUIT

For weeds controlled preemergence, see the "WEEDS CONTROLLED" section of this label for Micro-Tech plus Pursuit.

NOTE: Observe all precautions and limitations on the Micro-Tech and Pursuit labels before use of this tank mixture, including minimum recropping interval and rotational guidelines.

See the following table for recommended rates of Micro-Tech and Pursuit in this tank mixture.

	BROADCAST F	RATE PER A	ACRE**	
SOIL TEXTURAL GROUP*	Micro-Tech <sup>®</sup> (quarts)	+	Pursuit (ounces)	
Coarse	1.75 to 2.25		· · · 4	· · · · · · · · · · · · · · · · · · ·
Medium	-2 to 2.5		4	
Fine	2.5 to 3		4	

<sup>\*</sup>Refer to the "SOIL TEXTURE" section of this label to determine the corresponding soil textural group for the soil to be treated.

<sup>\*\*</sup>Use the higher rate of Micro-Tech in areas of heavy weed infestation.

<sup>\*\*</sup>Use the higher rate of Micro-Tech in areas of heavy weed infestations.

#### MICRO-TECH plus SCKPTER

For weeds controlled preemergence, see the "WEEDS CONTROLLED" section of this label for Micro-Tech plus Scepter.

NOTE: Observe all precautions and limitations on the Micro-Tech and Scepter labels before use of this tank mixture, including minimum recropping interval and rotational guidelines.

See the following table for recommended rates of Micro-Tech and Scepter in this tank mixture.

SOIL TEXTURAL GROUP*	BROADCAST F	LATE PER A	ACRE**	
	Micro-Tech <sup>*</sup> (quarts)	+	Scepter (pints)	
Coarse	1.75 to 2.25		2/3	
Medium	2 to 2.5		2/3	
Fine	. 2.5 to 3		12/3	

<sup>\*</sup>Refer to the "SOIL TEXTURE" section of this label to determine the corresponding soil textural group for the soil to be treated.

#### EARLY PREPLANT APPLICATION

For use in no-till and other conservation tillage systems in CONNECTICUT, DELAWARE, ILLINOIS, INDIANA, IOWA, KANSAS, KENTUCKY, MARYLAND, MASSACHUSETTS, MICHIGAN, MINNESOTA, MISSOURI, NEBRASKA, NEW JERSEY, NEW YORK, NORTH CAROLINA, OHIO, PENNSYLVANIA, SOUTH DAKOTA, VERMONT, VIRGINIA AND WISCONSIN.

If emerged weeds are present at the time of treatment, Roundup, or Gramoxone Extra should be added to the product according to the directions for use on their respective product labels. If unsatisfactory weed control occurs (due to excessively dry or excessively wet conditions) following the earlier application, a postemergence application of an appropriate labeled grass and/or broadleaf weed herbicide may be used. If a postemergence treatment includes the herbicide used early preplant, do not exceed the labeled rate for corn on a given soil texture. Observe all precautions and limitations on the labels for Micro-Tech, Roundup, Gramoxone Extra and other postemergence herbicides before use of these products.

DO NOT apply tank mixtures containing Roundup, Gramoxone Extra or other contact herbicides by air.

<sup>\*\*</sup>Use the higher rate of Micro-Tech in areas of heavy weed infestation.

930f110

#### MICRO-TECH®

This product, when applied in a single application or split application, will provide preemergence control or reduced competition of the annual grasses and broadleaf weeds listed in the "WEEDS CONTROLLED" section of this label.

#### APPROVED APPLICATION SYSTEMS

Ground - Broadcast boom

Aerial - Fixed wing; helicopter

Center Pivot Irrigation

Dry Bulk Fertilizer Impregnation

Reference: The "APPLICATION SYSTEMS" section of this label provides detailed information on the application of this product using the system selected.

#### RECOMMENDED RATE AND TIMING OF APPLICATION

Single Application—Application of this product should be made less than 30 days before planting but prior to weed emergence.


NOTE: Application on coarse soils should NOT be made more than two weeks prior to planting.

Split Application—Apply 60 percent of the recommended rate as a split application prior to weed emergence and no more than 45 days prior to planting and the remaining 40 percent at or immediately following planting but before crop emergence.

See the following table for recommended broadcast rates per acre for single and split applications.

SOIL TEXTURAL . GROUP	BROADCAST 1	RATE PER ACRE (QUARTS)	,
		Micro-Tech	
Coarse		2.5	
Medium		3	
Fine		3.0	

In order to provide broad spectrum weed control, both single and split applications of this product must be followed with a planned postemergence application of a labeled broadleaf and/or grass herbicide. Observe the directions for use, precautions and restrictions on the label of the postemergence herbicide before use of these products.



If emerged weeds exist at planting, the application of a contact herbicide or tillage is recommended when possible to eliminate existing weeds.

# MICRO-TECH plus CANOPY (TANK MIXTURE)

This tank mixture, when applied in a single application or split application in a early preplant program, will provide preemergence control or reduced competition of the annual grasses and broadleaf weeds listed in the "WEEDS CONTROLLED" section of this label.

NOTE: Observe all precautions and limitations on the Micro-Tech and Canopy labels, including precautions on soil pH, sensitive soybean varieties, minimum recropping interval and rotational guidelines.

DO NOT plant rice or peanuts within 18 months after application of this tank mixture.

#### APPROVED APPLICATION SYSTEMS

Ground - Broadcast boom

Reference: The "APPLICATION SYSTEMS" section of this label provides detailed information on the application of this product using the system selected.

#### RECOMMENDED RATE AND TIMING OF APPLICATION

Single Application—Application of this product should be made less than 30 days before planting but prior to weed emergence.

NOTE: Application on coarse soils should  $\underline{\text{NOT}}$  be made more than two weeks prior to planting.

Split Application—Apply 60 percent of the recommended rate as a split application prior to weed emergence and no more than 45 days prior to planting and the remaining 40 percent at or immediately following planting but before crop emergence.

		BROADCAST RATE PER	ACRE**
SOIL TEXTURAL GROUP*		Micro-Tech + (quarts)	Canopy (ounces)
Coarse	•	2.5	6 to 8
Medium		2.5 to 3	8 to 10
Fine		3	10 to 12

<sup>\*</sup>Refer to the "SOIL TEXTURE" section of this label to determine the corresponding soil textural group for the soil to be treated.

\*\*Use the higher rate of Micro-Tech and Canopy in areas of heavy weed infestation.

If emerged weeds exist at planting, the application of a contact herbicide or tillage is recommended when possible to eliminate existing weeds.

#### MICRO-TECH<sup>®</sup> plus LOROX PLUS (TANK MIXTURE)

This tank mixture, when applied in a single application or split application in a early preplant program, will provide preemergence control or reduced competition of the annual grasses and broadleaf weeds listed in the "WEEDS CONTROLLED" section of this label.

NOTE: Observe all precautions and limitations on the Micro-Tech and Lorox Plus labels, including precautions on soil pH, sensitive soybean varieties, minimum recropping interval and rotational guidelines.

#### APPROVED APPLICATION SYSTEMS

Ground - Broadcast boom

The Automotive Building Control

Reference: The "APPLICATION SYSTEMS" section of this label provides detailed information on the application of this product using the system selected.

#### RECOMMENDED RATE AND TIMING OF APPLICATION

Single Application—Application of this product should be made less than 30 days before planting but prior to weed emergence.

NOTE: Application on coarse soils should  $\underline{\text{NOT}}$  be made more than two weeks prior to planting.

Split Application—Apply 60 percent of the recommended rate as a split application prior to weed emergence and no more than 45 days prior to planting and the remaining 40 percent at or immediately following planting but before crop emergence.

		BROADCAST RATE	PEP	CRE**
SOIL TEXTURAL GROUP*		Micro-Tech <sup>®</sup> (quarts)	-	+ Lorox Plus (ounces)
Coarse	=	2.5		12 to 14
Medium	•	2.5 to 3	-	14 to 16
Fine		3		16 to 18

960 110

\*Refer to the "SOIL TEXTURE" section of this label to determine the corresponding soil textural group for the soil to be treated.

\*\*Use the higher rate of Micro-Tech and Lorox Plus in areas of heavy weed infestation.

要用, Experimental Andrews (1995) (1995) (1995) (1995) (1995) (1995) (1995) (1995) (1995) (1995) (1995) (1995)

If emerged weeds exist at planting, the application of a contact herbicide or tillage is recommended when possible to eliminate existing weeds.

# MICRO-TECH® plus PREVIEW (TANK MIXTURE)

This tank mixture, when applied in a single application or split application in a early preplant program, will provide preemergence control or reduced competition of the annual grasses and broadleaf weeds listed in the "WEEDS CONTROLLED" section of this label.

NOTE: Observe all precautions and limitations on the Micro-Tech and Preview labels, including precautions on soil pH, sensitive soybean varieties, minimum recropping interval and rotational guidelines.

#### APPROVED APPLICATION SYSTEMS

Ground - Broadcast boom

Reference: The "APPLICATION SYSTEMS" section of this label provides detailed information on the application of this product using the system selected.

#### RECOMMENDED RATE AND TIMING OF APPLICATION

Single Application—Application of this product should be made less than 30 days before planting but prior to weed emergence.

NOTE: Application on coarse soils should  $\underline{\text{NOT}}$  be made more than two weeks prior to planting.

Split Application—Apply 60 percent of the recommended rate as a split application prior to weed emergence and no more than 45 days prior to planting and the remaining 40 percent at or immediately following planting but before crop emergence.

•	BROADCAST RATE	PER ACRE**	
SOIL TEXTURAL GROUP*	Micro-Tech (quarts)		
Coarse	2.5	6 to 7	
Medium '	2.5 to 3	7 to 8	
Fine	.3	8 to 9	

970H110

\*Refer to the "SOIL TEXTURE" section of this label to determine the corresponding soil textural group for the soil to be treated.

\*\*Use the higher rate of Micro-Tech and Preview in areas of heavy weed infestation.

If emerged weeds exist at planting, the application of a contact herbicide or tillage is recommended when possible to eliminate existing weeds.

# MICRO-TECH® plus PREVIEW plus LOROX PLUS (TANK MIXTURE)

This tank mixture, when applied in a single application in a early preplant program, will provide preemergence control or reduced competition of the annual grasses and broadleaf weeds listed in the "WEEDS CONTROLLED" section of this label.

NOTE: Observe all precautions and limitations on the Micro-Tech, Preview and Lorox Plus labels, including precautions on soil pH, sensitive soybean varieties, minimum recropping interval and rotational guidelines.

#### APPROVED APPLICATION SYSTEMS

Ground - Broadcast boom

Reference: The "APPLICATION SYSTEMS" section of this label provides detailed information on the application of this product using the system selected.

#### RECOMMENDED RATE AND TIMING OF APPLICATION

Single Application—Application of this product should be made less than 30 days before planting but prior to weed emergence.

NOTE: Application on coarse soils should  $\underline{\text{NOT}}$  be made more than two weeks prior to planting.

	BROA	BROADCAST RATE PER ACRE**			
SOIL TEXTURAL GROUP*	Micro-Tech* (quarts)	. +	Preview + (ounces)	Lorox Plus (ounces)	
Coarse	2.5		3	6	
Medium	2.5 to 3		3.5	7	
Fine	3 ´	•	4	8	

\*Refer to the "SOIL TEXTURE" section of this label to determine the corresponding soil textural group for the soil to be treated.

\*\*Use the higher rate of Micro-Tech in areas of heavy weed infestation.

If emerged weeds exist at planting, the application of a contact herbicide or tillage is recommended when possible to eliminate existing weeds.

#### MICRO-TECH<sup>®</sup> plus PURSUIT (TANK MIXTURE)

This tank mixture, when applied in a single application or split application in a early preplant program, will provide preemergence control or reduced competition of the annual grasses and broadleaf weeds listed in the "WEEDS CONTROLLED" section of this label.

NOTE: Observe all precautions and limitations on the Micro-Tech and Pursuit labels, including precautions on soil pH, sensitive soybean varieties, minimum recropping interval and rotational guidelines.

#### APPROVED APPLICATION SYSTEMS

Ground - Broadcast boom

Reference: The "APPLICATION SYSTEMS" section of this label provides detailed information on the application of this product using the system selected.

#### RECOMMENDED RATE AND TIMING OF APPLICATION

Single Application—Application of this product should be made less than 30 days before planting but prior to weed emergence.

NOTE: Application on coarse soils should  $\underline{\text{NOT}}$  be made more than two weeks prior to planting.

Split Application—Apply 60 percent of the recommended rate as a split application prior to weed emergence and no more than 45 days prior to planting and the remaining 40 percent at or immediately following planting but before crop emergence.

			BROADCAST RAT	E PER ACRE**	*	
SOIL TEXTURAL GROUP*		Micro-Tech <sup>*</sup> (quarts)	•	Pursuit (ounces)	s	
Coarse			2.5	. 4		
Medium		•	2.5 to 3	. 4	1	
Fine	_		3	4	1	



\*Refer to the "SOIL TEXTURE" section of this label to determine the corresponding soil textural group for the soil to be treated.

\*\*Use the higher rate of Micro-Tech in areas of heavy weed infestation.

If emerged weeds exist at planting, the application of a contact herbicide or tillage is recommended when possible to eliminate existing weeds.

# MICRO-TECH® plus SCEPTER (TANK MIXTURE)

This tank mixture, when applied in a single application or split application in a early preplant program, will provide preemergence control or reduced competition of the annual grasses and broadleaf weeds listed in the "WEEDS CONTROLLED" section of this label.

NOTE: Observe all precautions and limitations on the Micro-Tech and Scepter labels, including precautions on soil pH, sensitive soybean varieties, minimum recropping interval and rotational guidelines.

#### APPROVED APPLICATION SYSTEMS

Ground - Broadcast boom

Reference: The "APPLICATION SYSTEMS" section of this label provides detailed information on the application of this product using the system selected.

#### RECOMMENDED RATE AND TIMING OF APPLICATION

Single Application—Application of this product should be made less than 30 days before planting but prior to weed emergence.

NOTE: Application on coarse soils should NOT be made more than two weeks prior to planting.

Split Application—Apply 60 percent of the recommended rate as a split application prior to weed emergence and no more than 45 days prior to planting and the remaining 40 percent at or immediately following planting but before crop emergence.

	BROADCAST RATE	BROADCAST RATE PER ACRE**		
SOIL TEXTURAL GROUP*	Micro-Tech <sup>®</sup> (quarts)	+ Scepter (pints)		
Coarse	2.5	2/3		
Medium	2.5 to 3	. 2/3		
Fine	<b>3</b>	2/3		



\*Refer to the "SOIL TEXTURE" section of this label to determine the corresponding soil textural group for the soil to be treated.

\*\*Use the higher rate of Micro-Tech in areas of heavy weed infestation.

The second secon

If emerged weeds exist at planting, the application of a contact herbicide or tillage is recommended when possible to eliminate existing weeds.

om the later than a life of the first of the second

#### PKANUTS

When making applications on peanuts, do not make more than two applications per year or exceed a total of 3 quarts of Micro-Tech per acre per year.

Do not feed forage or hay from treated crop.

Control of the Contro

#### Micro-Tech®

Apply this product in water solution for control of yellow nutsedge and the annual grasses and broadleaf weeds listed in the "WEEDS CONTROLLED" section of this label.

#### APPROVED APPLICATION SYSTEMS

Ground-Broadcast boom; banded

Aerial-Fixed wing; helicopter

Center Pivot Irrigation .

Reference: The "APPLICATION SYSTEMS" section of this label provides detailed information on the application of this product using the system selected.

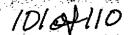
#### APPROVED APPLICATION METHODS

Preplant Incorporated\*-Apply within 7 days prior to planting and shallowly incorporate or Surface Blend into the upper 1 to 2 inches of soil. For control of Texas panicum, this application should be made as a tank mixture with a labeled rate of Balan EC, Prowl or Sonolan DF herbicide.

Preemergence Surface-Apply after planting, before crop and weed emergence and within 5 days after the last preplant tillage operation.

Ground-crack Surface-Apply this product at the ground-crack stage of peanuts.

Reference: The "APPLICATION TIMING AND METHODS" section of this label provides detailed information and procedures for application timing and method selected.



\*Incorporation on coarse soils may result in reduced length of weed control due to leaching with rainfall or irrigation. For improved control of yellow nutsecdge and labeled broadleaf weeds, a labeled sequential ground-crack herbicide application should be made.

Balan and Sonolan are trademarks of DowElanco Product Company.

RECOMMENDED RATES: Refer to the following table for recommended broadcast treatment rates for this product. Applications which are not consistent with recommendations in this label may result in unsatisfactory weed control or corp injury.

APPLICATION METHOD MIC	ro-tech <sup>®</sup> (quarts)	
Preplant Incorporated	.3	,
Preemergence or Ground-crack Surface	3	
מת	Y BEANS	<del></del>

When making applications on dry beans, do not make more than one application per year or exceed a total of 3 quarts of Micro-Tech per acre per year.

Do not feed forage or hay from treated erop.

#### Dry Beans (All Types)

FOR USE ONLY IN NEW YORK AND WEST OF THE MISSISSIPPI RIVER, EXCEPT IN KERN COUNTY, CALIFORNIA.

#### MICRO-TECH

Apply one treatment of this product in water solution for control of yellow nutsedge and the annual grasses and broadleaf weeds listed in the "WEEDS CONTROLLED" section of this label.

NOTE: DO NOT APPLY ON DRY BEANS AFTER PLANTING AS CROP INJURY MAY OCCUR. This product may delay crop maturity and/or reduce yield if cold, wet soil conditions occur after planting.

#### APPROVED APPLICATION SYSTEMS

Ground-Broadcast boom

Reference: The "APPLICATION SYSTEMS" section of this label provides detailed information on the application of this product using the system selected.

09/17/96



#### APPROVED APPLICATION METHODS

Preplant Incorporated Apply this product within 7 days prior to planting and shallowly incorporate or Surface Blend into the upper 1 to 2 inches of soil.

Reference: The "APPLICATION TIMING AND METHODS" section of this label provides detailed information and procedures for application timing and method selected

RECOMMENDED RATES: Apply 2.5 to 3 quarts of this product per acre and shallowly incorporate prior to planting. Use the higher rate in areas of heavy weed infestations, or when black or hairy nightshade or yellow nutsedge are present. Applications which are not consistent with recommendations in this label may result in unsatisfactory weed control or crop injury.

MICRO-TECH plus EPTAM (TANK MIXTURE) Dry Beans (All Types)

FOR USE ONLY IN MICHIGAN AND WEST OF THE MISSISSIPPI RIVER, EXCEPT IN KERN COUNTY, CALIFORNIA

Apply this tank mixture in water solution for control of yellow nutsedge and the annual grasses and broadleaf weeds listed in the "WEEDS CONTROLLED" section of this label.

NOTE: Read the label for Eptam thoroughly for rotational crop restrictions. This tank mixture may delay crop maturity and/or reduce yield if cold, wet soil conditions occur after planting.

#### APPROVED APPLICATION SYSTEMS

Ground-Broadcast boom

Reference: The "APPLICATION SYSTEMS" section of this label provides detailed information on the application of this tank mixture using the system selected.

#### APPROVED APPLICATION METHODS

Preplant Incorporated—Apply this tank mixture within 7 days prior to planting and shallowly incorporate into the upper 2 inches of soil immediately.

Reference: The "APPLICATION TIMING AND METHODS" section of this label provides detailed information and procedures for application timing and method selected.

RECOMMENDED RATES: Apply 2 to 3 quarts of Micro-Tech plus 2 to 3 pints of Eptam 7-E per acre. Use the higher recommended rate of Micro-Tech for this tank mixture when heavy weed infestations, black or hairy nightshade or yellow nutsedge are present. USE ONLY THE 2 QUART RATE OF MICRO-TECH IN MICHIGAN. Applications which are not consistent with recommendations in this label may result in unsatisfactory weed control or crop injury.



# MICRO-TECE plus TREFLAN (TANK MIXTURE) Dry Beans (All Types)

## FOR USE ONLY WEST OF THE MISSISSIPPI RIVER, EXCEPT IN KERN COUNTY, CALIFORNIA.

Apply one treatment of this tank mixture in water solution for control of yellow nutsedge and the annual grasses and broadleaf weeds listed in the "WEEDS CONTROLLED" section of this label.

NOTE: Read the label for Treflan thoroughly for rotational crop restrictions. This tank mixture may delay crop maturity and/or reduce yield if cold, wet soil conditions occur after planting.

#### APPROVED APPLICATION SYSTEMS

Ground-Broadcast boom

Reference: The "APPLICATION SYSTEMS" section of this label provides detailed information on the application of this tank mixture using the system selected.

#### APPROVED APPLICATION METHODS

Preplant Incorporated—Apply this tank mixture within 7 days prior to planting and shallowly incorporate into the upper 2 inches of soil within 8 hours after application.

Reference: The "APPLICATION TIMING AND METHODS" section of this label provides detailed information and procedures for application timing and method selected.

RECOMMENDED RATES: Apply 2.5 to 3 quarts of this product plus 1/2 quart of Treflan per acre. Use the higher rate of this product for this tank mixture in areas of heavy weed infestation, or when black or hairy nightshade or yellow nutsedge are present. Applications which are not consistent with recommendations in this label may result in unsatisfactory weed control or crop injury.

# MICRO-TECH Red Kidney Bean Types Only

#### FOR USE IN ILLINOIS AND WISCONSIN ONLY

Apply one treatment of this product in water solution for control of yellow nutsedge and the annual grasses and broadleaf weeds listed in the "WEEDS CONTROLLED" section of this label.

NOTE: This product may delay crop maturity and/or reduce yield if cold, wet soil conditions occur after planting.

NOTE: Only one application of Micro-Tech herbicide may be made per cropping season.

09/17/96

#### APPROVED APPLICATION SYSTEMS

Ground Broadcast boom; banded

Reference: The "APPLICATION SYSTEMS" section of this label provides detailed information on the application of this tank mixture using the system selected.

#### APPROVED APPLICATION METHODS

Preplant Incorporated Apply this product within 7 days prior to planting and shallowly incorporate or Surface Blend into the upper 1 to 2 inches of soil.

Reference: The "APPLICATION TIMING AND METHODS" section of this label provides detailed information and procedures for application timing and method selected.

RECOMMENDED RATES: Apply 2.5 to 3 quarts of this product per acre. Use the higher recommended rate when heavy weed infestations, black or hairy nightshade or yellow nutsedge are present.

#### LIMA BEANS (GREEN)

When making applications on lima beans, do not make more than one application per year or exceed a total of 3 quarts of Micro-Tech per acre per year.

Do not feed forage or hay from treated exop.

FOR USE IN ALL STATES,
EXCEPT IN KERN COUNTY, CALIFORNIA

#### MICRO-TECH

Apply one treatment of this product in water solution for control of yellow nutsedge and the annual grasses and broadleaf weeds listed in the "WEEDS CONTROLLED" section of this label.

NOTE: This product may delay crop maturity and/or reduce yield if cold, wet soil conditions occur after planting.

#### APPROVED APPLICATION SYSTEMS

Ground-Broadcast boom

Reference: The "APPLICATION SYSTEMS" section of this label provides detailed information on the application of this product using broadcast boom equipment.

#### APPROVED APPLICATION METHODS

Preplant Incorporated—Apply this product within 7 days prior to planting and shallowly incorporate or Surface Blend into the upper 1 to 2 inches of soil.

09/17/96

105 of 110

Reference: The "APPLICATION TIMING AND METHODS" section of this label provides detailed information and procedures for application timing and method selected.

RECOMMENDED RATES: Refer to the following tables for recommended broadcast treatment rates.

#### Preplant Incorporated Application Rates

The second of th

	BROADCAST RATE PER ACRE (QUARTS)
SOIL TEXTURAL GROUP*	Micro-Tech
Coarse Medium and Fine**	2 2.5 to 3

<sup>\*</sup>Refer to the "SOIL TEXTURE" section of this label to determine the corresponding soil textural group for the soil to be treated.

#### WOODY ORNAMENTALS

#### MICRO-TECH

# FOR USE ON JUNIPER (JUNIPERUS SPP.) AND YEW (TAXUS SPP.)

Apply one treatment of this product in water solution for control of the annual grasses and broadleaf weeds listed in the "WEEDS CONTROLLED" section of this label.

NOTE: Topical application or contact of this product with green foliage of the woody ornamental may cause injury and is not recommended. In case green foliage is accidentally sprayed, overhead irrigation within 1 hour after application will minimize injury symptoms (i.e., leaf tip burn, discoloration, distortion, etc.). This product is recommended for this use for application by certified, professional applicators only.

DO NOT USE THIS PRODUCT ON SEEDBEDS, UNROOTED CUTTINGS OR PRIOR TO TRANSPLANTING. DO NOT USE THIS PRODUCT IN GREENHOUSES OR OTHER ENCLOSED STRUCTURES, APPLIED THROUGH IRRIGATION SYSTEMS OR MIXED WITH SPRAYABLE FLUID FERTILIZERS. APPLICATIONS DURING PERIODS WHEN TEMPERATURE EXCEEDS 90°F MAY CAUSE INJURY TO ORNAMENTALS.

<sup>\*\*</sup>Use the higher rate in the recommended ranges in areas of heavy weed infestation or when black or hairy nightshade or yellow nutsedge are present.

106 of 110

#### APPROVED APPLICATION SYSTEMS

Ground Broadcast boom; banded

Reference: The "APPLICATION SYSTEMS" section of this label provides detailed -- information on the application of this tank mixture using the system selected.

#### APPROVED APPLICATION METHODS

Post-Transplant Directed—Apply this product as a directed spray after transplanting or to established plantings prior to weed emergence.

Reference: The "APPLICATION TIMING AND METHODS" section of this label provides detailed information and procedures for application timing and method selected.

RECOMMENDED RATES: Apply 4 quarts of this product per acre as a broadcast treatment. Applications which are not consistent with the recommendations in this label may result in unsatisfactory weed control or injury to ornamental plantings.

NOTE: Repeat applications of this product may be required for sustained weed control. DO NOT exceed 2 applications or a total of 6 quarts per year or retreat within 21 days.

#### APPENDIX

LIST OF COMMON AND SCIENTIFIC NAME OF ANNUAL GRASSES AND BROADLEAF WEEDS.

#### ANNUAL GRASSES

Barnyardgrass
Echinochloa crus-galli

Crabgrass

Digitaria ischaemum Digitaria sanguinalis

Cupgrass, woolly Eriochloa villosa

Foxtail, giant Setaria faberi

Foxtail: green, robust purple, robust white Setaria viridis

Foxtail, yellow Setaria lutescens

Goosegrass
Eleusine indica



Johnsongrass, seedling
Sorghum halepense

Millet, proso

Panicum miliaceum

Panicum, browntop
Panicum fasciculatum

Panicum, fall
Panicum dichotomiflorum

Panicum, Texas
Panicum texanum

Rice, red Oryza sativa

Sandbur, Grassbur Cenchrus incertus

Shattercane, wild cane Sorghum bicclor

Signalgrass, broadleaf Brachiaria platyphylla

Sprangletop, red Leptochloa filiformis

Witchgrass
Panicum capillare

#### ANNUAL BROADLEAVES

Beggarweed, Florida
Desmodium tortuosum

Carpetweed
Mollugo verticillata

Cocklebur
Xanthium strumarium

Coffeeweed, Hemp sesbania Sesbania exaltata

Copperleaf, hophornbeam Acalypha spp.



# Galinsoga spp.

Groundcherry, annual Physalis spp.

Groundcherry, cutleaf
Physalis angulata

Jimsonweed
Datura stramonium

Kochia scoparia

Lambsquarters Chenopodium album

Morningglory: Tall Ipomoea purpurea

Pitted
Ipomoea lacunosa

Ivyleaf
Ipomoea hederacea

Entireleaf
Ipomoea hederacea
var. integriuscula

Smallflower

Jacquemontia tamnifolia

Mustard
Brassica spp.

Nightshade, black Solanum nigrum

Nightshade, hairy Solanum sarrachoides

Pigweed, Carelessweed Amaranthus spp.

Purslane Portulaca oleracea Pusley, Florida Richardia scabra

Ragweed, common
Ambrosia artemisiifolia

Ragweed, giant Ambrosia trifida

Sicklepod Cassia obtusifolia

Sida, prickly; Teaweed Sida spinosa

Smartweed
Polygonum pensylvanicum
Polygonum persicaria

Starbur, bristly
Acanthospermum
hispidum

Sunflower, common Helianthus annuus

Velvetleaf, Buttonweed Abutilon theophrasti

Waterhemp
Amaranthus tuberculatos

#### SEDGE

Nutsedge, yellow Cyperus esculentus

#### CALIFORNIA

This product has been approved by the U.S. Environmental Protection Agency for the uses, crops and sites listed in this label and by California. With the exception of these items listed below, this booklet contains the material approved by California.

These use conditions, crops and sites may not be treated with this product in California.

- Tank mixtures with Canopy, Command, Gemini, Lorox Plus, Preview, Pursuit,
   Scepter and Treflan on soybeans.
- Control of, Ipomoea hederacea
- Control of Ipomoea hederacea var.
- Control of Ipomoea integriuscula
- Control of Ipomoea purpurea



- Control of Ipomoea lacunosa
- Control of Jacquemontia tamnifolia
- Control of Leptochloa filiformus
- Control of Panicum fasciculatum
  Aerial application
- Aerial application
- Tank mixtures of Micro-Tech/atrazine/Prowl for corn
- Tank mixtures of Micro-Tech/Bladex/Prowl for corn

EPA Reg. No. 524-344

In case of an emergency involving this product, Call Collect, day or night, (314) 694-4000.

©MONSANTO COMPANY 1995

MONSANTO COMPANY ST. LOUIS, MISSOURI, 63167 U.S.A.

09/17/96