Piease read instructions on re		ng form.	יוניו	2/9002			Form Ap	proved. OMB No. 2070-0060	
United States Environmental Protectio Washington, DC 204			•		X	Registration Amendment Other		OPP Identifier Number	
		Applicati	on for Pesti	cide - Secti	on	1			
1. Company/Product Number 499-496			2. EP	A Product Manaç	neger 3		3. 1	Proposed Classification	
4. Company/Product (Name) TC 234			PM#	PM#					
5. Name and Address of Ap	6. Ex	6. Expedited Reveiw. In accordance with FIFRA Section 3(c)(3)							
Whitmire Micro-Gen Research Laboratories Inc. 3568 Tree Court Industrial Blvd. St. Louis, MO 63122-6682			(b)(i), my product is similar or identical in composition and labeling to: EPA Reg. No						
Check if this	Product Name								
			Section	- 11					
Amendment - Explain below.				Final printed labels in repsonse to Agency letter dated NOTIFICATION					
Resubmission in response to Agency letter dated X Natification - Explain below.				— Me Too" Application. Other - Explain below. NOV 1 5 2005					
Explanation: Use addition	nal page(s) if necessar	ry. (For section	on I and Section II.)					
to the labeling or the CSF	int with the provisions of this product. I unde his notification is not c	of PR Notice rstand that it i onsistent with	98-10 and EPA n is a violation of 18 n the terms of PR ties under section:	egulations at 40 U.S.C. Sec. 100 Notice 98-10 and s 12 and 14 of F	CFF 01 to 1 40	R 152.46, ar willfully ma CFR 152.4	ke any fa	er changes have been made alse statement to EPA. I oduct may be in violation of	
			Section -	111					
1. Material This Product Wil	T								
Child-Resistant Packaging	Id-Resistant Packaging Unit Packaging						of Container Metal		
No No	No		Yas No				Plastic		
• Certification must be submitted	If "Yes" Unit Packaging wgt.	No. per container	If "Yes" Package wgt	No. per container			Glass Paper Other	(Specify)	
3. Location of Net Contents	Information	A Sizalal Da	tail Container		100	ation of Lal	al Disant		
Label Container						oris .			
6. Manner in Which Label is	Affixed to Product	Lithog Paper Stend	greph glued siled	Other .					
			Section -	IV			.:		
1. Contact Point (Complete	items directly below f	or identification	on of individual to	be contacted, if	nece	ssary, to pr	ocess thi	s application.)	
Patricia A Hodge		Registration Specialist				Telephor	ne No. (Include Area Code)		
I certify that the state I acknowledge that an both under applicable	y knowlinglly false or		i all attachments t				•	6. Dute Application Received (Stamped)	
2. Signaturo la			Registration Specialist						
1. Typed Name			5. Date					1	
Patricia A Hodge			10/28/05					3 9	

TC 234 Ant Bait Stations

[ALTERNATE BRAND NAME: Prescription Treatment brand ADVANCE 360A Dual Choice Ant Bait Stations]

KILLS THE QUEEN, KILLS THE COLONY

EFFECTIVE AGAINST:

• Pharaoh Ants

Cornfield Ants

Argentine Ants

Variety of Household Ants

FOR USE IN AND AROUND:

Apartments, Campgrounds, Food Storage Areas, Homes, Hospitals, Hotels, Meat Packing and Food Processing Plants, Motels, Nursing Homes, Resorts, Restaurants and other Food Handling Establishments, Schools, Supermarkets, Transportation Equipment (Buses, Boats, Ships, Trains, Trucks, Planes), Utilities, Warehouses and other Commercial and Industrial Buildings.

ACTIVE INGREDIENT:

EPA Reg. No. 499-496

EPA Est. No. 56207-WI-2A EPA Est. No. 499-MO-1B (See code in lot number.)


DO NOT ALLOW CHILDREN OR PETS TO PLAY WITH THE BAITS

CAUTION

See back panel for additional Precautionary Statements.

NET WEIGHT:





TC 234 Ant Bait Stations contain a slow acting insect bait. For best results placement of the bait should be into or near insect harborage sites.

FIRST AID

IF ON SKIN OR CLOTHING: Take off contaminated clothing. Rinse skin immediately with plenty of water for 15-20 minutes. Call a poison control center or doctor for treatment advice.

IF IN EYES: Hold eyes open and rinse slowly and gently with water for 15-20 minutes. Remove contact lenses, if present, after the first 5 minutes, then continue rinsing eyes. Call a poison control center or doctor for treatment advice.

Have the product container or label with you when calling a poison control center or doctor, or going for treatment. You may also call 1-800-225-3320 for emergency medical treatment information.

PRECAUTIONARY STATEMENTS

HAZARDS TO HUMANS AND DOMESTIC ANIMALS

CAUTION: Harmful if absorbed through skin. Causes moderate eye irritation. Avoid contact with eyes, skin or clothing. Wash thoroughly with soap and water after handling.

DIRECTIONS FOR USE

IT IS A VIOLATION OF FEDERAL LAW TO USE THIS PRODUCT IN A MANNER INCONSISTENT WITH ITS LABELING.

STORAGE & DISPOSAL

STORAGE: Store in a cool, dry area inaccessible to children.

DISPOSAL: Do not reuse! Place empty bait station in trash or offer for recycling if available. If station is partly filled, call your local solid waste agency or call 1-800-CLEANUP for disposal instructions. NEVER PLACE UNUSED PRODUCT DOWN ANY INDOOR OR OUTDOOR DRAIN!

ANTS: Concentrate treatment at insect activity sites. Ants are attracted to the bait and it is carried back to the nest to kill the queen and destroy the colony. TC 234 baits are packaged in a child-resistant container.

- 1. Break bait stations apart from the plastic frame. [Alternate Directions: Remove bait station from container.] To stick on vertical surfaces, remove peel and stick backing on reverse side of bait station.
- 2. For thorough ant control, use as many bait stations as necessary (normally 3-4 stations for an average size room or 6-8 stations for a heavy infestation).
- 3. For best results, also place bait stations along walls, baseboards, in corners, under sinks, in cabinets, pantries, near plumbing, electrical lines, potted plants, waste receptacles, sensitive electronic equipment, inside drop ceilings, wall voids, under and around equipment and appliances.
- 4. Replace bait stations when necessary, approximately every 3 months.

APPLICATIONS IN FOOD HANDLING ESTABLISHMENTS: Food handling establishments include places other than private residences in which food is held, processed, prepared or served.


FOOD AREAS: Includes areas for receiving, storage, packing (canning, bottling, wrapping, boxing), preparing, edible waste storage and enclosed processing systems (mills, dairies, edible oils, syrups). Avoid contamination of food. Use as instructed above.

AIRCRAFT CABINS: Place bait stations in suspected and active ant areas. Place bait stations in areas between elements of construction. Use up to 6 bait stations per galley and up to 3 bait stations per restroom. In cargo holds, use 6-12 bait stations per 100 sq. feet. Do not use bait stations in cockpit_area.



A PRESCRIPTION TREATMENT® brand insecticide from:

Whitmire Micro-Gen Research Laboratories, Inc.
3568 Tree Court Industrial Blvd. • St. Louis MO 63122-6682 • www.wmmg.com
© 2005 Whitmire Micro-Gen Research Laboratories, Inc.





THIS SIDE DOWN NET WEIGHT:

TC 234 Ant Bait Stations

See Outer Package For Complete Directions EPA Reg. No. 499-496 EPA Est. No. 56207-WI-2

ACTIVE INGREDIENT: Abamectin B1 0.05% OTHER INGREDIENTS: 99.95%

CAUTION: DO NOT ALLOW CHILDREN OR PETS TO PLAY WITH BAITS.

WHITMIRE MICRO-GEN RESEARCH LABS, INC. 800-777-8570

Manufactured by: Whitmire Micro-Gen Research Laboratories, Inc. 3568 Tree Court Industrial Blvd. St. Louis MO 63122-6682

[STATION LABEL - ALTERNATE]

THIS SIDE DOWN NET WEIGHT:

TC 234 Ant Bait Stations


See Outer Package For Complete Directions EPA Reg. No. 499-496 EPA Est. No. 499-MO-1

ACTIVE INGREDIENT: Abamectin B1 0.05% OTHER INGREDIENTS: 99.95%

CAUTION: DO NOT ALLOW CHILDREN OR PETS TO PLAY WITH BAITS.

WHITMIRE MICRO-GEN RESEARCH LABS, INC. 800-777-8570

Manufactured by: Whitmire Micro-Gen Research Laboratories, Inc. 3568 Tree Court Industrial Blvd. St. Louis MO 63122-6682





Document Processing Desk (NOTIF)
Office of Pesticide Programs(7504C)
U.S. Environmental Protection Agency
Room 266A, Crystal Mall #2
1801 South Bell Street
Arlington, VA 22202

October 28, 2005

RE: NOTIFICATION per PR notice 98-10 of Movement of Precautionary Statement

TC 234

EPA Reg. No: 499-496

Dear Sir or Madam:

Enclosed in support of above action is a completed application and two (2) copies revised labeling [one copy has been highlighted (new or revised text only) for easy reference] for the referenced product.

✓ Relocation of "Precautionary Statement" to its preferred location before "Hazards to Humans"

This notification is consistent with the provisions of PR Notice 98-10 and EPA regulations at 40 CFR 156.10 and 40 CFR 152.46, and no other changes have been made to the labeling or the confidential statement of formula of this product. I understand that it is a violation of 18 U.S.C. Sec. 1001 to willfully make any false statement to EPA. I further understand that if this notification is not consistent with the terms of PR Notices 83-1, 84-1, 98-10 and 2001-6 and the requirements of 40 CFR 156.10 and 40 CFR 152.46, this product may be in violation of FIFRA and I may be subject to enforcement action and penalties under sections 12 and 14 of FIFRA.

Also enclosed is a self-addressed, "No Postage Necessary" postcard that, when filled out, would indicate the status of this notification. Please take a moment to fill in the appropriate information and drop it in the mail for our records. Your assistance in this regard is certainly appreciated.

Thank you for your assistance in the review and approval process. Please don't hesitate to contact me at (636) 861-4272 or, via electronic mail, at patricia.hodge@wmmg.com, should you have any questions or require additional information.

Best Regards,

WHITMIRE MICRO-GEN RESEARCH LABORATORIES, INC

Patricia Hodge

Registration Specialist

Whitmire Micro-Gen Research Laboratories, Inc.

patricia.hodge@wmmg.com