

000352-00599-040199

Printed: 13:01:05 Friday, 21 May, 1999 # 52 / 2918

Systems Integration Group, Inc.

COMPLET IN A REAL

PM 25 . 352-599 4-1-29 10f12 U.S. ENVIRONMENTAL PROTECTION AGENCY EPA Reg. Date of Issuance: Office of Pesticide Programs ITED STATES Number: Registration Division (H7505C) APR - 1 1999 401 "M" St., S.W. 352 - 599Washington, D.C. 20460 Term of Issuance: PROTEC NOTICE OF PESTICIDE: Conditional <u>x</u> Registration Reregistration Name of Pesticide Product: (under FIFRA, as amended) DuPont Synchroncy STS Herbicide Name and Address of Registrant (include ZIP Code): E.I.DuPont de Nemours, Inc Agricultural Products P.O. Box 80038 Wilmington, DE 19880-0038 Note: Changes in labeling differing in substance from that accepted in connection with this registration must be submitted to and accepted by the Registration Division prior to use of the label in commerce. In any correspondence on this product always refer to the above EPA registration number. On the basis of information furnished by the registrant, the above named posticide is hereby registered/reregistered under the Federal Insecticide, Fungicide and Rodenticide Act. Registration is in nowsy to be construed as at endorsement or recommendation of this product by the Agency. To order to protect here the and the environment, the Administrator, on his motion, may at any time suspend or three the registration of a posticide in accordance with the Art. The acceptance of any name in connection with the registration of a product under this Act is not to be construed as giving the registrant a right to exclusive use of the same or to the use if it has been covered by others. This product is conditionally registered in accordance with FIFRA section 3(c)(7)(A) provided that you: 1. Submit/cite all data required for registration/reregistration of your product under FIFRA section 3(c)(5) or 4(a) when the Agency requires all registrants of similar products to submit such data. 2. Add the phrase "EPA Registration No.352-599" before you release the product for shipment. 3. Submit three (3) copies of your final printed labeling before you release the product for shipment. If these conditions are not complied with, the registration will be subject to cancellation in accordance with FIFRA sec. 6(e). Your release for shipment of this product constitutes acceptance of these conditions. A stamped copy of the label is enclosed for your records. $\vee \Bbbk \omega$ Signature of Approving Official: Date: 4-1-99 EPA Form 8510-6

)




)

j

SYNCHRONY® STS®

herbicide



Эф/2 н-

SYNCHRONY[®] STS[®]

Highlights

)

- SYNCHRONY STS is available in a measurable form in containers as well as in premeasured 2.0 ounce Soluble packs.".
- SYNCHRONY STS provides selective postemergence weed control in soybean varieties designated as "STS".
- SYNCHRONY STS may be tank mixed with ASSURE II, or other products for increased weed control.
- Include a crop oil concentrate and ammoniumbased nitrogen fertilizer where required.
- SYNCHRONY STS may be applied by ground (broadcast or band) or by air.
- For ground application, apply in 10-25 gallons of water at 25-60 psi. Use flat fan nozzles to optimize SYNCHRONY STS performance.
- Apply to actively growing weeds at the recommended sizes. See Rate.
- Certain crop rotations apply.
 See Rotational Crop Guidelines
- Certain environmental conditions, such as cool and dry, or hot and humid weather, affect the performance of SYNCHRONY STS. See Environmental Conditions.

 Consult label text for complete instructions. Always read and follow label directions for use.

TABLE OF CONTENTS

Directions For Use	2
Application Information	2
Timing To Crop Stage	2
Timing To Weeds	2
Cultivation	.2
Rate and Weeds Controlled	2
Sequential Applications	3
No-Till/Conservation Till	3
Spray Additives	3
Tank Mix Applications	3
Mixing Instructions	4
Application Equipment	4
Ground Application	4
Aerial Application	5
Environmental Conditions and	
Biological Activity	5
Rotational Crop Guidelines	5
The Importance of Soil pH	6
Sprayer Preparation and Cleanup	6
Spray Drift Management	7
Important Precautions	8
Information on Resistant Weeds	8
Integrated Pest Management	8
Storage and Disposal	8
Notice of Warranty	9

SYNCHRONY^{*} STS^{*} herbicide

Dispersible Granules

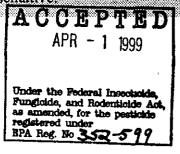
Active Ingredients	By Weight
Chlorimuron ethyl	
Ethyl 2-[[[[(4-chloro-6-methoxypyrimidin-2-	
yl)amino]carbonyl]amino]sulfonyl]benzoate	31.8%
Thifensulfuron methyl Methyl 3-[[[((4-methoxy-6-methyl-1,3,5-	
triazin-2-yl)amino]carbonyl]amino]	
sulfonyl]-2-thiophenecarboxylate	10.2%
Inert Ingredients	58.0%
TOTAL	100.0%

EPA Reg. No. 352 - XXX

ţ

FOR USE ONLY ON SOYBEAN VARIETIES DESIGNATED AS "**STS**".

- Application to soybean varieties not
- designated as "STS" will result in severe crop injury and/or yield loss.
- DuPont will not warrant the safety of this treatment to seed saved from previous year's production (bin run seed).
- These "STS" varieties must be purchased from an authorized seed supplier.
- The "STS" designation indicates the soybean variety contains a proprietary trait that enhances the soybean's natural tolerance to DuPont soybean sulfonylurea herbicides. Information on "STS" soybean varieties may be obtained from your seed supplier or DuPont representative.



KEEP OUT OF REACH OF CHILDREN

40+12

PRECAUTIONARY STATEMENTS

HAZARDS TO HUMANS AND DOMESTIC ANIMALS

Caution! Causes moderate eye irritation. Harmful if absorbed through skin or inhaled. Avoid contact with skin, eyes, and clothing. Avoid inhaling vapor or spray mist. Wash thoroughly with soap and water after handling.

STATEMENT OF PRACTICAL TREATMENT

IF IN EYES: Flush eyes with plenty of water. Call a physician if irritation persists.

IF ON SKIN: Wash with plenty of soap and water. Get medical attention if symptoms persist.

IF INHALED: Remove victim to fresh air, if not breathing give artificial respiration, preferably mouth to mouth. Get medical attention.

For medical emergencies involving this product, call toll-free 1-800-441-3637.

PERSONAL PROTECTIVE EQUIPMENT

Applicators and other handlers must wear:

- Long-sleeved shirt and long pants.
- Waterproof gloves.

Shoes plus socks.

Follow manufacturer's instructions for cleaning/maintaining PPE. If no such instructions for washables, use detergent and hot water. Keep and wash PPE separately from other laundry.

ENGINEERING CONTROL STATEMENTS

When handlers use closed systems, enclosed cabs or aircraft in a manner that meets the requirements listed in the Worker Protection Standard (WPS) for agricultural pesticides [40 CFR part 170 Section 170.240 (d)(4-6)], the handler PPE requirements may be reduced or modified as specified in the WPS.

USER SAFETY RECOMMENDATIONS

USERS SHOULD: Wash hands before eating, drinking, chewing gum, using tobacco or using the toilet.

ENVIRONMENTAL HAZARDS

ENVIRONMENTAL HAZARDS

Do not apply directly to water, or to areas where 'surface water is present, or to intertidal areas below the mean high water mark. Do not contaminate water when disposing of equipment washwaters.

1

DIRECTIONS FOR USE

It is a violation of federal law to use this product in a manner inconsistent with its labeling.

Do not apply this product in a way that will contact workers or other persons, either directly or through drift. Only protected handlers may be in the area during application. For any requirements specific to your State or Tribe, consult the agency responsible for pesticide regulation.

AGRICULTURAL USE REQUIREMENTS

Use this product only in accordance with its labeling and with the Worker Protection Standard, 40 CFR part 170. This Standard contains requirements for the protection of agricultural workers on farms, forests, nurseries, and greenhouses, and handlers of agricultural pesticides. It contains requirements for training, decontamination, notification, and emergency assistance. It also contains specific instructions and exceptions pertaining to the statements on this label about personal protective equipment(PPE) and restricted-entry interval. The requirements in this box only apply to uses of this product that are covered by the Worker Protection Standard.

Do not enter or allow worker entry into treated areas during the restricted entry interval (REI) of 12 hours.

PPE required for early entry to treated areas that is permitted under the Worker Protection Standard and that involves contact with anything that has been treated, such as plants, soil, or water, is:

Coveralls over long-sleeved shirt and long pants.

Waterproof gloves.

)

Socks and chemical resistant footwear.

Use only in the geographies identified in the "Rotational Crop Guidelines" section of this label.

APPLICATION INFORMATION

DuPont SYNCHRONY STS herbicide is a dispersible granule formulation which readily dissolves in water.

Timing To Crop Stage

 SYNCHRONY STS may be applied any time after the first trifoliate has opened but no later than 60 days before soybean maturity.

Timing To Weeds

- Apply SYNCHRONY STS when weeds are young and actively growing (after the first true leaves have expanded, but before the weeds exceed the size indicated below).
- Applications made to weeds larger than the sizes indicated below, or to weeds under stress, may result in unsatisfactory control.
- Applications made after July 15 may result in less than satisfactory weed control due to the large sizes of the weeds and increased weather stress.

Cultivation

Do not cultivate within 7 days of application. Cultivation may put weeds under stress by pruning roots, thus diminishing control.

Cultivation approximately 14 days after application will help control suppressed weeds.

Rate and Weeds Controlled

Apply SYNCHRONY STS at a rate of 1/2 ounce per acre or at a rate of one soluble pack per 4 acres for selective postemergence broadleaf weed control.

When applied as directed,	SYNCHRONY	STS will control the
following weeds:		

Weed	Height (in inches)
Beggarticks (Bidens sp)	2-6
Bristly Starbur	2-3
Burcucumber*	2-3
Cocklebur	2-8
Common Milkweed (above ground portion)	2-6
Cowpea	2-5
Florida Beggarweed	2-5
Florida Pusley	1-3
Hemp Sesbania	2-5
Lambsquarters	2-4
Jerusalem Artichoke (above ground portion)	2-6
Jimsonweed	2-5
Marestail	2-5
Morningglory* (annual)	
Entireleaf	1-3
lvyleaf	1-3
Pitted	1-3
Smallflower	1-3
Tall	1-3
Mustard	5**
Pigweeds	
Redroot (Rough)	2-8
Others	2-8
Ragweed	
Common	2-4
Giant*	2-4
Sicklepod*	1-3
Smartweed	
Ladysthumb	2-8
Pennsylvania	2-8
Sunflower	2-8
Wild Poinsettia	1-2
Yellow Nutsedge	2-3
Velvetieaf	2-8
* See Split Applications section.	

See Split Applications section.

** Diameter

When applied as directed, SYNCHRONY STS will suppress the following weeds:

, , ,
Height (in Inches)
2-6
2-4
1-3
, 1-3,
· 3.4.
, ` <i>t</i> -3 ° ,

Sequential Applications

A follow up application of DuPont Classic[®] Herbicide may be made 2-3 weeks after a SYNCHRONY STS application to control weeds with multiple germination flushes or weeds under stress such as burcucumber, cowpea, giant ragweed, morningglory, and sicklepod. See Rotational Crop Guidelines for intervals following sequential applications.

No-Till/Conservation Till

SYNCHRONY STS may be used for postemergence weed control in no-till/conservation till operations. A burndown treatment is recommended before planting. SYNCHRONY STS may be used alone, in a tank mix for postemergence broadleaf weed control, or tank mixed with postemergence grass herbicides such as DuPont ASSURE II Herbicide for total postemergence weed control. SYNCHRONY STS may be used in sequence with preemerge applications of DuPont CANOPY® herbicide for a pre-post No-Till herbicide program.

Spray Additives

}

Applications of SYNCHRONY STS must include a crop oil concentrate, Refer to the DuPont bulletin "Approved Adjuvants for Use with DuPont Row Crop and Cereal Herbicides" for a list of approved adjuvants and suggested use rates for SYNCHRONY STS. An ammonium nitrogen fertilizer may also be required. Products that combine animonium fertilizers with surfactants or crop oils must meet all of the surfactant/crop oil and ammonium nitrogen fertilizer requirements.

Crop Oil Concentrate

- Apply crop oil concentrate at 8 pt per 100 gal of spray solution (1.0% v/v).
- Use a good-quality, petroleum-based or methylated seed oilbased crop oil concentrate with at least 14% emulsifiers and 80% oil.

Ammonium Nitrogen Fertilizer

In addition to a crop oil concentrate, an ammonium nitrogen fertilizer is recommended, and required where velvetleaf is present.

- Use a high-quality, liquid nitrogen fertilizer such as 28-0-0 or 30-0-0 at a rate of 4-8 pt per acre, or a 10-34-0 at a rate of 2-4 pt per acre.
 - Alternatively, a high-quality, sprayable grade of ammonium sulfate (21-0-0) may be used at a rate of 2-4 lb per acre.
 - Use the lower rate of fertilizer for spray volumes of less than 15 gal per acre.

TANK MIX APPLICATIONS

Do not tank mix SYNCHRONY STS with any other pesticide or spray adjuvant except as specified on this or other supplemental labeling.

SYNCHRONY STS AND POSTEMERGENCE GRASS HERBICIDES

SYNCHRONY STS may be tank mixed with postemergence grass herbicides such as DuPont ASSURE*II Herbicide.

The types of grass present determine the amount of ASSURE II to be tank mixed with SYNCHRONY STS. When applied as directed, a tank mix of SYNCHRONY STS and ASSURE II will control the following grasses:

SYNCHRONY STS + 5 oz of ASSURE II per acre

Grass	Height (Inches) 6 - 18	
Volunteer Com		
Shattercane	6 - 12	
Giant Foxtail	2 - 4 (pretiller)	
Seedling Johnsongrass	2 - 8	

SYNCHRONY STS + 7 oz of ASSURE II per acre

Grass	Height (Inches)	
Giant Foxtail	4 - 8	
Wild Proso Millet	2-6	

SYNCHRONY STS + 8 oz of ASSURE II per acre

Grass	Height (Inches)	
Crowfoot Grass	2 - 6	
Fall Panicum	2 - 6	
Green Foxtail	2 - 4	
Bristly Foxtail	2 - 4	
Goosegrass	2 - 4	
Itchgrass	2 - 8	
Field Sandbur	2 - 6	
Sprangletop	2 - 6	
Volunteer Cereals	2-6	
Wild Oats	2 - 6	
Witchgrass	2 - 6	

SYNCHRONY STS + 10 oz of ASSURE II per acre

Grass	Height (Inches)		
Junglerice	2 - 6		
Rhizome Johnsongrass	- 10 - 24		

- Include a crop oil concentrate with the tank mix of SYNCHRONY STS and postemergence grass herbicides such as ASSURE II. Use the rate listed in the Soybean Spray Additives section.
- SYNCHRONY STS may be tank mixed with other grass herbicides such as Poast Plus¹, Select², Fusion⁴, or Fusilade⁴ 2000. Read and follow label directions for any tank mix product.
- Under certain conditions SYNCHRONY STS may reduce the activity of the grass herbicide. The broadleaf activity of SYNCHRONY STS will not be affected.
- For best results apply SYNCHRONY STS either 7 days before or 1 day after the grass herbicide. Refer to the grass herbicide label for precautions and specific use information.

SYNCHRONY STS and 2,4-DB

SYNCHRONY STS may be tank mixed with 1-2 fl oz per acre of 2,4-DB for improved control of giant (agweed, annual morningglory and other broadleaf weeds.

 Applications to morningglory species must be made before the weeds are 4" tall.

 Soybeans must be at least 8" tall before applying SYNCHRONY STS in a tank mix with 2,4-DD.

- Applications of SYNCHRONY STS and 2,4-DB must include ' a nonionic surfactant at the rate of 2 pints per 100 gai (minimum of 0.125% v/v of actual nonionic surfactant) or crop oil concentrate at 8 pints per 100 gal of spray solution (1.0% v/v). See Spray Additives.
- Apply a tank mix of SYNCHRONY STS and 2,4-DB by ground only.

- In Kansas and Missouri (except the bootheel area), when conditions are excessively hot and dry (>90°F and < 30% relative humidity), make applications at the rate of 2 fl oz of 2,4-DB and SYNCHRONY STS.
- The use of crop oil concentrate may increase temporary injury to soybeans.

Some crop response may occur 5-7 days after application of SYNCHRONY STS and 2,4-DB to soybeans under stress. Temporary yellowing, leaf crinkling, and/or soybean growth retardation may occur following application of SYNCHRONY STS and 2,4-DB. Under favorable growing conditions, the crop will quickly recover.

Consult the 2,4-DB label for use precautions.

SYNCHRONY STS AND COBRA²

Waterhemp and Nightshade

SYNCHRONY STS may be tank mixed with reduced rates of "Cobra". Use 1/2 oz per acre or one soluble pack per 4 acres of SYNCHRONY STS and 4.0 to 6.0 fl oz of "Cobra" per acre to control Waterhemp species (up to 4 inches tall) and Eastern Black Nightshade (up to 2 inches tall). Include 0.5% v/v (4 pts/100 gal) crop oil concentrate.

Prickly Sida and Hemp Sesbania

For control of Prickly Sida and Hemp Sesbania, use a tank mix at the rate of 1/2 oz per acre SYNCHRONY STS and 8.0 to 12.5 fl oz of "Cobra" per acre. Use the higher rate of "Cobra" when Prickly Sida and Hemp Sesbania are heavy or if Prickly Sida and Hemp Sesbania approach the maximum size of 1" or 4", respectively. Include a nonionic surfactant at 1 to 2 pt per 100 gal of spray solution (minimum of 0.125% v/v actual surfactant). Do not use crop oil concentrate when tank mixing SYNCHRONY STS + "Cobra" at these rates.

- Tank mix applications of SYNCHRONY STS and "Cobra" may not control weeds listed on the SYNCHRONY STS label as completely as applications of SYNCHRONY STS alone.
- Applications made with less than 20 gal per acre spray volume may result in erratic weed control.

Tank Mix Precautions

Do not tank mix SYNCHRONY STS with any other pesticide or spray adjuvant except as specified on this or other supplemental labeling.

MIXING INSTRUCTIONS

- 1. Fill the tank 1/4 to 1/3 full of water.
- While agitating, add the required amount of SYNCHRONY STS.
- 3. Continue adequate agitation.
- 4. SYNCHRONY STS should be thoroughly mixed with water in the spray tank before adding any other material. As the tank is filling, add (in order): other herbicide(s), the required spray adjuvant, and the nitrogen fertilizer where required.
- 5. Apply SYNCHRONY STS spray preparation within 24 hours of mixing to avoid product degradation.
- 6. If the mixture has settled, thoroughly reagitate before using.

Additional Use and Handling Information for SYNCHRONY STS When Packaged in Water Soluble Packets

70412

Soluble Packs are contained in waterproof, resealable plastic bags, with plastic bags enclosed in a cardboard box. The individual Soluble Packs will dissolve completely in water. Open the outer resealable plastic bag, remove the required number of Soluble Packs for the application rate of one 2.0 ounce Soluble Pack per 4 treated acres and follow the mixing instructions above.

Precautions:

ļ

The outer resealable plastic bag is NOT soluble in water. DO NOT place it in the spray tank.

- Excessive handling of the packs, or exposure to moisture, will cause breakage.
- Do not touch the packs with wet hands or place them on wet surfaces.
- Protect unused Soluble Packs by resealing them in the resealable bag.

APPLICATION EQUIPMENT

Ground Application (See Also Spray Drift Management)

Broadcast Application

- Use a minimum of 10 gal water per acre.
- Under heavy weed pressure or dense crop foliage, increase minimum spray volume to 15-25 gal per acre.
- Use flat fan nozzles at 25-60 psi for SYNCHRONY STS applications.
- Do not use flood, rain drop, whirl chamber, or controlled droplet applicator (CDA) type nozzles. Unacceptable crop injury, excessive spray drift, or poor weed control may result.
- For proper spray coverage adjust the boom and nozzle height according to the specifications listed by the nozzle manufacturer.

Band Application

- Because band applicators spray a narrower area than broadcast applicators, use proportionately less spray solution for band applications.
- Carefully calibrate the band applicator to not exceed the labeled rate.
- · Flat fan nozzles are recommended.
- Carefully follow the nozzle manufacturer's instructions for nozzle orientation, distance of the nozzles from the crop and weeds, spray volumes, calibration, and spray pressure for band applications.
- For additional information on row banders, see DuPont bulletin, "Application Accuracy - Row Banders."

Aerial Application :: (See Also Spray Drift Management)

- Use nozzle types and arrangements that will provide optimum spray distribution and maximum coverage at 3-5 gel per acre.
- Use à minimum of 3 gal water per acre. Under heavy weed pressure or dense crop foliage, increase the minimum spray volume to 5 gal per acre.
- Do not apply during a temperature inversion, when winds are

gusty, or when other conditions could produce poor coverage and/or off-target spray movement.

ENVIRONMENTAL CONDITIONS AND BIOLOGICAL ACTIVITY

SYNCHRONY STS rapidly inhibits the growth of susceptible weeds. Leaves of susceptible plants yellow 3-5 days after application, followed, in controlled plants, by the death of the growing point. SYNCHRONY STS will provide complete control of susceptible weeds in 7-21 days. Suppressed plants may remain green but will be stunted and noncompetitive.

SYNCHRONY STS will provide best results when applied to young, actively growing weeds. Degree of control depends on: weed spectrum, weed size (if weeds are large, use higher spray volume), growing conditions at and following treatment; soil moisture; precipitation; and spray adjuvants. Treating weeds under stress or large weeds may result in only partial control. Stress may be caused by:

- abnormal weather (hot or cold)
- mechanical injury from cultivation
- drought
- · water-saturated soil
- disease
- insect injury
- prior herbicide injury

Stress affects some weeds, such as pigweed, more than others. Delay application until stress passes and weeds start to grow again.

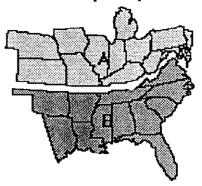
Severe stress (drought, disease, insect damage, or nutrient deficiency such as iron chlorosis) following application may also result in poor weed control.

Do not apply SYNCHRONY STS if rain is expected within 1 hour or weed control may decrease.

ROTATIONAL CROP GUIDELINES

- Important: Crops other than soybeans following a SYNCHRONY STS application can vary in their sensitivity to low concentrations of SYNCHRONY STS remaining in the soil. Rotational crop guidelines must be followed.
- When SYNCHRONY STS is applied in sequence with CANOPY, follow rotational crop guidelines listed on the CANOPY label.
- If SCEPTER', PURSUIT', or any product containing the active ingredients imazaquin or imazethapyr (such as SQUADRON' or PASSPORT') is applied to soybeans the same year as SYNCHRONY STS, follow the more restrictive rotational crop guideline.

Rotational Crop Groups A & B



Region A: The states of Delaware, Illinois, Indiana, Iowa (Fields located outside the boundaries of the Clarion-Nicollet-Webster and Hamburg-Ida-Monona soil associations and fields located outside the historic flood plain of the Missouri River.), Kansas, Kentucky, Maryland, Michigan (Fields south of Interstate 96 or per supplemental labeling.), Missouri (Except the Bootheel), Nebraska (Fields south of Route 30 and east of Route 281.), New Jersey, Ohio, Pennsylvania, and West Virginia.

Region B: The states of Alabama (Except the "Black Belt" where soil pH must be less than 7.0.), Arkansas, Florida, Georgia, Louisiana, Missouri (Bootheel region only), Mississippi (Except the "Black Belt" where soil pH must be less than 7.0.), North Carolina, Oklahoma, South Carolina, Tennessee, Texas (Fields east of Route 183), and Virginia.

Follow Recrop Interval 1 if:

- The field is located in a "Region A" state (all pH soils) AND, EITHER
- A maximum of one application of SYNCHRONY STS at a rate of 1/2 oz/acre (or one soluble pack per 4 acres) for the growing season is applied, OR
- A maximum of one application of SYNCHRONY STS at a rate of 1/2 oz/acre (or one soluble pack per 4 acres) in sequence with 1/3 oz/acre of CLASSIC.

Follow Recrop Interval 1 if:

• The field is located in a "Region A" state with soil pH 7.0 or less

AND

• A maximum rate of one application of SYNCHRONY STS at a rate of 1/2 oz/acre (or one soluble pack per 4 acres) in sequence with a maximum rate of 3/4 oz/acre of CLASSIC.

Follow Recrop Interval 2 if:

- The field is located in a "Region B" state (all 1)H soils except those with pH greater than 7.0 in Virginia and the Black Belt region of Alabama and Mississippi) AND
- A maximum of one application of SYNCHRONY, ST, S at a rate of 1/2 oz/acre (or one soluble pack per 4 acres) in sequence with 3/4 oz/acre of CLASSIC is applied.

Rotational Interval (months) Following the Use of SYNCHRONY STS*

Crop	Interval 1	Interval 2
Soybeans	Anytime	Anytime
Cereal Grains		
Pasture Grasses		
(such as Fescue and Ryegrass)	3	3
Dry Beans		
Kidney Beans	9	9
Peas		
Snap Beans		
Field Corn (IR)	8	7
Field Corn**(States in Regions A)	9	
Field Com**(States of AR, MO (Boo	otheel	····
only), NC, OK, TN, and TX)		8
Field Com**(States of AL, FL, GA,	LA,	
MS, and SC)		7
Popcom		··
Sorghum	9	9
Tobacco (transplant)		
Tomato (transplant)		
Peanuts	15	6
Rice	15	9
Cotton	9	8
Alfalfa		
Clover	12	9
Cabbage		
Canola (Rapeseed)		
Cucumber		
Flax		
Lentils		
Mustard	18	18
Pumpkins		
Sunflower		
Sweet Corn		
Watermelon		
Carrots		
Onions		
Potatoes	30	30
Sugar Beets		
-		

 If SYNCHRONY STS or the latter part of a sequential treatment containing chlorimuron ethyl (such as CLASSIC) is applied after August 1, extend rotational crop intervals 2 months for alfalfa, clover, com (non-IR), cotton, popcorn, rice, sorghum, tobacco, and tomato.

**The term "Field Corn" is defined to include only that corn grown for grain or silage or for seed corn relative to the Rotational Crop Guidelines section of this label.

THE IMPORTANCE OF SOIL PH

Ĵ

Soil pH varies greatly, even within the same field. pH variations as much as 2 pH units are common. Composite soil samples taken across an entire field, such as those samples taken for soil fertility recommendations, may not detect areas of high pH. Subsampling is recommended for areas likely to have pH values higher than the field average. The following is a non-inclusive list of potential high pH areas where subsampling is recommended.

• Where different soil types are evident within a field, sample soil types separately.

- Where conditions vary within a field, sample areas separately, such as:
 - areas bordered by limestone gravel roads,
 - river bottoms subject to flooding,
 - low areas in hardpan soils where evaporative ponds may occur,
 - eroded hillsides,
 - along drain tile lines, and
 - areas where drainage ditch spoil has been spread.
- Where lime has not been deeply incorporated, soil may exhibit significantly higher pH values in the upper 3 inches of soil. Composite soil samples taken at a 6-8 inch depth may not reflect the elevated pH near the surface. In these cases shallow sampling, the upper 3 inches, is advised.

Determine soil pH by laboratory analysis using a 1:1 soil:water suspension.

SPRAYER PREPARATION AND CLEANUP

Prior to application of SYNCHRONY STS, start with clean, well maintained application equipment. Immediately following application, thoroughly clean all application equipment. Postponing action, even for a few hours, only makes effective cleanup more difficult. Failure to clean spraying equipment thoroughly may result in injury to subsequently sprayed crops.

When spraying multiple loads of SYNCHRONY STS over an extended period of time, rinse the equipment with clean water at the end of the day. Leave water in the equipment overnight to prevent deposits from drying on surfaces.

When applications of SYNCHRONY STS are completed and prior to using the sprayer and associated equipment for other products or for crops other than soybeans, thoroughly clean the equipment using the procedure below.

- STEP 1. Drain spray equipment. Thoroughly rinse sprayer, and flush hoses, boom and nozzles with clean water. Loosen and physically remove visible deposits.
- STEP 2. Fill the sprayer with clean water and add household ammonia (one gallon of 3% active for every 100 gallons of water) or correct amount of a DuPont approved cleaner*. Flush hoses, boom and nozzles. Turn off the boom and top off the tank with clean water. Circulate through the spraying system for 15 minutes. Flush the hoses, boom and nozzles with the cleaning solution. Drain the tank.
- STEP 3. Remove and clean nozzle, screens and strainers in a bucket of fresh cleaner and water.
- STEP 4. Repeat STEP 2.
- STEP 5. Thoroughly rinse the sprayer, hoses, boom and nozzles with clean water, several times.

Clean all other associated application equipment. Take all necessary safety precautions when cleaning equipment. Do not the clean near wells, water sources or near desirable vegetation.

* For additional information on sprayer cleanup and a listing of DuPont-approved cleaners, see DuPont Bulletin "A Guide To Application Equipment Cleanout For DuPont Sulfonylurea Herbicides".

100+D

SPRAY DRIFT MANAGEMENT

The interaction of many equipment and weather-related factors determines the potential for spray drift. The applicator is responsible for considering all these factors when making application decisions.

AVOIDING SPRAY DRIFT IS THE RESPONSIBILITY OF THE APPLICATOR.

IMPORTANCE OF DROPLET SIZE

The most effective way to reduce drift potential is to apply large droplets (>150 - 200 microns). The best drift management strategy is to apply the largest droplets that provide sufficient coverage and control. The presence of sensitive species nearby, the environmental conditions, and pest pressure may affect how an applicator balances drift control and coverage. APPLYING LARGER DROPLETS REDUCES DRIFT POTENTIAL, BUT WILL NOT PREVENT DRIFT IF APPLICATIONS ARE MADE IMPROPERLY OR UNDER UNFAVORABLE ENVIRONMENTAL CONDITIONS! See Wind,

Temperature and Humidity, and Temperature Inversions sections of this label.

Controlling Droplet Size - General Techniques

- Volume Use high flow rate nozzles to apply the highest practical spray volume. Nozzles with higher rated flows produce larger droplets.
- Pressure Use the lower spray pressures recommended for the nozzle. Higher pressure reduces droplet size and does not improve canopy penetration. WHEN HIGHER FLOW RATES ARE NEEDED, USE A HIGHER-CAPACITY NOZZLE INSTEAD OF INCREASING PRESSURE.
- Nozzle Type Use a nozzle type that is designed for the intended application. With most nozzle types, narrower spray angles produce larger droplets. Consider using low-drift nozzles.

Controlling Droplet Size - Aircraft

- Number of Nozzles Use the minimum number of nozzles with the highest flow rate that provide uniform coverage.
- Nozzle Orientation Orienting nozzles so that the spray is emitted backwards, parallel to the airstream will produce larger droplets than other orientations.
- Nozzle Type Solid stream nozzles (such as disc and core with swirl plate removed) oriented straight back produce larger droplets than other nozzle types.
- Boom Length The boom length should not exceed 3/4 of the wing or rotor length longer booms increase drift potential.
- Application Height Application more than 10 ft above the canopy increases the potential for spray drift.

BOOM HEIGHT

.

)

Setting the boom at the lowest labeled height (if specified) which provides uniform coverage reduces the exposure of droplets to evaporation and wind. For ground equipment, the boom should remain level with the crop and have minimal bounce.

WIND

Drift potential increases at wind speeds of less than 3 mph (due to inversion potential) or more than 10 mph. However, many factors, including droplet size and equipment type determine drift potential at any given wind speed. AVOID GUSTY OR WINDLESS CONDITIONS.

Note: Local terrain can influence wind patterns. Every applicator should be familiar with local wind patterns and how they affect spray drift.

TEMPERATURE AND HUMIDITY

When making applications in hot and dry conditions, set up equipment to produce larger droplets to reduce effects of evaporation.

TEMPERATURE INVERSIONS

Drift potential is high during a temperature inversion. Temperature inversions restrict vertical air mixing, which causes small suspended droplets to remain close to the ground and move laterally in a concentrated cloud. Temperature inversions are characterized by increasing temperature with altitude and are common on nights with limited cloud cover and light to no wind. They begin to form as the sun sets and often continue into the morning. Their presence can be indicated by ground fog; however, if fog is not present, inversions can also be identified by the movement of smoke from a ground source or an aircraft smoke generator. Smoke that layers and moves laterally in a concentrated cloud (under low wind conditions) indicates an inversion, while smoke that moves upward and rapidly dissipates indicates good vertical air mixing.

SHIELDED SPRAYERS

Shielding the boom or individual nozzles can reduce the effects of wind. However, it is the responsibility of the applicator to verify that the shields are preventing drift and not interfering with uniform deposition of the product.

AIR ASSISTED (AIR BLAST) FIELD CROP SPRAYERS

Air assisted field crop sprayers carry droplets to the target via a downward directed air stream. Some may reduce the potential for drift, but if a sprayer is unsuitable for the application and/or set up improperly, high drift potential can result. It is the responsibility of the applicator to determine that a sprayer is suitable for the intended application, is configured properly, and that drift is not occurring. Note: Air assisted field sprayers can affect product performance by affecting spray coverage and canopy penetration. Consult the application equipment section of this label to determine if use of an air assisted sprayer is recommended.

> . . .

> >

1/0+12

AIR ASSISTED (AIR BLAST) TREE AND VINE SPRAYERS

Air assisted tree and vine sprayers carry droplets into the canopy of trees and vines via a radially or laterally directed air stream. These sprayers are not suitable for applying herbicides.

In addition to the general drift management principles already described, the following specific practices will further reduce the potential for drift.:

- Adjust deflectors and aiming devices so that spray is only directed into the canopy.
- Block off upward pointed nozzles when there is no overhanging canopy.
- Use only enough air volume to penetrate the canopy and provide good coverage.
- Do not allow spray to go beyond the edge of the cultivated area. Spray the outside row only from outside the planting.

IMPORTANT PRECAUTIONS

)

Ĵ

Do not graze treated fields or harvest for forage or hay.

Do not apply this product through any type of irrigation equipment.

Injury to or loss of desirable trees or vegetation may result from failure to observe the following:

- Do not apply SYNCHRONY STS or drain or flush equipment on or near desirable trees or other plants, on areas where their roots may extend, or in locations where the chemical may be washed or moved into contact with their roots.
- Do not use on lawns, walks, driveways, tennis courts or similar areas.
- Many crops are sensitive to SYNCHRONY STS. All direct or indirect contact (such as spray drift) with crops other than soybeans should be avoided.
- Thoroughly clean all application equipment immediately after use and prior to spraying crops other than soybeans.

SYNCHRONY STS is for use only on soybean varieties designated as "STS".

INFORMATION ON RESISTANT WEEDS

When herbicides with the same mode of action are used repeatedly over several years to control the same weed species in the same field, naturally-occurring resistant weed biotypes may survive a correctly applied herbicide treatment, propagate, and become dominant in that field. These resistant weed biotypes may not be adequately controlled. Cultural practices such as tillage, preventing weed escapes from going to seed, and using herbicides with different modes of action within and between crop seasons can aid in delaying the proliferation and possible dominance of herbicide resistant weed biotypes.

INTEGRATED PEST MANAGEMENT

DuPont recommends the use of Integrated Pest Management (IPM) programs to control pests. This product may be used as part of an Integrated Pest Management (IPM) program which can include biological, cultural, and genetic practices aimed at preventing economic pest damage. Application of this product should be based on IPM principles and practices including field scouting or other detection methods, correct target pest identification, population monitoring, and treating when target pest populations reach locally determined action thresholds. Consult your state cooperative extension service, professional consultants or other qualified authorities to determine appropriate action treatment threshold levels for treating specific pest/crop or site systems in your area.

STORAGE AND DISPOSAL

Storage: Store product in original container only. Do not contaminate water, other pesticides, fertilizer, food or feed in storage.

Product Disposal: Do not contaminate water, food or feed by disposal. Waste resulting from the use of this product may be disposed of on site or at an approved waste disposal facility.

Container Disposal: Triple rinse (or equivalent), then offer for recycling or reconditioning, or puncture and dispose of in a sanitary landfill, or by incineration, or, if allowed by state and local authorities, by burning. If burned, stay out of smoke.

Container Disposal (Water-soluble Packet Packaging): Do not reuse the outer box or the resealable plastic bag. When all water-soluble packets are used, the outer packaging should be clean and may be disposed of in a sanitary landfill or by incineration, or if allowed by state and local authorities, by open burning. If burned, stay out of smoke. If the resealable plastic bag contacts the formulated product in any way, the bag must be triplerinsed with clean water. Add the rinsate to the spray tank and dispose of the outer wrap as described above.

Notice to Buyer: Purchase of these materials does not confer any rights under patents of countries outside of the United States. Use of this quantity of purchased SYNCHRONY STS herbicide is permitted under claim 24 of U.S. Patent 5,084,082.

- 1 Registered trademark of BASF Corporation
- 2 Registered trademark of Valent USA Corporation
- 3 Registered trademark of American Cyanamid Company

.

,

.

4 Registered trademark of Zeneca, Inc.

Kat 12

LIMITATION OF WARRANTY AND LIABILITY

NOTICE: Read This Limitation of Warranty and Liability Before Buying or Using This Product. If the Terms Are Not Acceptable, Return the Product at Once, Unopened, and the Purchase Price Will Be Refunded.

It is impossible to eliminate all risks associated with the use of this product. Such risks arise from weather conditions, soil factors, off target movement, unconventional farming techniques, presence of other materials, the manner of use or application, or other unknown factors, all of which are beyond the control of DuPont. These risks can cause: ineffectiveness of the product; crop injury, or; injury to non-target crops or plants.

DuPont does not agree to be an insurer of these risks. WHEN YOU BUY OR USE THIS PRODUCT, YOU AGREE TO ACCEPT THESE RISKS.

)

Ì

DuPont warrants that this product conforms to the chemical description on the label thereof and is reasonably fit for the purpose stated in the Directions for Use, subject to the inherent risks described above, when used in accordance with the Directions for Use under normal conditions.

DUPONT MAKES NO OTHER EXPRESS OR IMPLIED WARRANTY OF FITNESS OR OF MERCHANTABILITY OR ANY OTHER EXPRESS OR

IMPLIED WARRANTY.

IN NO EVENT SHALL DUPONT OR SELLER BE LIABLE FOR ANY INCIDENTAL, CONSEQUENTIAL OR SPECIAL DAMAGES RESULTING FROM THE USE OR HANDLING OF THIS PRODUCT. BUYER'S OR USER'S BARGAINED-FOR EXPECTATION IS CROP PROTECTION. THE EXCLUSIVE REMEDY OF THE USER OR BUYER AND THE EXCLUSIVE LIABILITY OF DUPONT OR SELLER, FOR ANY AND ALL CLAIMS, LOSSES, INJURIES OR DAMAGES (INCLUDING CLAIMS BASED ON BREACH OF WARRANTY OR CONTRACT, NEGLIGENCE, TORT OR STRICT LIABILITY), WHETHER FROM FAILURE TO PERFORM OR INJURY TO CROPS OR OTHER PLANTS, AND RESULTING FROM THE USE OR HANDLING OF THIS PRODUCT, SHALL BE THE **RETURN OF THE PURCHASE PRICE OF THE** PRODUCT, OR AT THE ELECTION OF DUPONT OR SELLER, THE REPLACEMENT OF THE PRODUCT.

DuPont or its Ag Retailer must have prompt notice of any claim so that an immediate inspection of buyer's or user's growing crops can be made. Buyer and all users shall promptly notify DuPont or a DuPont Ag Retailer of any claims, whether based on contract, negligence, strict liability, other tort or otherwise or be barred from any remedy.

This Limitation of Warranty and Liability may not be amended by any oral or written agreement.

D-635 111998

For product information call 1-888-6-DUPONT

© 1998 E. I. du Pont de Nemours and Company, Agricultural Products, Wilmington, Delaware 19898