NOV 3 - 1993

Mr. Nick Somma
Rhone-Poulenc
P.O. Box 12041
2 T.W Alexander Dr.
Research Triangle Park, NC 27709

Dear Mr. Somma:

Subject: Final Printed Labels- Worker Protection

Buctril Gel

EPA Req. No. 264-531

Your application dated Oct. 15, 1993

The labeling referred to above, submitted in connection with registration under the Federal Insecticide, Fungicide, and Rodenticide Act, as amended, is acceptable. A stamped copy is enclosed for your records in the control of the c

Sincerely yours,

Robert J. Taylor Product Manager 25 Fungicide-Herbicide Branch Registration Division (H7505C)

Enclosure

BEST AVAILABLE COPY

د ڪ لپورٽ

BUCTRIL' GEL HERBICIDE

CHILE ACTION OF CHEATER HE BRICAD LAW WHENCH UNDER THE END CANDER OF PRECIONS OF PROPERTY OF PROPERTY

ACTIVE INGREDIENT: Octanoic acid ester of bromoxynil* (3,5-dibromo-4-hydroxybenzonitrile)............28.7% Heptanoic acid ester of bromoxynil* (3,5-dibromo-4-hydroxybenzonitrile)............27.6%

INERT INGREDIENTS:.....43.7%

*Bromoxynil octanoate and heptanoic equivalent to but not less than 4 pounds of bromoxynil per gation of product.

E.P.A. Reg. No. 264-531

E.P.A. Est. No. 264-GA-1

KEEP OUT OF REACH OF CHILDREN DANGER PELIGRO

Si usted no entiende la etiqueta, busque a alguien para que se la explique a usted en detalle.

(If you do not understand the label, find someone to explain it to you in detail.)

For PRODUCT_USE Information Call 1-800-334-9745.

For MEDICAL And TRANSPORTATION Emergencies ONLY Call 24 Hours A Day 1-800-334-7577.

STATEMENT OF PRACTICAL TREATMENT

IF ON SKIN: Wash with plenty of soap and water. Get medical attention,

IF SWALLOWED: Drink promptly a large quantity of milk, egg whites, gelatin solution, or if these are not available drink large quantities of water. Do not induce vomiting, contains petroleum distillates. Avoid alcohol. Call a physician or Poison Control Center. Do not give anything by mouth to an unconscious person.

IF IN EYES: Flush with water for at least 15 minutes. Get medical attention.

NOTE TO PHYSICIAN: Probable mucosal damage may contraindicate the use of gastric lavage.

NOV 3 - 1993

Under the Federal Insecticide,

in EPA Letter Dated:

PRECAUTIONARY STATEMENTS

DANGER HAZARDS TO HUMANS AND DOMESTIC ANIMALS

HAZARDS TO HUMANS AND DOMESTIC ANIMALS

Fungicide, and Rodenticide Act
as amended, for the pesticide
Harmful if swallowed, or absorbed through skin or inhaled. Avoid contact with skin, eyes or clothing in Avoid by athing spray point.

Corrosive. Causes burns. Causes substantial, but temporary, eye injury.

ERSONAL PROTECTIVE EQUIPMENT (PPE)

Applicators and other handlers must wear clean cotton (or cloth) coveralls that cover all parts of the body except the head, hands and feet. The coveralls must be worn over a long-sleeved shirt and long pants, with clean nitrile, viton or barrier laminated gloves, a chemical-resistant apron when cleaning equipment, goggles or face shield, chemical resistant headgear for overhead exposure and chemical resistant shoes, shoe coverings or boots plus socks.

Discard clothing and other absorbent materials that have been drenched or heavily contaminated with this product a cryimentrate. Do not reuse them. Follow manufacturer's instructions for cleaning/maintaining PPE. If no such instructions for washables, use detergent and hot water. Keep and wash PPE separately from other laundry.

DURING AERIAL APPLICATION, human flaggers are prohibited unless in enclosed vehicles. Aerial arphiciation is prohibited within 300 feet of residential areas (e.g., homes, schools, hospitals, shopping areas, etc.)

ALL PERSONS HANDLING THE CONCENTRATE MUST OBSERVE THE FOLLOWING REQUIREMENTS:

Wear clean cotton (or cloth) coveralls that cover all parts of the body except the head, hands, and feet. The coveralls must be worn over a long sleeve shirt and long pants. Wear clean nitrile gloves, a chemical resistant apron, goggles, or, face shield, and chemical resistant shoes, shoe coverings, or boots.

Application from a tractor with a completely enclosed cab or aerial application is required whenever this product is applied to 360 or more acres in a day. To avoid contamination, coveralls and gloves worn when handling the concentrate must be removed prior to entering an enclosed cab or cockpit. When applying from a tractor with an enclosed cab, clean coveralls and clean nitrile gloves must be kept inside the cab, and must be worn when exiting the cab to perform in-field maintenance or repair.

To reduce exposure to residues, wash the spray rig, tractor, and all other equipment used to handle or apply this product with water daily or before using the equipment for any other purpose.

BEST AVAILABLE COPT

三分三〇

User Safety Recommendations

Users should wash hands before eating, drinking, chewing gum, using tobacco or using the toilet. Remove clothing immediately if pesticide gets inside. Then wash body thoroughly and put on clean clothing.

ENVIRONMENTAL HAZARDS

This pesticide is toxic to wildlife and fish. Use with care when applying to areas frequented by wildlife or adjacent to any body of water. For terrestrial uses, do not apply directly to water, or to areas where surface water is present or to intertidal areas below the mean high water mark. Do not apply when weather conditions favor drift from target areas. Do not contaminate water when disposing of equipment washwaters.

PHYSICAL AND CHEMICAL HAZARDS

Do not use or store near heat or open flame.

DIRECTIONS FOR USE

It is a violation of Federal Law to use this product in a manner inconsistent with its labeling. Read entire label before using this product.

Do not apply this product in a way that will contact workers or other persons, either directly or through drift. Only protected handlers may be in the area during application. For any requirements specific to your State or Tribe, consult the agency responsible for pesticide regulation.

AGRICULTURAL USE REQUIREMENTS

The this product only in accordance with its labeling and with the Worker Protection Standard, 40 CFR part 170. This standard contains requirements for the protection of agricultural workers on farms, forests, nurseries, and greenhouses, and handlers of agricultural pesticides. It contains requirements for training, decontamination, notification, and emergency assistance. It also contains specific instructions and expectations pertaining to the statements on this label about personal protective equipment (PPE) and restricted entry intervals. The requirements in this box only apply to uses of this product that are covered by the Worker Protection Standard.

Do not enter or allow worker entry into treated areas during the restricted entry interval (REI) of 12 hours.

PPE required for early entry to treated areas that is permitted under the Worker Protection Standard and that involves contact with anything that has been treated, such as plants, soil, or water, is coveralls over short-sleeved shirt and long pants, chemical-resistant gloves such as nitrile, viton or barrier laminate, chemical-resistant footwear plus socks, chemical-resistant headgear for overhead exposure and protective eyewear.

STORAGE AND DISPOSAL

STORAGE

Do not contaminate water, food, or feed by storage or disposal.

Do not store near fertilizers or seeds. Store in a cool, dry place above 32°F. Do not store this product under wet conditions.

PESTICIDE DISPOSAL

- Istes resulting from the use of this product may be disposed of on site or at an approved waste disposal facility.

CONTAINER DISPOSAL

Do not reuse outer bag. Dispose of outer bag in a sanitary landfill, by incineration or, if allowed by State and local authorities, by burning. If burned, stay out of smoke.

GENERAL INFORMATION

BUCTRIL® GEL is formulated as gelatinous mixture of octanoic acid and heptanoic acid esters of bromoxynil contai, ing the equivalent of 4.0 pounds of bromoxynil per gallon of formulated product. BUCTRIL® GEL is packaged in 2-1/2 pint water soluble bags. Each water soluble bag contains 1.25 lb of bromoxynil active ingredient.

BUCTRIC CELT LANCENE POR PRODUCE PROCESS OF THE OFFICE PROCESS WAS INCOMED TO A PROCESS OF THE OFFICE PROCESS

BUCTRIL® GEL has little residual activity. Therefore subsequent flushes of weeds will not be controlled by the initial treatment. Generally crops that form a good canopy will help shade subsequent weed flushes. However, certain crops or short-stypik, farieties, for example Yaccora Rojo wheat, may not develop the crop canopy fast enough to shade the subsequent flushes of weeds.

Occasional transitory leaf burn may occur. The temporary leaf burn is similar to that seen with liquid fertilizer. Because the activity of BUCTRIL® GEL is not systemic, recovery of the crop is generally rapid with no lasting effect. Frequency and amount of leaf burn may be greater when crops are stressed by abrasive winds, cool to cold evening temperatures or mechanical injury, such as that caused by hail, sleet or insect feeding. To reduce the potential for temporary leaf burn, applications should be made to dry foliage in the recommended spray volumes per acre when weather conditions are not extreme.

MIXING. LOADING AND HANDLING INSTRUCTIONS

GENERAL HANDLING INSTRUCTIONS: Each BUCTRIL® GEL water soluble bag comes sealed in a clear plastic outer sleeve. Do not break the seal until the time of use. To use, open the end of the outer sleeve by tearing along the printed solid black line. Do not use a knife or other sharp object to break the seal. Once the outer protective sleeve is open, the water soluble bag inside can be dropped into the spray tank at the appropriate time without touching it.

BUCTRIL® GEL ALONE: Begin filling the spray tank with clean water. When bottom of spray tank is covered with water to a depth of 6-8 inches, add the recommended number of BUCTRIL® GEL soluble bags. Avoid dropping the soluble bags into the tank in such a way that the bags end up covering the recirculation and outlet holes. After adding bags, continue to fill tank with water. Allow 3-4 minutes after dropping bags into the tank for bags to dissolve before starting sgitation. Tank should be at least 1/2 full when agitation is started. Continue adding water to tank to achieve the desired level. Maintain sufficient agitation to ensure a uniform spray mixture during application.

BUCTRIL® GEL TANK-MIXTURES: Begin filling the spray tank with clean water. When bottom of spray tank is covered with water to a depth of 6-8 inches, add the recommended number of BUCTRIL® GEL soluble bags. After adding bags, continue to fill tank with water. Aftew 3-4 minutes after dropping bags into the tank for bags to dissolve before starting agitation. Tank should be at least 1/2 full when agitation is started. Add the recommended amount of wettable powder, soluble powder, flowable, EC or soluble liquid product to be tankmixed to the spray tank. Continue adding water to tank to achieve the desired level, while maintaining agitation.

BUCTRIL® GEL TANK-MIXTURES WITH SPRAYABLE LIQUID FERTILIZERS OR SPRAY ADDITIVES: Begin filling the spray tank with clean water. When bottom of spray tank is covered with water to a depth of 6-8 inches, add the recommended number of BUCTRIL® GEL soluble bags. After adding bags, continue to fill tank with water. Allow 3-4 minutes after dropping bags into the tank for bags to dissolve before starting agitation. Tank should be at least 1/2 full when agitation is started. Add the recommended amount of liquid fertilizer, surfactant or crop oil concentrate. Continue adding water to tank to achieve a desired level. If BUCTRIL® GEL is to be tankmixed with another dry or liquid pesticide formulation as well as liquid fertilizer or a supply adjuvant, add the liquid fertilizer or spray adjuvant to the tank last, then fill tank to desired level while maintaining agitation.

HANDLING PRECAUTIONS

- Do not allow the empty outer sleeve or the tear-strip to fall into the spray tank as they are not water soluble and may clog the sprayer.
- Do not handle the inner bag with wet gloves as the bag will begin to dissolve on contact with even a small amount of water.
- Do not open the inner bags or attempt to remove the gel from them. The gel is not designed to be re-measured or subdivided.
- The PVA bag should not be opened and partial bag not used for a tankmix.
- The entire contents of the water soluble bag must be used.

COMPATIBILITY OF INSECTICIDES WITH BUCTRIL® GEL

The following foliar insecticides are compatible with BUCTRIL® GEL Herbicide as tank mixtures.

INSECTICIDE COMMON NAME	TRADE NAME	FORMULATION
Diazinon	Various	Emulsifiable Concentrate
Dimethoate	Various	Emulsifiable Concentrate
Trichforfon	Dylox•	Soluble Powder
Carbofuran	Furadan [®]	Flowable
Chlorpyrifos	Lorsban [®]	Emulsifiable Concentrate
Mainthion	Various ···	Emulsifiable Concentrate
Oxydemeton-methyl	Metasystox-R®	Sprayable Concentrate
Permethrin	Pounce®	Emulaifiable Concentrate
Fenvalerate	Pydrin [®]	Emulsifiable Concentrate
Carba.yi	Sevin [®]	Sprayable wettable powder or Flowable
Demeton	Systox®	Emulsifiable Concentrate



50430

APPLICATION PROCEDURES

BUCTRIL® GEL can be applied to registered use areas by ground or aerial equipment. The following provides recommended methods of application for each crop.

	TYPE OF	APPLICATION E	QUIPMENT
CROP	GROUND	AERIAL	SPRINKLER IRRIGATION
Balance and the control of the contr		Marie Carlo Carlo Carrella Carlo Car	and the second
Sorghum (grain and forage)	X	X	X
K		E	
Seedling alfalfa	X	X	X
25.4. (1.1.)	a was a state	an marks on the contraction of	and year of the transfer of the
Gartic	X	X	X
Mint	i.)		3 3 2 3 2 3
Conservation Reserve Program (CRP) acres	X	×.	
		X	
Non-cropland/industrial sites	Х	X	

(X) Indicates recommended application use

GROUND APPLICATION

Use a standard herbicide boom sprayer that provides uniform and accurate application. Sprayer should be equipped with screens no finer than 50 mesh in the nozzle tips and in-line strainers.

Select a spray volume and delivery system that will ensure thorough and uniform spray coverage. For optimum spray distribution and thorough coverage use of flat fan nozzles (maximum tip size 8008) with a minimum spray pressure of 30 psi at the nozzle tips are recommended. Other nozzle types that produce course spray droplets may not provide adequate coverage of the weeds to ensure optimum control. Raindrop® nozzles are not recommended as weed control with BUCTRIL® GEL may be reduced. In general a minimum spray volume of 10 gallons per acre (GPA) is recommended for optimum spray coverage. A minimum of 5 GPA with a minimum spray pressure of 50 psi may be used with higher speed, low volume ground application if ground terrain, crop and weed density allow effective spray distribution. When using higher speed equipment a maximum speed of 10 mph is suggested if field conditions cause excessive boom movement during application and subsequent poor spray coverage. Ground applications made when dry, dusty field conditions exist may provide reduced weed control in wheel track areas.

When weed infestations are heavy, use of higher spray volumes and spray pressure will be helpful in obtaining uniform weed coverage. When corn or grain sorghum are large enough to interfere with the spray pattern, drop nozzles should be used to obtain uniform weed coverage. If you are unsure of the infestation level or condition of crop, consult your local extension service.

not apply, when winds are gusty or when other conditions favor poor spray coverage and/or off target spray movement.

AERIAL APPLICATION

Use orifice discs, cores and nozzle types and arrangements that will provide for optimum spray distribution and maximum coverage. In general a minimum spray volume of 5 GPA and a maximum pressure of 40 psi are recommended. A minimum spray volume of 3 GPA may be used if crop canopy and weed density allow adequate spray coverage at that gallonage.

Do not apply during inversion conditions, when winds are gusty or when other conditions favor poor spray coverage and/or off target spray movement. Off target spray movement can be minimized by increasing the spray volume per acre and not applying when winds exceed 10 mph.

CULTIVATION

When properly utilized, timely cultivations of row crops may aid overall weed control efforts as well as crop growth. However, cultivation BEFORE or DURING BUCTRIL® GEL applications may place target weeds under stress, resplicing in ergations until 5-7 Whenever BUCTRIL® GEL is being utilized in an overall weed control program, plan to postpone any anticipated cultivations until 5-7 days after application to ensure best performance.

4

BEST AVAILABLE COPY

GENERAL WEED LIST

Postemergence application of BUCTRIL® GEL Herbicide will control the following weeds when sprayed in the seedling stage. Maximum weed stage of growth is listed under RECOMMENDED USES for each crop.

Maywood

MOST SUSCEPTIBLE BROADLEAF WEED SPECIES

Annual Sowthistle **Black Nightshade Blue Mustard Bristly starbur** Coast Fiddleneck Common Cocklebur Common Lanibequarters Common Tarweed Cutlest Nightshade Eastern Black Nightshade Field Pennycress **Green Smartweed**

Jimsonweed Ladysthumb Pennsylvania Smartweed Pepperweed spp.

Shepherdspurse yerleaf Nightshade itary Buckwheat ¹Sunflower

Wild Buckwheat

Hairy Nightshade

(Sonchus oleraceus) (Solanum nigrum) (Chorispora tenella) (Acanthospermum hispidum) (Amsinckia intermedia)

(Xanthium strumarium) (Chenopodium album) (Hemizonia congesta) (Solenum triflorum)

(Solanum ptycanthum)

(Thiaspi arvense) (Polygonum scabrum) (Solanum sarachoides) (Datura stramonium)

(Polygonum persicaria) (Polygonum strumanum (Legidium spp.)

(Capsella bursa-pastoris) (Solanum elaeagnifolium) (Fagopyrum tatoricum) (Helianthus annus)

(Polygonum convolvulus)

¹For control of surflower, delay application until first emerging sunflower seedlings are 4 inches in height.

SUSCEPTIBLE BROADLEAF WEED SPECIES

(Solanum rostratum) Buffalobur (Senecio vulgaris) Common Groundsel Common ragweed (Ambrosia artemisiifolia) (Anthemis arvensis) Com Chamomile (Lithospermum arvense) Corn Gromwell **Cow Cockle** (Saponaria vaccaria) (Ambrosia trifida) Giant Ragwood (Sesbania exaltata) Hemp Seebania (Ipomoea hederacéa) hyleaf morningglory (Scieranthus annus) Knawel ²Kochia (Kochia scoparia) London Rocket (Sisymbrium irio)

(D.,...IMM (ACUPANA) (Polygonum aviculare) Prostrate Knotweed Puncture Vine (Tribulus terrestris) (Amaranthus retroflexus) ²Redroot Piaweed

(Ar*heniis cotula)

(Salsola kali) Russian Thistle ²Spiny Pigweed (Amaranthus spinosus) (Ipomoea purpurea) Tall Morningglory ²Tall Waterhemp (Amaranthus tuberculatus) (Sisymbrium altissimum) Tumble mustard (Abutilon theophrasti) Velvetleaf Venice Mallow (Hibiscus trionum) Wild Mustard (Sinapsis arvensis) Wild Radish (Raphanus raphanistrum)

²For effective control, these weeds should not exceed the 4 leaf stage or 2 inches in height, whichever comes first.

WEED SUPPRESSION

BUCTRIL® GEL suppresses the growth of Canada thistle (Cirsium arvense) by burning down top growth. Regrowth may occur.

CALIFORNIA REGISTRATIONS

BUCTRIL® GEL is not currently registered in California

SPECIFIC CROP RECOMMENDATIONS

CEREAL GRAIN CROPS

Corn (Field and Pop) and Sorghum (Grain and Forage) Small Grains (Wheat, Barley, Oats, Rye and Triticale)

FORAGE, FIBER AND SPECIALITY CROPS

Alfalfa (Seedling)

Flax

Garlic

Mint (Established Peppermint and Spearmint)

Onions

GRASS CROPS

Conservation Reserve Program Areas (CRP)

Grass Grown for Seed or Sod Production Carlos Alexanders

BEST AVAILABLE COPY

BUCTRIL® GEL RATE RECOMMENDATIONS

BUCTRIL® GEL is a 4.0 lb per gallon bromoxynil formulation packaged in water-soluble bags. When determining how much BUCTRIL® GEL to use, it must be noted that BUCTRIL® GEL is twice as concentrated as BUCTRIL® Herbicide. In addition, BUCTRIL® GEL is pre-measured. Each BUCTRIL® GEL water-soluble bag contains 2 1/2 pints of the herbicide. That amount is equivalent to 5 pints of BUCTRIL® Herbicide .

To determine how much BUCTRIL® GEL to use, consult the application rate tables and recommendation charts for the crop to be sprayed. In those charts, the BUCTRIL® GEL use rates are given in pints/acre. Note that for any given recommendation, BUCTRIL® GEI, rates are exactly half that of BUCTRIL® Herbicide rates. Once the BUCTRIL® GEL application rate per acre is selected, consult the following tables to determine how many bags to use when mixing the spray.

*		E A WAE AS Y		
NUMBER TO SEL BUCTRIES GEL PAKS TO USE	E(QHIDS) (e (e) (e) (e) (e) (e) (e) (e) (e) (e) (e		
	######################################			
5 5 7 7 3 5 5 5 5 5 5 5 5 5 5 5 5 5 5 5	40 2/3 53 1/8	25 25 40	76 178 20 23 178 28 278	12 1/8
10	50 55 278	453 50	30 33 1/8 ·	22 1/2

MIXING INSTRUCTIONS

:

- Fill spray lank with 5 to 7 inches of water.

 2 day lear butter cleaves completing the BUCTFRE® CSEL gradue pelit, where indicated by anoway in State BUCTFRE® GEL southle pak but of sleeve and indicates tank? Do for southle pak but of sleeve and indicates tank? Do for southle pak but of sleeve and indicates for southle pakin) to disable 4 to 4 minutes for southle pakin) to disable 5.8 Degri application and complete filling back with water.

BEST AVAILABLE COPY

CEREAL GRAIN CROPS

CORN (FIELD AND POP) AND SORGHUM (GRAIN AND FORAGE)

BUCTRIL® GEL RECOMMENDATIONS

		APPLICATION TIMING A	ID SPECIFIC COMMENTS
PRODUCT	RATE	CROP	WEEDS
BUCTRIL® GEL	Preemergence		See CORN AND SORGHUM APPLICATION RATE TABLE -
	1/2 - 3/4 pint/A	emergence.	BUCTRIL® GEL for list of weeds and corresponding stages of growth that
	1/2 pint/A	Apply to corn after emergence but prior to tassel emergence.	are controlled by BUCTRIL® GEL at recommended rates of application. For control of additional weeds not
		Apply to sorghum after emergence but prior to the preboot stage (growth stage 4).	
)	3/4 pint/A	Apply to corn between the 4 leaf stage and prior to tassel emergence.	
		Apply to sorghum between the 4 leaf stage and prior to preboot stage (growth stage 4).	-
BUCTRIL® GEL	LPinvA		Apply to MOST SUSCEPTIBLE troodless weeks up to the 8 less stage
		emergence:: WARNING:: DO:: NOT	OF A richestric regnition / riches in Change of great here of Comes & first
	İ	BUCTHIE GEL ALONE OF IN TANK- MOTUTES TO SCHIGHUM	Agoly to SUSCEPTIBLE broadlest weets up to the 4 leaf stige, 2 Fiches
			in height ar i inch in diameter, whichever comes first.

CORN AND SORGHUM APPLICATION RATE TABLE - BUCTRIL® GEL

When determining	g leaf stage,	Max.	Max. Weed	Max.	Max. Weed
count all leave	es except	Leaf	Height	Leaf	Height
cotyledonary	leaves	Stage	(inches)	Stage	(inches)
Black Nightshade	(Solanum nigrum)	6	6	6	6
Buffalobur	(Solanum rostratum)	4	2	6	4
Common Cocklebur	(Xanthium strumarium)	6	8	8	10
Common Lambequarters	(Chenopodium album)	•	6	•	8
Common Ragweed	(Ambrosia artemisiliolia)	6	4	8	6
Eastern Black Nightshade	(Solanum ptycanthum)	6	6	6	6
Giant Flagweed	(Ambrosia trifida)	6	4	6	6
Hemp Sesbania	(Sesbania exaltata)	-	-	4	4
lyyleaf Morningglory	(Ipomoea hederacea)	3	3	4	4
Jimsonweed	(Datura stramonium)	4	4	6	6
Kochia	(Kochia scoparia)	•	-	•	2
Ladysthumb	(Polygonum persicaria)	4	4	6	6
Pennsylvania Smartweed	(Polygonum strumarium)	4	4	6	6
The stores will be	(Dillow GOTTER)				4
Redroot Pigweed ³	(Amaranthus retroflexus)	•	• •	4	2
Spiny Pigweed ³	(Amaranthus spinosus)	-	_ •	4	2
Sunflower	(Helianthus annus)	4	- 6	6	8
Tall Morningglory	(Ipomoes purpures)	3	3	4	4
) Waterhemp ³	(Amaranthus tuberculatus)	-	•	4	2
vělvetleaf	(Abutilon theophrasti)	4	3	6	5
Venice Mallow	(Hibiscus trionum)	- •	•	4	2
Wild Buckwheat	(Polygonum convolvulus)	4	6	6	8
Wild Mustard	(Sinapis arvensis)	•	-	4	4
WEEDS SUPPRESSED					
Canada Thistle	(Cirsium arvense)	Not Rec	ommended	8 inch to	bud stage

When determining leaf stage, count all leaves except cotyledonary leaves.

BUCTRIL® GEL TANK MIXTURE RECOMMENDATIONS

		APPLICATION TIMING A	ND SPECIFIC COMMENTS
PRODUCT	RATE	CROP	WEEDS
CTRIL® GEL atrazine	Preemergence 3/8-3/4 pint/A + 1/2-1 1/5 lb ai/A	Apply to corn or sorghum before planting until just prior to crop emergence.	See CORN AND SORGHUM APPLICATION RATE TABLE - BUCTRIL® GEL + ATRAZINE TANK MIXTURES for list of weeds and corresponding stages of growth that
	3/8-1/2 pint/A + 1/2-1 1/5 lb ai/A	Apply to corn after emergence but before corn is 12 inches tall. Apply to sorghum after the 3 less stage but prior to the prebablistage (growth stage 4) or 12 inches in talget, whichever comes feet.	listed in the rate table see the
	3/4 pint/A + 1/2-1 1/5 lb ai/A	Apply to corn between the 4 leaf stage and before corn is 12 inches tall. ASPAR to acceptant since the A leaf stage stage process the pressure stage growth stages 47 cm / 2 flicthes in leafs; wasthese course that	stage but prior to the preboot stage (growth stage 4) or 12 inches in height, whichever comes first.

ATRAZINE TANK MIX RESTRICTIONS

Atrazine is a Restricted Use herbicide. Due to ground water concerns, users must read and follow all precautionary statements and instructions on the atrazine label in order to minimize the potential for atrazine to reach ground water.



² BUCTRIL® GEL suppresses the growth by burning down of top growth. Regrowth may occur.

Control of pigweeds in the high plains areas of Texas and Oklahoma may not be satisfactory with BUCTRIL® GEL Herbicide. Repeat applications may be necessary to achieve satisfactory control.

^{*} Do not apply: BUCTRIL® GEL at the 1 perl/A rate to sorphum



CORN AND SORGHUM APPLICATION RATE TABLE - BUCTRIL® GEL + ATRAZINE TANK MIXTURES


WEED SPECIES		3/8 /	70YA		Anu A	1/2	ND ATI		AnyA		int/A	3/4 F	int/A
When determining leaf stage, count all		+		1					+		•		•
eaves except cotyle	donary leaves	1/2	bei/A	1 1/5	lbel/A	1/2	bei/A	1 1/5	Dai/A		bai/A		
		MAX	MAX	MAX	MAX	MAX	MAX	MAX	MAX	MAX	MAX	MAX	MAX
	_	LEAF	WEED	LEAF	WEED	LEAF	WEED	LEAF	WEED	LEAF	WEED	LEAF	WEED
		STAGE	HEIGHT	STAGE	HEIGHT	STAGE	HEIGHT	STAGE	HEIGHT	STAGE	HEIGHT	STAGE	HEIGH
Sack Nightshade	(Solenum nigrum)	4	4	4	4	6	6	6	6	6	6	6	6
Suffeiobur	(Solenum rostratum)	4	4	4	4	6	4	8	4	8	4	6	4
Surcucumber	(Sloyos angulatus)	4	4	4	4	4	4	6	6	6	6	6	6
Common Cocklebur	(Xanthum	6	8		10		10	10	12	10	12	10	12
	strumerium)						_						
Common Lambaquarters	(Chenopodium album)	-	6	•	10	•	10	•	12	•	12	:	12
Common Ragweed	(Ambroeia artemisillolia)	5	4	8	6	8	6	8	6	8	5	8	6
assem Black Nightshade		4	4	4	4		6		6	6	6	6	6
indreleaf Momingglory	(bomose hederaces)	•	•	Ž	3	Ā	3	Ā	3	4	ž	4	3
Siant Ragwood	(Ambroeia sifida)	4	6	ě	Ă	Ġ	ă	Á	Ā	8	10	8	10
lemp Sesbenia	(Sechania exaltata)	Ă	Ă	Ă	Ă	Ă	4	4	Ă	4	4	4	4
vyleef Morningglory	(loomoes hederaces)	3	š	Ã	À	À	À	À	4	4	4	4	4
imeonweed	(Detura stramonium)	Ā	Ă	Ă	4	6	- 6	6	6	8	6	6	6
Cochin	(Kochie acoperie)	·	ž	-	ż	-	Ž	-	ž		Ă		4
adysthumb	(Polygonum persicaria)	4	4	4	4	6	6	8	8	8	8	8	8
Intest Morningglory	(Ipomose wrightii)			4	3	4	3	4	3	4	3	4	3
Incylvania Smartwood	(Polygonum strumerium)	4	4	4	4	6	6	8	8	8	8	8	8
Pitted Morningglory	(ibornose lecunose)	3	3.	4	· 4	4	4	4	4	4	4	4	4
Puncturavine	(Tribulus terrestris)		-	7			-	6	Ā	6	Ä	6	Ä
Purple Morningglory	(bornoes muricats)	_	_	2	3	2	3	2	3	ž	3	2	3
Redroot Pigweed ³	(Ameranthue retrollexus)	4	2	8	6	6	4	8	š	5	4	8	6
Smalllower Morningglory	(Jacquemonia temnifolia)	•	•	4	3	4	3	4	3	4	3	4	3
Smooth Pigweed ³	(Amerenthus hybridus)	4	2	6	4	4	2	6	4	6	4	6	4
Spiny Pigweed ³	(Ameranthus	4	2	8	6	6	4	8	6	6	4	8	6
	apinoaus)	_	_	_		_	40	48	40	40	40	40	40
Sunflower C-11 Maria along	(Hellanthus annus)	5	8 3	8	10	8	10	10	12	10 4	12	10	12
Fall Morningglory Fall Waterhemp ³	(ipomose purpurse) (Amerenthus	3 4	2	4 8	6	6	7	8	4 6	6	4	8	6
·	Elberculatus)												
Coothed Spurge	(Euphorbia dentata)	2	2	2	2	4	4	4	4	4	4	4	4
/elveteal	(Abutilon theophrasti)	4	3	4	3	6	5	6	5	8	6	8	6
/enice Mallow	(Hibiscus trionum)	4	2	4	2	4	2	4	2	4	2	4	2
Mid Buckwheat	(Polygonum convolvulus)	6	8	8	10	8	10	10	12	10	12	10	12
Mild Mustard	(Sinapis arvensis)	4	4	4	4	4	4	4	. 4	4	4	4	4
WEEDS SUPRES	SEDZ			•		_							-
lade triste	(Cirsium arvense)		Not imended		Vot mended	8	-bud	87	bud ·	8"	bud	8	bud

When determining leaf stage, count all leaves except cotyledonary leaves.

ATRAZINE CONVERSION TABLE^{1/}

ATRAZINE FORMULATION	ATRAZINE RATE POUNDS OF ACTIVE INGREDIENT PER ACRE	ATRAZINE FORMULATION RATE PER ACRE	
Atrazine 4L	1/2	1 Pint	
	1 1/5	2 2/5 Pints	
Atrazine 80WP	1/2	5/8 Pound	
	1 1/5	1 1/2 Pounds	
Aatrex [®] Nine-O ¹	1/2	3/5 Pound	
	1 1/5	1 1/3 Pounds	

^{1/}Follow all precautions and limitations on the labels of products used in tank mixture with BUCTRIL® GEL.



Selected rates of BUCTRIL® GEL + atrazine tank mixtures suppress the growth by burning down of top growth. Regrowth may occur.

If pigweeds (Amaranthus sp.) present in the field to be treated have been identified as triazine resistant biotypes, use BUCTRIL® GEL at 3/4 pint/A in a tank mixture with atrazine at 1/2 or 1 1/5 to ai/A. Applications should be made when pigweeds do not exceed the 4-leaf stage and 2 inches in height. Control of pigweeds in the high plains areas of Texas and Oklahoma may not be satisfactory with BUCTRIL® GEL+ atrazine tank mixtures. Repeat applications may be necessary to achieve satisfactory control.

SPECIAL USE DIRECTIONS FOR OTHER WEED PROBLEMS IN CORN AND SORGHUM

Large Common Cocklebur, Common Lambaquarters and Sunflower

For control of common cocklebur and common lambsquarters up to 14 inches in height and surflower up to 18 inches in height, use a posternergence application of BUCTRIL® GEL at 1/2 pint/A. Make a second application of BUCTRIL® GEL at the same rate 7 to 10 days later.

Large Velvetleaf

Canada Thistie Management

For effective management of Canada thistle, the following BUCTRIL® GEL treatments should be applied to thistle from 8° to bud stage for in-season burndown of top growth:

BUCTRIL® GEL at 3/4 pint/A + atrazine at 1/2 - 1 1/5 lbs ai/A

BUCTRIL® GEL at 3/4 pint/A + Banvel/Clarity at 1/4 - 1/2 pint/A

BUCTRIL® GEL at 3/4 pint/A + atrazine at 1/2 - 1 1/5 lbs ai/A + Banvel/Clarity at 1/8 - 1/4 pint/A

BUCTRIL® GEL at 3/4 pint/A + 2,4-D at 1/8 - 1/4 lb ai/A

BUCTRIL® GEL at 3/4 pint/A + atrazine at 1/2 - 1 1/5 lbs ai/A + 2,4-D at 1/8 - 1/4 lb ai/A

If possible follow with cultivation 14-21 days after treatment. In the fall apply 2,4-D (such as Weedone⁹ 638), Banvel/Clarity¹⁰ or Roundup⁸ at recommended rates to Canada thistle 4-8 inches tall prior to killing frost. Follow with a similar control program in next years attional crop.

ADDITIONAL BUCTRIL® GEL TANK MIXTURE RECOMMENDATIONS

		APPLICATION TIMING A	ID SPECIFIC COMMENTS
PRODUCT	RATE	CROP	WEEDS
BUCTRIL® GEL + Banvel®/Clarity®	1/2 pint/A + 1/8-1/2 pint/A	Apply to field corn after emergence but before corn is 36 inches tall or 15 days before tassel emergence, whichever comes first. Apply Id sorphism after the 3 leaf stage but prior to the preboot stage (growth stage 4) or 15 inches in height. Do not apply in the boot stage. Use drop nozzles if crop is taller than 8 inches.	application plus improved control of pigweed. For Canada thistle burndown and field bindweed suppression up to the mid-bloom stage, use 1/4 - 1/2 pint/A of Banvel/Clarity with BUCTRIL® GEL.
) ·	3/4 pint/A + 1/8-1/2 pint/A	Apply to field corn between the 4 leaf stage and before corn is 36 inches tall or 15 days before tassel emergence, whichever comes first. Apply to sorghum after the 4 leaf stage but prior to the prebook stage (growth stage 4) or 15 inches in height. Do not apply in the boot stage. Use drop nozzles if crop is taller than 8 inches.	



ADDITIONAL BUCTRIL® GEL TANK MIXTURE RECOMMENDATIONS (continued)

			ND SPECIFIC COMMENTS
PRODUCT	RATE	CROP	WEEDS
BUCTRIL® GEL + atrazine + Banvel®/Clarity®	1/2 pint/A + 1/2-1 1/5 lb ai/A + 1/8-1/4 pint/A	Apply to field corn after emergence but before corn is 12 inches tall. Accept to exerginum effect the 3 less strong to the property of the pr	All weeds controlled by BUCTRIL® GEL + atrazine tank mixtures at recommended rates of application plus improved control of pigweed. For field bindweed suppression, use 1/4 pint/A of Banvel®/Clarity® with BUCTRIL® GEL.
	3/4 pint/A + 1/2-1 1/5 lb ai/A	Apply to field corn between the 4 leaf stage and before corn is 12 inches tall.	
	1/8-1/4 pint/A	Apply to sorghum after the 4 feat stage barriers to the present stage (prowin stage 4).pr 12 inches in height, whichever comes first. Use drop nazzies it crop is faiter than 8 inches.	
BUCTRIL® GEL + 2,4-D (such as WEEDONE® or WEEDAR® brand Herbicide)	1/2 pint/A + 1/16-1/4 lb ai/A	Apply to field corn after emergence but prior to tassel emergence. Use drop nozzles if crop is taller than 8 inches. Apply to sorghum after emergence but prior to the preboot stage (growth stage 4) or 15 inches in height. Use drop reczdes if crop is taller than 4 inches.	All weeds controlled by BUCTRIL® GEL at recommended rates plus improved pigweed and kochia control. For Canada thistle burndown and field bindweed suppression up to the midbloom stage, use 1/8 - 1/4 ib ai/A of 2,4-D with BUCTRIL® GEL.
	3/4 pint/A + 1/16-1/4 lb ai/A	Apply to field corn between the 4 leaf stage and prior to tassel emergence. Use drop nozzles if crop is taller than 8 inches.	ľ
· ·		Apply to sorghum after the 4 leaf stage but prior to the prehoot stage (growth stage 4) or 15 inches in height. Use drop nozzles if crop is taller than 8 inches.	

124

CORN (FIELD AND POP) AND SORGHUM (GRAIN AND FORAGE)

ADDITIONAL BUCTRIL® GEL TANK MIXTURE RECOMMENDATIONS (continued)

		APPLICATION TIMING AN	D SPECIFIC COMMENTS
PRODUCT	RATE	CROP	WEEDS
BUCTRIL® GEL + atrazine + 2,4-D (such as WEEDONE® or WEEDAR® brand Herbicide)	1/2 pint/A + 1/2-1 1/5 lb ai/A + 1/16 -1/4 lb ai/A	Apply to field corn after emergence but before the corn is 12 inches tall. Use drop nozzles if crop is taller than 8 inches.	All weeds controlled by BUCTRIL® GEL + atrazine tank mixtures at recommended rates of application plus improved devils claw control. For Canada thistle burndown and field bindweed suppression, use 1/8 - 1/4 lb ai/A of 2,4-D with BUCTRIL® GEL.
)	3/4 pint/A + 1/2-1 1/5 lb ai/A + 1/16-1/4 lb ai/A	Apply to field corn between the 4 leaf stage and before the corn is 12 inches tall. Use drop nozzles if crop is taller than 8 inches. Apply to sorphism after the 4 leaf stage but prior to the preboot stage (growth stage 4) or 12 inches in height, whichever comes first. Usedrop nozzles if crop is taller than 8 inchests.	
BUCTRIL® GEL + Accent® + non-ionic surfactant	1/2 pint/A + 2/3 oz/A + 1 qt/100 gal of v:ater (0.25% v/v)	Apply to field compreemergence or posternergence up to 35° tall complete drop sozziele only when com is 24 - 38 inches tall. Do not apply this tankints to sorghum.	All broadleaf weeds controlled by BUCTRIL® GEL at 1/2 or 3/4 pt/A plus grasses and broadleaves controlled by Accent. For optimum weed control, treat when broadleaves and grasses are in the recommended growth stage or size. Follow the weed size guideline on the BUCTRIL® GEL or Accent labels that are least restrictive.
)	3/4 pint/A + 2/3 oz/A +. 1 qt/100 gal of water (0.25% v/v)	Apply to field corn postemergence after the 4 leaf stage up to 36 inches in height. Use drop nozzles only when corn is 24 - 36 inches tall. Do not apply this tenknik to sorghum.	
BUCTRIL® GEL. + atrazine + Accent® + non-ionic surfactant	1/2 pint/A + 1/2 - 1 1/5 lb ai/A + 2/3 oz/A + 1 qt/100 gal of water (0.25% v/v)	Apply to field corn preemergence through posternergence but before the corn is 12 inches tall. Do not apply this tankmix to sorghum.	All broadleaf weeds controlled by BUCTRIL® GEL + atrazine plus grasses and broadleaves controlled by Accent. For optimum weed control, treat when broadleaves and grasses are in the recommended growth stage or size. Follow the weed size guideline on the BUCTRIL® GEL or Accent labels that are least restrictive.
	3/4 pint/A + 1/2 - 1 1/5 lb ai/A + 2/3 oz/A + 1 qt/100 gal of water (0.25% v/v)	Apply to field corn between the 4 and stage of bray growth but before the corn set 2 bid as talks Do not apply the senants to sorghum; a security of a continue.	



CORN (FIELD AND POP) AND SORGHUM (GRAIN AND FORAGE)

ADDITIONAL BUCTRIL® GEL TANK MIXTURE RECOMMENDATIONS (continued)

1		APPLICATION TIMING AND SPECIFIC COMMENTS				
PRODUCT	RATE	CROP	WEEDS			
BUCTRIL® GEL	1/2 pint/A					
+ Beacon [®] + non-ionic surfactant	0.38-0.76 oz/A ¹ (1-2 packets/4 acres) + 1 qt/100 gal of water (0.25% v/v)		grasses and broadleaves controlled by Beacon®. For optimum weed control treat when broadleaves and grasses are in the recommended growth stage or size. Follow the weed size guidelines on the BUCTRIL® GEL or Beacon® labels that are least restrictive.			
BUCTRIL® GEL + Stinger®	1/2 pint/A + 1/3-2/3 pint/A	Apply to field corn after emergence up to 24 inches in height.	All weeds controlled by BUCTRiL® GEL at recommended rates of application plus improved Canada thistle burndown. For optimum			
	· ·	•	performance apply to Canada thistle at least 4 inches in diameter or height but before bud stage.			
	3/4 pint/A + 1/3 - 2/3 pint/A	Apply to field corn from 4 leaf stage up to 24 inches in height.				
BUCTRIL® GEL + Atrazine	1/2 pint/A + 1/2-1 1/5 lb ai/A	Apply to field corn after emergence but before corn is 12 inches tall.	All weeds controlled by BUCTRIL® GEL + atrazine tank mixtures at recommended rates of application			
+ Stinger [®]	1/3-2/3 pint/A	·	plus improved Canada thistle burndown. For optimum performance apply to Canada thistle at least 4 inches in diameter or height but before bud stage.			
	3/4 pint/A	Apply to field corn from 4 leaf stage but before corn is 12 inches tall.				
	1/2 - 1 1/5 lb ai/A + 1/3 - 2/3 pint/A					
Pursune Fursune Stable Stables and Mondonic surfaceages	9/8-1/2 pint/A 4 currows/A 2002 controller control controller	hybrids, prasessing, resistance to Pursuit herbicite: Contact your seed association further information. Apoly this panel mbibliographic seems here.	pint/A plus glant (citally redroct pigers 4/4) and other glass sand craciosare ed bressering Depuis			

CORN (FIELD AND POP) AND SORGHUM (GRAIN AND FORAGE)

ADDITIONAL BUCTRIL® GEL TANK MIXTURE RECOMMENDATIONS (continued)

		APPLICATION TIMING A	ID SPECIFIC COMMENTS
PRODUCT	RATE	CROP	WEEDS
BUCTRIL® GEL. + Bladex® 80W or Bladex® 90DF ⁵	1/2 pint/A + 1 1/2-2 1/2 lb/A ¹ or 1 3/10-2 1/5 lb/A ¹	stage and before the fifth leaf is visible in the whorl. Tank mixture with	control of foxtails and other annual grasses that do not exceed 1 1/2 inches in height.
BUCTRIL® GEL + Extrazine® 11 DF ⁵ or Extrazine® 90DF	1/2 pint/A + 1 3/10-2 1/5 lb/A ¹	under cold, wet weather conditions or to weather, storm, disease or insect-stressed field com. Do not add adjuvants such as surfactants or cropoils or fertilizer solutions as excessive cropinjury may occur. Do not apply to popcorn or com grown for seed.	use rate by consulting the tank mixture product use directions for soil texture, organic matter and previous barbicide application to that crop
BUCTRIL® GEL Jundup®	Preemergence 1/2-3/4 pint/A + 1/2-3 pints/A	Apply to corn or sorghum before planting time up until just prior to crop emergence.	All weeds controlled by BUCTRIL® GEL at recommended rates of application plus control of certain grass and perennial weeds. Refer to Roundup® label for rate to use depending on weeds present at time of application.

RESTRICTIONS AND PRECAUTIONS: Corn (Field and Pop) and Sorghum (Grain and Forage)

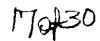
- BUCTRIL® GEL does not control grasses. Therefore, it is recommended that a suitable grass control program be used to provide any required grass control.
- Addition of a spray additive or mixture with liquid fertilizers may cause excessive crop leafburn.
- Seed corn producers should consult the respective seed corn company regarding tolerance of certain seed production inbred lines to BUCTRIL® GEL
- Do not apply BUCTRIL® GEL to postemergence to seed corn inbreds or popcorn prior to the 3 leaf stage of crop growth as excessive crop leaf burn may occur.
- Do not plant rotational crops until the following season.
 - Do not cut crop for feed, fodder or graze within 30 days of application.
- The total cumulative rate should not exceed 1 1/2 pints/A per season.
- Postemergence application prior to the 3 leaf growth stage of corn or sorghum may result in increased crop leaf burn.
- Tank mixtures with Accent[®]/nonionic surfactant or Beacon[®]/nonionic surfactant may result in increased initial crop leaf burn. Use
 of crop oil concentrate, nitrogen fertilizer solution or other adjuvants in BUCTRIL[®] GEL + Accent[®] or BUCTRIL[®] GEL + Beacon[®]
 tank mixtures may result in a further increase in crop leaf burn.
- Special care should be taken when using BUCTRIL® GEL and Banvel®/Clarity ®or 2,4-D tank mixtures to avoid off target drift to sensitive crops.
- Tank mixtures with 2,4-D or Banvel®/Clarity ®can cause stalk brittleness to field corn or sorghum. Winds or cultivation may cause breakage while crop is brittle.
- Follow all restrictions and precautions on the label of all products used in tank mixture with BUCTRIL® GEL.



SMALL GRAINS (WHEAT, BARLEY, OATS, RYE AND TRITICALE)

BUCTRIL® GEL RECOMMENDATIONS

•		APPLICATION TIMING AN	ID SPECIFIC COMMENTS
PRODUCT	RATE	CROP	WEEDS
	9/43 HIN/A # 7/4		WEED IS THE RITE BY BUILDING OF PARTY O
3	Small Grains underseeded with Alfalfa 1/2-3/4 pint/A	Apply to small grains (wheat, barley, oats, rye or triticale) underseeded with alfalfa after small grains emergence up to the boot stage and when underseeded alfalfa has a minimum of 4 trifoliate leaves. Do not apply BUCTRIL® if temperatures are expected to exceed 70° F at or 3 days following application or unacceptable alfalfa injury may occur.	SUSCEPTIBLE and 3/4 pint/A to SUSCEPTIBLE broadleaf weeds that do not exceed the 4 leaf stage, 2 inches in height or 1 inch in diameter, whichever comes first.



BUCTRIL® GEL TANK MIXTURE RECOMMENDATIONS

			ID SPECIFIC COMMENTS
PRODUCT	RATE	CROP	WEEDS
BUCTRIL® GEL + 2,4-D (such as WEEDONE® or WEEDAR®)	1/2-1 pint/A + 1/4-1/2 ib ai/A	Apply to wheat, barley, oats and rye from the fully tillered but before jointing stage.	This tankmix improves control of mustards and pigweed. Apply to weeds up to the 4 leaf stage, 2 inches in height or 1 inch in diameter, whichever comes first.
	3/8-1/2 pint/A + 1/4-1/2 lb al/A	Apply to wheat and barley in Minnesota, North and South Dakota from 'the fully tillered but before jointing stage.	This tankmix improves control of wild buckwheat, redroot pigweed and wild mustard. Apply to weeds up to the 4 leaf stage, 2 inches in height or 1 inch in diameter, whichever comes first.
BUCTRIL® GEL. + MCPA (such as RHONOX® or RHOMENE®) -	1/2-1 pint/A + 1/4-1/2 lb ai/A	Apply to wheat, barley, oats and rye from the 4 leaf stage but before jointing.	This tankmix improves control of mustards, pigweed and kochia. Apply to weeds up to the 4 leaf stage, 2 inches in height or 1 inch in diameter, whichever comes first.
BUCTRIL® GEL	1/2-3/4 pint/A + 1/8-1/4 pint/A	Fall seeded wheat apply prior to the jointing stage. Spring seeded wheat apply up to the 5 leaf stage.	This tankmix improves control of broadleaves such as prostrate knotweed. Apply to weeds up to the 4 leaf stage, 2 inches in height or 1 inch in diameter, whichever comes first.
BUCTRIL® GEL + Glean® + nonionic surfactant	3/8-3/4 pint/A + 1/8-1/3 oz/A + 1 qt/100 gal of water	Apply to wheat and barley from the 2 leaf stage but before boot stage. Refer to Glean® label for crop rotation and other restrictions.	This tankmix improves control of broadleaves such as henbit, tansy mustard and pigweed. Apply to weeds up to the 4 leaf stage, 4 inches in height or 2 inches in diameter, whichever comes first.
BUCTRIL® GEL + Ally® + nonionic surfactant	3/8-3/4 pint/A + 1/10 oz/A + 1 qt/100 gal of water	Apply to wheat and barley from the 2 leaf stage but before the boot stage. Refer to Ally® label for crop rotation and other restrictions.	This tankmix improves control of broadleaves such as tansy mustard and pigweed. Apply to weeds up to the 4 leaf stage, 4 inches in height or 2 inches in diameter, whichever comes first.
BUCTRIL® GEL nesse® nonionic surfactant	3/8-3/4 pint/A + 1/6-1/3 oz/A + 1 qt/100 gal of water	Apply to wheat and barley from the 2 leaf stage but before the boot stage. Refer to Finesse® label for crop rotation and other restrictions.	This tankmix improves control of broadfeaves such as tansy mustard, henbit, chickweed and pigweed. Apply to weeds up to the 4 leaf stage, 4 inches in height or 2 inches in diameter, whichever comes first.
BUCTRIL® GEL + Amber® + nonionic surfactant	3/8-3/4 pint/A + 0.28 - 0.58 oz/A + 0.25 - 0.5% v/v	Apply to wheat and barley after the 3 leaf stage but before the flagleaf is visible. Refer to the Amber® label for crop rotation and other restrictions.	This tankmix improves control of broadleaves such as tansy mustard, henbit, and pigweed. Apply to weeds up to the 4 leaf stage, 4 inches in height or 2 inches in diameter, whichever comes first.

			D SPECIFIC COMMENTS
PRODUCT	RATE	CROP	WEEDS
BUCTRIL® GEL + Express® + nonionic surfactant	1/2-3/4 pint/A + 1/6-1/3 oz/A + 1 qt/100 gal of water	Winter wheat. Apply after crop is in the 2 leaf stage but before the flag leaf is visible. Refer to Express® label for crop rotation and other restrictions.	This tankmix improves control of broadleaf weeds such as redroot pigweed, tansy mustard and suppression of Canada thistle. Apply to annual weeds up to the 4 leaf stage, 4 inches tall or across and up to
	3/8-3/4 pint/A + 1/6-1/3 oz/A + 1 qt/100 gal of water	Spring wheat and barley. Apply after crop is in the 2 leaf stage but before the flag leaf is visible. Refer to Express® label for crop rotation and other restrictions.	Canada thistle 4 to 8 inches tall with 2 to 6 inches of new growth.
BUCTRIL® GEL + Harmony® Extra ⁵ - nonionic surfactant	3/8-3/4 pint/A + 3/10 oz/A + 1 qt/100 gal of water	Winter wheat. Apply after the 2 leaf stage but before the 3rd node is detectable. Refer to the Harmony® Extra label for crop-rotation and other restrictions. Spring wheat and barley. Apply after the 2 leaf stage but before the 1st node is detectable. Refer to the Harmony® Extra label for crop rotation and other restrictions.	This tankmix improves control of broadleaf weeds such as henbit, chickweed and redroot pigweed. Apply to weeds up to the 4 leaf stage, 4 inches in height or across, whichever comes first.
BUCTRIL® GEL + Curtail® or Curtail® M	1/2-3/4 pint/A · + 2 pints/A	Apply to wheat and barlay after the crop begins to tiller up to the 1st node detectable.	
BUCTRIL® GEL + metribuzin (Sencor® or Lexone®)	1/2-5/8 pint/A + 1/8-1/4 lb ai/A	Winter wheat in Idaho, Montana, Oregon and Washington. Apply in spring after growth has started and secondary roots with a minimum of 3 to 4 tillers have been established but before boot stage. Avoid application when crop has experienced winter kill, frost damage, disease or drought.	weeds that do not exceed 2 inches tail or rosettes of 2 inches in diameter. The higher use rates of both products
BUCTRIL® GEL + diuron	1/2 pint/A + 4/10 lb ai/A	Winter wheat and winter barley in Idaho, Oregon and Washington. Use only in areas where annual rainfall exceeds 16 inches. One fall application after emergence but before soil freezes or in spring as soon as soil thaws.	gromwell. Apply to weeds before they are 2 inches tall or 2 inches in diameter.
BUCTRIL® GEL + Tiller®	1/2 pint/A + 1 pint/A		

SMALL GRAINS (WHEAT, BARLEY, OATS, RYE AND TRITICALE)

BUCTRIL® GEL TANK MIXTURE RECOMMENDATIONS (continued)

		APPLICATION TIMING AN	ID SPECIFIC COMMENTS
PRODUCT	RATE	CROP	WEEDS
BUCTRIL® GEL + Hoelon®	1/2-3/4 pint/A + 2 - 2 2/3 pints/A	Spring Barley. After emergence but before jointing. Avoid using this tank mixture on barley exposed to cold (lower than 40°F) and/or prolonged wet weather conditions as crop injury may result.	green foxtail and annual ryegrass control in addition to broadleaves. Apply to grasses 1-3 leaf stage and
	1/2-3/4 pint/A + 2 - 2 2/3 pints/A	Winter wheat and spring wheat. After emergence but before jointing.	This tankmix will provide wild oat, green foxtail and annual ryegrass control in addition to broadleaves. Apply to grassed 1-4 leaf stage and broadleaves no larger than 4 leaf stage or rosettes of 1.5 inches in diameter.
BUCTRIL® GEL.	1/2-1 pint/A + 2 1/2-4 pints/A	Winter Wheat. Four leaf to tillering stage. Refer to Avenge label for varietal and other restrictions.	Apply to wild oats in the 3-5 leaf stage and broadleaves that do not exceed the 4 leaf stage or rosettes of 1.5
		Spring Wheat. Five to 6 leaf stage. Refer to Avenge® label for varietal and other restrictions.	inches in diameter. Avenge use rates per acre are 2.5 pints (1-10 oats per sq. ft.), 3 pints (11-25 oats per sq.ft.) or 4 pints (more than 25 oats per
		Barley. Two to 7 leaf stage.	sq. ft.).

RESTRICTIONS AND PRECAUTIONS: Small Grains (Wheat, Barley, Oats, Rye and Triticale)

- Do not graze treated fields within 30 days following treatment.
- Do not apply when crops are under moisture stress.
- Do not apply when crop canopy covers the weeds as poor weed control will result.
- Do not apply when underseeded alfalfa is under moisture, temperature, insect or disease stress or has been stressed by other pesticide carryover or application.
- Do not add a surfactant or crop oil when applying to underseeded alfalfa or increased injury will occur.
- 🐪 Do not cut for feed or graze spring treated underseeded alfalfa within 30 days following treatment:
- Do not cut for feed or graze fall or winter treated underseeded alfalfa until spring, at least 60 days following treatment.
- Reduced weed control may occur when weeds are stressed from lack of moisture or cold temperatures.
- Refer to labels of products used in tank mixture of additional restrictions and precautions.
- Do not plant rotational crops until the following season.



200430


FORAGE, FIBER AND SPECIALITY CROPS

ALFALFA (SEEDLING)

BUCTRIL® GEL RECOMMENDATIONS

		APPLICATION TIMING AF	ID SPECIFIC COMMENTS
PRODUCT	RATE	CROP	WEEDS
BUCTRIL® GEL	1/2-3/4 pint/A	has a minimum of 4 trifoliate leaves. When alfalfa stand is uneven and conditions favor leafburn, unacceptable crop injury may occur to alfalfa in the 2 trifoliate or smaller stage of growth. If you are unsure of	SUSCEPTIBLE broadleaf weeds and 3/4 pint/A for SUSCEPTIBLE broadleaf weeds (See general weed list) when weeds do not exceed 4 leaf stage, 2 inches in height or 1 inch in diameter, whichever comes first. BUCTRIL® GEL will not adequately control over-wintered pennycress, henbit and mustards.





BUCTRIL® GEL TANK MIXTURE RECOMMENDATIONS

		APPLICATION TIMING A	ND SPECIFIC COMMENTS
PRODUCT	RATE	CROP	WEEDS
BUCTRIL® GEL + BUTYRAC® 2009 (2,4-DB)	1/2 pint/A + 1 quart/A	alfalfa when the majority of the field has a minimum of 4 trifoliate leaves. When alfalfa stand is uneven and conditions favor leafburn, unacceptable crop injury may occur to	pennycress, henbit and mustards.

RESTRICTIONS AND PRECAUTIONS: Alfalfa (Seedling)

- Crop leafburn can occur following BUCTRIL® GEL application. Warm, humid conditions may enhance leaf burn. New crop growth will
 not be affected. Alfalfa yield should not be reduced although total biomass tonnage may decrease compared to a weedy field due to
 weed removal.
- Do not apply when alfalfa is under moisture, temperature, insect or disease stress or has been stressed by other pesticide carryover or application.
- · Do not add a surfactant or crop oil unless specified in the use directions because increased affalfa injury will occur.
- Do not cut for feed or graze spring treated alfalfa within 30 days following treatment.
- 🛰 Do not cut for feed or graze fall or winter treated alfalfa until spring, at least 60 days following treatment.
 - The total cumulative rate of BUCTRIL® GEL should not exceed 1 pint/A per season.
- The use of Eptam[®] preemergence may enhance crop leaf burn from postemergence application of BUCTRIL[®] GEL and should be considered prior to using BUCTRIL[®] GEL.
- Follow all restrictions and precautions on the tank mixture product label when a BUCTRIL® GEL tank mixture is used.
- · Tank mixture with 2,4-DB may result in unacceptable crop leaf burn especially under warm, humid weather conditions.



FLAX (Linum usitatissimum only)

BUCTRIL® GEL RECOMMENDATIONS

		APPLICATION TIMING AND SPECIFIC COMMENTS		
PRODUCT	RATE	CROP	WEEDS	
BUCTRIL® GEL.	1/2 pint/A		Apply to MOST SUSCEPTIBLE weeds that do not exceed the 4 leaf stage, 2 inches in height or 1 inch in diameter, whichever comes first.	

BUCTRIL® GEL TANK MIXTURE RECOMMENDATIONS

		APPLICATION	
PRODUCT	RATE	CROP	WEEDS
			CONTROL CONTROL CONTROL CONTROL CONTROL DATE OF THE CONTROL CONTROL CONTROL CONTROL POR SERVICE OF THE CONTROL CONTROL CONTROL SET OF THE DUCTOR CONTROL CONTROL CONTROL CONTROL CONTROL POR SET OF SET OF SET OF THE CONTROL POR SET OF SET OF SET OF THE CONTROL POR SET OF SET OF SET OF THE CONTROL CONTROL POR SET OF SET OF SET OF THE CONTROL CONTROL POR SET OF SET OF SET OF THE CONTROL CONTROL POR SET OF SET OF SET OF THE CONTROL CONTROL POR SET OF SET OF SET OF THE CONTROL CONTROL CONTROL POR SET OF SET OF SET OF THE CONTROL CONTROL CONTROL CONTROL POR SET OF

RESTRICTIONS AND PRECAUTIONS: Flax (Linum usitatissium only)

- . Do not apply if temperatures are expected to exceed 85° F at or 3 days following application or crop injury may occur.
- Unacceptable crop injury may occur following BUCTRIL® GEL application to flax grown on high organic, peat type soils.
- Application under high humidity conditions can injure flax.
- · Follow all precautions, directions and restrictions on the Hoelon label when using in tank mixture with BUCTRIL® GEL.

Do not use on ornamental flax.

July W

GARLIC

BUCTRIL® GEL RECOMMENDATIONS

PRODUCT	RATE	APPLICATION TIMING AT	ID SPECIFIC COMMENTS WEEDS
BUCTRIL® GEL	3/4-1 pint/A	Apply to garlic after emergence but before 12 inches in height.	Apply to MOST SUSCEPTIBLE and SUSCEPTIBLE broadleaf weeds up to the 4 leaf stage, 2 inches in height or 1 inch in diameter, whichever comes first.

PRECAUTIONS AND RESTRICTIONS: Garlic

- Use a minimum of 20 gallons per acre for ground application.
 - BUCTRIL® GEL can be applied through automated sprinkler irrigation application.
- . Do not harvest within 112 days following treatment (except garlic grown in muck soils in Northeastern United States).

MINT ESTABLISHED PEPPERMINT AND SPEARMINT ONLY

BUCTRIL® GEL RECOMMENDATIONS

		APPLICATION TIMING AND SPECIFIC COMMENTS	
PRODUCT	RATE	CROP	WEEDS
BUCTRIL® GEL	1/2-3/4 pint/A	Apply to dormant or actively growing established peppermint or spearmint crops that exhibit good vigor.	Apply to MOST SUSCEPTIBLE and SUSCEPTIBLE weeds that do not exceed the 4 leaf stage, 2 inches in height or 1 inch in diameter, whichever comes first.

ESTRICTIONS AND PRECAUTIONS: Mint

- Application made to mint when temperatures are expected to exceed 70°F at or 5 days following application may result in unacceptable crop injury. This injury is more likely to occur following BUCTRIL® GEL application in the spring.
- Do not apply to mint growing under adverse conditions including diseases, insects, nematodes, high salt content soil, drought, excessive moisture, winter damage or other environmental stress.
- Contraining blicaling a country from the first contract of the - BUCTRIL® GEL can cause temporary stunting and discoloration of the mint particularly from the spring application. However the
 injury symptoms are only temporary and have not caused yield reduction.
- Use of BUCTRIL® GEL in combination with other products may increase temporary stunting and discoloration.
- Do not harvest within 70 days following treatment.
- Do not apply more than 3.0 pints of BUCTRIL® GEL total product per acre to mint in a single growing season.



ONIONS

BUCTRIL® GEL RECOMMENDATIONS

			ID SPECIFIC COMMENTS
PRODUCT	RATE	CROP	WEEDS
BUCTRIL® GEL.	Preemergence 1/2-3/4 pint/A		control MOST SUSCEPTIBLE weeds and 3/4 pint/A for SUSCEPTIBLE weeds. Weeds should not exceed the 4 leaf stage, 2 inches in height or 1 inch in diameter, whichever comes
	Postemergence 1/2-3/4 pint/A	Apply only to onions which have 2 to 5 true leaves.	
.		Use at least 50-70 gallons of water per acre and apply by ground equipment or chemigation only. Water volume is important - CONCENTRATED SPRAYS KILL ONIONS. Thorough and uniform coverage is necessary for good weed control.	
		In onion-producing areas, certain environmental conditions reduce development of waxy coating on the onion leaves, thus increasing the possibility of injury. Dry soil, dry onion foliage, high light intensity, low humidity, and high temperatures tend to increase the waxy coating on onion leaves and thus reducing chances for injury. It is essential that the soil and onion foliage be dry at the time of application. Humidity should be low and dew should be off the plants.	

RESTRICTIONS AND PRECAUTIONS: Onlone

- The sensitivity of onions to BUCTRIL® GEL varies with the variety and environmental conditions. Therefore, even if all the label directions are followed, BUCTRIL® GEL application still may cause injury to onions under certain circumstances.
- Do not irrigate onions that have received a preemergence application of BUCTRIL® GEL for 2 days following application or within 3 days of crop emergence.

Do not use BUCTRI © CEL on coince grown under low light intensity in group such as Counce work of the Councedon

- Do not use BUCTRIL® GEL on onions grown under low light intensity, in areas such as Oregon, west of the Cascades.
- Do not treat onions damaged by sand, insects, or diseases.
- · Do not apply with aerial equipment.
- · Do not add surfactant.

BEST AVAILABLE COPY

GRASS CROPS

CONSERVATION RESERVE PROGRAM AREAS (CRP)

BUCTRIL® GEL RECOMMENDATIONS

•		APPLICATION TIMING AND SPECIFIC COMMENTS		
PRODUCT	RATE	CROP	WEEDS	
BUCTRIL® GEL	1/2-1 pint/A	Apply to grasses after emergence. If alfalfa is planted apply after the 4 trifoliate leaf stage.	Apply to MOST SUSCEPTIBLE and SUSCEPTIBLE broadleaf weeds up to the 4 leaf stage, 2 inches in height or 1 inch in diameter, whichever comes first.	

BUCTRIL® GEL TANK MIXTURE RECOMMENDATIONS

		APPLICATION TIMING AND SPECIFIC COMMENTS		
PRODUCT	RATE	CROP -	WEEDS	
BUCTRIL® GEL. brinene® or Rhonox® (MCPA)	1/2-1 pint/A + 1/4 - 1/2 pint/A	have reached the 3 leaf stage. Do not use this tank mixture in areas where	This tankmix improves control of mustards, pigweed, and kochia. Apply up to the 4 leaf stage, 2 inches in height or 1 inch in diameter, whichever comes first.	

RESTRICTIONS AND PRECAUTIONS: CRP AREAS

- · Do not allow livestock to graze in treated areas or feed treated grass and forage to livestock.
- Do not add spray adjuvants or fluid fertilizers when applying BUCTRIL® GEL to CRP areas planted with alfalfa or other legumes.
- Do not apply BUCTRIL® GEL to CRP areas planted with alfalfa if temperatures are expected to exceed 80°F or severe crop injury may occur. If legumes other than alfalfa have been planted, severe crop injury may occur at any application temperature.
- . Do not apply more than 3/4 pint/A of BUCTRIL® GEL to CRP acres that are underseeded with alfalfa.

GRASSES GROWN FOR SEED OR SOD PRODUCTION

BUCTRILE GEL RECOMMENDATIONS Seedling and Established Grasses

PRODUCT	Por ACRE	Per 1006 SQ FT	CROPAGE 22 CHARACTER STATES	
BUCTAL * CACE	72 to 1	9/0 % 3/8 FL 02	production peron qui poor strose Establishe surrespectorer prince Electric of productions product Scriptory Establishes product Surrespectorer productions	e listing of susceptible broadless weeks

RESTRICTIONS AND PRECAUTIONS: Greens grown for mediate sod production

- Do not allow ilvestock to graze in treeted areas or leed treated grasses to ilvestock.
- Do not apply BUCTRIL® GEL to grasses grown for seed or sod production with backpack or hand-held application equipment.

Nolvicianien in interestration

		Apply to established and newly seeded non-residential turigrass when weeds are small and actively growing. Established turigrasses that are tolerant to BUCTRIL® GEL include bentgrasses, Kentucky Bluegrass, Fescues, Ryegrass, Bermudagrass, St. Augustinegrass and Zoyiagrass. BUCTRIL® GEL may also be used on seedling grasses such as Merion, Park, Delta, or common Kentucky Bluegrasses, Penniawn, Chewings, Illahee or Alta Fescues, Orchard grass, Highland, Seaside or Astoria Bentgrasses, perennial Ryegrasses, Bahiagrass and Zoysiagrass.	
_			**

RESTRICTIONS AND PRECAUTIONS Non-residential sturiors seems. It is a sale to be a superior of forces and the sale of the sale

25

BEST AVAILABLE COPY

AL PRODUCTION					
)		•	•	.⁴ .	
TRICTIFIC COLUMN TO THE PARTY OF THE PARTY O			CONTROL OF THE CONTRO	sactora de la cost (discos On el S)	A power expense, presigned listed of these GENERALS WELLTS LISTED for BUCTFILES GEL presigned by the collection of powers with the collection of the collect
BLICTHE & GET.	Pit 1. (25 to 1. (25	ODGO H O.O.12	Appres of established and turigrams only as This causes injury store is a Augustine grass and carpet grass a	treatment may styrasees a Sil adeprate and	

ESTABLISHED NON-RESIDENTIAL TURFGRASS

ADDITIONAL BUCTRIL® GEL TANK MIXTURE RECOMMENDATIONS (continued)

2011 2011 2011 2011 2011 2011 2011 2011				STEADLING SAT	psesprepiered vilages en
PROTIBLE CELLS THE SAME MOPE 2.4-D	CE D C	OR FLOT	Acciy (a establicada noriginas only (a lestablicada noriginas only (a lestablicada noriginas) (a lesta	Course on St.	All areast procles previously lensing these SEREALS WEED & ISTALICE BUILDING SEREIC STREEP BUILDING SEREIC

RESTRICTIONS AND PRECAUTIONS: Non-residential turigrasses

BUCTRILIO GEL WEEDONE® DPG tarkinings are not allowed in Gallomin.

Do not allow investock to graze in treated areas or feet treated grasses to breatock.

Do not apply RUCTRIL® GEL to non-residential out with backpack or hand-held application equipment.

27

NON-CROPLAND

NONEGROPHANDS

Norse and Marie and Medicine stars

	Production of the control of the con	OF CAR	Exercises Control of the Control of

RESTRICTIONS AND PRECAUTIONS: Non-Craplend and Industrial Sites

Od not allow investock to graze in treated aroses or feed treated plant material to [investock.]
Addition of surfactant or crop of concentrate may improve burndown of broadlest weeds to
Do not apply BUCTRILO GEL to non-cropterid and industrial situatively backpack or trans-to-

28

200430

LIMITED WARRANTY AND DISCLAIMER

The manufacturer warrants (a) that this product conforms to the chemical description on the label; (b) that this product is reasonably fit for the purpose set forth in the directions for use when it is used in accordance with such directions; and (c) that the directions, warnings and other statements on this label are based upon responsible expert's evaluation of reasonable tests of effectiveness of toxicity to laboratory animals and to plants, and of residues on food crops and upon reports of field experience. Tests have not been made on all varieties or in all states or under all conditions. THE MANUFACTURER NEITHER MAKES NOR INTENDS, NOR DOES IT AUTHORIZE ANY AGENT OR REPRESENTATIVE TO MAKE, ANY OTHER WARRANTIES EXPRESS OR IMPLIED AND IT EXPRESSLY EXCLUDES AND DISCLAIMS ALL IMPLIED WARRANTIES OF MERCHANTABILITY OR FITNESS FOR A PARTICULAR PURPOSE.

THIS WARRANTY DOES NOT EXTEND TO, AND THE BUYER SHALL BE SOLELY RESPONSIBLE FOR, ANY AND ALL LOSS OR DAMAGE WHICH RESULTS FROM THE USE OF THIS PRODUCT IN ANY MANNER WHICH IS INCONSISTENT WITH THE LABEL DIRECTIONS, WARNINGS OR CAUTIONS.

BUYER'S EXCLUSIVE REMEDY AND MANUFACTURER'S OR SELLER'S EXCLUSIVE LIABILITY FOR ANY AND ALL CLAIMS, LOSSES DAMAGE OR INJURIES RESULTING FROM THE USE OR HANDLING OF THIS PRODUCT, WHETHER OR NOT BASED IN CONTRACT, NEGLIGENCE, STRICT LIABILITY IN TORT OR OTHERWISE, SHALL BE LIMITED AT THE MANUFACTURER'S OPTION TO REPLACEMENT OF OR THE REPAYMENT OF THE PURCHASE PRICE FOR THE QUANTITY OF PRODUCT WITH RESPECT TO WHICH DAMAGES ARE CLAIMED. IN NO EVENT SHALL MANUFACTURER OR SELLER BE LIABLE FOR SPECIAL, INDIRECT OR CONSEQUENTIAL DAMAGES RESULTING FROM THE USE OR HANDLING OF THIS PRODUCT.

NOTICE TO BUYER

Purchase of this material does not confer any rights under patents governing this product or the use thereof in countries outside of the United States.

Phone-Poulenc Ag Company
D. Box 12014, 2 T.W. Alexander Drive
Hesearch Triangle Park, North Carolina 27709

BUCTRIL, BUTYRAC, RHOMENE, RHONOX, SEVIN, WEEDAR, and WEEDONE are registered trademarks of Rhône-Poulenc.

Averge and Pursuit are registered trademarks of American Cyanamid Company.

Dylox, Metasystox, Sencor, and Systox are registered trademarks of Bayer AG.

Raindrop is a registered trademark of Delavan Corporation.

Curtail, Lorsban, and Stinger are registered trademarks of DowElanco Chemical Company.

Accent, Ally, Bladex, Express, Extrazine, Finesse, Glean, Harmony, Lexone, and Pydrin are registered trademarks of E.I. DuPont DeNemours and Company.

Furadan and Pounce are registered trademarks of FMC Corporation.

Dash, Hoelon, and Titler are registered trademarks of Hoechst-Roussel Company.

Roundup is a registered trademark of Monsanto Company.

Banvel and Clarity are registered trademarks of Sandoz Crop Protection Corporation.

Eptan is a registered trademark of ICI Americas Inc.

Aatrex, Amber, and Beacon are registered trademarks of Ciba-Geigy Corporation.

Poast is a registered trademark of BASF Corporation.

BEST AVAILABLE COPY

BUCTRIL® GEL Herbicide (PENDING) Submitted 10/14/93.