USE ONLY ON WHITE AND FAST COLORS USE ON SILK, WOOL, CHAMOIS OR LEATHER.

BLEACH CLOTHES-If you soak clothes, add tablespoon of BLEACH to each gallon of cold or lukewarm water. Stir well. Add soap powder or soap flakes. Put in white cotton or linen clothes. Soak half-hour or overnight. Wash as usual; rinse. If you do not soak clothes, add tablespoon of BLEACH to each gallon of first water. Stir, put in white clothes. Let stand ten minutes, then rinse.

REMOVE SCORCH AND STAINS Such as; fruit, ink, berry, medicine. Dip with cotton or linen fabrics in cold water to remove starch. Mix 3 tablespoons of BLEACH in quart of cold water. Stir well. Soak fabric 5 to 10 minutes. Rinse thoroughly, If brown stains from ink remain, remove with lemon juice or vinegar.

BRIGHTEN PAINTED WOODWORK, Drainboards, Breadboards, Shelves, Wooden Utensils-2 Tablespoons of BLEACH in quart of cold water.

GENERAL USE-Ranges, fond utensils, linoleum, windows, wicker, vases, bottleswash thoroughly, then rinse with fresh solution of 2 tablespoons of BLEACH in a quart of cold water.

BLEACH FLOORS-Wash floors, Mix 1/2 pint of BLEACH to a gallon of cold water. Apply and let stand for 10 minutes. Rinse. To bleach floor mops, dish cloths, dish towels, etc. wash in strong suds containing BLEACH.

MILDEW Soak white cotton or linen fabric (NOT SILK OR WOOL) in cold water about 15 Min. Then reimmerse fabric in solution of 3 tablespoons of BLEACH to each qt. of water for ten minutes. Hang in sunlight.

> Distributed By CROWN SUPPLY, INC. 310 Sixth St., South, **ARLINGTON 2, VA.**

CROWN





ACTIVE INGREDIENT: SODIUM HYPOCHLORITE 5.25% BY WT. INERT INGREDIENTS: \$4.75% BY WT.

NET CONTENTS 1 QUART FLUID

CAUTION-KEEP OUT OF REACH OF CHILDREN.

FOR BEST RESUL' ACCORDANCE WITH

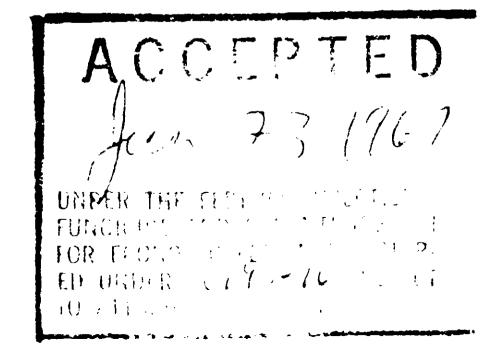
REFRIGERATOR To Clean, Disi and shelves. Then keep wet for to each gt. of warm water. Rinse DRAIN PIPES To clean and deodo SICK ROOM-Wash all utensils; spoons of BLEACH to each quart. TOILET BOWLS Deodorize with BLEACH and a few drops of vine WHITEN PORCELAINS AND TI spoons BLEACH in quart of cold DISINFECTANT Dish cloths, ha immerse for 5 minutes in solut or lukewarm water. Rinse and dry

TRANSFER TO

DO NOT U OR TO

Undituted Bleach will irritate skin or milk or white of egg or feed cooked

> KEEP COOL 1



USE ONLY ON WHITE AND FAST COLORS NOT USE ON SILK, WOOL, CHAMOIS OR LEATHER.

BLEACH CLOTHES-If you soak clothes, add tablespoon of BLEACH to each gallon of cold or lukewarm water. Stir well. Add soap powder or soap flakes. Put in white cotton or linen clothes. Soak half-hour or overnight. Wash as usual; rinse.-If you do not soak clothes, add tablespoon of BLEACH to each gallon of first water. Stir, put in white clothes. Let stand ten minutes, then rinse.

REMOVE SCORCH AND STAINS-Such as; fruit, ink, berry, medicine. Dip with cotton or linen fabrics in cold water to remove starch. Mix 3 tablespoons of BLEACH in quart of cold water. Stir well. Sock fabric 5 to 10 minutes. Rinse thoroughly. If brown stains from ink remain, remove with lemon juice or vinegar.


BRIGHTEN PAINTED WOODWORK, Drainboards, Breadboards, Shelves, Wooden Utensils-2 Tablespoons of BLEACH in quart of cold water.

GENERAL USE-Ranges, food utensils, linoleum, windows, wicker, vases, bottleswash thoroughly, then rinse with fresh solution of 2 tablespoons of BLEACH in a quart of cold water.

BLEACH FLOORS-Wash floors, Mix 1/2 pint of BLEACH to a gallon of cold water. Apply and let stand for 10 minutes. Rinse. To bleach floor mops, dish cloths, dish towels, etc. wash in strong suds containing BLEACH.

MILDEW-Soak white cotton or linen fabric (NOT SILK OR WOOL) in cold water about 15 Min. Then reimmerse fabric in solution of 3 tablespoons of BLEACH to each qt. of water for ten minutes. Hang in sunlight.

> Distributed By CROWN SUPPLY, INC. 310 Sixth St., South, ARLINGTON 2, VA.



ACTIVE INGREDIENT: SODIUM NYPOCHLORITE 5.25% BY WT. INERT INGREDIENTS: 94.75% BY WT.

NET CONTENTS I QUART FLUID

CAUTION-KEEP OUT OF REACH OF CHILDREN.

FOR BEST RESULT ACCORDANCE WITE

REFRIGERATOR-To Clean, Disi and shelves. Then keep wet for to each qt. of warm water. Rinse ! DRAIN PIPES-To clean and deods SICK ROOM-Wash all utensils. spoons of BLEACH to each quary TOILET BOWLS-Deodorize with BLEACH and a few drops of vine WHITEN PORCELAINS AND TI spoons BLEACH in quart of cold DISINFECTANT-Dish cloths, has Immerse for 5 minutes in soluti or lukewarm water. Rinse and dry

TRANSFER TO AVOID

> DO NOT US OR TO

Indituted Bleoch will irritate skin or milk or white of egg or feed cooked

> **KEEP** COOL 1

ACCEPTED

Jun 73 1967

UNDER THE FEDERAL INSECTICIDE FUNGICIDE AND RODENTICIDE ACT FOR ECONOMIC POISON REGISTER-ED UNDER NO 193-10 SUBJECT TO ATTACHED (Comments.

AST COLORS WOOL,

BLEACH to each gallon soap flakes. Put in white usual; rinse.-If you do not of first water. Stir, put in


medicine. Dip with cotton cons of BLEACH in quart phoroughly. If brown stains

irds, Shelves, Wooden

wicker, vases, bottlesons of BLEACH in a quart

to a gallon of cold water. or mops, dish cloths, dish

YOOL) in cold water about of BLEACH to each gt. of



ACTIVE INGREDIENT: SODIUM NYPOCHLORITE 5.25% BY WT.

INERT INGREDIENTS: 94.75% BY WT.

NET CONTENTS 1 QUART FLUID

CAUTION-KEEP OUT OF REACH OF CHILDREN.

FOR BEST RESULTS USE BLEACH STRICTLY IN ACCORDANCE WITH THE FOLLOWING DIRECTIONS

REFRIGERATOR-To Clean, Disinfect and Deodorize. Thoroughly wash inside surface and shelves. Then keep wet for 5 Min. with a solution of 3 tablespoons of BLEACH to each qt. of warm water. Rinse well with plain water. Air Dry.

DRAIN PIPES-To clean and deodorize, flush with boiling water, then add cup of BLEACH. SICK ROOM-Wash all utensils, then place in BLEACH solution for 5 minutes, 3 tablespoons of BLEACH to each quartiof hot water. Rinse. Dry.

TOILET BOWLS-Deodorize with few drops of BLEACH. For stains, use 1/2 cup of BLEACH and a few drops of vinegar. Let stand over night.

WHITEN PORCELAINS AND TILE-For bathtubs, sinks, wash basins, marble-2 tablespoons BLEACH in quart of cold water. Rinse surface.

DISINFECTANT-Dish cloths, handkerchiefs, diapers, etc. First, wash in clean water, Immerse for 5 minutes in solution of 3 tablespoons of BLEACH to each quart of cold or lukewarm water. Rinse and dry.

TRANSFER TO FOOD OR BEVERAGE CONTAINERS.

CAUTION DO NOT USE BLEACH WITH AMMONIA OR TOILET BOWL CLEANERS

Undiluted Bleach will irritate skin or eyes. Rinse immediately, If accidentally taken internally administer milk or white of egg or feed cooked cereal. Call Physician. Point mouth of container away from you when

> CONTAINER UPRIGHT IN COOL PLACE TIGHTLY CAPPED

ACCEPTED Jun 23 1967

UNDER THE FEDERAL INSECTICIDE FUNGICIDE AND RODENTICIDE ACT FOR ECONOMIC POISON REGISTER-ED UNDER NO 1.23-10. SUBJECT

TO ATTACHED COMMENTS.