05-21-2001

UNITED STATES ENVIRONMENTAL PROTECTION AGENCY

WASHINGTON, D.C. 20460

OFFICE OF PREVENTION, PESTICIDES AND TOXIC SUBSTANCES

MAY 2 1 2004

Mr. Rich Lotstein Regulatory Product Manager Syngenta Crop Protection, Inc. P.O. Box 18300 Greensboro, NC 27419

Dear Mr. Lotstein:

Subject: Barricade® 65WG Herbicide EPA Registration No. 100-834 × Application and Letter Dated August 11, 2003, Request To Delete the Section of Label: "Plants Grown for Cut Foliage Production"

The subject application dated August 11, 2003 requesting the deletion of the "Plants Grown for Cut Foliage Production" section of the label of Barricade® 65WG Herbicide has been reviewed, published as described in PR Notice 91-1 and found to be acceptable under the Federal Insecticide, Fungicide and Rodenticide Act (FIFRA), as amended, provided that you:

- Delete the word "selective" throughout the label or describe the meaning of this descriptor as it applies to the labeling that follows its use, on pages 1, 7, 12, and 40.
- 2. Revise the claimed sites under the 6th bullet on the front panel of the label that follows the words: "For preemergence control of grass and broadleaf weeds in:" by deleting the words "or surrounding municipal grounds and government installations:. Such claims could constitute misbranding under section 156.10(a)(5)(v) as it could "directly or indirectly imply that this pesticide product is recommended or endorsed by an Agency of the Federal Government or a municipality.
- 3. Submit one (1) copy of the final printed label prior to your shipment of this pesticide product under the enclosed revised stamped label.

If these conditions are not complied with, the registration

-2-

will be subject to cancellation in accordance with FIFRA, section 6(e). Your release for shipment under this labeling constitutes acceptance of these conditions. A stamped copy of the label is enclosed for your records.

Sincerely yours,

|s|

Joanne I. Miller Product Manager (23) Herbicide Branch Registration Division (7505C)

Enclosure

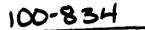
Loose Pack and Water Soluble Master Label Barricade 65WG

Barricade® 65WG

Herbicide

ACCEPTED with COMMENTS in EPA Letter Deted MAY 2 1 2004

Under the Federal Insecticide, Fungicide, and Rodenticide Act as amended, for the posticide registered under EPA Reg. No.



Active Ingredient:	
Prodiamine*:	
Other Ingredients:	35.0%
Total:	100.0%

*CAS No. 29091-21-2

For selective preemergence control of grass and broadleaf weeds in:

- Established turfgrasses (excluding golf course putting greens), lawns and sod nurseries
- Container, field-grown and landscape ornamentals
- Conifer and hardwood seedling nurseries
- Established perennials and wildflower plantings
- Non-crop areas, including plantings on or surrounding municipal grounds and government installations, managed rights-of-way for transportation systems and . utilities (including, roadways, roadsides, railways and equipment yards)
- Facilities including substations, tank farms, pumping stations, parking and storage areas, and ungrazed fence rows
- Christmas tree farms

KEEP OUT OF REACH OF CHILDREN.

CAUTION

See additional precautionary statements and directions for use inside booklet.

EPA Reg. No. 100-834 EPA Est.

3 lbs. (loose pack packaging) New Weight

10 lbs. (loose pack packaging) Net Weight

10 x ½ pound (water-soluble packets; 5 lbs total net contents per container) Net Weight

PRECAUTIONARY STATEMENTS

Hazards to Humans and Domestic Animals

CAUTION

Harmful if inhaled or absorbed through the skin. Avoid contact with skin, eyes, or clothing. Avoid breathing dust. Prolonged or frequently repeated skin contact may cause allergic reactions in some individuals.

	FIRST AID		
lf in eyes	 Hold eye open and rinse slowly and gently with water for 15- 20 minutes. 		
	 Remove contact lenses, if present, after the first 5 minutes, then continue ringing and 		
	then continue rinsing eye.		
lf on skin or	Call a poison control center or doctor for treatment advice.		
	Take off contaminated clothing. Disce a big impredictely with planty of water for 15,20		
clothing	 Rinse skin immediately with plenty of water for 15-20 minutes. 		
	 Call a poison control center or doctor for treatment advice. 		
In inhaled	Move person to fresh air.		
	 If person is not breathing, call 911 or an ambulance, then give artificial respiration, preferably by mouth-to-mouth, if possible. 		
	 Call a poison control center or doctor for treatment advice. 		
If swallowed	 Call a poison control center or doctor immediately for treatment advice. 		
	Have person sip a glass of water if able to swallow.		
	 Do not induce vomiting unless told to do so by the poison control center or doctor. 		
	Do not give anything by mouth to an unconscious person.		
Have the product conta	Have the product container or label with you when calling a poison control center or		
doctor, or going for trea	doctor, or going for treatment.		
an ann ann de le commente en le commente d'Anne en le commente de la commente de la commente de la commente de	HOT LINE NUMBER		
 For 24-Hour Med 	lical Emergency Assistance (Human or Animal) or Chemical		
Emer	gency Assistance (Spill, Leak, Fire, or Accident)		
	Call		
	1-800-888-8372		

4/42

Personal Protective Equipment (PPE)

WPS USES:

Applicators and other handlers (other than mixers and loaders) who handle this pesticide for any use covered by the Worker Protection Standard (40 CFR Part 170) - in general, agricultural-plant uses are covered, must wear:

- Long-sleeved shirt and long pants
- Chemical-resistant gloves, such as butyl rubber >14 mils, or neoprene rubber >14 mils, or nitrile rubber >14 mils
- Shoes plus socks

Mixers and Loaders must wear:

- Long-sleeved shirt and long pants
- Chemical-resistant gloves, such as butyl rubber >14 mils, or neoprene rubber >14 mils, or nitrile rubber >14 mils
- Shoes plus socks

NON-WPS USES:

Mixers and loaders who handle this pesticide for any use NOT covered by the Worker Protection Standard (40 CFR Part 170) - in general, only agricultural-plant uses are covered by the WPS, must wear:

Waterproof gloves

Follow manufacturer's instructions for cleaning/maintaining PPE. If no such instructions for washables, use detergent and hot water. Keep and wash PPE separately from other laundry.

Engineering Controls Statements

When handlers use closed systems or enclosed cabs in a manner that meets the requirements listed in the Worker Protection Standard (WPS) for agricultural pesticides [40 CFR 170.240 (d) (4-6)], the handler PPE requirements may be reduced or modified as specified in the WPS.

User Safety Recommendations:

- Users should:
- Wash hands before eating, drinking, chewing gum, using tobacco, or using the toilet.
- Remove clothing immediately if pesticide gets inside. Then wash thoroughly and put on clean clothing.
- After handling this product, immediately wash the outside of gloves before removing them, then remove gloves and all other PPE. Immediately wash thoroughly and change into clean clothing.

Environmental Hazards

This product has low solubility in water. At the limit of solubility, this product is not toxic to fish. However, at concentrations substantially above the level of water solubility, it may be toxic to fish. Do not apply directly to water, to areas where surface water is present or to intertidal areas below the mean high water mark. Drift and runoff from treated areas may be hazardous to aquatic organisms in adjacent sites. Do not contaminate water when disposing of equipment wash water.

CONDITIONS OF SALE AND LIMITATION OF WARRANTY AND LIABILITY

NOTICE: Read the entire Directions for Use and Conditions of Sale and Limitation of Warranty and Liability before buying or using this product. If the terms are not acceptable, return the product at once, unopened, and the purchase price will be refunded.

The Directions for Use of this product should be followed carefully. It is impossible to eliminate all risks inherently associated with the use of this product. Crop injury, ineffectiveness or other unintended consequences may result because of such factors as manner of use or application, weather or crop conditions, presence of other materials or other influencing factors in the use of the product, which are beyond the control of SYNGENTA CROP PROTECTION, Inc. or Seller. All such risks shall be assumed by Buyer and User, and Buyer and User agree to hold SYNGENTA and Seller harmless for any claims relating to such factors.

SYNGENTA warrants that this product conforms to the chemical description on the label and is reasonably fit for the purposes stated in the Directions for Use, subject to the inherent risks referred to above, when used in accordance with directions under normal use conditions. This warranty does not extend to the use of the product contrary to label instructions, or under abnormal conditions or under conditions not reasonably foreseeable to or beyond the control of Seller or SYNGENTA, and Buyer and User assume the risk of any such use. SYNGENTA MAKES NO WARRANTIES OF MERCHANTABILITY OR OF FITNESS FOR A PARTICULAR PURPOSE NOR ANY OTHER EXPRESS OR IMPLIED WARRANTY EXCEPT AS STATED ABOVE.

In no event shall SYNGENTA or Seller be liable for any incidental, consequential or special damages resulting from the use or handling of this product. THE EXCLUSIVE REMEDY OF THE USER OR BUYER, AND THE EXCLUSIVE LIABILITY OF SYNGENTA AND SELLER FOR ANY AND ALL CLAIMS, LOSSES, INJURIES OR DAMAGES (INCLUDING CLAIMS BASED ON BREACH OF WARRANTY, CONTRACT, NEGLIGENCE, TORT, STRICT LIABILITY OR OTHERWISE) RESULTING FROM THE USE OR HANDLING OF THIS PRODUCT, SHALL BE THE RETURN OF THE PURCHASE PRICE OF THE PRODUCT OR, AT THE ELECTION OF SYNGENTA OR SELLER, THE REPLACEMENT OF THE PRODUCT.

SYNGENTA and Seller offer this product, and Buyer and User accept it, subject to the foregoing Conditions of Sale and Limitations of Warranty and Liability, which may not be modified except by written agreement signed by a duly authorized representative of SYNGENTA.

DIRECTIONS FOR USE

It is a violation of Federal Law to use this product in a manner inconsistent with its labeling.

Do not apply this product in a way that will contact workers or other persons, either directly or through drift. Only protected handlers may be in the area during application. For any requirements specific to your State or Tribe, consult the agency responsible for pesticide regulation.

AGRICULTURAL USE REQUIREMENTS

Use this product only in accordance with its labeling and with the Worker Protection Standard, 40 CFR part 170. This Standard contains requirements for the protection of agricultural workers on farms, forests, nurseries, and greenhouses, and handlers of agricultural pesticides. It contains requirements for training, decontamination, notification, and emergency assistance. It also contains specific instructions and exceptions pertaining to the statements on this label about personal protective equipment (PPE) and restricted-entry interval. The requirements in this box only apply to uses of this product that are covered by the Worker Protection Standard.

Do not enter or allow worker entry into treated areas during the restricted entry interval (REI) of 12 hours.

Exception: If the product is soil injected or soil incorporated, the Worker Protection Standard, under certain circumstances, allows workers to enter the treated area if there will be no contact with anything that has been treated.

PPE required for early entry to treated areas that is permitted under the Worker Protection Standard and that involves contact with anything that has been treated, such as plants, soil, or water is:

- Coveralls
- Chemical-resistant gloves, such as butyl rubber >14 mils, or neoprene rubber > 14 mils, or nitrile rubber > 14 mils
- Shoes plus socks

Water Soluble Packets

This box contains Barricade 65WG in 0.5 lb. water soluble packets. These packets are designed to be dropped, unopened, into the spray tank.

Do not remove water soluble packets from container except for immediate use. Reseal the outer container after use.

STORAGE AND DISPOSAL

Do not contaminate water, food, or feed by storage or disposal.

Storage

Store in original container away from fertilizer, feed, or food stuffs.

Pesticide Disposal

Wastes resulting from the use of this product may be disposed of on site or at an approved waste disposal facility.

Container Disposal

Paper bags and boxes: Completely empty container into application equipment. Then dispose of empty bag or box in a sanitary landfill or incinerate; or, if allowed by state and local authorities, burn locally. Stay out of smoke from burning container.

Plastic jugs: Triple rinse (or equivalent) and dispose of container in a sanitary landfill or incinerate, or if allowed by state and local authorities, burn locally. Stay out of smoke from burning containers.

Container Disposal for Water Soluble Packets:

Do not reuse outer container. Dispose of empty box in a sanitary landfill or incinerate; or if allowed by state and local authorities, burn locally; Stay out of smoke from burning container.

For minor spills, leaks, or other accidental contamination, follow all precautions indicated on this label and clean up immediately. Take special care to avoid contamination of equipment and facilities during cleanup procedures and disposal of wastes. In the event of a major spill, fire, or other emergency, call 1-800-888-8372, day or night.

GENERAL INFORMATION

WHERE TO USE

Barricade 65WG is a selective preemergence herbicide that provides residual control of many grass and broadleaf weeds in:

 Established turf grasses (excluding golf course putting greens), lawns and sod nurseries 1142

- Container, field grown and landscape ornamentals
- Conifer and hardwood seedling nurseries
- · Established perennials and wildflower plantings
- Non-crop areas, including plantings on or surrounding municipal grounds and government installations, managed rights-of-way for transportation systems and utilities (including roadways, roadsides, railways and equipment yards)
- Facilities including substations, tank farms, pumping stations, parking and storage areas, and ungrazed fence rows
- Christmas tree farms

HOW BARRICADE 65WG WORKS

Barricade 65WG controls susceptible weeds by preventing growth and development of newly germinated weed seeds. Weed control is most effective when Barricade 65WG is activated by at least 0.5 inch of rainfall or irrigation or shallow incorporation (1 to 2 inches) before weed seeds germinate and within 14 days following application.

USE PRECAUTIONS

Do not graze or feed livestock forage cut from areas treated with Barricade 65WG

Do not apply Barricade 65WG to plants that will be consumed for food use.

Follow all applicable directions, restrictions, and precautions on the labels of EPA registered tank mix partners.

Do not blend Barricade 65WG onto dry fertilizer or any other granular material.

Chemigation: Do not apply this product through any type of irrigation system unless instructed otherwise in this label.

Do not apply aerially.

Do not apply to golf course putting greens.

NEW PLANTINGS, REPLANTING AND ROTATIONAL PLANTINGS

Nursery, landscape, or non-crop land areas treated with Barricade 65WG should be rotated only to ornamental species listed on this label for 1 year following application unless the following test has shown species safety:

Before planting a species not listed on this label, it is recommended that several test strips of an indicator plant such as wheat, sorghum or corn be sown into the treated area. If the indicator plants germinate and grow normally to a height of 12 inches with normal root development, it is safe to plant.

In areas disturbed by new plantings or replanting of labeled species, it may be necessary to retreat exposed soil to maintain satisfactory weed control.

MIXING AND APPLICATION PROCEDURES

MIXING (For loose pack)

Barricade 65WG must be mixed thoroughly in the spray tank to ensure uniform application. Follow these steps:

- 1. Fill the spray tank ¼ full with clean water or fluid fertilizer only.
- 2. Start agitation and check to ensure it is working properly.
- 3. Add Barricade 65WG directly into the tank.
- 4. Add the rest of the carrier to obtain the final spray volume.
- 5. A spray colorant may be used with Barricade 65WG to mark areas as they are treated. This will improve application accuracy by minimizing swath skips and overlaps.
- 6. Maintain vigorous agitation in the spray tank before and during the application. This will ensure a well-mixed spray suspension.
- 7. Do not allow spray suspension to dry in the tank. Thoroughly clean the sprayer after use by flushing the system with water containing a detergent. Refer to **Pesticide Disposal** section of this label for waste disposal.

MIXING (For water soluble packets)

Barricade 65WG must be mixed thoroughly in the spray tank to ensure uniform application. Follow these steps:

- 1. Settling of product can occur during shipment. Wearing chemical-resistant gloves, "fluff" product like a pillow to improve distribution of product and help speed dissolving process.
- 2. Fill the spray tank ¼ full with clean water only.
- 3. Start agitation and check to insure it is working properly.

11/42

- 4. Add water soluble packets of Barricade 65WG and any other tank mix partners that are packaged in water soluble bags directly into the tank.
- 5. Allow packets to dissolve completely before adding any fertilizer additives and the rest of the water to obtain the final spray volume.
- If liquid fertilizer is the primary carrier, dissolve Barricade 65WG packets in a separate mixing vat at a minimum of one quart clean water to each pound of Barricade 65WG. Dissolve packets completely in vat before adding to spray tank.
- 7. Maintain vigorous agitation in the spray tank before and during the application. This will ensure a well-mixed spray suspension.
- 8. A spray colorant may be used with Barricade 65WG to mark areas as they are treated. This will improve application accuracy by minimizing swath skips and overlaps.
- 9. Thoroughly clean the sprayer after use by flushing the system with water containing a detergent.
- 10. Refer to **Pesticide Disposal** section of this label for waste disposal. Do not allow spray suspension to dry in the tank.

TANK MIXING BARRICADE 65WG

Barricade 65WG may be tank mixed with certain other EPA-registered herbicides to provide a broader spectrum of weed control or to control emerged weeds. Refer to the specific directions for use for tank mix partners, and consult the label(s) of the individual tank mix partner(s) for use rate, application timing, weeds controlled, and specific precautions and/or restrictions. Tank mixes are permitted only in states where the tank mix partner(s) are registered for the application site and the turf and ornamental species listed. When using Barricade 65WG in a tank mixture with other pesticides, observe the most restrictive label limitations and precautions on the labels of the products used.

Before tank mixing with other pesticides not named on this label, compatibility must be tested. See the **Compatibility Test** section below.

COMPATIBILITY TEST

Ì

Before mixing Barricade 65WG with other pesticides in the spray tank, test the compatibility by mixing all components (carrier and pesticide products) in a small container in proportionate quantities. For example, a 1-quart jar would be 1/100 the volume of a 25 gal./A spray rate. At 1 lb./A the Barricade 65WG rate would be proportional to 4.5 g per quart. Add approximately 1.5 teaspoons to a quart of water. Calculate amounts for other products based on rate per acre. An approximate volume would be 1.5 teaspoons for each pound per acre of a dry formulation and 0.5 teaspoons for each pint per acre of a liquid formulation. (See following table).

742

(As	<u> </u>	Rate Per	
Component Formulations	Acre	1,000 Sq. Ft.	Level Teaspoons
Barricade 65WG	1.0 lb.	0.4 oz	1 1/2
Dry Tank Mix Partners	1.0 lb.	0.4 oz.	1 1/2
Liquid Tank Mix Partners	1.0 pt.	0.4 oz.	1/2

Amount of Component to Add to One Quart Jar of Spray Carrier (Assuming Carrier Volume of 25 gals./A)

If components do not ball up or form flakes, sludge, gels, oily films or layers then the mixture is compatible. Incompatibility will usually occur within 5 minutes after mixing. If the components are not compatible, a compatibility agent must be added to the tank mixture. Rerun the test to determine if the mixture is suitable after addition of the compatibility agent. If components are still not compatible, do not tank mix.

MIXING ORDER FOR TANK MIXTURES

Notes: 1) When mixing Barricade 65WG with other components (carrier and partner pesticide products), allow products to completely dissolve between steps. This is key when tank-mixing with ester formulations. 2) Maintain agitation throughout mixing and application of the mixture.

Add the products to the spray tank in the following order:

- 1. Add products packaged in water-soluble bags first. Agitate the tank mixture. Allow the water-soluble bags to completely dissolve and the product to disperse before adding any other tank-mix partner.
- 2. Then add water dispersible granules (WDG or WG formulations) and wettable powders (WP formulations). Add wettable powders to the tank as agitation continues. Allow the product to disperse completely before other products are added.
- 3. Add spray adjuvants and spray markers. Read the adjuvant's label first and use only those adjuvants approved for application to turf and ornamentals.
- 4. Add flowable liquids (FL) or suspension concentrates (SC).
- 5. Add emulsifiable concentrates (EC) last.

APPLICATION

Apply Barricade 65WG in a minimum of 20 gals./A (0.5 gal/1,000 sq. ft.) of carrier (water and/or fluid fertilizer) using a calibrated, low-pressure sprayer with 50-mesh or coarser screens. A broadcast boom or hand-held wand designed for herbicide or insecticide application will provide the best results. Select nozzle pressure and gallonage to provide complete coverage.

SPECIFIC USE DIRECTIONS

ESTABLISHED TURF

Barricade 65WG is a selective preemergence herbicide that, when properly applied, will control certain grass and broadleaf weeds listed on this label in established turfgrasses including:

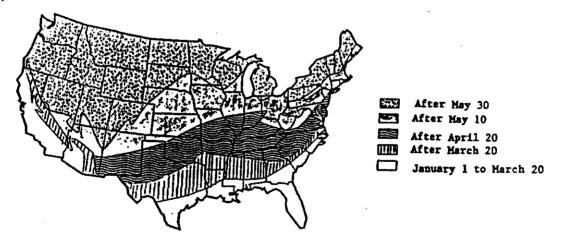
- Golf courses excluding putting greens
- Lawns
- Sod nurseries

The maximum amount of Barricade 65WG that may be applied per year is given for each turfgrass species in the Annual Use Rates – Turfgrass" section of this label.

For optimum weed control, Barricade 65WG should be activated by at least 0.5 inch of rainfall or irrigation before weed seeds germinate and within 14 days following application. See the map below for approximate crabgrass seed germination dates.

CRABGRASS SEED GERMINATION DATES

Approximate Date



Use Precautions – Turfgrass

1. Do not apply Barricade 65WG to areas where dichondra, colonial bentgrass, velvet bentgrass or annual bluegrass (*Poa annua*) are desirable species.


- 2. Do not harvest treated sod within 90 days of application. To avoid turfgrass injury, do not apply to newly set sod until the sod has rooted and exposed edges have filled in.
- 3. To avoid turfgrass injury do not apply Barricade 65WG to turf stressed by conditions such as drought, low fertility, or pest damage.
- 4. Disturbing the herbicide barrier with cultural practices such as disking may result in reduced weed control.
- 5. Do not apply Barricade 65WG to golf course putting greens.
- 6. If the depth of the creeping bentgrass root system becomes shallow and root tips contact Barricade-treated soil, new root formation may be inhibited. Mowing height can affect the depth of a plant's root system. To avoid this, do not apply Barricade to creeping bentgrass less than 0.5 inch in height.

Application Timing and Rate – Turfgrass

Barricade 65WG may be applied as a single application or in sequential applications to control weeds germinating throughout the year. All applications should be made before target weeds germinate. Barricade 65WG will not control weeds that have already emerged.

The amount of Barricade 65WG to apply is based upon: 1) the length of weed control desired (the higher the application rate, the longer the control; see Figure 1), 2) the turf species, and 3) the amount which is applied to the turf species per calendar year (see Table 1).





1642

Annual Use Rates – Turfgrass

Barricade 65WG can be applied to the turfgrass species listed in the following table. Do not apply more than the highest rate listed for each species in a calendar year.

Turf Species	lbs. product/A	oz. product/ 1,000 sq. ft.	Area treated per water soluble packet (sq. ft.)
Bermudagrass ² Bahiagrass Centipedegrass Kikuyugrass Seashore Paspalum St. Augustinegrass ³ Tall Fescue (including turf-type) Zoysiagrass	1.0-2.3 ¹	0.36 -0.83	22,000-9,600
Buffalograss Kentucky Bluegrass Perennial Ryegrass	0.5-1.50 ¹	0.185-0.55	44,000-14,700
Fine Fescue	0.5-1.151	0.185-0.42	44,000-19,100
Creeping Bentgrass (0.5 inches or more in height) ⁴	0.5-1.00 ¹	0.185-0.37	44,000-22,000

Table 1: Maximum Application Rate of Barricade 65WG per Calendar Year for Turfgrass Species¹

¹Barricade 65WG may be applied more than once a year as long as the total amount applied is not greater than the maximum application rate per calendar year for the turf species. All applications must be made before weed seeds germinate.

² May be used on newly-sprigged or plugged Bermudagrass at rates not to exceed 0.80 lb./A (0.30 oz./1,000 sq. ft.). Newly-sprigged or plugged Bermudagrass stolon rooting may be temporarily retarded.

³Use an initial rate of 0.75-1.5 lbs./A (0.28-0.55 oz./1000 sq. ft.) per application.

⁴To avoid grass injury, do not apply Barricade 65WG to creeping bentgrass mowed at less than 0.5 inch in height.

17/42

-15-

Weeds Controlled (Turf, Ornamentals)

When used as directed in this label Barricade 65WG will control the following weeds:

Barnyardgrass Bluegrass, Annual (Poa annua) ¹ Carpetweed	Kochia Lambsquarter, Common Lovegrass
Chickweed, Common ²	Panicum, (Texas, Fall, Browntop)
Chickweed, Mouseear (from seed)	Pigweed
Crabgrass (Large, Smooth) ³	Purslane, Common
Crowfootgrass	Pusley, Florida
Cupgrass, Woolly	Rescuegrass ⁴
Foxtails, Annual	Shepherd's Purse ²
Goosegrass ⁵	Signalgrass, Broadleaf
Henbit ²	Speedwell, Persian
Itchgrass	Sprangletop
Johnsongrass (from seed)	Spurge, Prostrate
Junglerice	Witchgrass
Knotweed ²	Woodsorrel, Yellow (from seed)

¹ In areas where *Poa annua* is a winter annual, apply Barricade 65WG (see **Table 1**) in August or September to established, non-overseeded turf before *Poa annua* seeds germinate. These timings are approximate. Consult State Extension Service for more specific timing for your area. Also see the section of this label *Poa Annua* Control in Established Bermudagrass -Overseeded with Perennial Ryegrass.

² To control this weed, apply Barricade 65WG in late summer, fall, or winter before weed seeds germinate.

³ Fall Applications for Spring Crabgrass Control in Cool-Season Grasses:

In those areas where the ground freezes in the winter, Barricade 65WG can be applied in the fall at rates of 1.0-1.15 lbs./A after the soil temperature falls below 50°F but before the ground freezes. This application will control crabgrass the following spring.

⁴ Suppression only.

⁵ In many areas a single application of 1.0-2.3 lbs./A Barricade 65WG will control goosegrass. However, under heavy goosegrass pressure and/or an extended growing season, the most effective control may be maintained by making a "split application" (i.e., two applications) that does not exceed the maximum application rate per calendar year for the turfgrass species.

-16-

When to Apply Barricade 65WG After Overseeding Turf

Injury to desirable seedlings is likely if Barricade 65WG is applied before the secondary roots of seedlings are in the second inch of soil (not thatch plus soil). To reduce the potential to injure overseeded turf, wait 60 days after seeding or until after the second mowing, whichever is longer, before applying Barricade 65WG.

When to Overseed After Application – All States* Barricade 65WG will inhibit the development of turfgrass species overseeded too soon after application. Follow rates and intervals in the table below for best overseeding/reseeding results.

*Note: See exceptions for *Poa annua* Control in Established Bermudagrass Overseeded with Perennial Ryegrass below.

Amount of Barricade 65WG	Interval (Months) Before Overseeding*		
Ibs. Product/A	North	Transition	South
0.75	4	4	4
1.00	5	4	4
1.15	6	5	5
1.25	بر ب	6	6
1.50	میں	7	7
1.75			9
2.00		• • • • • • • • • • • • • • • • • • •	10
2.30			12

Poa annua Control in Established Bermudagrass Overseeded with Perennial Ryegrass (Arizona, California, Nevada and Texas Only)

Use on golf courses (excluding golf course putting greens), lawns, and sod nurseries when overseeding with perennial ryegrass (minimum seeding rate of 350 lbs./A).

19/42

How Much and When to Apply

Amount to Apply	When to Apply	Expected Control	Use Precautions
0.58-1.0 lb./A	6-8 weeks <i>before</i> ryegrass overseeding Second application: 4-8 weeks <i>after</i> overseeding or when perennial ryegrass roots are in the second inch of soil	1 application for 70% or greater control of <i>Poa</i> <i>annua</i> Second application may enhance control	 Some seedling mortality and temporary reduction in root growth of new seedlings may occur.

Control of *Poa annua* in Perennial Ryegrass Overseedings (Alabama, Louisiana, Georgia, Mississippi, North Carolina, South Carolina, and Tennessee Only)

Use this product on golf courses (excluding golf course putting greens) when overseeding with perennial ryegrass only (minimum seeding rate of 350 lbs./A.

How Much and When to Apply

Amount to Apply	When to Apply	Expected Control	Use Precautions
0.58-1.0 lb./A	8-10 weeks before ryegrass overseeding	70% or greater	 Some seedling mortality and temporary reduction in root growth of new seedlings may occur. To reduce the potential for seedling mortality maintain a moist seedbed with light, frequent irrigation. To maximize seedling establishment, use lower rate and/or the maximum time interval before overseeding. To maximize <i>Poa annua</i> control, use higher rate and shorter time interval before overseeding.

20/42

-18-

CONTAINER, FIELD GROWN, LANDSCAPE ORNAMENTALS (INCLUDING CHRISTMAS TREE FARMS)

Application Timing and Information

Barricade 65WG:

- 1. Will not control emerged weeds.
- 2. May be applied to newly-transplanted and established ornamentals as broadcast or over-the-top spray.
- 3. Is most effective when applied to soil free of clods, weeds, and debris such as leaves and mulch.
- 4. Is most effective when the product is activated in the soil before weed seeds germinate and within 14 days after application.
- 5. Is activated when the treated area receives at least 0.5 inch of irrigation or rainfall, or shallow (1-2 inches) mechanical incorporation.

Use Precautions:

To reduce injury potential:

- 1. In the spring when buds are rapidly growing and expanding, over-the-top application of Barricade 65WG may temporarily injure new growth of desirable plants. To reduce the possibility of injury at this time, wait to apply Barricade 65WG over the top of newly emerged vegetation until it has hardened off unless your experience indicates that the ornamental plant will not be injured by the over-the-top application.
- 2. After application, (immediately for deciduous plants), apply overhead irrigation to wash Barricade 65WG from plant surfaces onto soil (watering plants before application may improve the washing process).

21/42

-19-

Application Sites and Instructions

Site	Application Instructions
Newly-transplanted Container or Field Nursery Stock	 Delay application until soil has settled around transplants. Water transplants thoroughly before application. Apply after cuttings form roots and are established. To avoid inhibition of the tissue union, apply before budding/grafting or after buds/grafts have taken.
Established Container, Field Nursery Stock, or Landscape Plants	 Apply at any time as a broadcast, over-the-top, or directed spray.
Landscape (or Omamental) Plantings	 Apply as a broadcast, over-the-top, or as a directed spray. Delay application to newly-transplanted ornamentals until soil has settled around transplants.
Bare Ground Application for Container Placement	 Apply to soil (including mulch, gravel, wood chips, or other permeable base) upon which containerized ornamentals are placed. After Barricade 65WG is applied, perform shallow cultivation or hand weeding only, to avoid disturbing the herbicide barrier.
In Shadehouses and Uncovered Polyhouses	 After Barricade 65WG is applied, uncovered polyhouses must remain open for at least 7 days and ornamentals must receive two irrigations totaling at least ½ inch of water.
Ornamental Bulbs and Perennial Wildflower Plantings	 Barricade 65WG may be applied to bulbs or perennial wildflower species listed in the section, Tolerant Ornamental Species. Apply before or after bulbs emerge but before bulbs bloom and weeds emerge. In wildflowers, a postemergence herbicide labeled for wildflowers may be needed to control weeds that have already emerged.

How Much and When to Apply (Container, Field Grown and Landscape Ornamentais)

Amount to Apply (Broadcast)*	When to Apply	Comments/Instructions
	In fail or spring before weeds germinate or after weeds are removed	 Use the higher rate for longer control. Barricade 65WG may be applied more than once per year as long as the total amount of product applied does not exceed 2.3 lbs./A per year.

*Note: For band application calculate amount per acre:

Band width in inches x broadcast rate = amount to apply/acre of field Row width in inches

Equivalent Measurements for Barricade 65WG

lbs.A	oz./1,000 sq. ft	Approximate Equivalent - Tablespoons/1,000 sq. ft.
1.0	0.37	1
1.5	0.55	1 1/2
2.0	0.74	2
2.3	0.83	2 1/4

Tank Mixtures For Use On Container, Field Grown, and Landscape Ornamentals

Barricade 65WG may be tank mixed with other registered herbicides listed on this label to provide a broader spectrum of weed control or to control emerged weeds. Tank mixes with Barricade 65WG are for use only in states where the tank mix partner(s), application site, and intended use pattern are registered.

Follow the label(s) of the tank-mix partner(s) for application rates, timing, weeds controlled, tolerant ornamentals, and specific use precautions and/or restrictions. Before mixing pesticides in the spray tank, test compatibility by mixing the products in a small container first. See the **Compatibility Test** section of this label.

Product	Precautions/Instructions
Goal® (use on conifers only)	 Mix with Barricade 65WG for postemergence control of certain broadleaf weeds including malva and filaree.
Gallery®, Princep®, Pennant®	See product labels for weed spectrum and tolerant ornamentals.
Touchdown® Pro (or other glyphosate based products), Reward® and Finale®	 These non-selective tank mix herbicides control most emerged annual broadleaves and grasses. Take extreme care to prevent tank mixtures with these products from contacting the foliage and stems of turfgrass, trees, shrubs, or other desirable vegetation because desirable vegetation may be severly injured or killed. Apply these tank mixtures as a directed spray and use a shield to prevent spray from contacting foliage of desirable plants. Following instructions on the tank mix partner's label, delay irrigation of the treated area to allow time for the herbicide to be absorbed by weed foliage.

Tank Mix Partners for Barricade 65WG on Ornamentals

Tolerant Ornamental Species – Container, Field Grown, and Landscape Ornamentals

Barricade 65WG will not harm most trees, shrubs, vines, and flowers. The species listed below in Table 2 are tolerant to Barricade 65WG. Barricade 65WG is approved for application, except in California, to the species in Table 3. Barricade 65WG may be applied over-the- top of the listed species.

When plants are under stress (such as heat, drought, or frost damage) some cultivars of listed plants may be sensitive to Barricade 65WG

Table 2: Tolerant Ornamental Species - Container, Field Grown, and Lands	cape
- All States	

Scientific name	Common name
Abies spp.	Fir species** (Balsam, Fraser, Noble, etc.)
Acer palmatum	Japanese Maple
Acer platanoides	Norway Maple***
Actinidia chinensis	Kiwi*
Agapanthus africanus	Lily-of-the-Nile (African Lily)
Arctostaphylos densiflora	Vine Hill Manzanita
Arctotheca calendula	Cape Weed
Aucuba japonica	Japanese Aucuba
Berberis gladwynensis	Barberry
Berberis julianae	Wintergreen Barberry
Berberis mentorensis	Mentor Barberry
Berberis thunbergii	Japanese Barberry
Berberis verru ulosa	Warty Barberry
Buxus microphylla	Japanese Boxwood
Callistemon viminalis	Weeping Bottlebrush
Calluna vulgaris	Scotch Heather
Carpobrotus edulis	Hottentot Fig (Ice Plant)
Cassia artemisioides	Feathery Cassia
Ceanothus rigidus	Wild Lilac
Chamaecyparis pisifera	False Cypress
Cleyera japonica	Cleyera
Citrus spp.	Citrus species*
Cornus florida	Flowering Dogwood
Cornus stolonifera	American Dogwood
Cortadería selloana	Pampas Grass
Cotoneaster apiculatus	Cranberry Cotoneaster
Cotoneaster buxifolius	Cotoneaster
Cotoneaster dammeri	Bearberry Cotoneaster
Cotoneaster microphyllus	Rockspray Cotoneaster
Crataegus spp.	Hawthorne
Cupressus sempervirens	Italian Cypress
Delosperma alba	White Trailing Ice Plant
Dodonaea viscosa	Hop Bush
Elaeagnus pungens	Silverberry
Euonymus fortunei	Wintercreeper
Euonymus japonica	Japanese Spindle Tree (Evergreen Euonymus)

24/42

.

Passo, 111

Euonymus kiautschovicks	Spreading Euonymus
Fatsia japonica	Japanese Aralia
Forsythia intermedia	Border Forsythia
Forsythia virldissima	Greenstem Forsythia
Gardenia jasminoides	Gardenia, Cape-Jasmine
Gladiolus spp.	Gladiolus species**
Hedera helix	English Ivy
Hibiscus	Rose of Sharon**
Hibiscus Rosa-sinensis	Chinese Hibiscus**
llex comuta	Chinese Holly**
llex crenata	Japanese Holly
	American Holly
llex opaca	
llex pernyi	Holly
	Yaupon Holly
Iris spp	Iris species**
Jasminium nudiflorum	Winter Jasmine
Juniperus chinensis	Chinese Juniper
Juniperus conferta	Shore Juniper
Juniperus horizontalis	Creeping Juniper
Juglans spp.	Walnut*
Justicia brandegeana	Shrimp Plant
Lagerstromia indica	Crape Myrtle
Ligustrum amurense	Amur Privet
Ligustrum japonicum	Japanese Privet
Ligustrum lucidum	Glossy Privet (Wax-Leaf)
Lirope muscari	Big Blue Lillyturf
Lonicera japonica	Japanese Honeysuckle
Lonicera tatarica	Tatarian Honeysuckle
Magnolia spp.	Magnolia species**
Malephora luteola	Ice Plant
Malus spp.	Crabapple*
Nandina domestica	Heavenly Bamboo
Narcissus spp.	Narcissus species**
Nerium spp.	Oleander
Olea europaea	Olive*
Ophiopogon japonicus	Mondo Grass**
Osteospermum fruticosum	Trailing African Daisy
Oxydendrum arboreum	Sourwood
Persea Americana	Avocado*
Photinia fraseri	Frasier's Photinia (Redtip)
Picea spp.	Spruce species*** (Colorado Blue, Norway, etc.)
Pieris japonica	Lily-of-the-Valley Shrub
Pinus brutia	Calabrian Pine
Pinus canariensis	Canary Island Pine
Pinus elliottii	Slash Pine
Pinus halepensis	Aleppo Pine
	Austrian Black Pine
Pinus nigra	
Pinus nigra Pinus palustris	Longleaf Pine
Pinus palustris	Longleaf Pine
Pinus palustris Pinus radiata	Monterey Pine
Pinus palustris Pinus radiata Pinus strobus	Monterey Pine Eastern White Pine
Pinus palustris Pinus radiata Pinus strobus Pinus sylvestris	Monterey Pine Eastern White Pine Scotch Pine
Pinus palustris Pinus radiata Pinus strobus	Monterey Pine Eastern White Pine

2742

Pinus virginiana	Virginia Pine
Pistacia spp.	Pistachio*
Pittosporum rhombifolium	Queensland Pittosporum
Pittosporum tobira	Japanese Pittosporum
Podocarpus macrophyllus	Japanese Yew
Prunus laurocerasus	English Laurel
Prunus spp.	Almond, Apricot, Nectarine, Peach, Plum and Prune*
Pseudotsuga menziesii	Douglas Fir***
Pyracantha coccinea	Firethorn Scarlet
Pyracantha coccinea	Firethorn
Pyracantha koidzumii	Firethorn
Pyrus spp.	Bradford Pear spp.
Quercus rubra	Oak species
Rhaphiolepis indica	Indian Hawthome
	'Coral Bells', 'Formosa', 'Hino-crimson', 'PJM',
Rhododendron (including Azalea)	'Coral Bells, Formosa, Hino-crimson, PJM, 'Roseum Elegans'
Rosa banksiae	Lady Bank's Rose
Rosmarinus officinalis	Rosemary*
Rumohra adiantiformis	Leatherleaf Fern
Santolina virens	
Sedum album	Stonecrop
Syzygium paniculatum	Japanese Boxcherry
Taxus cuspidate	Japanese Yew
Taxus media	Yew
Thuja occidentalis	American Arborvitae
Trachelospermum asiaticum	Star Jasmine
Tsuga canadensis	Canada Hemlock
Tulipa spp.	Tulip species
Vibumum japonicum	Japanese Viburnum
Viburnum odoratissimum	Sweet Viburnum
Viburnum plicatum	Japanese Snowball
Viburnum rigidum	Canary Island Viburnum
Viburnum tinus	Laurustinus
Viburnum trilobum	Cranberry Bush
Viburnum wrightii	Leatherleaf Vibumum
Vinca major	Vinca
Vinca minor	Dwarf Periwinkle
Vitis spp.	Grape*
Weigela florida	Old Fashioned Weigela
Yucca aloifolia	Spanish Bayonet
Yucca filamentosa	Yucca, Adam's Needle

*Do not use on food producing trees, vines, or plants. **Not for use on container grown plants. ***Landscape ornamentals only.

.

Table 3: Tolerant Ornamental Species – Container, Field Grown and Landscape – All States Except CA

Scientific Name	Common Name
Abelia grandiflora	Abelia: Sherwood
Achillea spp.	Yarrow: King Edward
Agapanthus orientalis	
Akebia quinata	Five-Leaf or Chocolate Vine
Allium cemuum	Lady's Leek, Nodding Onion
Anemone hybrida	Japanese Anemone
Aquilegia spp.	Aquilegia: Red and Gold
Artemisia spp.	Wormwood; Silver Mound, Castle
Aster spp.	Aster: Bonny Blue, Purple Dome
Aster X frikartii	
Athyrium filix-femina	Lady Fern; Fern Lady
Begonia spp.	Fibrous Begonia: Hardy Grandis
Bergenia cordifolia	
Boltonia asteroids	Snowbank
Bougainvillea spp.	Bougainvillea
Buddleia davidii	Butterfly-Bush (Dwarf Blue); Royal Red
Callistemon citrinus	Crimson Bottlebrush
Campanula carpatica	Tussock Bellflower; (White Clips)
Campis X tagliabuana	Trumpet Creeper, Trumpet Flower; Madame Galen
Ceratostigma plumbaginoides	P
Chrysanthemum nipponicum	
Coreopsis spp.	Coreopsis (Calliopsis): Early Sunrise, Moonbeam
Crocosmia spp.	Lucifer
Delosperma spp.	Cooperi Pink
Delphinium spp.	Larkspur; Blue Elf
Dianthus deltoids	Dianthus, Maiden Pinks 'Zing'
Dianthus gratianopolitanus	Cheddar Pink
Echinacea pupurea	Coneflower, Purple; Magnus
Forsythia suspensa	Weeping Forsythia
Gaillardia spp.	Gaillardia, Blanket Flower: 'Goblin'
Gaura spp.	
Gentiana dahurica	Gentian
Geranium cinereum	Cranesbill
Gypsophila repens	Baby's Breath
Helianthemum spp.	Sunrose
Hemerocallis spp.	Daylily: Aztec Gold, Stella De Oro, Tender Love
Heucherella spp.	Coral Bell; Bridget Bloom
Hibiscus spp.	Mallow; Disco Belle White
Hosta plantaginea	Hosta, Plantain Lily (Fragrant)
Hosta sieboldiana	Hosta, 'Searsucker'
Houttuynia cordata var. variegata	
Hydrangea macrophylla	Bigleaf Hydrangea
Inula ensifolia	
lris ensata	Sword-Leaved Iris; Jodlesong
Iris siberica	Siberian Iris; Cabernet
Juniperus davurica	Parsoni
Lagerstromia indica x fauriei	Crape Myrtle; Tuscarora
Lagerstromita indica x taunei	Weeping Lantana
Lavender spp.	Lavender; Munstead
Lavenner shh.	Lavenuer, munsteau

27/42

Leontopodium alpinum	Edelweiss
Ligustrum sinense	Chinese Privet; Variegata
Lilium spp.	Lily: Jazz
Lirope muscari var. variegata	Lirope, Variegated
Lirope spicata	Lirope, Creeping
Lobelia cardinalis	Cardinal Flower, Indian Pink
Loropetalum chinense	Burgundy
Lythrum spp.	Loosestrife; Modern Pink
Miscanthus sinensis	Yaku Jima**, Silberfeder**
Oenothera missourensis	Evening Primrose
Osmanthus heterophyllus	Osmanthus (False Holly): Gulf Tide
Paeonia suffruticosa	Tree Peony
Pennisetum setaceum	Fountain Grass (Dwarf)**
Perovskia atriplicifolia	
Physostegia virginiana	Dragonhead, False; Vivid
Quercus shumardii	Oak, Shumard's Red
Rhaphiolepis umbellata	Yedda Hawthome
Rhododendron (including azalea)	'Delaware Valley White', 'Flame Creeper', 'Girard
	Crimson', 'George L. Tabor', Wakeiebisu, White
	Gumpo
Rudbeckia spp.	Black-Eyed Susan: Goldstrum
Saxifraga spp.	Saxifrage; Purple Dome
Scabiosa spp.	Pincushion Flower
Sedum cauticola	Stonecrop; Lidakense
Sedum dasyphyllum	Stonecrop
Sedum spurium	Stonecrop; Dragon's Blood
Spiraea bumalda •	Spirea: Anthony Waterer
Syzyglum paniculatum	Australian Brushcherry
Teucrium spp.	Germander
Thalictrum dipterocarpum	Meadow Rue
Veronica spp.	Veronica, Speedwell; Sunny Border
Viburnum suspensum	Arrowood Viburnum

** Not for use on container grown plants

VEGETATION MANAGEMENT

Barricade 65WG may be applied to soil surfaces for preemergence control of many grass and broadleaf weeds in:

- Non-crop areas, including ornamentals (does not include container or field grown ornamentals), and established perennial and wildflower plantings on or surrounding:
 - Municipal grounds and government installations,
 - Managed rights-of-way for transportation systems and utilities, including roadways, roadsides, railways, and equipment yards
 - Facilities including substations, tank farms, pumping stations, parking and storage areas, and ungrazed fence rows.

28/42

Weeds Controled – Vegetation Management

When used as directed in this label Barricade 65WG will control the following weeds:

Barnyardgrass Bluegrass, Annual (Poa annua) ¹ Carpetweed Chickweed, Common ¹ Chickweed, Mouseear (from seed) Crabgrass (Large, Smooth) ³ Crowfootgrass Cupgrass, Woolly Foxtails, Annual Goosegrass ³ Henbit ¹ Itchgrass Johnsongrass (from seed) Junglerice	Kochia Lambsquarter, Common Lovegrass Panicum, (Texas, Fall, Browntop) Pigweed Purslane, Common Pusley, Florida Rescuegrass ² Shepherd's Purse ¹ Signalgrass, Broadleaf Speedwell, Persian Sprangletop Spurge, Prostrate Witchgrass
,	

¹ To control this weed, apply Barricade 65WG in late summer, fall, or winter before weed seeds germinate.

² Suppression only.

³ Sequential applications may be made as long as the total amount of product applied does not exceed 2.3 lbs./A per year. To control weeds, all applications must be made before weed seeds germinate.

Application Timing and Information – Vegetation Management

Barricade 65WG:

- 1. Provides residual preemergence weed control.
- 2. Will not control emerged weeds.
- 3. May be applied to newly transplanted and established ornamentals as a broadcast or over-the-top spray.
- 4. Is most effective when the product is activated in the soil before weed seeds germinate and within 14 days after application.
- 5. Is activated when the treated area receives at least 0.5 inch of irrigation or rainfall or shallow (1-2 inches) mechanical incorporation.
- 6. Is most effective when applied to soil free of clods, weeds, and debris such as leaves and mulch.

29/4/2

Use Precautions – Vegetation Management

To reduce injury potential

- Direct application of Barricade 65WG to rapidly growing tissue or buds may injure desirable plants. In the spring when buds are rapidly growing and expanding, overthe-top application of Barricade 65WG may temporarily injure new growth of desirable plants. To reduce the possibility of injury at this time, wait to apply Barricade 65WG over the top of newly emerged vegetation until it has hardened off unless your experience indicates that the ornamental plant will not be injured by the over-the-top application.
- After application (immediately for deciduous plants), irrigate the treated area to wash Barricade 65WG from plant surfaces onto soil. Watering plants before application may improve the washing process.

How Much and When to Apply – Vegetation Management

Amount to Apply (Broadcast)	When to Apply	Comments/Instructions
1.0-2.3 lbs./A	In fall and/or spring before weeds germinate or after weeds are removed.	Use the higher rate for longer control.
0.37-0.83 oz./1,000 sq. ft.	woods are removed.	Barricade 65WG may be applied more than once per year as long as the total amount of product applied does not exceed 2.3 lbs./A per year.

*Note: For band application calculate amount per acre:

Band width in inches x broadcast rate = amt. to apply/acre of field Row width in inches

Equivalent Measurements for Barricade 65WG

lbs./A	oz./1,000 sq. ft	Approximate Equivalent Tablespoons/1,000 sq. ft.
1.0	0.37	1
1.5	0.55	1 1/2
2.0	0.74	2
2.3	0.83	2 1/4

3942

Site	Use Precautions
Ornamental Trees, Shrubs, Vines	 Apply as a broadcast, over-the-top, or as a directed spray. Delay applications to newly transplanted ornamentals until soil has settled around transplants.
Omamental Bulbs and Perennial Wildflower Plantings	 May be applied to bulbs or perennial wildflower species listed in the section Tolerant Ornamental Species. Apply before or after bulbs emerge but before bulbs bloom and weeds emerge. In wildflowers a postemergence herbicide labeled for wildflowers may be needed to control weeds that have already emerged.

Application Sites and Use Precautions – Vegetation Management

Tank Mixtures – Vegetation Management

Barricade 65WG may be tank mixed with other registered herbicides listed on this label to provide a broader spectrum of weed control or to control emerged weeds. Tank mixes with Barricade 65WG are for use only in states where the tank mix partner(s), application site and intended use pattern are registered.

Follow the label(s) of the tank mix partner(s) for application rates, timing, weeds controlled, tolerant ornamentals, and specific use precautions and/or restrictions. Before combining tank mix partners in the spray tank test compatibility by mixing the products in a small container. See the **Compatibility Test** section.

Tank Mixing and Application.

Tank Mix Partners for Barricade 65WG – Vegetation Management

Product	Precautions/Instructions
Goal® (use on conifers only)	 Mix with Barricade 65WG for postemergence control of certain broadleaf weeds including malva and filaree.
Gallery®, Princep®, Pennant®	See product labels for weed spectrum and tolerant ornamentals.
Touchdown® Pro (or other glyphosate-based products)	These non-selective tank mix herbicides control most emerged annual broadleaves and grasses.
Reward® and Finale®	• Take extreme care to prevent tank mixtures with these partner products from contacting the foliage and stems of turfgrass, trees, shrubs, or other desirable vegetation because desirable vegetation may be severely injured or killed. Apply these tank mixtures as a directed spray and use a shield to prevent spray from contacting foliage of desirable plants.
	 Following instructions on the tank mix partner's label, delay irrigation of the treated area to allow time for the herbicide to be absorbed by weed foliage.

Tolerant Ornamental Species* – Vegetation Management

*Not for use on container or field grown ornamentals

Barricade 65WG will not harm most trees, shrubs, vines, and flowers. The species listed below in Table 4 are tolerant to Barricade 65WG. Barricade 65WG is approved for application, except in California, to the species in Table 5. Barricade 65WG may be applied over-the-top of the listed species.

When plants are under stress (such as heat, drought, or frost damage) some cultivars of listed plants may be sensitive to Barricade 65WG.

Table 4: Tolerant Ornamental Species* – Vegetation Management – All States

Scientific name	Common name	
Abies spp.	Fir species (Balsam, Fraser, Noble, etc.)	
Acer palmatum	Japanese Maple	
Acer platanoides	Norway Maple***	
Actinidia chinensis	Kiwi**	
Agapanthus africanus	Lily-of-the-Nile (African Lily)	
Arctostaphylos densiflora	Vine Hill Manzanita	
Arctotheca calendula	Cape Weed	
Aucuba japonica	Japanese Aucuba	
Berberis gladwynensis	Barberry	
Berberis julianae	Wintergreen Barberry	
Berberis mentorensis	Mentor Barberry	
Berberis thunbergii	Japanese Barberry	
Berberis verruculosa	Warty Barberry	
Buxus microphylla	Japanese Boxwood	
Callistemon viminalis	Weeping Bottlebrush	
Calluna vulgaris	Scotch Heather	
Carpobrotus edulis	Hottentot Fig (Ice Plant)	
Cassia artemisioides	Feathery Cassia	
Ceanothus rigidus	Wild Lilac	
Chamaecyparis pisifera	False Cypress	
Cleyera japonica	Cleyera	
Citrus spp.	Citrus species**	
Cornus florida	Flowering Dogwood	
Cornus stolonifera	American Dogwood	
Cortaderia selloana	Pampas Grass	
Cotoneaster apiculatus	Cranberry Cotoneaster	
Cotoneaster buxifolius	Cotoneaster	
Cotoneaster dammeri	Bearberry Cotoneaster	
Cotoneaster microphyllus	Rockspray Cotoneaster	
Crataegus spp.	Hawthorne	
Cupressus sempervirens	Italian Cypress	
Delosperma alba	White Trailing Ice Plant	
Dodonaea viscosa	Hop Bush	
Elaeagnus pungens	Silverberry	
Luonymus fortunei	Wintercreeper	

32/42

Euonymus japonica	Japanese Spindle Tree (Evergreen Euonymus)
Euonymus kiautschovicks	Spreading Euonymus
Fatsia japonica	Japanese Aralia
Forsythia intermedia	Border Forsythia
Forsythia viridissima	Greenstem Forsythia
Gardenia jasminoides	Gardenia, Cape-Jasmine
Gladiolus spp.	Gladiolus species
Hedera helix	English Ivy
Hibiscus	Rose of Sharon
Hibiscus Rosa-sinensis	Chinese Hibiscus
llex comuta	Chinese Holiy
llex crenata	Japanese Holly
llex opaca	American Holly
llex pernyi	Holiy
llex vomitoria	
	Yaupon Holly
Iris spp.	Iris species
Jasminium nudiflorum	Winter Jasmine
Juniperus chinensis	Chinese Juniper
Juniperus conferta	Shore Juniper
Juniperus horizontalis	Creeping Juniper
Juglans spp.	Walnut**
Justicia brandegeana	Shrimp Plant
Lagerstromia indica	Crape Myrtle
Ligustrum amurense	Amur Privet
Ligustrum japonicum	Japanese Privet
Ligustrum lucidum	Glossy Privet (Wax-Leaf)
Lirope muscari	Big Blue Lillyturf •
Lonicera japonica	Japanese Honeysuckle
Lonicera tatarica	Tatarian Honeysuckle
Magnolia spp.	Magnolia species
Malephora luteola	lce Plant
Malus spp.	Crabapple**
Nandina domestica	Heavenly Bamboo
Narcissus spp.	Narcissus species
Nerium spp.	Oleander
Olea europaea	Olive**
Ophiopogon japonicus	Mondo Grass
Osteospormum fruticosum	Trailing African Daisy
Oxydendrum arboreum	Sourwood
	Avocado**
Persea americana	
Photinia fraseri	Frasier's Photinia (Redtip)
Picea spp.	Spruce species*** (Colorado Blue, Norway, etc.)
Pieris japonica	Lily-of-the-Valley Shrub
Pinus brutia	Calabrian Pine
Pinus canariensis	Canary Island Pine
Pinus elliottii	Slash Pine
Pinus halepensis	Aleppo Pine
Pinus nigra	Austrian Black Pine
Pinus palustris	Longleaf Pine
Pinus radiata	Monterey Pine
Pinus strobus	Eastern White Pine
Pinus sylvestris	Scotch Pine
Pinus taeda	Loblolly Pine

1. J.

33/42

Pinus thunbergiana	Japanese Black Pine
Pinus virginiana	Virginia Pine
Pistacia spp.	Pistachio**
Pittosporum rhombifolium	Queensland Pittosporum
Pittosporum tobira	Japanese Pittosporum
Podocarpus macrophyllus	Japanese Yew
Prunus laurocerasus	English Laurel
Prunus spp.	Almond, Apricot, Nectarine, Peach, Plum and
	Prune**
Pseudotsuga menziesii	Douglas Fir***
Pyracantha coccinea	Firethorn Scarlet
Pyracantha fortuneana	Firethorn
Pyracantha koidzumii	Firethorn
Pyrus spp.	Bradford Pear spp.
Quercus rubra	Oak species
Rhaphiolepis indica	Indian Hawthorne
Rhododendron (including Azalea)	'Coral Bells', 'Formosa', 'Hino-crimson', 'PJM',
ι υ <i>γ</i>	'Roseum Elegans'
Rosa banksiae	Lady Bank's Rose
Rosmarinus officinalis	Rosemary**
Rumohra adiantiformis	Leatherleaf Fern
Santolina virens	
Sedum album	Stonecrop
Syzygium paniculatum	Japanese Boxcherry
Taxus cuspidata	Japanese Yew
Taxus media	Yew
Thuja occidentalis	American Arborvitae
Trachelospermum asiaticum	Star Jasmine
Tsuga canadensis	Canada Hemlock
Tulipa spp.	Tulip species
Viburnum japonicum	Japanese Viburnum
Viburnum odoratissimum	Sweet Viburnum
Viburnum plicatum	Japanese Snowball
Viburnum rigidum	Canary Island Viburnum
Viburnum tinus	Laurustinus
Viburnum trilobum	Cranberry Bush
Viburnum wrightii	Leatherleaf Viburnum
Vinca major	Vinca
Vinca minor	Dwarf Periwinkle
Vitis spp.	Grape**
Weigela florida	Old Fashioned Weigela
Yucca aloifolia	Spanish Bayonet
Yucca filamentosa	Yucca, Adam's Needle

*Not for use on container or field grown ornamentals.

**Do not use on food producing trees, vines, or plants.

***Landscape ornamentals only.

Table 5: Tolerant Ornamental Species* - (Vegetation Management)	All States
Except CA	

Scientific name	Common name	
Abelia grandiflora	Abelia: Sherwood	
Achillea spp.	Yarrow: King Edward	
Agapanthus orientalis		
Akebia quinata	Five-Leaf or Chocolate Vine	
Allium cernuum	Lady's Leek, Nodding Onion	
Anemone hybrida	Japanese Anemone	
Aquilegia spp.	Aquilegia: Red and Gold	
Artemisia spp.	Wormwood; Silver Mound, Castle	
Aster spp.	Aster: Bonny Blue, Purple Dome	
Aster X frikartii		
Athyrium filix-femina	Lady Fern; Fern Lady	
Begonia spp.	Fibrous Begonia: Hardy Grandis	
Bergenia cordifolia		
Boltonia asteroides	Snowbank	
Bougainvillea spp.	Bougainvillea	
Buddleia davidii	Butterfly-Bush (Dwarf Blue); Royal Red	
Callistemon citrinus	Crimson Bottlebrush	
Campanula carpatica	Tussock Bellflower; (White Clips)	
Campis X tagliabuana	Trumpet Creeper, Trumpet Flower; Madame	
Ceratostigma plumbaginoides		
Chrysanthemum nipponicum		
Coreopsis spp.	Coreopsis (Calliopsis): Early Sunrise, Moonbeam	
Crocosmia spp.	Lucifer	
Delosperma spp.	Cooperi Pink	
Delphinium spp.	Larkspur; Blue Elf	
Dianthus deltoides	Dianthus, Maiden Pinks 'Zing'	
Dianthus gratianopolitanus	Cheddar Pink	
Echinacea pupurea	Coneflower, Purple; Magnus	
Forsythia suspensa	Weeping Forsythia	
Gaillardia spp.	Gaillardia, Blanket Flower: 'Goblin'	
Gaura spp.		
Gentiana dahurica	Gentian	
Geranium cinereum	Cranesbill	
Gypsophila repens	Baby's Breath	
Helianthemum spp	Sunrose	
Hemerocallis spp.	Daylily: Aztec Gold, Stella De Oro, Tender Love	
Heucherella spp.	Coral Bell; Bridget Bloom	
Hibiscus spp.	Mallow; Disco Belle White	
Hosta plantaginea	Hosta, Plantain Lily (Fragrant)	
Hosta sieboldiana	Hosta, 'Searsucker'	
Houttuynia cordata var.variegata		
Hydrangea macrophylla	Bigleaf Hydrangea	
Inula ensifolia		

3542

Iris ensata	Sword-Leaved Iris; Jodlesong	
Iris siberica	Siberian Iris; Cabernet	
Juniperus davurica	Parsoni	
Lagerstromia indica x fauriei	Crape Myrtle; Tuscarora	
Lantana montevidensis	Weeping Lantana	
Lavender spp.	Lavender; Munstead	
Leontopodium alpinum	Edelweiss	
Ligustrum sinense	Chinese Privet; Variegata	
Lilium spp.	Lily: Jazz	
Lirope muscari var, variegata	Lirope, Variegated	
Lirope spicata	Lirope, Creeping	
Lobelia cardinalis	Cardinal Flower, Indian Pink	
Loropetalum chinense	Burgundy	
Lythrum spp.	Loosestrife; Modern Pink	
Miscanthus sinensis	Yaku Jima, Silberfeder**	
Oenothera missourensis	Evening Primrose	
Osmanthus heterophyllus	Osmanthus (False Holly): Gulf Tide	
Paeonia suffruticosa	Tree Peony	
Pennisetum setaceum	Fountain Grass (Dwarf)**	
Perovskia atriplicifolia		
Physostegia virginiana	Dragonhead, False; Vivid	
Quercus shumardii	Oak, Shumard's Red	
Rhaphiolepis umbellata	Yedda Hawthorne	
Rhododendron (including azalea)	'Delaware Valley White', 'Flame Creeper',	
	'Girard Crimson', 'George L. Tabor',	
	Wakeiebisu, White Gumpo	
Rudbeckia spp.	Black-Eyed Susan: Goldstrum	
Saxifraga spp.	Saxifrage; Purple Dome	
Scabiosa spp.	Pincushion Flower	
Sedum cauticola	Stonecrop; Lidakense	
Sedum dasyphyllum	Stonecrop	
Sedum spurium	Stonecrop; Dragon's Blood	
Spiraea bumalda	Spirea: Anthony Waterer	
Syzyglum paniculatum	Australian Brushcherry	
Teucrium spp.	Germander	
Thalictrum dipterocarpum	Meadow Rue	
Veronica spp.	Veronica, Speedwell; Sunny Border	
Viburnum suspensum	Arrowood Viburnum	
*hlatfannen an en later an Cald annen a		

*Not for use on container or field grown ornamentals. **Landscape ornamentals only.

CONIFER AND HARDWOOD SEEDLING NURSERIES (NON-ORNAMENTAL, FORESTRY USE ONLY) – VEGETATION MANAGEMENT

Barricade 65WG

- 1. Provides residual preemergence weed control in conifer and hardwood seedling nurseries.
- 2. Provides the most effective weed control when the product is activated in the soil by 0.5 inch of irrigation or rainfall before weed seeds germinate and within 14 days after application.

3. Should be applied to conifer and hardwood seedling nurseries any time after the soil has settled around newly-transplanted seedlings and liners.

	Appli	cation Rate		
Site	lbs./A	oz./1,000 sq. ft.	Timing	Comments/ Instructions
Conifer and Hardwood Seedling Nurseries	1.0-2.3	0.37-0.84	Apply in fall or spring before weed seeds germinate or after weeds are removed.	 Use higher rate for longer control. More than one application per year is permitted, but do not apply more than 2.3 lbs/A per year.
Southern Pine Seedbeds	0.75		Just after seeding and/or a minimum of 3 weeks after most seedlings have shed their seedcoat	 To assist in the establishment of Southern pine seedbeds, apply this product preemergence just after seeding pines. Application after emergence of pine seedlings should not occur until 3 weeks after most seedlings have shed their seedcoat. Mix this product with clean water and broadcast spray at 20 to 40 psi in a minimum of 20 gals. of water per treated area. After application, sprinkler irrigate beds with approximately ½ inch of water.
Hardwood Seedbeds: Oak (Quercus spp), Sweetgum, Green Ash	0.75 - 1.5		When seedlings are at least 6 weeks old (from time of 50% germination)	 Use higher rate for longer control and when higher weed pressure is anticipated. The lower rate will provide 2 to 3 months of weed control. Broadcast to beds and apply approximately ½ inch of sprinkler irrigation afterwards.

Tank Mixtures – Conifer Seedling Nurseries – Vegetation Management

Barricade 65WG may be tank mixed with other registered herbicides listed on this label to provide a broader spectrum of weed control or to control emerged weeds. Tank mixes with Barricade 65WG are for use only in states where the tank mix partner, application site and intended use pattern are registered.

37/42

-35-

Follow the label of the tank mix partner for application rates, timing, weeds controlled, tolerant ornamentals, and specific use precautions and/or restrictions. Before combining the tank mix partner in the spray tank, test compatibility by mixing the products in a small container. See the **Compatibility Test** section.

Tank Mixing and Application – Vegetation Management

Tank Mix Partner for Barricade 65WG – Conifer Seedling Nurseries

Product	Precautions/Instructions		
Goal® (use on conifers only)	 Mix with Barricade 65WG for postemergence control of certain broadleaf weeds including malva and filaree. 		

VEGETATION MANAGEMENT (NON-CROP AREAS)

- May be applied to soil surfaces for preemergence control of many grass and broadleaf weeds
- Is most effective when activated by at least 0.5 inch rainfall or irrigation, or shallow incorporation before weed seeds germinate and within 14 days after application.

	Application Rate			
Site	lbs./A	oz./1,000 sq. ft.	Timing	Comments/ Instructions
Non Crop Areas, including ornamentals, on or surrounding managed rights- of-way for transportation systems and utilities (including roadways, roadsides, railways, and equipment yards) Facilities including substations, tank farms, pumping stations, parking and storage areas, and ungrazed fence rows	1.0-2.3	0.36-0.83	Before weed seeds germinate	 Use higher rate for longer control. This product may be applied more than once per year but do not apply more than 2.3 lbs./A per year.

Barricade 65WG may be tank mixed with other registered herbicides to provide a broader spectrum of weed control or to control emerged weeds or brush. Tank mixes with Barricade 65WG are for use only in states where the tank mix partner(s) are registered for the application site.

Products	Comments
Touchdown® Pro (and glyphosate-based products ¹), Gramoxone®, Reward®, Predict©, Princep®, Vanquish®, diuron-based products ¹ , Finale®, Gallery, Garlon®, Goal©, Krovar® I and II, Oust®, , Arsenal®, Spike™, and Telar®	 Follow the label(s) of the tank mix partner(s) for application rates, timing, weeds controlled, tolerant ornamentals, and specific use precautions and/or restrictions. Do not mix Barricade 65WG with any product whose label prohibits mixing with another pesticide.

¹Products with this chemical as the active ingredient and which are labeled for the same use may be used.

Barricade®, Gramoxone®, Pennant®, Predict®, Princep®, Touchdown®, Vanquish® and the Sygenta logo are trademarks of a Syngenta Group Company

Arsenal® trademark of BASF Ag Products

Finale® trademark of Bayer CropScience

Gallery®, Garlon®, Goal®, and Spike™ trademarks of Dow AgroSciences

Krovar® I, Krovar® II, Oust®, and Telar® trademarks of E. I. duPont de Nemours & Company, Inc.

©2003 Syngenta

For non-emergency (e.g. current product information) call Syngenta Crop Protection at 1-800-334-9481.

Product of the United Kingdom Formulated in the USA

Syngenta Crop Protection, Inc. Greensboro, North Carolina 27409 www.syngenta-us.com

Base Label 10 lb. Bag, 3 lb. Plastic Jug, and Water Soluble Packets

Barricade® 65WG

Herbicide

Active Ingredient:	
Prodiamine*:	
Other Ingredients:	35.0%
Total:	100.0%

*CAS No. 29091-21-2

For selective preemergence control of grass and broadleaf weeds in:

- Established turfgrasses (excluding golf course putting greens), lawns and sod nurseries
- Container, field-grown and landscape ornamentals
- Conifer and hardwood seedling nurseries
- Established perennials and wildflower plantings
- Non-crop areas, including plantings on or surrounding municipal grounds and government installations, managed rights-of-way for transportation systems and utilities (including, roadways, roadsides, railways and equipment yards)
- Facilities including substations, tank farms, pumping stations, parking and storage areas, and ungrazed fence rows
- Christmas tree farms

KEEP OUT OF REACH OF CHILDREN.

CAUTION

See additional precautionary statements and directions for use inside booklet.

EPA Reg. No. 100-834 EPA Est.

3 lbs.10 lbs.Net WeightNet Weight

10 x ½ pound (water-soluble packets; 5 lbs total net contents per container) Net Weight

40/42

-38-

PRECAUTIONARY STATEMENTS

Hazards to Humans and Domestic Animals

CAUTION

Harmful if inhaled or absorbed through the skin. Avoid contact with skin, eyes, or clothing. Avoid breathing dust. Prolonged or frequently repeated skin contact may cause allergic reactions in some individuals.

FIRST AID	
lf in eyes	 Hold eye open and rinse slowly and gently with water for 15- 20 minutes.
	Remove contact lenses, if present, after the first 5 minutes,
	then continue rinsing eye.
	Call a poison control center or doctor for treatment advice.
If on skin or	Take off contaminated clothing.
clothing	 Rinse skin immediately with plenty of water for 15-20 minutes.
	Call a poison control center or doctor for treatment advice.
In inhaled	Move person to fresh air.
	 If person is not breathing, call 911 or an ambulance, then give artificial respiration, preferably by mouth-to-mouth, if possible.
	Call a poison control center or doctor for treatment advice.
If swallowed	 Call a poison control center or doctor immediately for treatment advice.
	Have person sip a glass of water if able to swallow.
	• Do not induce vomiting unless told to do so by the poison control center or doctor.
	• Do not give anything by mouth to an unconscious person.
Have the product container or label with you when calling a poison control center or	
doctor, or going for treatment.	
HOT LINE NUMBER	
For 24-Hour Medical Emergency Assistance (Human or Animal) or Chemical	
Emergency Assistance (Spill, Leak, Fire, or Accident)	
Call	
1-800-888-8372	

AGRICULTURAL USE REQUIREMENTS

Use this product only in accordance with its labeling and with the Worker Protection Standard, 40 CFR part 170. Refer to supplemental labeling under "Agricultural Use Requirements" in the Directions for Use section for information about this standard.

Environmental Hazards

This product has low solubility in water. At the limit of solubility, this product is not toxic to fish. However, at concentrations substantially above the level of water solubility, it may be toxic to fish. Do not apply directly to water, to areas where surface water is present or to intertidal areas below the mean high water mark. Drift and runoff from treated areas may be hazardous to aquatic organisms in adjacent sites. Do not contaminate water when disposing of equipment wash water.

STORAGE AND DISPOSAL

Do not contaminate water, food, or feed by storage or disposal.

Storage

Store in original container away from fertilizer, feed, or food stuffs.

Pesticide Disposal

Wastes resulting from the use of this product may be disposed of on site or at an approved waste disposal facility.

Container Disposal

Paper bags and boxes: Completely empty container into application equipment. Then dispose of empty bag or box in a sanitary landfill or incinerate; or, if allowed by state and local authorities, burn locally. Stay out of smoke from burning container.

Plastic jugs: Triple rinse (or equivalent and dispose of container in a sanitary landfill or incinerate, or if allowed by state and local authorities, burn locally. Stay out of smoke from burning containers.

Container Disposal for Water Soluble packets:

Do not reuse the outer container. Dispose of empty box in a sanitary landfill or incinerate; or if allowed by state and local authorities, burn locally. Stay out of smoke from burning container.

For minor spills, leaks, or other accidental contamination, follow all precautions indicated on this label and clean up immediately. Take special care to avoid contamination of equipment and facilities during cleanup procedures and disposal of

41/42

wastes. In the event of a major spill, fire, or other emergency, call 1-800-888-8372, day or night.

Chemigation:

Do not apply this product through any type of irrigation system.

Barricade® and the Syngenta logo are trademarks of a Syngenta Group Company.

©2003 Syngenta

Syngenta Crop Protection, Inc. Greensboro, North Carolina 27409 www.syngenta-us.com

BAR 65WG MAS 06-26-03 08-03 AMEND CLEAN - pd - 08/11/03 000100-00834.20030811.BAR65WG.AMEND.0803.pdf

42/42