

23/2010

(

UNITED STATES ENVIRONMENTAL PROTECTION AGENCY WASHINGTON, D.C. 20460

SEPA United States Environmental Protection Office of Pesticide Programs

Betco Corporation 1001 Brown Avenue Toledo, Ohio 43607

JUL 2 3 2010

Attention: Candice Ruston

Subject: OxyFect G

EPA Registration No. 4170-100 Amendment Dated June 10, 2010

The amendment, submitted in connection with registration under the Federal Insecticide, Fungicide and Rodenticide Act (FIFRA), as amended, is acceptable.

Proposed Amendment:

- To Revise the Storage and Disposal statements per PR Notice 2007-4
- To Revise the Directions for Use under "Personal Protection" Section

Condition

- On page 1 of the product label, separate the "Child Hazard Warning" statement "keep Out of Reach of Children" and the signal word "Danger" from the "First Aid" statements.
- On page 1 of the product label, remove the statement "See (side)(back)(left)(right) panel for additional precautionary statement and place at the bottom of the page.

Page 2 EPA Registration No. 4170-100

General Comment

ć

ţ

(

Submit two (2) copies of the final printed labels for our review. A stamped copy of the "accepted" product label is enclosed for your records.

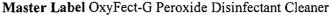
If you have any questions concerning this letter, please contact Martha Terry at (703) 308-6217.

Sincerely

Marshall Swindell

Product Manager 33 Regulatory Management Branch 1 Antimicrobials Division (7510P)

Enclosure



CBETGO.

(Items in Paranthesis indicate optional marketing text)

OxyFECT-G Peroxide Disinfectant Cleaner

This product is a gram positive limited disinfectant only

(Cleans), (Deodorizes), (Disinfects)

For (Commercial), (Industrial), Use

ACTIVE INGREDIENT: Hydrogen Peroxide	6.88%
INERT (OTHER) INGREDIENTS	93.12%
TOTAL:	100.00%

KEEP OUT OF REACH OF CHILDREN DANGER See (side)(back)(left)(right) panel for additional precautionary statements and first aid. FIRST AID: IF IN EYES: Hold eye open. Rinse gently with water for 15-20 minutes. Remove contact lenses if present, after the first 5 minutes, then continue rinsing eye. Call a poison control center or doctor immediately for treatment advice. If ON SKIN OR ON CLOTHING: Take off contaminated clothing immediately. Rinse skin immediately with plenty of water for 15 to 20 minutes. Call a poison control center or doctor for treatment advice. IF SWALLOWED: Call a poison control center or doctor immediately for treatment advice. Have person sip a glass of water if able to swallow. Do not induce vomiting unless told to do so by a poison control center or doctor. Do not give anything by mouth to an unconscious person. IF INHALED: Move victim to fresh air. If not breathing, call 911 or an ambulance, then, give artificial respiration, preferably mouth-to-mouth, if possible. Call a poison control center or doctor for further treatment advice.

Have the product container or label with you when calling a poison control center or doctor or going for treatment. NOTE TO PHYSICIAN: Probable mucosal damage may contraindicate the use of gastric lavage.

EPA Est. No. 4170-OH-1 EPA Reg. No. 4170-100

Net Contents:

ACCEPTED with COMMENTS EPA Letter Dated:

JUL 23 2010

Under the Federal Insecticide, Fungicide, and Rodenticide Act as amended, for the pesticide, registered under EPA Reg. No.

4170-100

ł

Kitchens Day Care Centers Nurseries Athletic Facilities Airports Cruise Ships Casinos Office Buildings Colleges Correctional Facilities Dressing Rooms Exercise Facilities Factories Food service establishments (restaurants) Gyms Hotels Locker Rooms Motels Correctional Facilities Public Facilities Public Restrooms Retail facilities Schools Boats Buses Trailers Universities Warehouses

This product can be used on the following washable, hard, inanimate, non-porous surfaces:

Aluminum Cabinets Ceilings Chairs Chrome Non Food Contact Counters (Countertops) Desks Doorknobs – **NOTE: DO NOT USE ON BRASS** Faucets – **NOTE: DO NOT USE ON BRASS** Floors Foot Spas Garbage Cans Highchairs Mirrors Sinks Stainless Steel Tables Toilet Bowls Tiles, glazed Urinals Vinyl Walls Windows Whirlpool bath surfaces

> ACCEPTED with COMMENTS & EPA Letter Dated:

JUL 2 3 2010

Under the Federal Insecticide, Fungicide, and Rodenticide Act as amended, for the pesticide, registered under EPA Reg. No. 4/70-100

.

and other hard nonporous inanimate surfaces made of:

Glazed ceramic Glazed porcelain Metal (Non Medical) Plastic (Non Medical) Sealed Stone Stainless Steel (Non Medical)

Disinfectant At a dilution of 2 oz per gallon of water (1:64), 200 ppm hard water in the presence of 5% organic soil load this product is a limited disinfectant effective against gram positive bacteria only.

This product has demonstrated efficacy against (kills) Enterococcus faecalis Vancomycin Resistant (VRE) (ATCC 51575)

Community Acquired Methicillin Resistant Staphylococcus aureus –(CA-MRSA) (NARSA NRS123)(USA 400) Staphylococcus aureus (ATCC 6538),

Staphylococcus aureus Methicillin Resistant (MRSA)(ATCC 33592)

DIRECTIONS FOR USE:

It is a violation of Federal law to use this product in a manner inconsistent with its labeling. This product is not for use in residential settings.

This product contains hydrogen peroxide. This product must not be mixed or stored with products containing ammonia, bleach, or other oxidizing agents. Contact with metals, metal ions, wood dust, or wood shavings may cause product decomposition. CLEANING/ DEODORIZING DIRECTIONS: For Cleaning and deodorizing, dilute 2 oz. of concentrate per gallon of water. Cleaning may be accomplished with a clean mop, sponge, squeegee, wet vacuum system or a trigger spraying device. Spray 6-8 inches from the surface to be treated, thoroughly wetting the surface. After cleaning, remove suspended soils with a clear water rinse, vacuum pick up, or by wiping with a clean mop, sponge, squeegee, or cloth or allow to air dry. Do not breathe spray. Prepare a fresh solution for each use, sooner if the use solution has become visibly diluted or soiled.

TOILET BOWLS/ URINALS:

Swab bowl with brush to remove heavy soil prior to cleaning or disinfecting. Clean by applying use-solution around the bowl and up under the rim. Stubborn stains may require brushing. To disinfect, first remove or expel over the inner trap the residual bowl water. Pour in 2 oz. of the use-solution. Swab the bowl completely using a scrub brush or mop, making sure to get under rim. Let stand for 10 minutes. Rinse by flushing.

ACCEPTED with COMMENTS & EPA Letter Dated:

JUL 2 3 2010

Under the Federal Insecticide, Fungicide, and Rodenticide, Act as amended, for the pesticide, registered under EPA Reg. No. 4170-100 ÷ .

ACCEPTED with COMMENTS EPA Letter Dated:

JUL 2 3 2010

Under the Federal Insecticide, GLASS CLEANING: Dilute 1 oz. of product per gallon of water. Spray onto algerisus and pump trigger sprayer device. Do not breathe spraya Mana etyrovithe apesticide, absorbent cloth or towel. Check of product per gallon of water. Spray onto algerise and pump trigger sprayer device. Do not breathe spraya Mana etyrovithe apesticide, registered under EPA Reg. No.4/70-/ 1

PRECAUTIONARY STATEMENTS HAZARDS TO HUMANS AND DOMESTIC ANIMALS

DANGER: Corrosive. Causes irreversible eye damage. Causes skin burns. Harmful if swallowed or inhaled. Do not get in eyes, on skin or on clothing. Wear eye protection (goggles, safety glasses with side shields, or facesheild). Wear coveralls worn over long-sleeved shirt and long pants, chemical resistant gloves, socks, and chemical resistant footwear. Avoid contamination of food. Wash thoroughly with soap and water after handling and before eating, drinking, chewing gum or using tobacco. Remove contaminated clothing, and wash clothing before reuse.

PHYSICAL OR CHEMICAL HAZARDS:

This product is an oxidizer. Do not store near heat, flame, or in direct sunlight. Avoid storage at elevated temperatures. Do not store near wood shavings, dust or similar combustible materials.

STORAGE AND DISPOSAL

<For Containers 1 gallon or less, use the following statement> Nonrefillable container. Do not reuse or refill this container

Container Disposal: Clean container promptly after emptying. Triple rinse as follows: Empty the remaining contents into application equipment or a mix tank and drain for 10 seconds after the flow begins to drip. Fill the container ¼ full with water and recap. Shake for 10 seconds. Pour rinsate into application equipment or a mix tank or store rinsate for later use or disposal. Drain for 10 seconds after the flow begins to drip. Repeat this procedure two more times.

<For Containers Larger than 1 Gallon, use the following statements in addition the statements above>

STORAGE AND DISPOSAL

Do not contaminate water, food or feed by storage or disposal. **Pesticide Storage:**Nonrefillable container. Do not reuse or refill this container **Pesticide Disposal:** Pesticide wastes are acutely hazardous. Improper disposal of excess pesticide, spray mixture, or rinsate is a violation of Federal law. If these wastes cannot be disposed of by use according to label instructions, contact your State pesticide or Environmental Control Agency, or the Hazardous Waste representative at the nearest EPA Regional Office for guidance.

Container Disposal (Plastic Containers) Triple rinse as follows: Empty the remaining contents into application equipment or a mix tank. Fill the container ¼ full with water. Replace and tighten closures. Tip container on its side and roll it back and forth, ensuring at least one complete revolution, for 30 seconds. Stand the container on its end and tip it back and forth several times. Turn the container over onto its other end and tip it back and forth several times. Empty the rinsate into application equipment or a mix tank or store rinsate for later use or disposal. Repeat this procedure two more times.

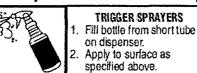
<For containers 5 gallons or more, the following Environmental Hazard Statement Must be used in addition to the Storage and Disposal Statements indicated above>

ENVIRONMENTAL HAZARDS:

Do not discharge effluent containing this product into lakes, streams, ponds, estuaries, oceans or other waters unless in accordance with the requirements of a National Pollutant Discharge

<Optional Marketing Language/ Graphics for Use through Dispensing Systems>

Use only with Betco's FASTDRAWTMSystem.






 MOP BUCKETS OR AUTOSCRUBBERS
Fill bucket or autoscrubber from long hose on dispenser.
Set up "Wet Floor" signs.
Apply to floor as specified above:







ACCEPTED with COMMENTS EPA Letter Dated:

JUL 2 3 2010

Under the Federal Insecticide. Fungicide, and Rodenticide Act as amended, for the pesticide, registered under EPA Reg. No. 4/10-100